

General Info

Year	2007
Make	Caterpillar
Model	320C
Serial Number	CAT0320CVPAC01289
Hour Meter Reading	7763
Previous Application (e.g., earth moving, mining, demolition, etc)	general construction

Dimensions

Measurement Guide	
A. Length (ft and inches)	28.7
B. Width (ft and inches)	9.2
C. Height (ft and inches)	9.9
Operational Weight (lbs)	48502

Features and Configuration

Control Station Type	Cab
Bucket	Yes
Bucket Size (in inches)	48
Blade	No
Additional Attachment(s)	No
Hydraulic Coupler	Yes
Auxiliary Hydraulics	Yes
Hydraulic Thumb	Yes
Heat	Yes
A/C	Yes
Radio	Yes
Backup Camera	No
OMM (Operator & Maintenance Manual)	Yes
Telematics	No
Telematics	


Exterior Walkaround Photos




Exterior 360 Walkaround

Instructions	Take photos of the exterior of the piece of equipment. Capture a full 360 degree walk around and all major components. Must have shots to capture: - Front - 45 degree corner shot of left front - 45 degree corner shot of right front - Left side - Right side - Rear - 45 degree corner shot of left rear - 45 degree corner shot of left rear - 45 degree corner shot of right rear Tips for good photos: - Move the equipment into a open area without any visual distractions or other
Exterior Walkaround Photos	equipment in the background












































































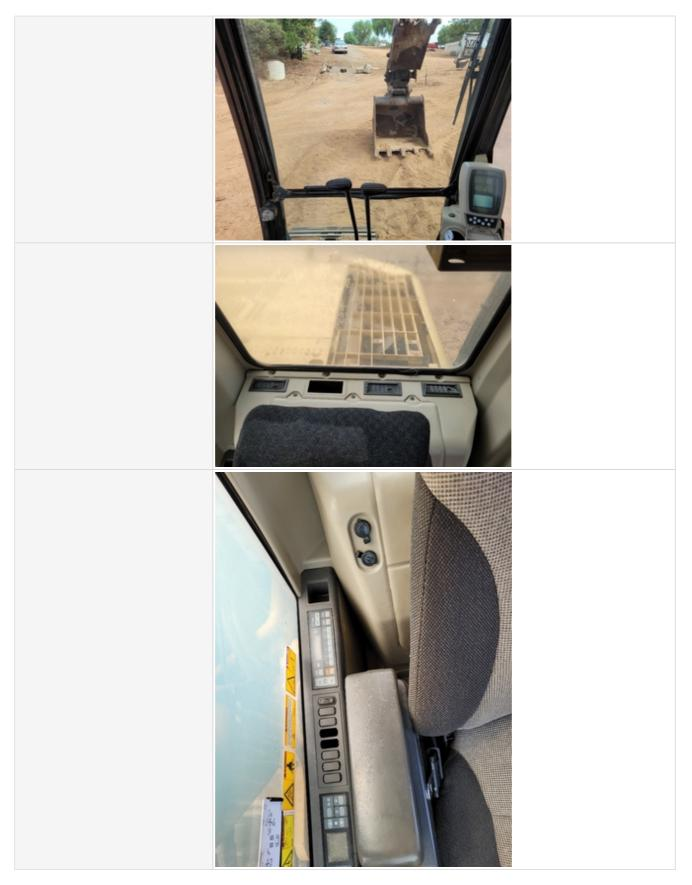
























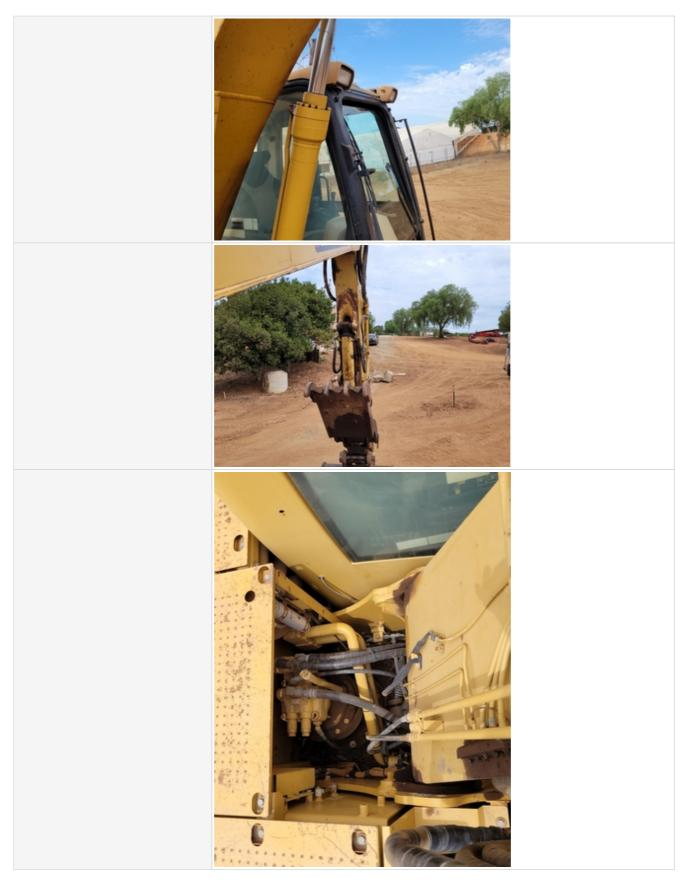








































Inspection Report (Excavator)

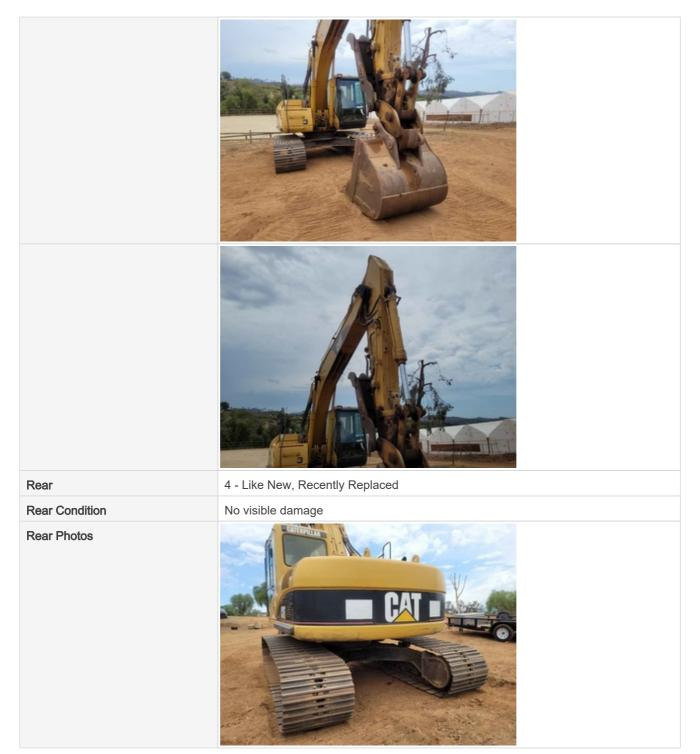


General Appearance Inspection Points General Appearance

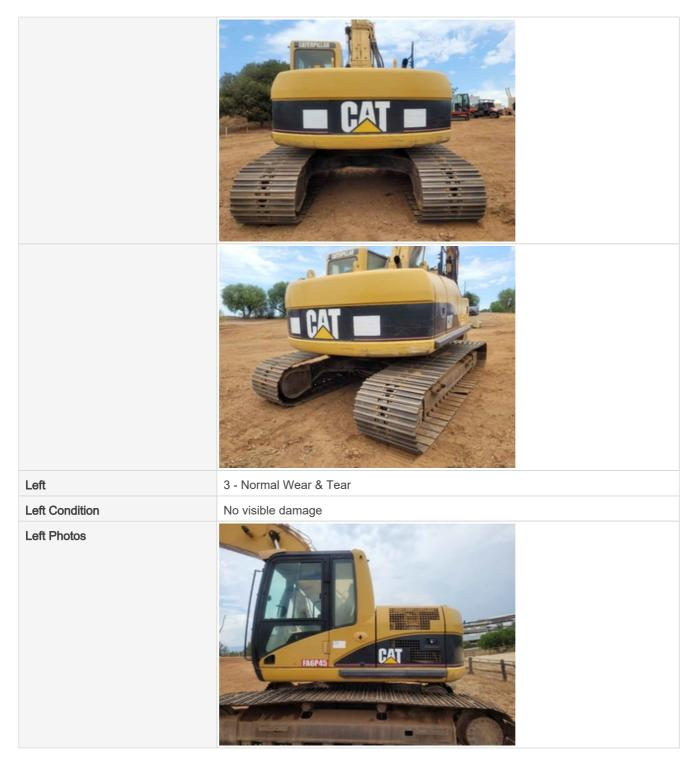


Front	3 - Normal Wear & Tear
Front Condition	No visible damage
Front Photos	






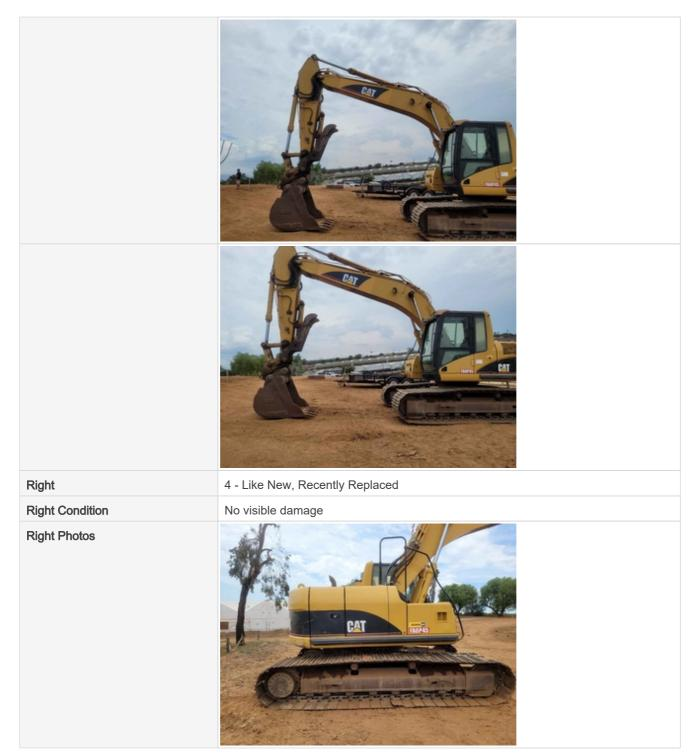















Upper	3 - Normal Wear & Tear
Upper Condition	No visible damage, Other (see comments)
Comments	a few seps a bit bent but okay
Upper Photos	

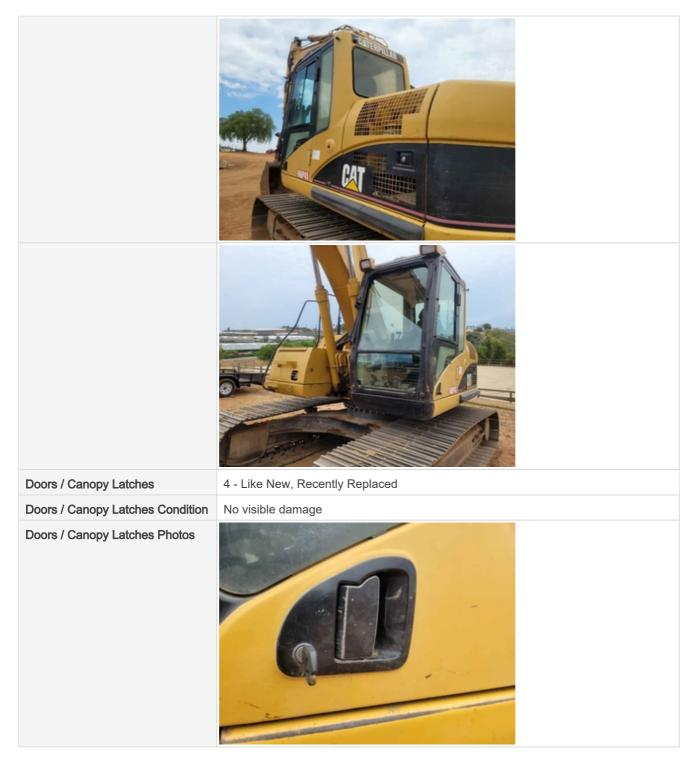






Body Panels (Any Rust Damage?)	3 - Normal Wear & Tear
Body Panel Condition	No visible damage, good paint condition and panel fitment
Body Panels Photos	








Glass Condition	3 - Normal Wear & Tear
Glass Condition Notes	Other (see comments)
Comments	front cab window slider needs repair to slide up properly








	The second secon
Mirrors	0
Lighting System	3 - Normal Wear & Tear
Lighting System Condition	No visible damage, lighting system is operational






Control Station Inspection Points Control Station




Serial Number Plate Photo	MODEL: 320C Cater Caterpillar Coterpillar Minimum *CATO 320CCVPACO 1289* Minimum ****** Minimum ************ Minimum ************************************
Operator Cabin Overall	3 - Normal Wear & Tear
Operator Cabin Overall Condition	Good cabin appearance, solid floors, panels, and ceiling
Operator Cabin Photos	



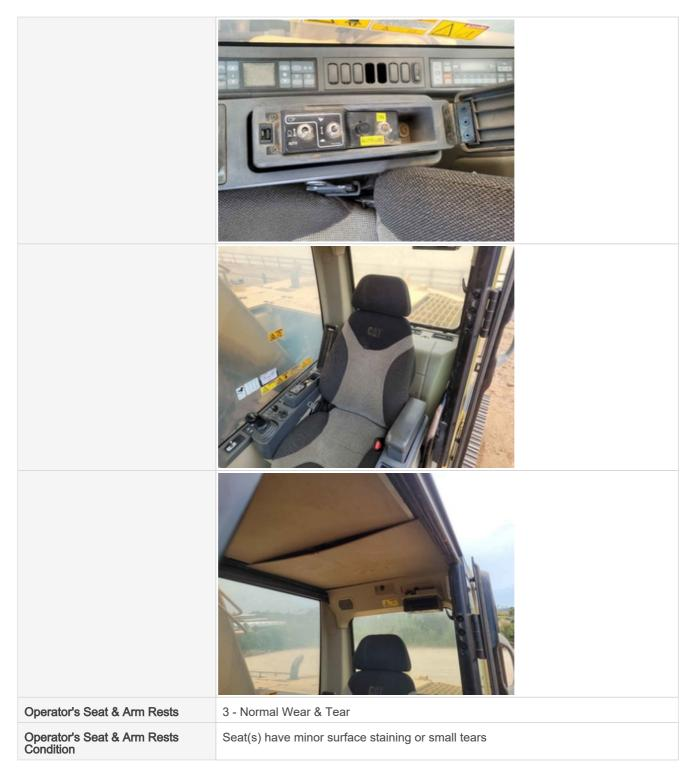




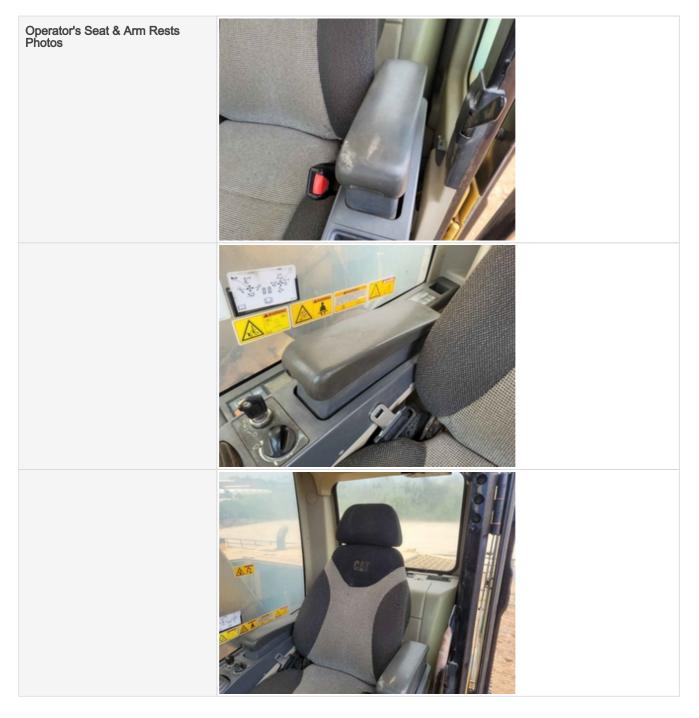




Date Submitted: 08-04-2022 09:03 PM Submitted By: xchargers1x@gmail.com










Seat Belt	3 - Normal Wear & Tear
Seat Belt Condition	Seat belt secures properly. Belt is intact and in good condition
Seat Belt Photos	
Cabin Lights	3 - Normal Wear & Tear
Cabin Lights Condition	Cabin lights are installed with all light covers in place, bulbs are installed and working properly
Cabin Lights Photos	
Safety Lock Out / Stop	4 - Like New, Recently Replaced
Safety Lock Out / Stop Condition	Safety lock out device is present, in good condition, and functional




Safety Lock Out / Stop Photos	<image/>
Controls & Switches	4 - Like New, Recently Replaced
Controls & Switches Condition	All switches are installed and functional



Date Submitted: 08-04-2022 09:03 PM Submitted By: xchargers1x@gmail.com









Hour Meter Activity	4 - Like New, Recently Replaced
Hour Meter Condition	Hour meter is functional and in good condition
Hour Meter Activity Photos	
Other Gauge Activity	4 - Like New, Recently Replaced
Other Gauge Condition	All cockpit gauges are functional and in good condition
Heater & A/C	3 - Normal Wear & Tear
Heater & A/C Condition	Other (see comments)
Comments	heater ok, ac working but not at full potential
Fans / Vents	3 - Normal Wear & Tear
Fans / Vents Condition	Fan vents are functional, in good condition, and move through a full adjustable range of motion







Travel Alarm	4 - Like New, Recently Replaced
Travel Alarm Condition	Travel alarm is installed and functioning as expected
Horn	4 - Like New, Recently Replaced
Horn Condition	Horn is installed and functioning as expected
Backup Camera	0
Fire Extinguisher	0
First Aid Kit	0


Engine Inspection Points

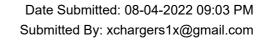
Engine

Engine Type (Make, Model, Cylinders, Hp)	3066
Engine Serial Number	MAE14981
Engine Fuel Type	Diesel




Engine Photos











Blow-by (Visual Observation Check)	No
Unusual Noises (Upon Start-up, Idle, Shutdown)	No
Unusual Noise Notes	No unusual noises heard
Engine Smoke (Upon Start-up, Idle, Shutdown)	No
Engine Smoke Notes	No engine smoke issues observed
Engine Exhaust Color	Clear
Battery	3 - Normal Wear & Tear
Battery Condition	Clean & dry appearance, tight connections, Other (see comments)
Comments	machine started right up after sitting for a week
Radiator	3 - Normal Wear & Tear
Radiator Condition	Radiator fins & components appear to be in good working order, no signs of damage or leaks



Radiator Photos	<image/>
Belts	3 - Normal Wear & Tear
Belt Condition	Belts appear in good condition & alignment with proper tension
Belt Photos	
Hoses	3 - Normal Wear & Tear
Hose Condition	Firm, pliant hoses with no signs of wear or leaks



Hose Photos	
Water Pump	3 - Normal Wear & Tear
Water Pump Condition	No unusual pump noises heard
Cooling System Leaks	No
Coolant Color / Appearance	3 - Normal Wear & Tear
Coolant Color/Appearance Notes	Normal Translucent appearance, no visual signs of contamination
Oil Leaks	No
Oil Color / Appearance	3 - Normal Wear & Tear
Oil Color / Appearance Notes	Appropriate oil level, Clean oil appearance, no signs of cross contamination, Signs of water, coolant, or fuel contamination observed
Comments	fluids need to be topped off
Fuel Leaks	No
Equipped with DPF (Diesel Particulate Filter)	N/A
Requires DEF (Diesel Exhaust Fluid)	No
Overall Engine Appearance	Clean & dry, Areas of dried seepage seen on engine hoses & components
Overall Engine Comments	Just one seepage leak (normal) top engine breather
Drivetrain Inspection Points	




Drivetrain

Transmission	0
Clutch	0
Shift Lever	0
Foot Brake	0
Inching Brake	0
Parking Brake	0


Chassis Inspection Points

Instructions	Evaluate the following on a 4 point scale (leave comments where an explanation is appropriate): 4 = Like New, Recently Replaced 3 = Normal Wear & Tear 2 = Above Average Wear 1 = Service Required
Boom Condition	4 - Like New, Recently Replaced
Boom Photos	

















Stick Condition	4 - Like New, Recently Replaced
Stick Photos	








Boom Base Pin & Bushings	3 - Normal Wear & Tear
Boom Base Pin & Bushings Photos	









Stick to Bucket Pin & Bushings	3 - Normal Wear & Tear
Stick to Bucket Pin & Bushings Photos	


















Overall Chassis	3 - Normal Wear & Tear
Undercarriage Inspection	Points
Instructions	Evaluate the following on a 4 point scale (leave comments where an explanation is appropriate): 4 = Like New, Recently Replaced 3 = Normal Wear & Tear 2 = Above Average Wear 1 = Service Required
Undercarriage Overall Condition	3 - Normal Wear & Tear
Comments	1 r/s track pad bent rest is okay
Undercarriage Overall Photos	













Date Submitted: 08-04-2022 09:03 PM Submitted By: xchargers1x@gmail.com











Date Submitted: 08-04-2022 09:03 PM Submitted By: xchargers1x@gmail.com









Pin & Bushings Photos	5.55,000
Tracks	3 - Normal Wear & Tear
Tracks Photos	

and the second second



Left Side: Link Bushings / Drive Sprocket / Shoe Condition	3 - Normal Wear & Tear
Left Side: Upper & Lower Roller / Front Idler Condition	3 - Normal Wear & Tear
Track Condition: Left Front	50%
Track Condition: Left Rear	50%



Undercarriage Left Side Photo Instructions	Take photos of the undercarriage of this piece of equipment. Must have shots to capture: - Roller Frame (left) - Track Tensioner (left) - Track Pads (left) - Grouser Height (left) - Track Links (left) - Track Bushings (left) - Carrier Rollers (left) - Track Rollers (left) - Idler (left) - Sprocket (left)
Undercarriage Left Side Photos	



Right Side: Link Bushings / Drive Sprocket / Shoe Condition	3 - Normal Wear & Tear
Right Side: Upper & Lower Roller / Front Idler Condition	3 - Normal Wear & Tear
Track Condition: Right Front	50%
Track Condition: Right Rear	50%
Undercarriage Right Side Photo Instructions	Take photos of the undercarriage of this piece of equipment. Must have shots to capture: - Roller Frame (right) - Track Tensioner (right) - Track Pads (right) - Grouser Height (right) - Track Bushings (right) - Track Bushings (right) - Carrier Rollers (right) - Track Rollers (right) - Idler (right) - Sprocket (right)
Undercarriage Right Side Photos	





Hydraulics Overall Inspection Points

Hydraulics Overall

Wet or Damp Hydraulic Lines / Fittings	No
Appearance of Hydraulic Lines / Fittings	3
Hydraulic Lines / Fittings Condition	Hydraulic lines & fittings are clean and in good condition
Appearance of Hydraulic Lines / Fittings Photos	



	<image/>
Unusual Noises (Hydraulic Pump)	No
Hydraulic Pump Notes	No unusual noises heard during operation
External Controls / Levers	0
Hydraulics Cylinders Insp	ection Points
Boom Cylinder	Check the boom cylinder. Note any wear, pitting, discoloration, etc. Take photos.
Boom Cylinder: Mounting Pin	3
, ,	

No

Boom Cylinder: Oil Leaks



Boom Cylinder Photos	
Stick Cylinder	Check the stick cylinder. Note any wear, pitting, discoloration, etc. Take photos.
Stick Cylinder: Mounting Pin	3
Stick Cylinder: Oil Leaks	No
Comments	possible seepage no major leaks




Stick Cylinder Photos	
Bucket Cylinder	Check the bucket cylinder. Note any wear, pitting, discoloration, etc. Take photos.
Bucket Cylinder: Mounting Pin	3
Bucket Cylinder: Oil Leaks	No
Bucket Cylinder Photos	
Blade	Check the blade. Note any wear, pitting, discoloration, etc. Take photos.
Blade	0
Bucket Inspection Points	

Instructions	Evaluate the following on a 4 point scale (leave comments where an explanation is appropriate): 4 = Like New, Recently Replaced 3 = Normal Wear & Tear 2 = Above Average Wear 1 = Service Required
Bucket Condition	3 - Normal Wear & Tear



Bucket Photos	







Bucket Hose & Fittings Photos	
Bucket Cylinder	3 - Normal Wear & Tear

Additional Attachment Inspection Points

Additional Attachment(s)

Additional Attachments

Attachment Type	hydraulic thumb
Attachment Make	M & W
Attachment Size / Specs	24"
Attachment Condition	3 - Normal Wear & Tear



Attachment Photos	

Functional Test

Instructions	Evaluate the following on a 4 point scale (leave comments where an explanation is appropriate): 4 = Like New, Recently Replaced 3 = Normal Wear & Tear 2 = Above Average Wear 1 = Service Required Things to look for: <samir edit="" to=""></samir>
Forward & Reverse	4 - Like New, Recently Replaced
Swing Table Rotation	4 - Like New, Recently Replaced
Boom Lift / Angle / Tilt	4 - Like New, Recently Replaced
Overall Functional Test Comments	Overall entire machine operating well with no abnormal sounds. All implements work well.
Operating Video	Click to Download

Overall Assessment

Overall Assessment

Overall Assessment	
Exterior Rating	3
Interior Rating	3



Safety Rating	4
Quality Rating	4
Functionality Rating	4
Overall Rating	4
What's Great About the Machine	Machine is in great condition for 15 years in service. No major repairs required at this time. This excavator is ready to hit the ground running!
What Needs Work	Right side track segment bent (qty.1), valve cover breather needs attention, a/c needs a service, front cab window slide up function not working properly, top off coolant, engine oil and hydraulic. Bucket thumb pins and linkages worn/loose, may need new bushings.
Any Additional Info from the Seller?	No
Inspector's Name	Mario Ramirez
Date/Time	08-04-2022