

Inspection Report (On-Highway Service Truck)

General Info

Year	2015
Make	Ford
Model	F450
Serial Number	1FD0X4GTXFEB96166
Truck Odometer Reading	145,802
Current Inspection / State Cert / DOT	90 day inspection performed August 26th 2022 by in house mechanic
Previous Application (e.g., earth moving, mining, demolition, etc)	Grading General Construction Service Truck

Dimensions

Dimensions	Please enter in or verify (if pre-populated) the following dimensions.
Length (ft and inches)	24' 6"
Width (ft and inches)	8'
Height (ft and inches)	92"
Wheelbase (ft and inches)	163"
GVWR (lbs)	19,000 lbs.

Features and Configuration

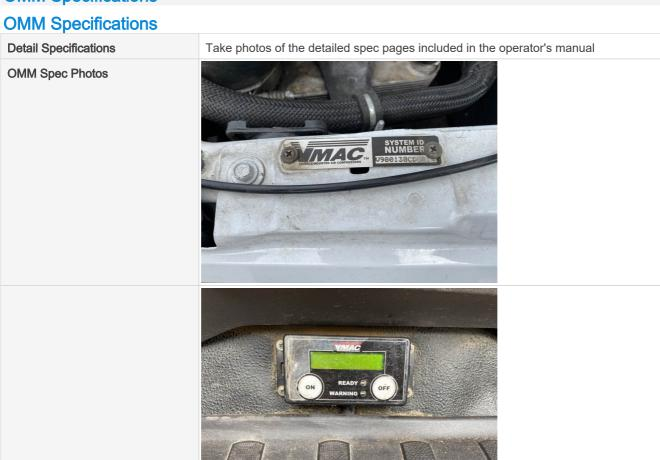
Features	Enter in and/or verify the following information regarding the features of this equipment.
Heat	Yes
A/C	Yes
Radio	Yes
Backup Camera	Yes
Cruise Control	Yes
PTO	No
Engine Break	No
Differential Lock	No
OMM (Operator & Maintenance Manual)	Yes
Telematics	No
Auxiliary Engine	No
Liftgate	No
Welder	No
Air Compressor	Yes
Air Compressor Make & Model	VMAC (engine/belt driven air compressor)



Inspection Report (On-Highway Service Truck)

Air Compressor Specifications (cfm, psi, Hp)	V900130CDG014
Crane	Yes
Crane Make & Model	Auto Crane 4004EH
Lifting Capacity (lbs)	4,000 lbs
Max Vertical Lift (ft and inches)	17'
Stabilizer Jacks	Yes
Other Configuration Details / Features / Notes	12v direct powered crane with quick connect cable, Auto Crane controller. Belt driven air compressor installed on engine. Air tank installed underneath r/s of cab. Air hose reel currently missing.

OMM Specifications





Inspection Report (On-Highway Service Truck)



Exterior 360 Walkaround

Exterior 360 Walkaround

Instructions

Take photos of the exterior of the piece of equipment. Capture a full 360 degree walk around and all major components.

Must have shots to capture:

- Front 45 degree corner shot of left front
- 45 degree corner shot of right front
- Left side
- Right side
- Rear 45 degree corner shot of left rear
- 45 degree corner shot of right rear

Tips for good photos:
- Move the equipment into a open area without any visual distractions or other equipment in the background

Exterior Walkaround Photos






















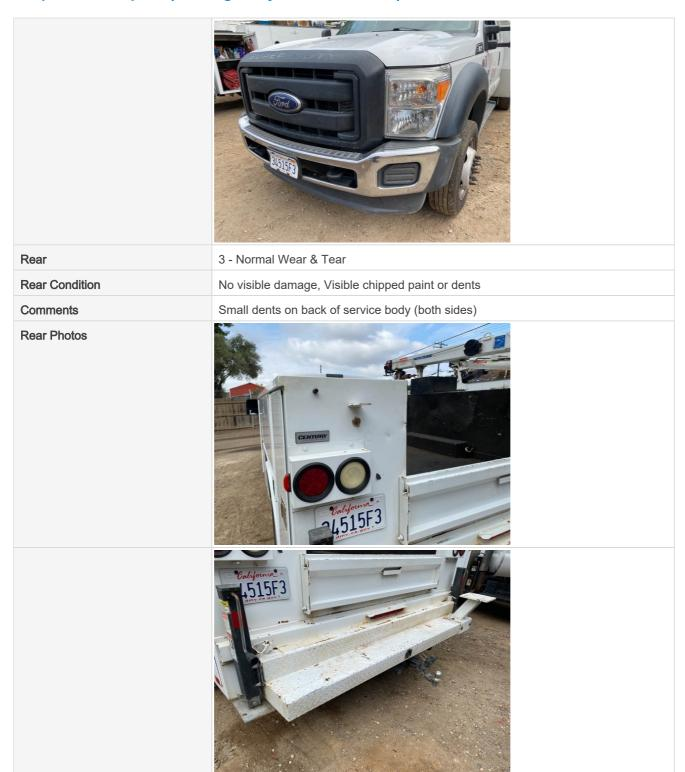


General Appearance Inspection Points	
General Appearance	
Front	3 - Normal Wear & Tear
Front Condition	No visible damage
Front Photos	CA 368:
	34515F3


























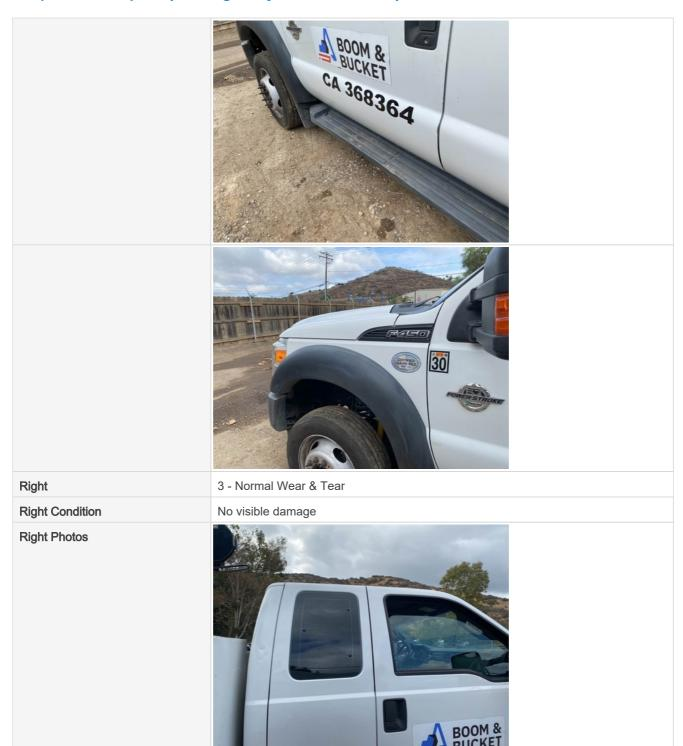









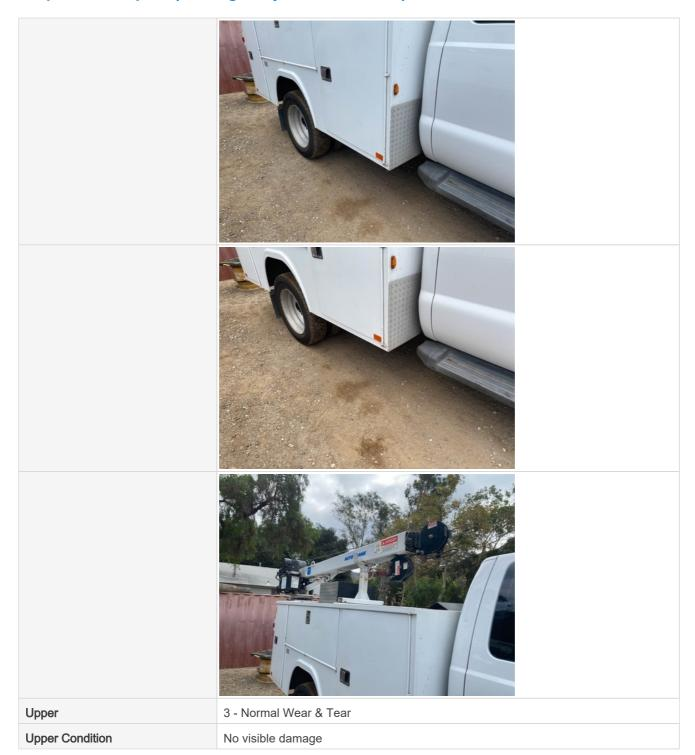




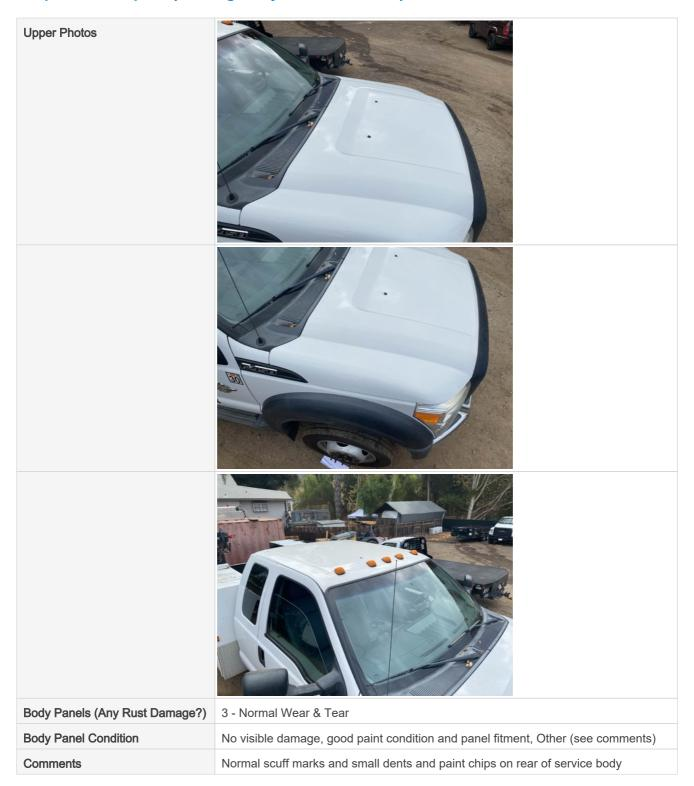









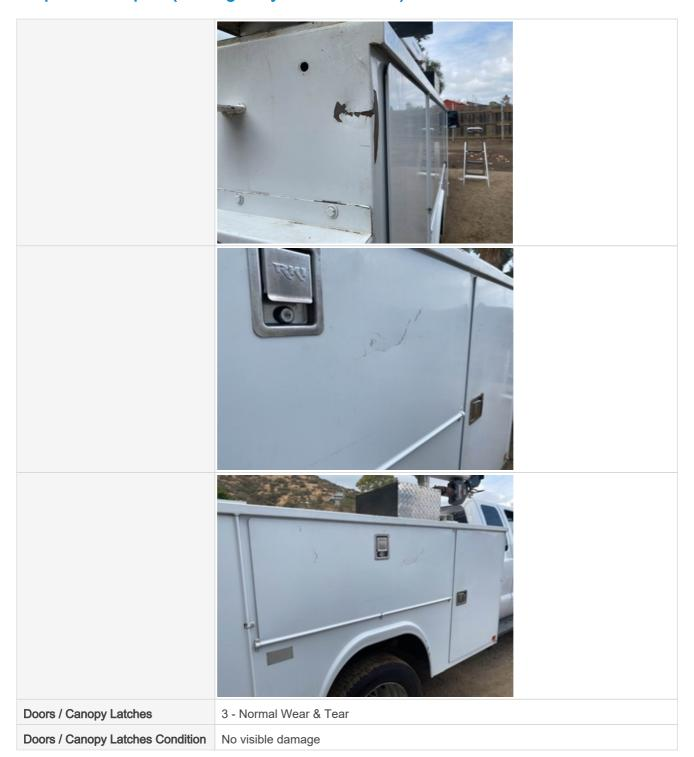








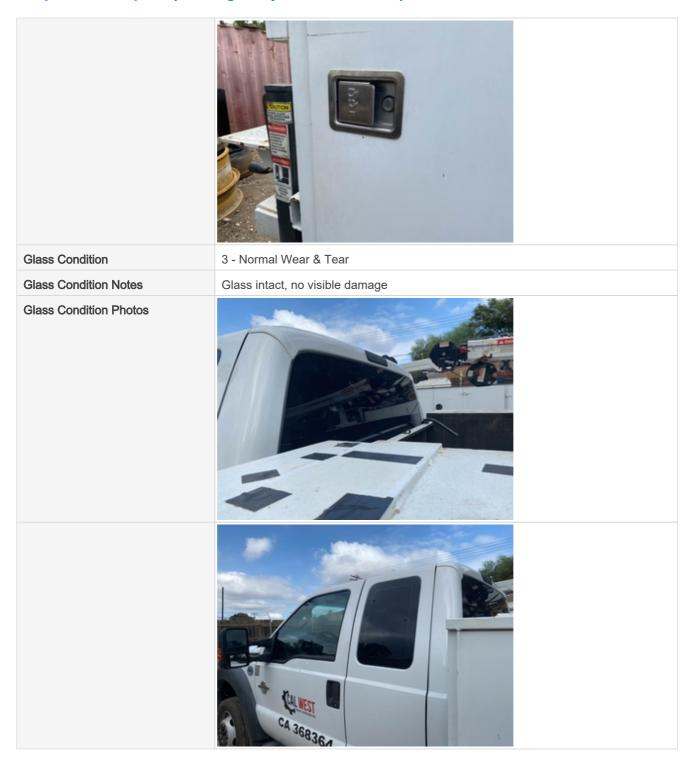




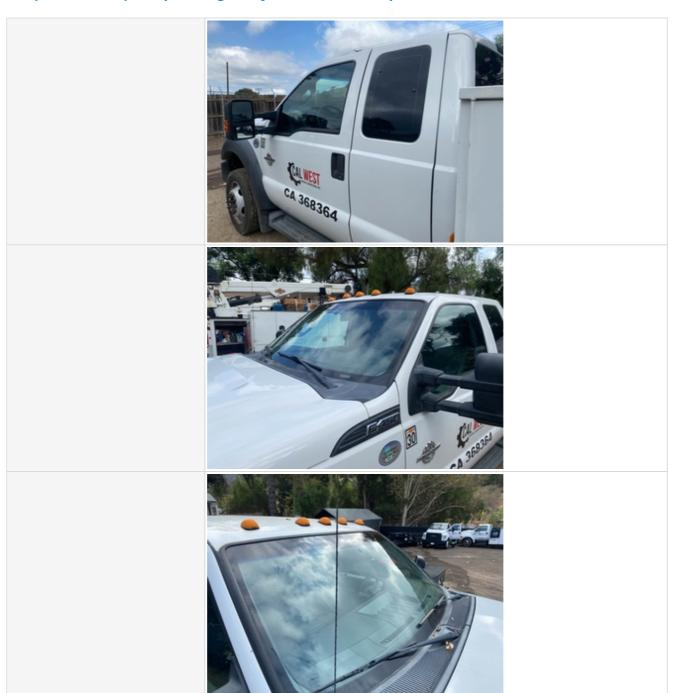


























Lighting System

Lighting System Condition

Lighting System Photos







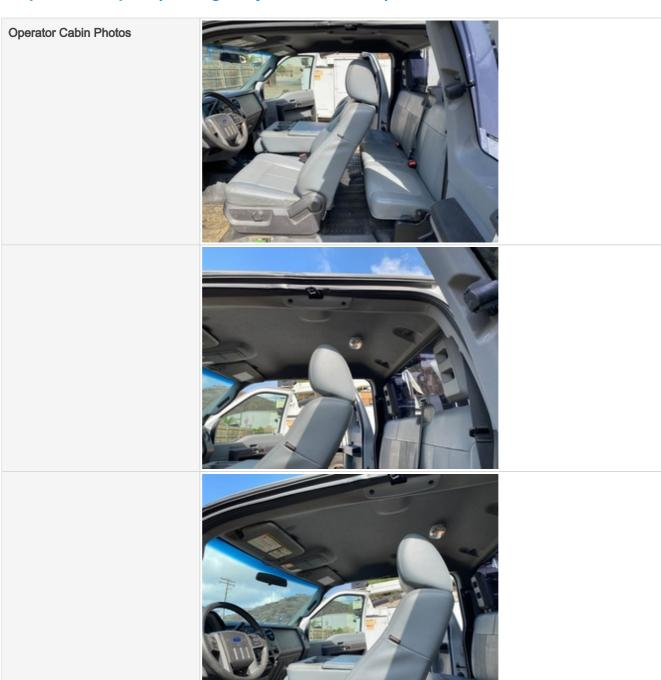
Inspection Report (On-Highway Service Truck)




Cab Inspection Points

Cab inspection Folias	
On Highway - Cab	
Instructions	Evaluate the following on a 4 point scale (leave comments where an explanation is appropriate): 4 = Like New, Recently Replaced 3 = Normal Wear & Tear 2 = Above Average Wear 1 = Service Required Take close-up photos of and leave comments.
Serial Number Plate Photo	INCOMPLETE VEHICLE MANUFACTURED BY FORD MOTOR COMPANY
Operator Cabin	4 - Like New, Recently Replaced
Comments	Excellent condition






















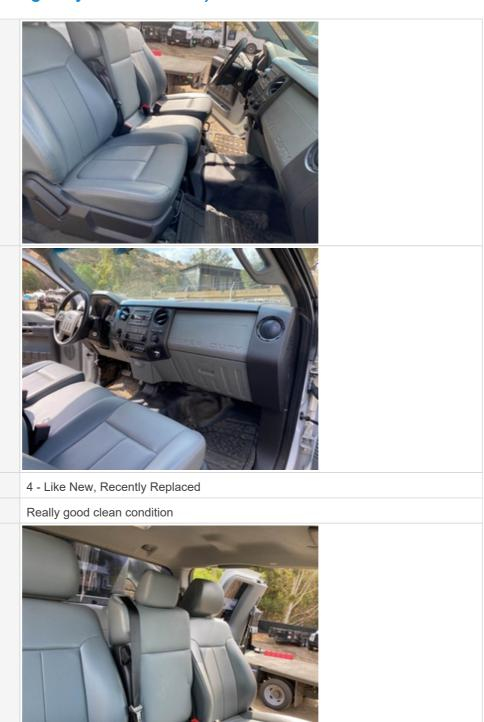




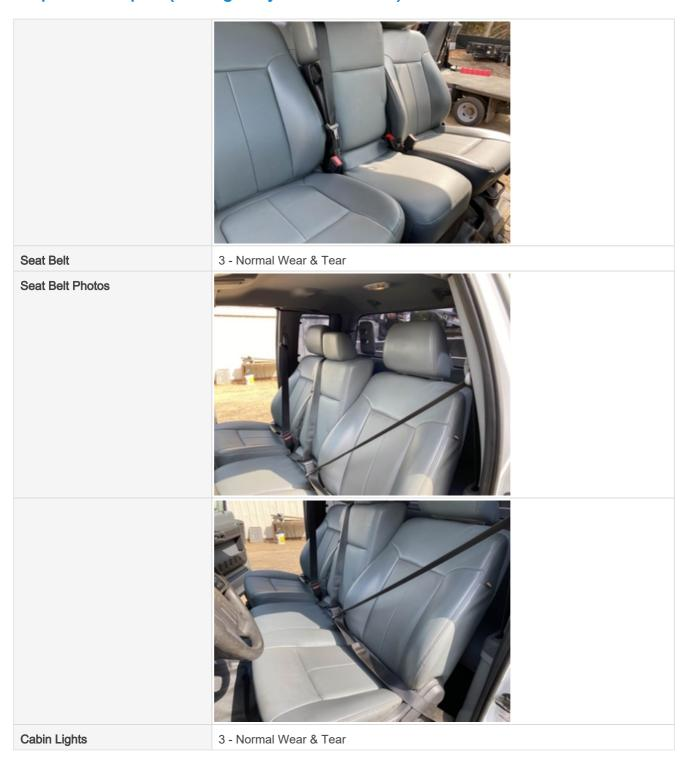
Operator's Seat & Arm Rests

Operator's Seat & Arm Rests Photos

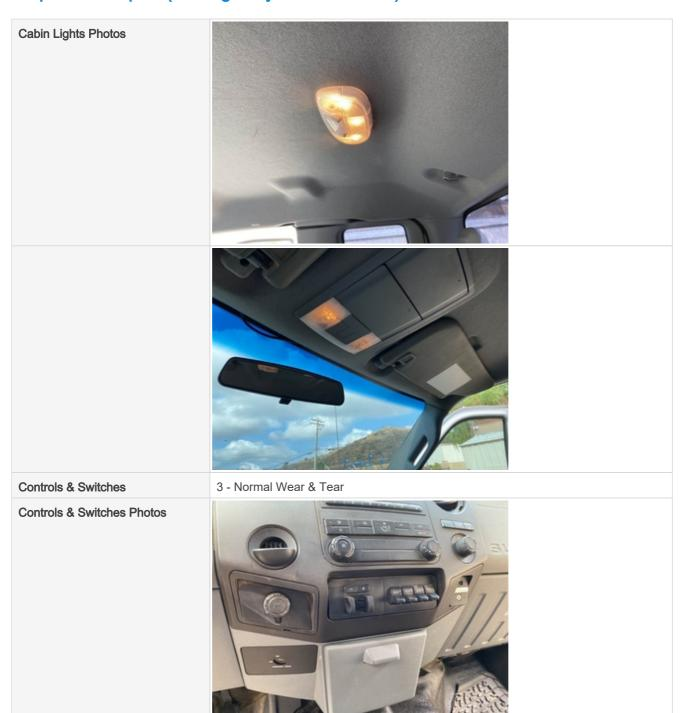
Comments





















3 - Normal Wear & Tear



Other Gauge Activity Photos	
	1 145002 81 8

Heater & A/C

3 - Normal Wear & Tear

Comments

A/C exceeds 30 degree temp drop from ambient air tem

Heater & A/C Photos





Fans / Vents

3 - Normal Wear & Tear




Fire Extinguisher Pions Fire Extinguisher Pions Fire Extinguisher Fire Extinguisher	mspection (Ch	-Highway Service Truck)
Horn 3 - Normal Wear & Tear Reverse Alarm / Backup Signal 0 Comments Either not available or disconnected Backup Camera 0 Other Electronic Devices 6 Comments Electronic vmac air compressor controller functions normal Other Electronic Device Photos	Fans / Vents Photos	
Reverse Alarm / Backup Signal Comments Either not available or disconnected Backup Camera 0 Other Electronic Devices 6 Comments Electronic vmac air compressor controller functions normal Other Electronic Device Photos		
Comments Backup Camera Other Electronic Devices Comments Electronic vmac air compressor controller functions normal Other Electronic Device Photos	Horn	3 - Normal Wear & Tear
Backup Camera Other Electronic Devices Comments Other Electronic Device Photos Other Electronic Device Photos	Reverse Alarm / Backup Signal	0
Other Electronic Devices 6 Comments Electronic Device Photos Other Electronic Device Photos	Comments	Either not available or disconnected
Comments Other Electronic Device Photos Electronic vmac air compressor controller functions normal	Backup Camera	0
Other Electronic Device Photos	Other Electronic Devices	6
	Comments	Electronic vmac air compressor controller functions normal
Fire Extinguisher 0	Other Electronic Device Photos	
	Fire Extinguisher	0




First Aid Kit	0
---------------	---

Engine Inspection Point	ts
Engine	
Engine Type (Make, Model, Cylinders, Hp)	Ford V8 - 6.7L - 400hp
Engine Serial Number	N/A
Engine Fuel Type	Diesel
Engine Photos	












Blow-by (Visual Observation Check)	No
Unusual Noises (Upon Start-up, Idle, Shutdown)	Yes
Unusual Noise Notes	Other (see comments)
Comments	Engine noise may simply be a worn idler and/or tensioner pulley since noise sounds coming from front of engine
Engine Smoke (Upon Start-up, Idle, Shutdown)	No
Engine Smoke Notes	No engine smoke issues observed
Engine Exhaust Color	Clear
Battery	3 - Normal Wear & Tear
Battery Condition	Like new, recently replaced, Clean & dry appearance, tight connections
Battery Condition Photos	
Radiator	3 - Normal Wear & Tear
Radiator Condition	Radiator fins & components appear to be in good working order, no signs of damage or leaks




Radiator Photos	
	SUPER DUTY
Belts	3 - Normal Wear & Tear
Belt Condition	Belts appear in good condition & alignment with proper tension, Other (see comments)
Comments	Auxiliary belt that drives air compressor may be misaligned with crank dampner
Beit Photos	

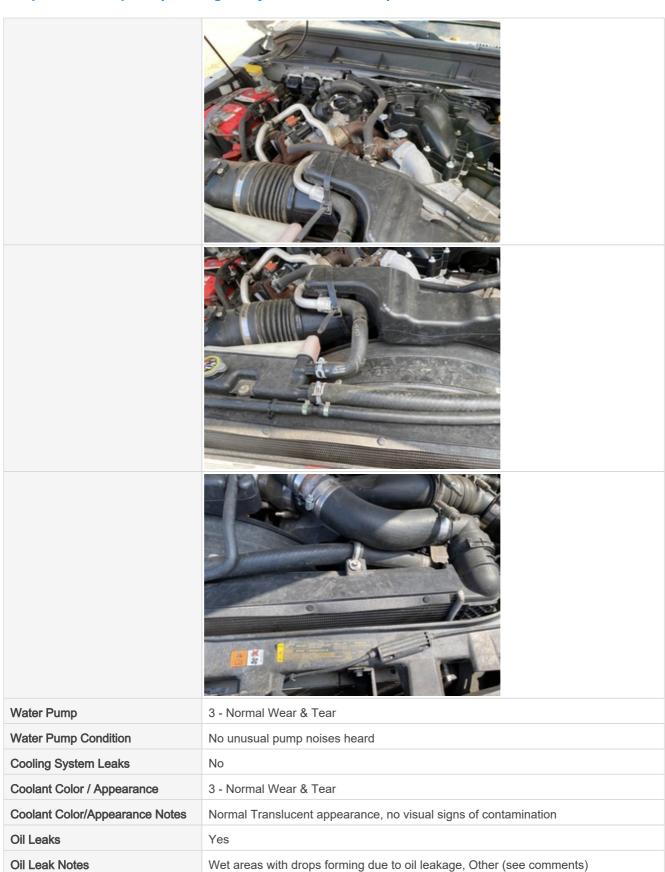












Date Submitted: 09-13-2022 09:40 PM



Comments	Very small leak possibly coming from bottom left side of oil pan gasket
Oil Leak Photos	
Oil Color / Appearance	3 - Normal Wear & Tear
Oil Color / Appearance Notes	Clean oil appearance, no signs of cross contamination, Appropriate oil level
Fuel Leaks	No
Equipped with DPF (Diesel Particulate Filter)	Yes
DPF Condition	3 - Normal Wear & Tear
DPF Condition Notes	Filter housing is intact with no signs of damage or malfunction, DPF indicator is not illuminated



DPF Photos	
Requires DEF (Diesel Exhaust Fluid)	Yes
DEF Tank	3 - Normal Wear & Tear











Overall Engine Appearance	Clean & dry
Overall Engine Comments	Minor oil leak could be coming from oil pan gasket left side. Mechanic also said that all 8 injectors were recently replaced. The engine harness was also recently replaced. Recently serviced. Serpentine belt for air compressor needs to be realigned and/or replaced.


Aux. Engine Inspection Points

Instructions	Assess the condition of the aux. engine / power unit.
	For items on a 4 point scale, evaluate using the following criteria:
	4 = Like New, Recently Replaced 3 = Normal Wear & Tear 2 = Above Average Wear 1 = Service Required

Drivetrain Inspection Points

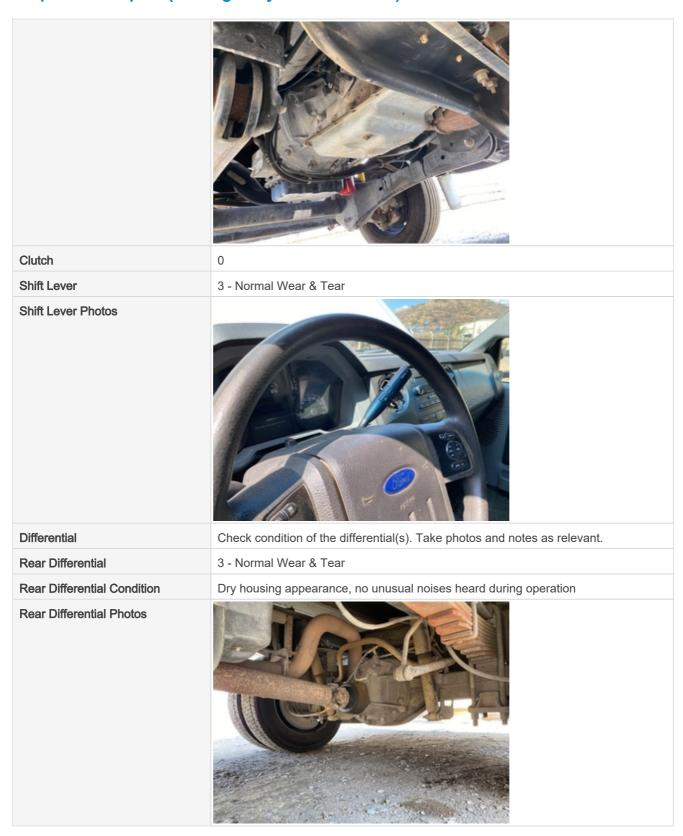
Drivetrain	
Transmission Info (Make/Model)	Automatic 6 speed Ford Trans
Drive Type	4X2
Overdrive	Yes
Transmission	3 - Normal Wear & Tear
Transmission Condition	No unusual noises or vibrations



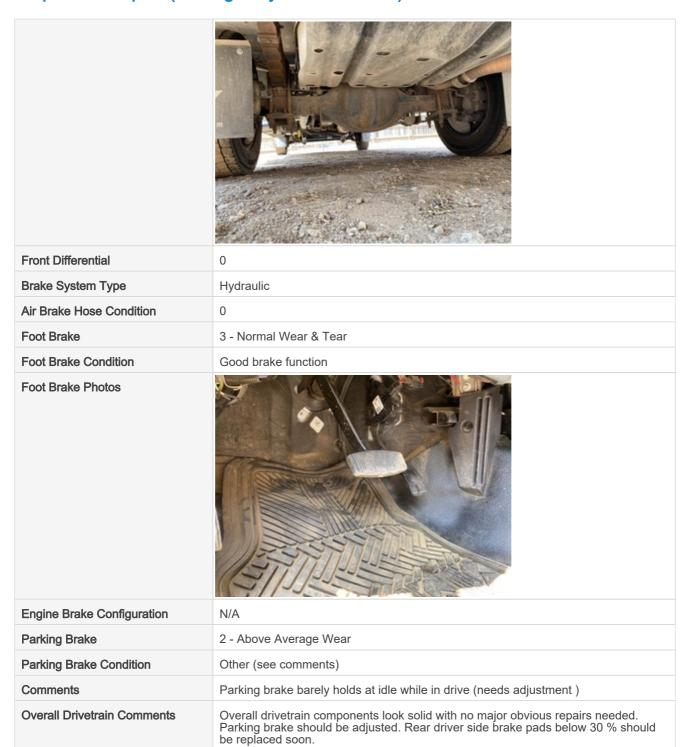


Date Submitted: 09-13-2022 09:40 PM










Chassis & Axle Inspection Points

Chassis


Frame

Frame Condition	3
Comments	As normal
















Suspension

Suspension	3
Comments	Front shocks recently replaced, leaf spring assemblies look great
























Steering

Steering	
Steering Components	3
Comments	Looks good
Steering Components Photos	





Date Submitted: 09-13-2022 09:40 PM



Inspection Report (On-Highway Service Truck)

Steer Axle Photos







Wheels & Tires

Wheels & Hub Condition

Wheels & Hub Photos












Wheel Seal Leaks	No
Tire Brand	Toyo (front) Continental (rear)
Tire Size	225/70R/19.5 (front and rear)
Front Left Tire - Ratio Remaining	30%

Front Left Tire Photos








Front Right Tire - Ratio Remaining

Transfer in a read remaini

30%

Front Right Tire Photos

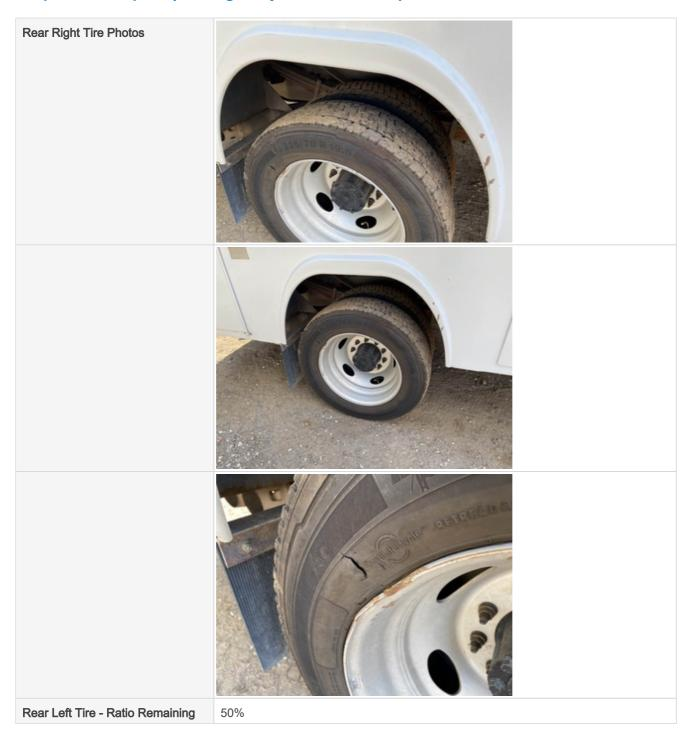





Rear Right Tire - Ratio Remaining

30%









Brake Components

Diake Components	
Brake Shoe Thickness	70%
Comments	3 out of 4 brakes shoes are at 70% of brake pad life left. Rear left side brake pads down to 10%
Brake Shoe Photos	

Overall Chassis Condition

O TOTAL OTRACOIC COTTAINOT	
Overall Chassis	3
Overall Chassis Comments	Overall chasis in solid condition with no major obvious problems found.



Overall Chassis & Undercarriage Photos















Additional Axles

Check the condition of all other axles. Specify the position and type of axle. Note any damage or wear. Take photos.

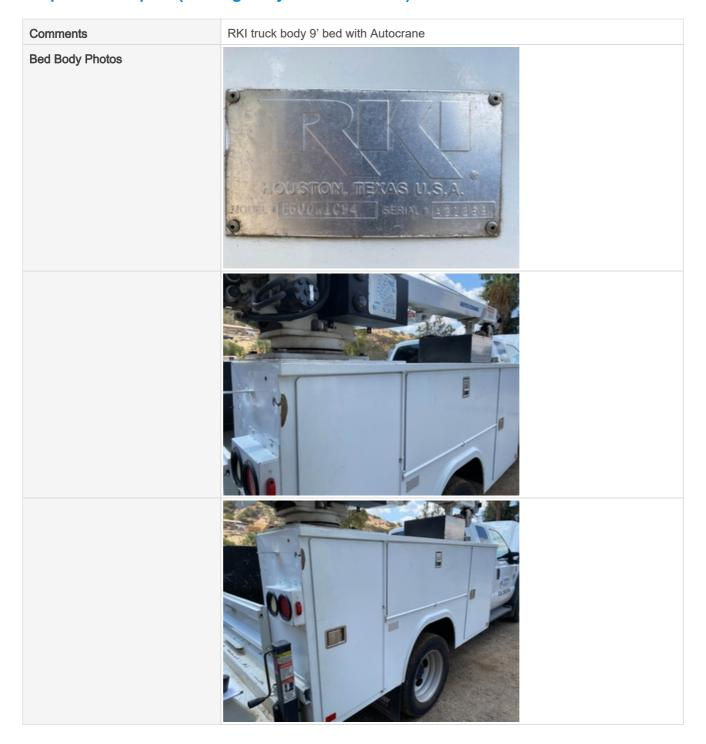
Additional Inspection Points

Service Truck Body


Additional Inspection Points: Tool Truck

Tool Truck Body	Check the condition of the tool truck bed body, tool boxes (interior and exterior), and lift gate (if equipped).
Bed Body	3
















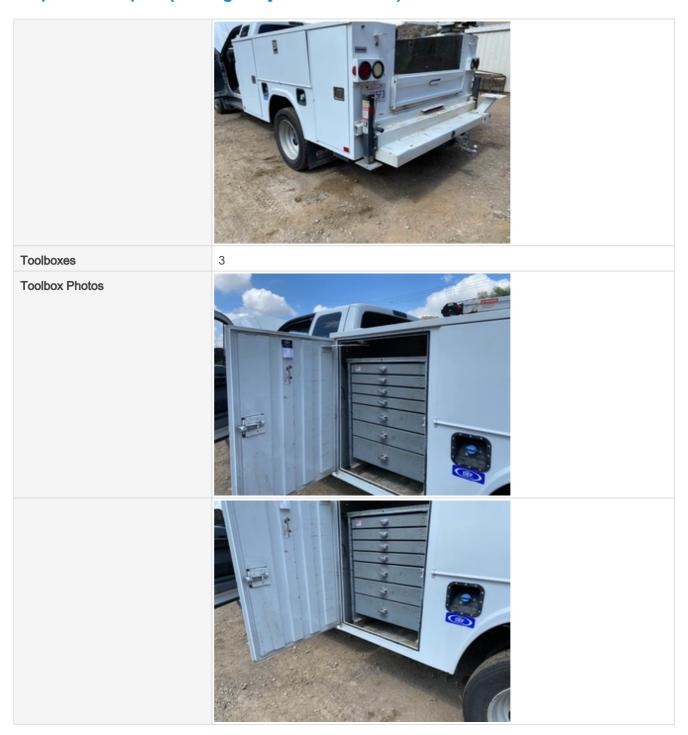































Liftgate Function

(

Additional Features

Air Compressor Condition	3
Air Compressor Functionality	Operating as expected
Comments	However, hose reel not installed and air is leaking to atmosphere. Compressor belt alignment needs to be addressed. Compressor sounds strong and air tank mounted correctly under cab. Possible pulley worn or misaligned and serpentine belt needs adjustment



Air Compressor Photos	
Crane Condition	3
Crane Functionality	Operating as expected
Comments	Crane in good shape
Crane Photos	



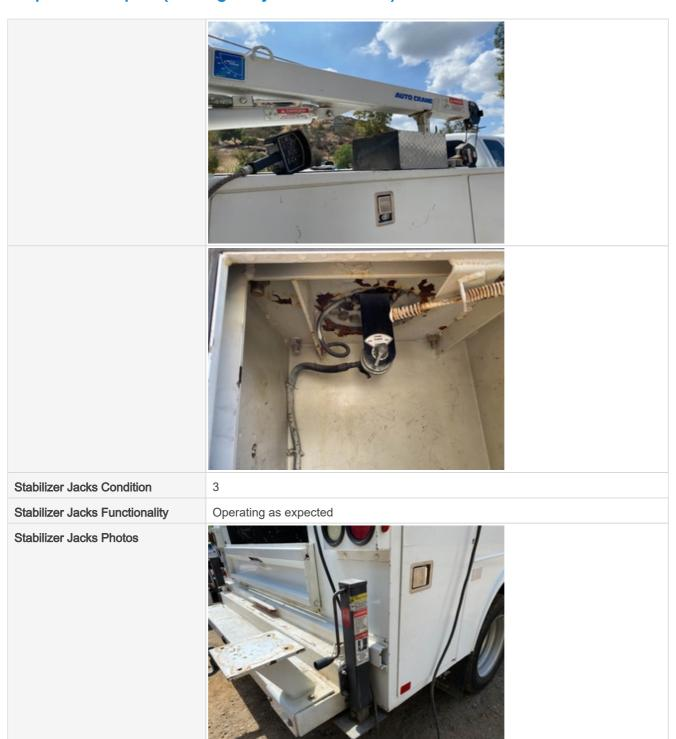






Date Submitted: 09-13-2022 09:40 PM













Functional Test

Instructions	Evaluate the following on a 4 point scale (leave comments where an explanation is appropriate):
	4 = Like New, Recently Replaced 3 = Normal Wear & Tear 2 = Above Average Wear 1 = Service Required
Forward & Reverse	3 - Normal Wear & Tear
Steering	3 - Normal Wear & Tear

Date Submitted: 09-13-2022 09:40 PM



Inspection Report (On-Highway Service Truck)

Engine	3 - Normal Wear & Tear
Comments	Possibly front pulley noise (could be heard at idle)
Controls	3 - Normal Wear & Tear
Overall Functional Test Comments	Overall engine, trans and chasis is in great condition. A few minor repairs needed to be 100% but overall a good service truck that can go right into service. Crane operates and air compressor already equipped. A solid high end
Operating Video	Click to Download

Inspection Summary

mopeodon Cummary	
Exterior Rating	4 - Like New, Recently Replaced
Interior Rating	4 - Like New, Recently Replaced
Safety Rating	3 - Normal Wear & Tear
Quality Rating	4 - Like New, Recently Replaced
Functionality Rating	3 - Normal Wear & Tear
Overall Rating	3 - Normal Wear & Tear
What's Great About the Machine	Pictures don't do this truck Justice. It's super clean inside and out. Normal wear & tear but all minor. The engine has had major repairs done that makes this truck extra dependable. The engine harness and all eight injectors were recently replaced. The engine had a full service and the powertrain maintenance is kept up well. In addition, with a well known brand like Autocrane, this service truck is equipped to perform major repairs with lifting capacities up to 4,000 lbs.
What Needs Work	Engine mounted air compressor needs to be addressed for full functioning performance. The serpentine belt may be misaligned and may be causing the noise heard at idle. (Should be a simple fix). The rear driver side brake pads should be replaced soon. (Below 30% of brake pad left) (Autocrane) fixed crane annual certification should be performed for safety protocols. Possible minor engine oil leak at underneath left side of engine from what seems to be the engine oil pan gasket. Air line open to atmosphere and should be connected to an air hose reel or plugged.
Inspector's Name	Mario Ramirez
Date/Time	09-09-2022