

General Info

Year	2007
Make	CAT
Model	345CL
Serial Number	PJW02097
Hour Meter Reading	8,890 + 3,390 = 12,280
Previous Application (e.g., earth moving, mining, demolition, etc)	General Construction

Dimensions

39'1"
12'
12'
100,750

Features and Configuration

Control Station Type	Cab
Bucket	No
Blade	No
Additional Attachment(s)	No
Hydraulic Coupler	No
Auxiliary Hydraulics	No
Hydraulic Thumb	No
Heat	Yes
A/C	Yes
Radio	Yes
Backup Camera	No
OMM (Operator & Maintenance Manual)	Yes
Telematics	No

OMM Specifications

OMM Specifications



Detail Specifications	Take photos of the detailed spec pages included in the operator's manual
OMM Spec Photos	Augericht Bernanden und eine Bernanden u


Exterior Walkaround Photos

Exterior 360 Walkaround




Instructions	Take photos of the exterior of the piece of equipment. Capture a full 360 degree walk around and all major components. Must have shots to capture: - Front - 45 degree corner shot of left front - 45 degree corner shot of right front - Left side - Right side - Rear - 45 degree corner shot of left rear - 45 degree corner shot of left rear - 45 degree corner shot of right rear Tips for good photos: - Move the equipment into a open area without any visual distractions or other equipment in the background
Exterior Walkaround Photos	

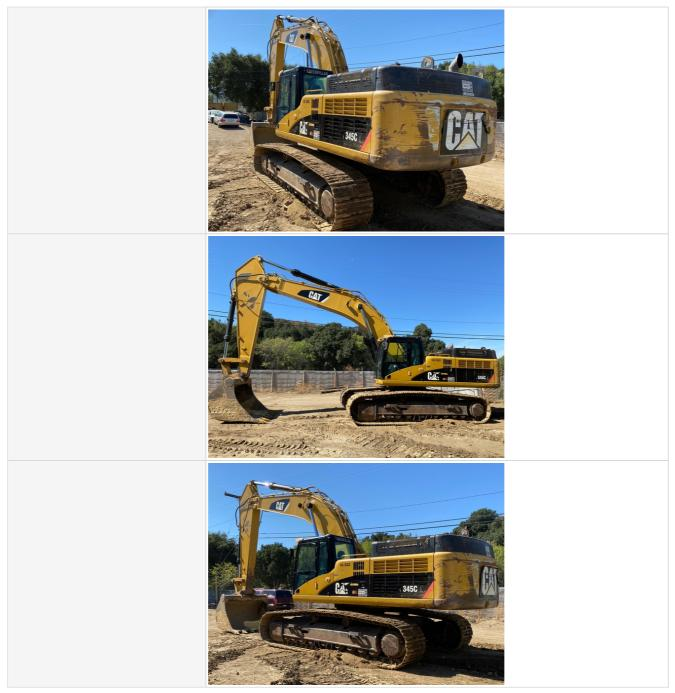












General Appearance Inspection Points

General Appearance

Front	3 - Normal Wear & Tear
Front Condition	No visible damage

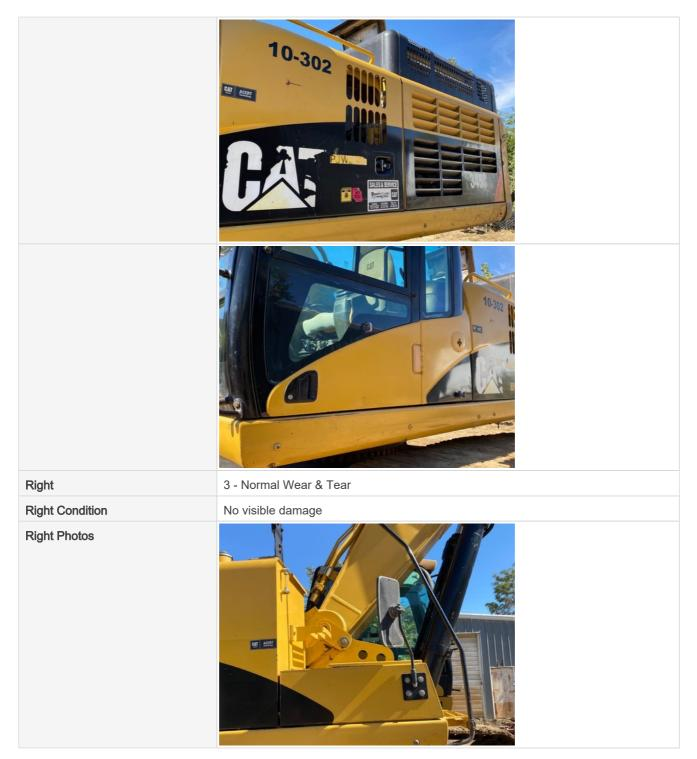


Front Photos	<image/>
Rear	3 - Normal Wear & Tear
Rear Condition	Other (see comments)
Comments	Minor wear at rear
Rear Photos	

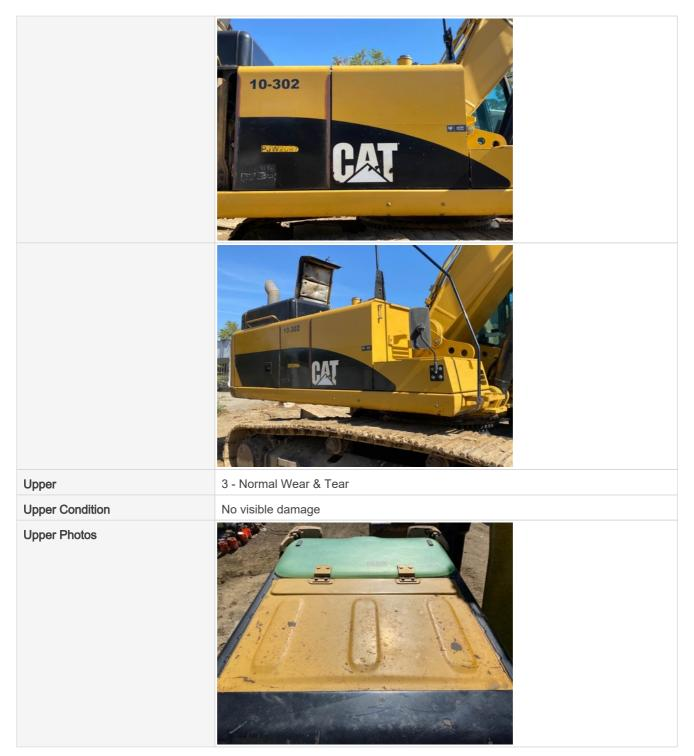


Left	3 - Normal Wear & Tear
Left Condition	No visible damage
Left Photos	












Body Panels (Any Rust Damage?)	3 - Normal Wear & Tear
Body Panel Condition	No visible damage, good paint condition and panel fitment
Body Panels Photos	
Doors / Canopy Latches	3 - Normal Wear & Tear
Doors / Canopy Latches Condition	No visible damage




Doors / Canopy Latches Photos	
Glass Condition	3 - Normal Wear & Tear
Glass Condition Notes	Glass intact, no visible damage
Glass Condition Photos	CATERPILLAR
















Mirrors Photos	
Lighting System	3 - Normal Wear & Tear
Lighting System Condition	No visible damage, lighting system is operational
Lighting System Photos	


Control Station Inspection Points

Control Station




Serial Number Plate Photo	MODEL 345C CATERPILLAR® CATERPI
Operator Cabin Overall	3 - Normal Wear & Tear
Operator Cabin Overall Condition	Good cabin appearance, solid floors, panels, and ceiling
Operator Cabin Photos	
















Operator's Seat & Arm Rests Photos	
Seat Belt	3 - Normal Wear & Tear
Seat Belt Condition	Seat belt secures properly. Belt is intact and in good condition
Seat Belt Photos	
Cabin Lights	3 - Normal Wear & Tear
Cabin Lights Condition	Cabin lights are installed with all light covers in place, bulbs are installed and working properly
Safety Lock Out / Stop	3 - Normal Wear & Tear
Safety Lock Out / Stop Condition	Safety lock out device is present, in good condition, and functional



Safety Lock Out / Stop Photos	
Controls & Switches	3 - Normal Wear & Tear
Controls & Switches Condition	All switches are installed and functional
Controls & Switches Photos	



Hour Meter Activity	3 - Normal Wear & Tear
Hour Meter Condition	Hour meter is functional and in good condition, Hour meter is functional, with some minor wear and/or cosmetic damage, Other (see comments)
Comments	3,390 needs to be added to hour meter (hour meter was replaced)
Hour Meter Activity Photos	
Other Gauge Activity	3 - Normal Wear & Tear
Other Gauge Condition	All cockpit gauges are functional and in good condition



Other Gauge Activity Photos	
Heater & A/C	3 - Normal Wear & Tear
Heater & A/C Condition	Heater and A/C work and transition through full temperature range
Heater & A/C Photos	
Fans / Vents	3 - Normal Wear & Tear
Fans / Vents Condition	Fan vents are functional, in good condition, and move through a full adjustable range of motion
Fans / Vents Photos	




Travel Alarm	3 - Normal Wear & Tear
Travel Alarm Condition	Travel alarm is installed and functioning as expected
Horn	3 - Normal Wear & Tear
Horn Condition	Horn is installed and functioning as expected
Backup Camera	0
Fire Extinguisher	0
First Aid Kit	0

Engine Inspection Points


Engine

Engine Type (Make, Model, Cylinders, Hp)	CAT - C13 - 6CYL 320HP
Emissions Tier	Tier 3
Engine Serial Number	MHX05399
Engine Fuel Type	Diesel
Engine Photos	

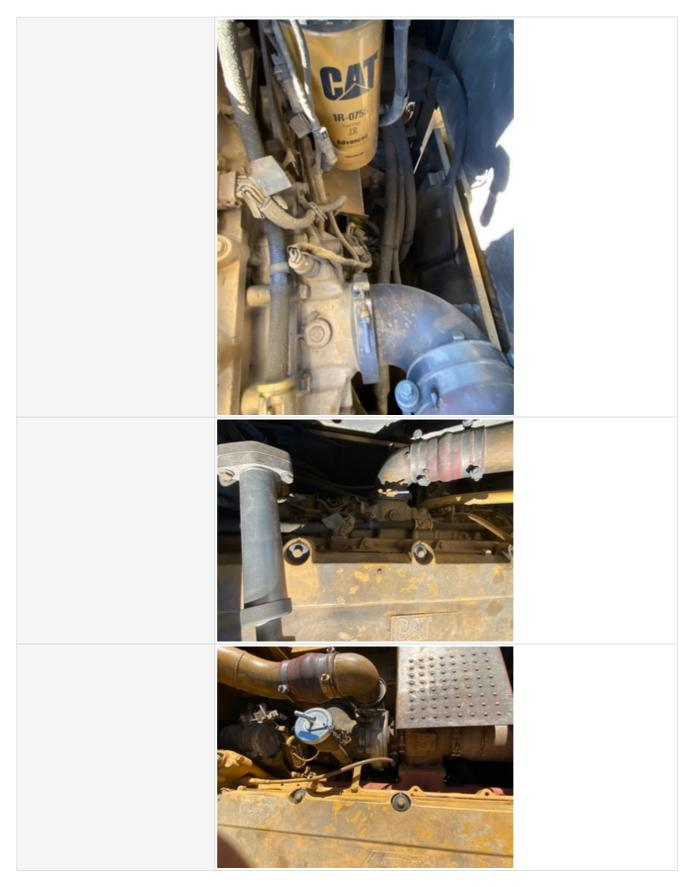














Blow-by (Visual Observation Check)	No
Unusual Noises (Upon Start-up, Idle, Shutdown)	No
Unusual Noise Notes	No unusual noises heard
Engine Smoke (Upon Start-up, Idle, Shutdown)	No
Engine Smoke Notes	No engine smoke issues observed
Engine Exhaust Color	Clear
Battery	3 - Normal Wear & Tear
Battery Condition	Clean & dry appearance, tight connections
Radiator	3 - Normal Wear & Tear
Radiator Condition	Radiator fins & components appear to be in good working order, no signs of damage or leaks
Radiator Photos	



Belts	3 - Normal Wear & Tear
Belt Condition	Belts appear in good condition & alignment with proper tension
Hoses	3 - Normal Wear & Tear
Hose Condition	Firm, pliant hoses with no signs of wear or leaks
Water Pump	3 - Normal Wear & Tear
Water Pump Condition	No unusual pump noises heard
Cooling System Leaks	No
Coolant Color / Appearance	3 - Normal Wear & Tear
Coolant Color/Appearance Notes	Normal Translucent appearance, no visual signs of contamination
Oil Leaks	No
Oil Color / Appearance	3 - Normal Wear & Tear
Oil Color / Appearance Notes	Clean oil appearance, no signs of cross contamination, Appropriate oil level
Fuel Leaks	No
Equipped with DPF (Diesel Particulate Filter)	No
Requires DEF (Diesel Exhaust Fluid)	No
Overall Engine Appearance	Clean & dry
Overall Engine Comments	Overall engine in excellent condition and runs healthy.

Drivetrain Inspection Points

Drivetrain

Directain	
Hydrostatic Transmission?	Yes
2 Speed?	Yes
Hydrostatic Drive Configuration	Split Transmission
Drive Motors	3 - Normal Wear & Tear
Comments	Drive motors work well (covers in place did not get a visual)




Hydrostatic Parking Brake	3 - Normal Wear & Tear
Hydrostatic Parking Brake Condition	Good brake function
Overall Drivetrain Comments	Overall drivetrain working well
Chassis Inspection Points	8
Boom Condition	3 - Normal Wear & Tear
Boom Photos	
































Boom Base Pin & Bushings	3 - Normal Wear & Tear
Boom Base Pin & Bushings Photos	

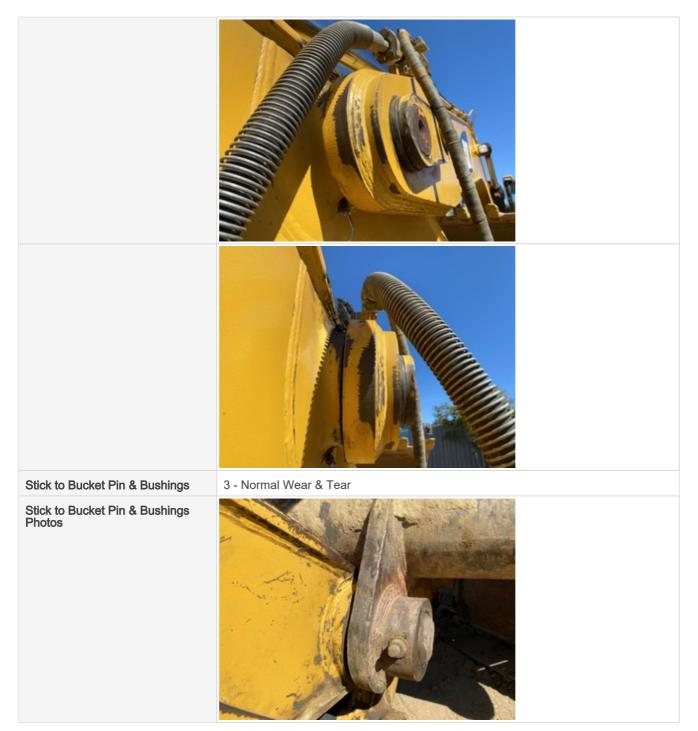






Boom to Stick Pin & Bushings	3 - Normal Wear & Tear
Boom to Stick Pin & Bushings Photos	









Turntable Bearing	3 - Normal Wear & Tear
Turntable Bearing Photos	













Overall Chassis Comments Overall chasis in solid condition front to back. All implements held together tight with no excessive play found. Undercarriage Inspection Points		
Overall Chassis Comments Overall chasis in solid condition front to back. All implements held together tight with no excessive play found. Undercarriage Inspection Points		
Ino excessive play found. Undercarriage Inspection Points	Overall Chassis	3 - Normal Wear & Tear
	Overall Chassis Comments	Overall chasis in solid condition front to back. All implements held together tight with no excessive play found.
Undercarriage Overall Condition 3 - Normal Wear & Tear	Undercarriage Inspection	Points
	Undercarriage Overall Condition	3 - Normal Wear & Tear






















Tracks	3 - Normal Wear & Tear
Tracks Photos	








Left Side: Link Bushings / Drive Sprocket / Shoe Condition	3 - Normal Wear & Tear
Left Side: Upper & Lower Roller / Front Idler Condition	3 - Normal Wear & Tear
Track Condition: Left Front	70%
Track Condition: Left Rear	70%




Undercarriage Left Side Photo Instructions	Take photos of the undercarriage of this piece of equipment. Must have shots to capture: - Roller Frame (left) - Track Tensioner (left) - Track Pads (left) - Grouser Height (left) - Track Links (left) - Track Bushings (left) - Carrier Rollers (left) - Track Rollers (left) - Idler (left) - Sprocket (left)
Undercarriage Left Side Photos	




























Right Side: Link Bushings / Drive Sprocket / Shoe Condition	3 - Normal Wear & Tear
Right Side: Upper & Lower Roller / Front Idler Condition	3 - Normal Wear & Tear
Track Condition: Right Front	70%
Track Condition: Right Rear	70%
Undercarriage Right Side Photo Instructions	Take photos of the undercarriage of this piece of equipment. Must have shots to capture: - Roller Frame (right) - Track Tensioner (right) - Track Pads (right) - Grouser Height (right) - Track Links (right) - Track Bushings (right) - Carrier Rollers (right) - Track Rollers (right) - Idler (right) - Sprocket (right)
Undercarriage Right Side Photos	

























Hydraulics Overall Inspection Points


Hydraulics Overall

Wet or Damp Hydraulic Lines / Fittings	No
Appearance of Hydraulic Lines / Fittings	3
Hydraulic Lines / Fittings Condition	Hydraulic lines & fittings are clean and in good condition




























Unusual Noises (Hydraulic Pump)	No
Hydraulic Pump Notes	No unusual noises heard during operation
External Controls / Levers	3
External Controls / Levers Condition	Good function & condition of hydraulic controls





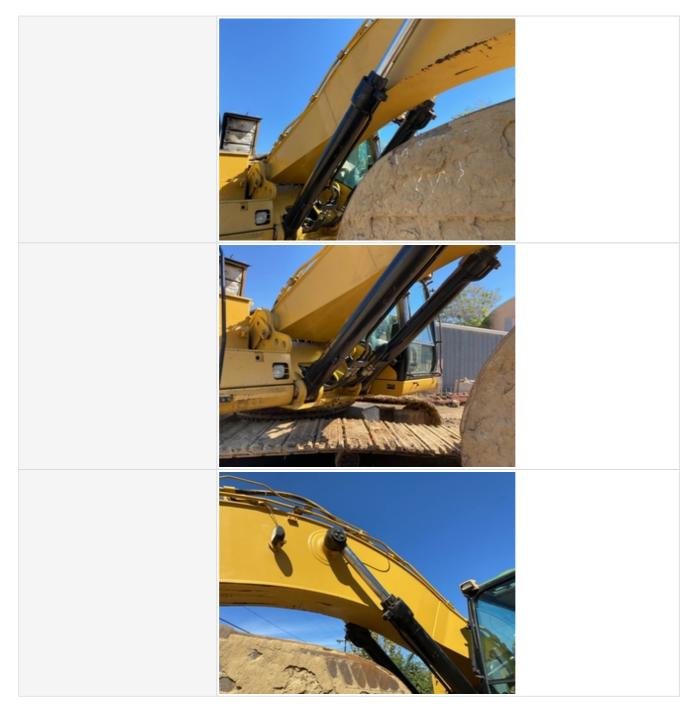





Hydraulics Cylinders Inspection Points

Boom Cylinder	Check the boom cylinder. Note any wear, pitting, discoloration, etc. Take photos.
Boom Cylinder: Mounting Pin	3
Boom Cylinder: Oil Leaks	No
Boom Cylinder Photos	












Stick Cylinder	Check the stick cylinder. Note any wear, pitting, discoloration, etc. Take photos.
Stick Cylinder: Mounting Pin	3
Stick Cylinder: Oil Leaks	Yes
Comments	Seepage out of rod seal
Stick Cylinder Photos	




Bucket Cylinder	Check the bucket cylinder. Note any wear, pitting, discoloration, etc. Take photos.
Bucket Cylinder: Mounting Pin	3
Bucket Cylinder: Oil Leaks	No











Blade	Check the blade. Note any wear, pitting, discoloration, etc. Take photos.
Blade	0

Functional Test

Forward & Reverse	3 - Normal Wear & Tear
Swing Table Rotation	3 - Normal Wear & Tear
Boom Lift / Angle / Tilt	3 - Normal Wear & Tear
Overall Functional Test Comments	Overall all functions operate well. Engine sounds healthy and hydraulics function great.
Operating Video	Click to Download

Overall Assessment

Overall Assessment		
Exterior Rating	3	
Interior Rating	3	
Safety Rating	3	
Quality Rating	3	
Functionality Rating	3	
Overall Rating	3	
What's Great About the Machine	Machine is in excellent condition. No major repairs needed from a visual standpoint. The Cab interior, hydraulic component area (center of machine), engine compartment, hydraulic pump and tracks are in great condition. This machine is well kept for having over 12,000 hours.	
What Needs Work	A few hydraulic hoses are starting to show seepage leaks in hydraulic pump compartment. Some cosmetic damage like the rear cat plate loose at counterweight. Besides that, hard to find issues with this unit.	
Any Additional Info from the Seller?	Engine was rebuilt ensuring longevity with the engine. This machine does not come with a bucket.	
Date/Time	10-17-2022	