

General Info

Year	2014
Make	JLG
Model	600AJ
Serial Number	0300192692
Hour Meter Reading	2,377
Previous Application (e.g., earth moving, mining, demolition, etc)	Equipment Rentals

Dimensions

Measurement Guide	
A. Length (ft and inches)	30'
B. Width (ft and inches)	8'3"
C. Height (ft and inches)	8'6"
Operational Weight (lbs)	24,895Lbs.

Features and Configuration

r catures and corniguration	OI1
Max Lift Height	60'7"
Max Lift Capacity	1,000Lbs.
Electric Powertrain	No
Jib	Yes
Hydraulic Leveling	Yes
Power to Platform	Yes
Outriggers	No
Additional Attachment(s)?	No
OMM (Operator & Maintenance Manual)	Yes
Telematics	No

Exterior 360 Walkaround

Exterior 360 Walkaround



Inspection Report (Boom Lift)

Instructions

Take photos of the exterior of the piece of equipment. Capture a full 360 degree walk around and all major components.

Must have shots to capture:

- 45 degree corner shot of left front45 degree corner shot of right front
- Left side
- Right side
- Rear
- 45 degree corner shot of left rear45 degree corner shot of right rear

Tips for good photos:
- Move the equipment into a open area without any visual distractions or other equipment in the background

Exterior Walkaround Photos















Inspection Report (Boom Lift)









General Appearance Inspection Points

General Appearance


















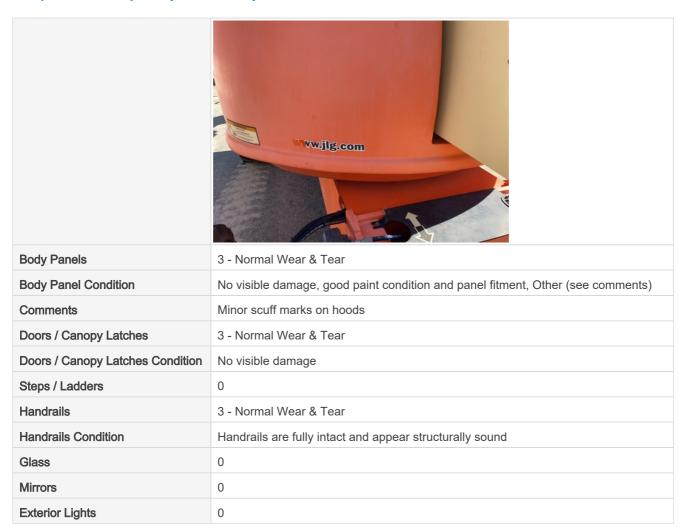








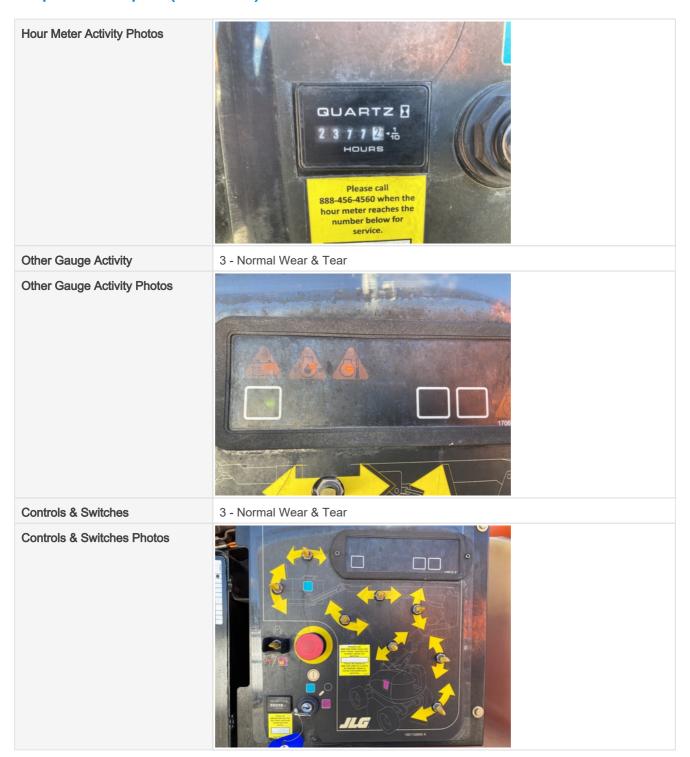
Inspection Report (Boom Lift)



Control Station Inspection Points












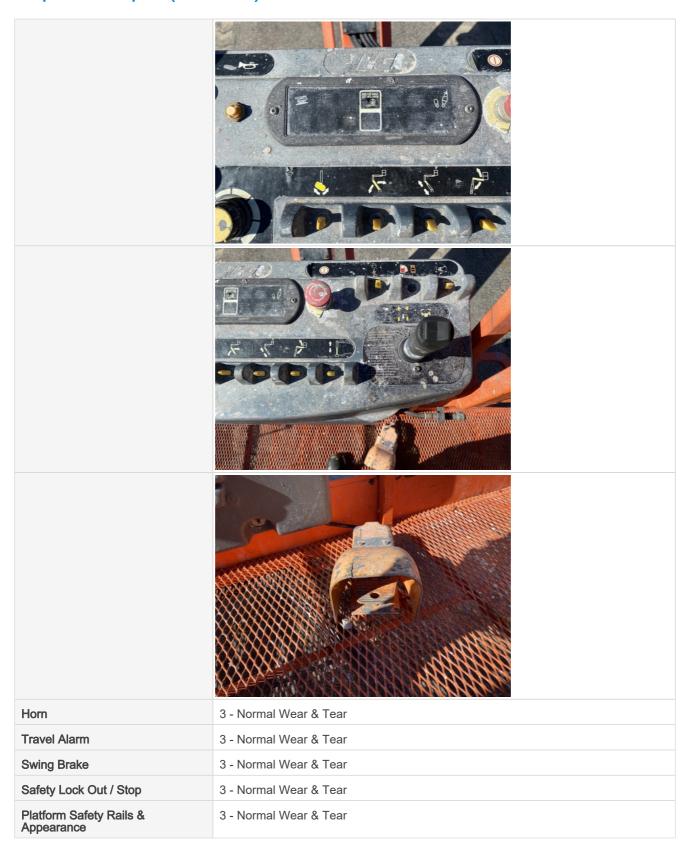














Inspection Report (Boom Lift)


Platform Safety Rails & Appearance Photos


















Platform Controls	3 - Normai Wear & Tear
Powertrain Inspection Points	
Engine	
Engine Type (Make, Model, Cylinders, Hp)	DEUTZ - TD2.9L4 - 4Cyl 2.9L - 67HP
Emissions Tier	Tier 4F
Engine Serial Number	11633324
Engine Fuel Type	Diesel
Engine Photos	





















Blow-by (Visual Observation Check)	No
Unusual Noises (Upon Start-up, Idle, Shutdown)	No
Unusual Noise Notes	No unusual noises heard
Engine Smoke (Upon Start-up, Idle, Shutdown)	No
Engine Smoke Notes	No engine smoke issues observed
Engine Exhaust Color	Clear
Battery	3 - Normal Wear & Tear
Battery Condition	Like new, recently replaced, Other (see comments)
Battery Condition Photos	
Radiator	3 - Normal Wear & Tear
Radiator Condition	Radiator fins & components appear to be in good working order, no signs of damage or leaks
Belts	3 - Normal Wear & Tear
Belt Condition	Belts appear in good condition & alignment with proper tension
Hoses	3 - Normal Wear & Tear
Hose Condition	Firm, pliant hoses with no signs of wear or leaks




Inspection Report (Boom Lift)

Water Pump	3 - Normal Wear & Tear
Water Pump Condition	No unusual pump noises heard
Cooling System Leaks	No
Coolant Color / Appearance	3 - Normal Wear & Tear
Coolant Color/Appearance Notes	Normal Translucent appearance, no visual signs of contamination
Oil Leaks	No
Oil Color / Appearance	3 - Normal Wear & Tear
Oil Color / Appearance Notes	Clean oil appearance, no signs of cross contamination, Appropriate oil level
Fuel Leaks	No
Requires DEF (Diesel Exhaust Fluid)	No
Overall Engine Appearance	Clean & dry
Overall Engine Comments	Engine surfaces showing signs of exposure to costic chemicals such as pressure washing cleaners or had been exposed to saltwater atmospheric conditions (like working near the ocean for long periods)


Drivetrain Inspection Points

Drivetrain Take close-up photos of the drivetrain components including transmission housing, drive shaft, drive motors, fittings, and hoses. Note any damage or wear. Drivetrain Photos








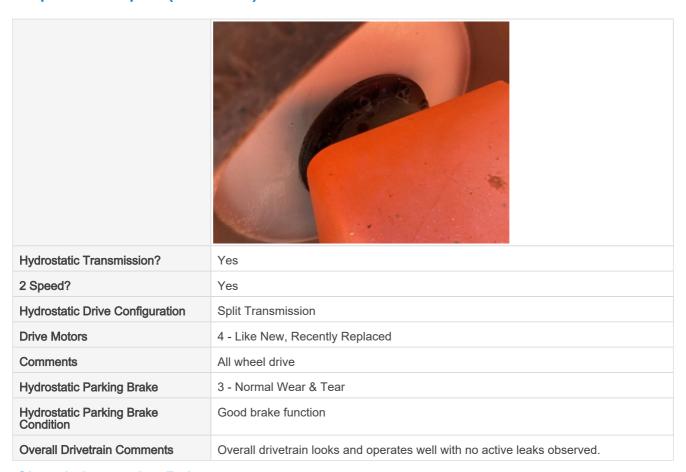








Inspection Report (Boom Lift)



Chassis Inspection Points

Frame	3 - Normal Wear & Tear
Frame Photos	





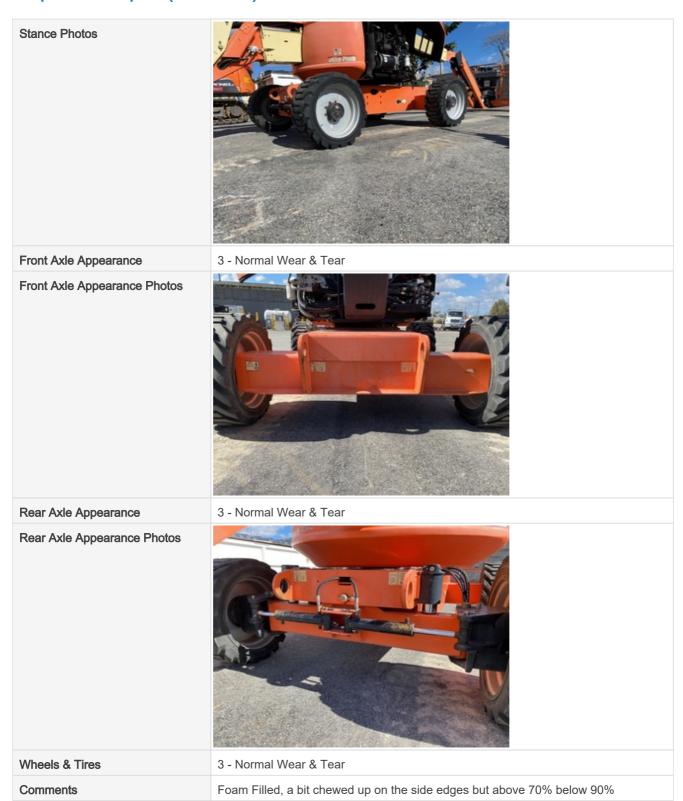




Stance

3 - Normal Wear & Tear







Wheels & Tires Photos

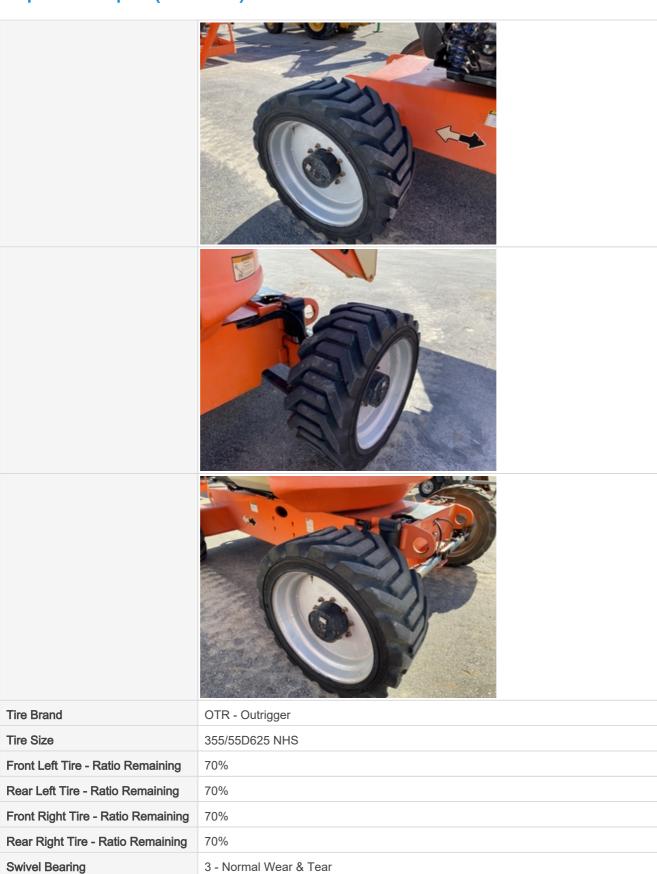




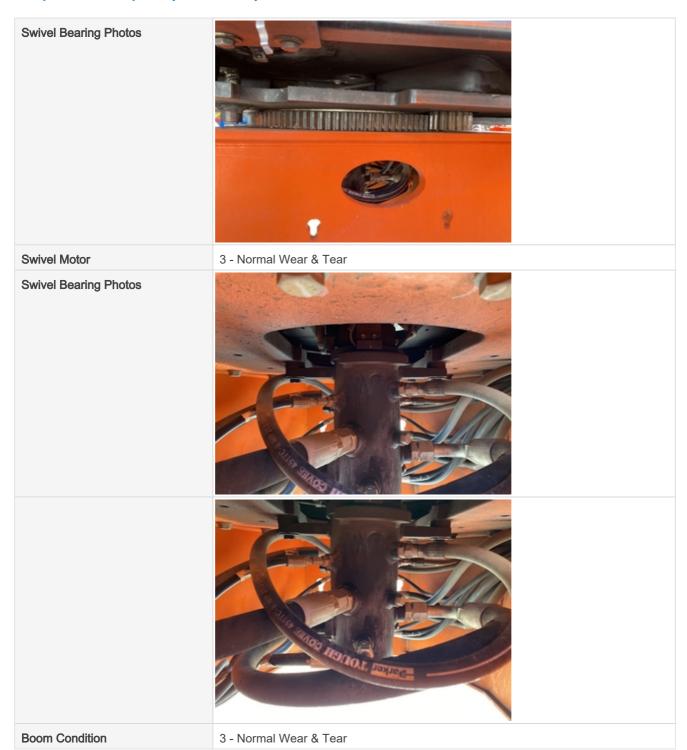














































	Control of the Contro
Overall Chassis	3 - Normal Wear & Tear
Overall Chassis Comments	Overall chassis well kept and no obvious major issues observed.

Hydraulics Overall Inspection Points

Hydraulics Overall


Hydraulic System

Take close-up photos of the hydraulic components including the pump, lines, fittings, controls, and levers. Note any damage, wear, or leaks.

Hydraulic System Photos









Inspection Report (Boom Lift)

Unusual Noises (Hydraulic Pump)


Hydraulic Pump Notes

Comments

No

No unusual noises heard during operation

Hydraulics visual in prestine condition

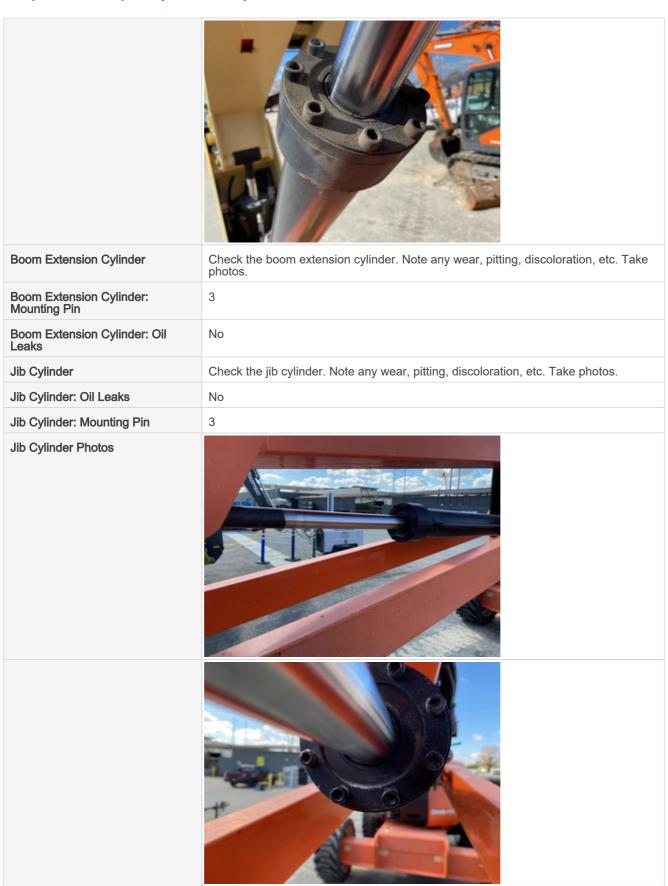




Hydraulics Cylinders Inspection Points

Hydraulics Cylinders Insp	ection Points
Boom Lift Cylinders	Check the boom lift cylinders. Note any wear, pitting, discoloration, etc. Take photos.
Boom Lift Cylinders: Mounting Pin	3
Boom Lift Cylinders: Oil Leaks	No
Boom Lift Cylinders Photos	







Basket Tilt Cylinder	Check the basket tilt cylinders. Note any wear, pitting, discoloration, etc. Take photos.
Basket Tilt Cylinder: Mounting Pin	3
Basket Tilt Cylinder: Oil Leaks	No
Basket Tilt Cylinder Photos	
Frame Leveling Cylinders	Check the frame leveling cylinders. Note any wear, pitting, discoloration, etc. Take photos.
Frame Leveling Cylinders: Mounting Pin	3
Frame Leveling Cylinders: Oil Leaks	No



Frame Leveling Cylinders Photos	
Outrigger Cylinders	Check the outrigger cylinders. Note any wear, pitting, discoloration, etc. Take photos.
Steering Cylinders	Check the steering cylinders. Note any wear, pitting, discoloration, etc. Take photos.
Steering Cylinders: Mounting Pin	3
Steering Cylinders: Oil Leaks	No
Steering Cylinders Photos	



Inspection Report (Boom Lift)



Functional Test

Forward & Reverse	3 - Normal, Operating as Expected
Swing Table Rotation	3 - Normal, Operating as Expected
Boom Lift / Angle / Tilt	3 - Normal, Operating as Expected
Overall Functional Test Comments	Overall all machines functions operate normal with no obvious issues observed during inspection.
Operating Video	Click to Download

Overall Assessment

Overall Assessment	
Exterior Rating	3 - Normal Wear & Tear
Interior Rating	3 - Normal Wear & Tear
Safety Rating	3 - Normal Wear & Tear
Quality Rating	4 - Like New, Recently Replaced
Functionality Rating	4 - Operating Within Factory Spec
Overall Rating	4 - Like New, Recently Replaced
What's Great About the Machine	The machine is well-maintained all the way around with no immediate repairs needed. No active leaks observed. All four tires foam filled with plenty of tread life left. Powertrain is well-maintained & in excellent condition.
What Needs Work	Decals worn and normal wear and tear scuff marks. Outer edges of tires have minor damage. Minor surface corrosion observed on engine. Overall minor cosmetic imperfections seen.
Date/Time	01-20-2023