

General Info

Year	2010
Make	Genie
Model	Z-40/23NRJ
Serial Number	Z40N10-924
Hour Meter Reading	1,075 Hrs.
Previous Application (e.g., earth moving, mining, demolition, etc)	Rental Equipment

Dimensions

Measurement Guide	O O B
A. Length (ft and inches)	21'5"
B. Width (ft and inches)	4'11"
C. Height (ft and inches)	6'6"
Operational Weight (lbs)	15,229 Lbs.

Features and Configuration

r odtaroo dha oomigaration	
Max Lift Height	47'
Max Lift Capacity	500 Lbs.
Electric Powertrain	Yes
Jib	Yes
Hydraulic Leveling	Yes
Power to Platform	Yes
Outriggers	No
Additional Attachment(s)?	No
OMM (Operator & Maintenance Manual)	No
Telematics	No

Exterior 360 Walkaround

Exterior 360 Walkaround



Inspection Report (Boom Lift)

Instructions

Take photos of the exterior of the piece of equipment. Capture a full 360 degree walk around and all major components.

Must have shots to capture:

- 45 degree corner shot of left front
 45 degree corner shot of right front
- Left side
- Right side
- Rear
- 45 degree corner shot of left rear45 degree corner shot of right rear

Tips for good photos:
- Move the equipment into a open area without any visual distractions or other equipment in the background

Exterior Walkaround Photos































Inspection Report (Boom Lift)



General Appearance Inspection Points

General Appearance

Close-up Exterior Photos





















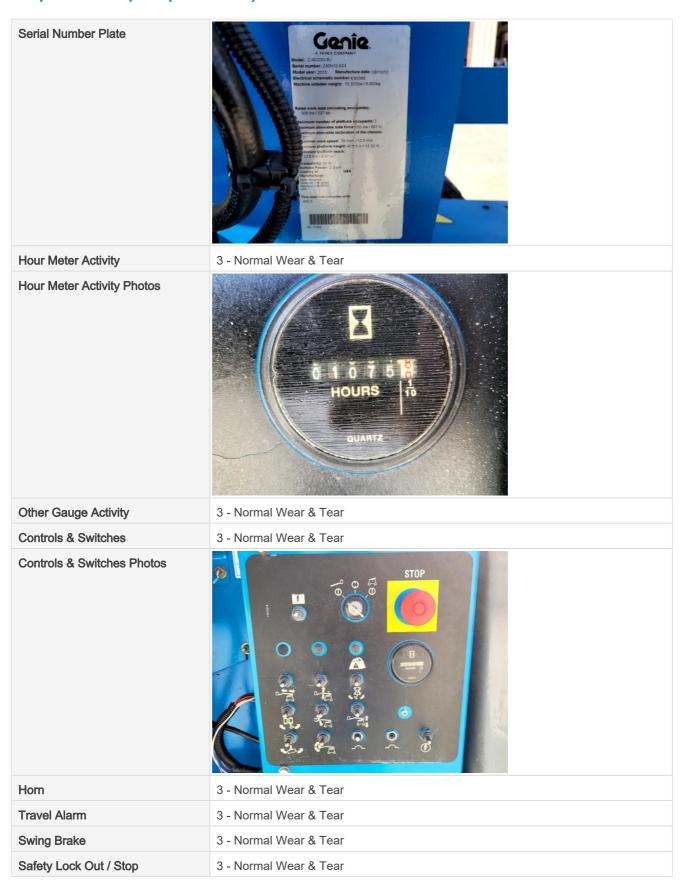





Body Panels	3 - Normal Wear & Tear
Body Panel Condition	No visible damage, good paint condition and panel fitment
Doors / Canopy Latches	3 - Normal Wear & Tear
Doors / Canopy Latches Condition	No visible damage
Steps / Ladders	3 - Normal Wear & Tear
Steps / Ladders Condition	Steps/ladders are fully intact and appear structurally sound
Handrails	3 - Normal Wear & Tear
Handrails Condition	Handrails are fully intact and appear structurally sound
Glass	0
Mirrors	0
Exterior Lights	0

Control Station Inspection Points


















Powertrain Inspection Points









Inspection Report (Boom Lift)

Battery Charger

Wire Harness

Fuse Panel(s)

Computer Appearance

Screen Discoloration?

Tight Connections?

Functional Check

3 - Normal Wear & Tear


3 - Normal Wear & Tear

2 - Above Average Wear

No

Yes

Battery Charger Photos






Comments	Main Boom lift functions cuts out when going up. (Customer to repair issue a.s.a.p.)
Overall Electric Operating System Comments	Overall charging system & all functions (besides book lift function) operating well.

Drivetrain Inspection Points

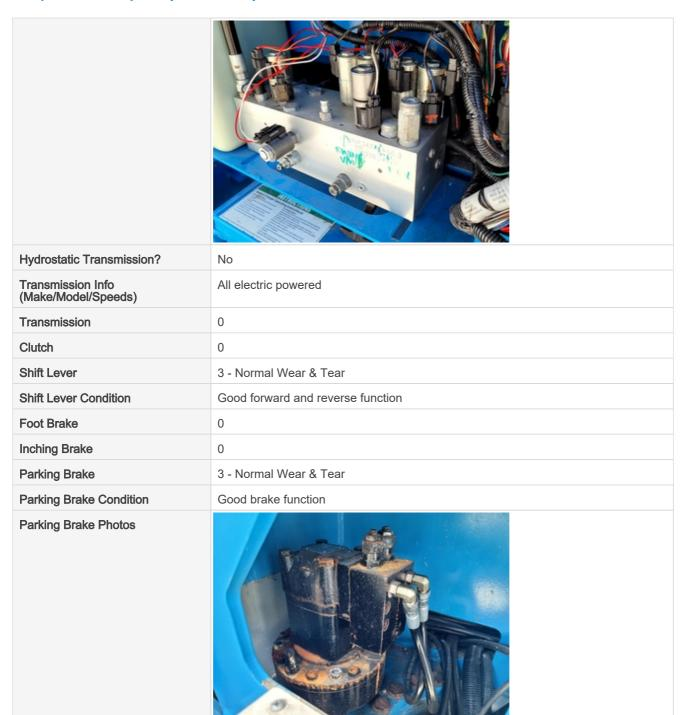
Drivetrain Take close-up photos of the drivetrain components including transmission housing, drive shaft, drive motors, fittings, and hoses. Note any damage or wear. Drivetrain **Drivetrain Photos**







Inspection Report (Boom Lift)



Chassis Inspection Points


Overall Drivetrain Comments

Drivetrain working well in all directions and parking brake works well.


































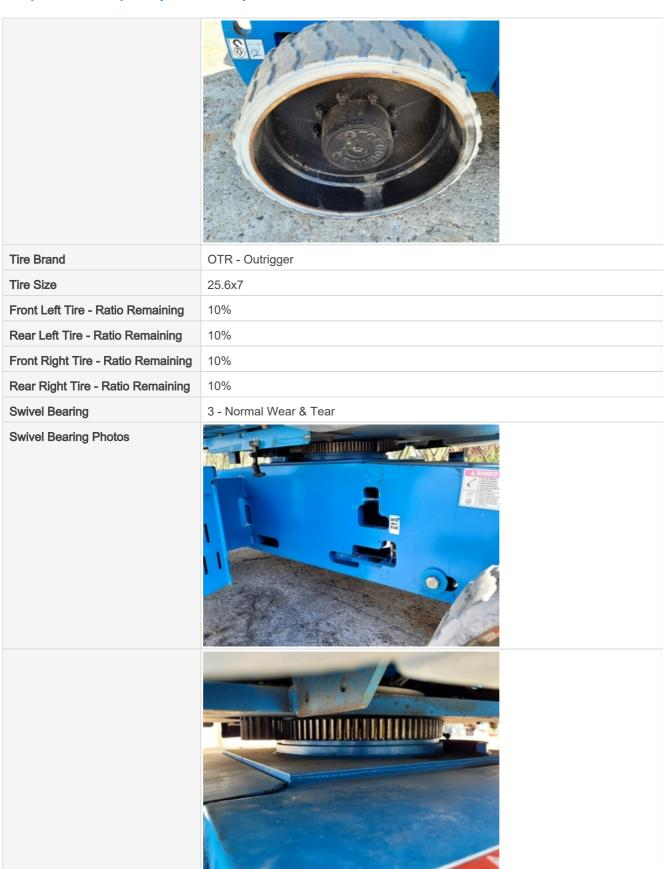





























Boom Wear Guides

Boom Wear Guides Photos

3 - Normal Wear & Tear









Inspection Report (Boom Lift)







Overall Chassis

3 - Normal Wear & Tear

Overall Chassis Comments

Chassis in solid condition with all implements, main frame and body working with no excess play.


Hydraulics Overall Inspection Points

Hydraulics Overall Hydraulic System Take close-up photos of the hydraulic components including the pump, lines, fittings, controls, and levers. Note any damage, wear, or leaks.



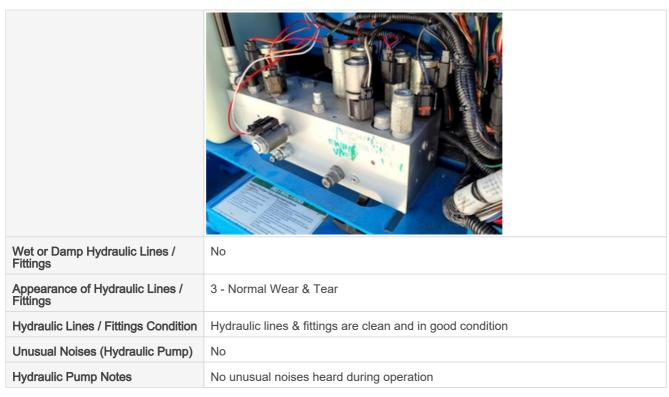








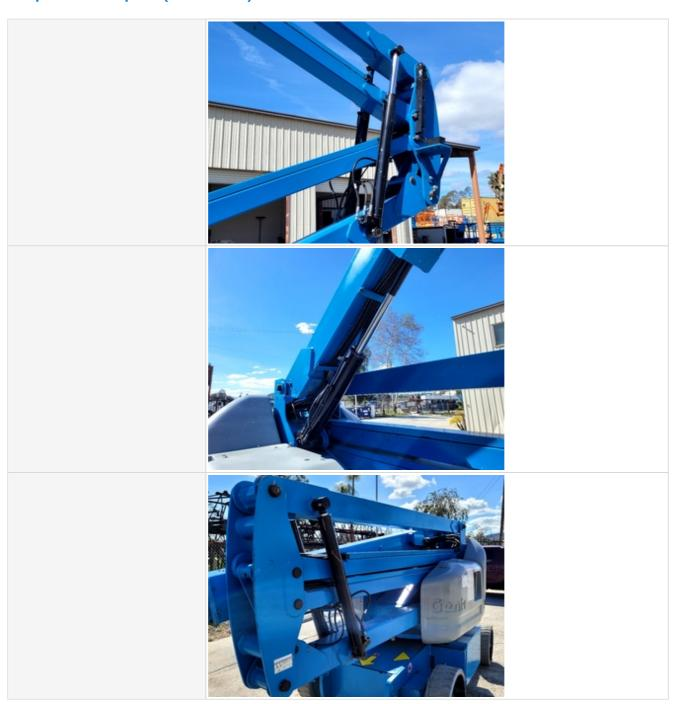
Inspection Report (Boom Lift)



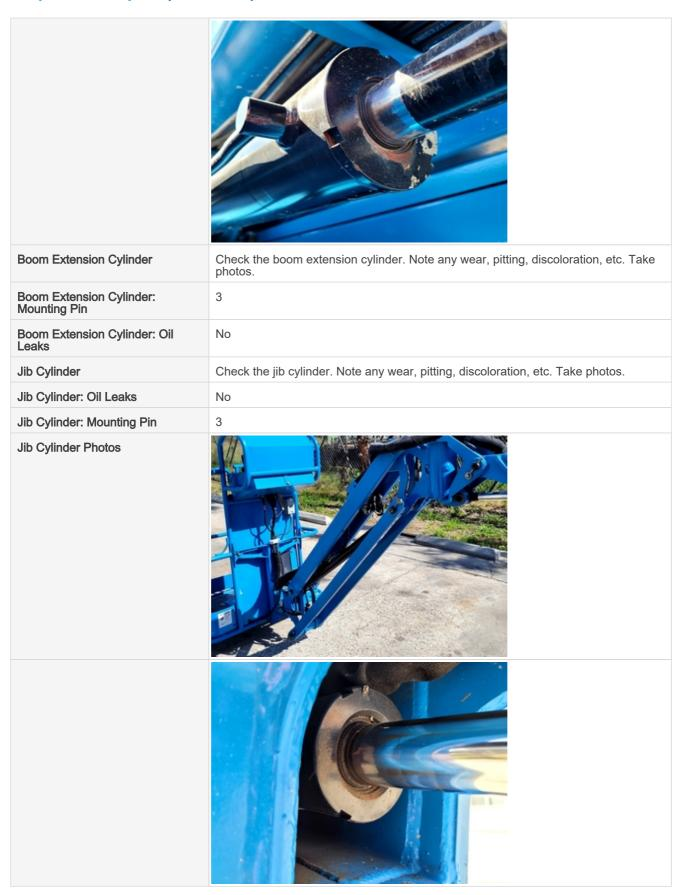
Hydraulics Cylinders Inspection Points

Boom Lift Cylinders	Check the boom lift cylinders. Note any wear, pitting, discoloration, etc. Take photos.
Boom Lift Cylinders: Mounting Pin	3
Boom Lift Cylinders: Oil Leaks	No
Boom Lift Cylinders Photos	











Basket Tilt Cylinder	Check the basket tilt cylinders. Note any wear, pitting, discoloration, etc. Take photos.
Basket Tilt Cylinder: Mounting Pin	3
Basket Tilt Cylinder: Oil Leaks	No
Basket Tilt Cylinder Photos	
Frame Leveling Cylinders	Check the frame leveling cylinders. Note any wear, pitting, discoloration, etc. Take photos.
Frame Leveling Cylinders: Mounting Pin	0



Frame Leveling Cylinders: Oil Leaks	No
Outrigger Cylinders	Check the outrigger cylinders. Note any wear, pitting, discoloration, etc. Take photos.
Steering Cylinders	Check the steering cylinders. Note any wear, pitting, discoloration, etc. Take photos
Steering Cylinders: Mounting Pin	3
Steering Cylinders: Oil Leaks	No
Steering Cylinders Photos	

Functional Test



Inspection Report (Boom Lift)

Forward & Reverse	3 - Normal, Operating as Expected
Swing Table Rotation	3 - Normal, Operating as Expected
Boom Lift / Angle / Tilt	2 - Operable, but Diagnosis Needed
Comments	Boom main lift cuts out during operation. All other boom functions work well.
Overall Functional Test Comments	Travel, steering, main body swing, platform swing and tilt work well. Boom extension also working well.
Operating Video	Click to Download
Additional Video	Click to Download
Additional Video	Click to Download

Overall Assessment

Overall Assessment	
Exterior Rating	3 - Normal Wear & Tear
Interior Rating	3 - Normal Wear & Tear
Safety Rating	3 - Normal Wear & Tear
Quality Rating	3 - Normal Wear & Tear
Functionality Rating	3 - Normal, Operating as Expected
Overall Rating	3 - Normal Wear & Tear
What's Great About the Machine	Machine has been well maintained and most functions work great. No active leaks observed and batteries have healthy appearance.
What Needs Work	Main boom lift function faulty and customer already working to get it repaired. Tires will.need to be replaced soon.
Date/Time	03-08-2023