

General Info

Year	2022
Make	Dynapac
Model	Sd2550cs
Serial Number	10002161cng004212
Hour Meter Reading	40.2
Previous Application (e.g., earth moving, mining, demolition, etc)	Paving

Dimensions

Length (ft and inches)	21.74
Width (ft and inches)	8.3
Height (ft and inches)	12.8
Operational Weight (lbs)	793,650.79oz

Features and Configuration


Control Station Type	Сапору
Heat	No
A/C	No
Radio	No
Backup Camera	No
OMM (Operator & Maintenance Manual)	No
Telematics	No
Screed Serial Number	10002161cng004212
Screed Mounting Type	Fixed-Mount

Exterior Walkaround Photos


Exterior 360 Walkaround	
Instructions	Take photos of the exterior of the piece of equipment. Capture a full 360 degree walk around and all major components. Must have shots to capture: - Front - 45 degree corner shot of left front - 45 degree corner shot of right front - Left side - Rear - 45 degree corner shot of left rear - 45 degree corner shot of left rear - 45 degree corner shot of right rear Tips for good photos: - Move the equipment into a open area without any visual distractions or other equipment in the background




Exterior Walkaround Photos















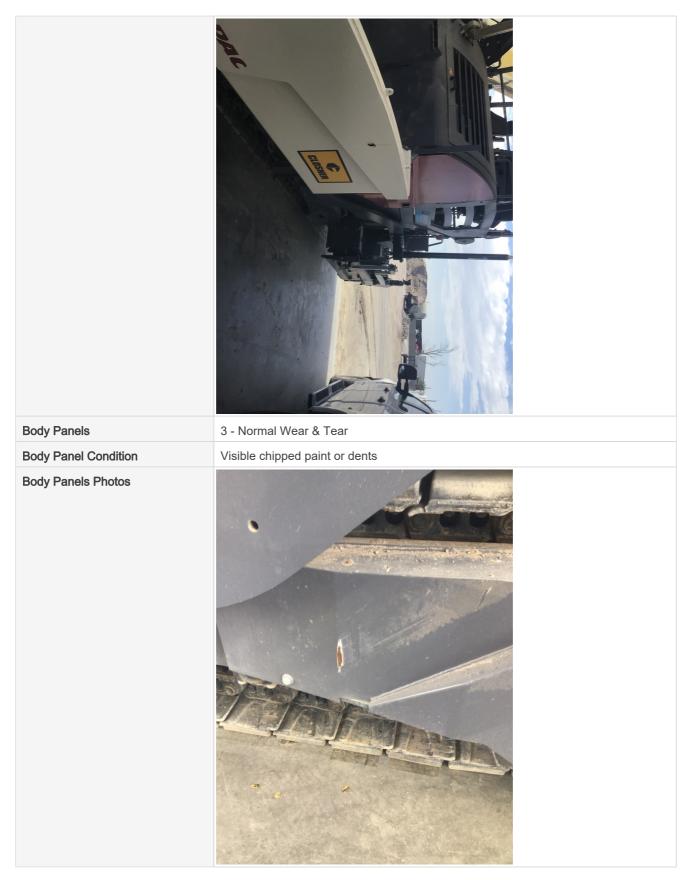


General Appearance Inspection Points General Appearance
















Glass	0
Mirrors	0
Exterior Lights	4 - Like New, Recently Replaced

Control Station Inspection Points

Control Station

Control Station	Take close-up photos of operator control station or cab including the floors, panels, headliner, seat, controls & displays, gauges & meters, and interior lights. Note any damage or wear.
Serial Number Plate Photo	<image/>



Operator Cabin Photos	
Operator Cabin Overall	4 - Like New, Recently Replaced
Operator Seat	4 - Like New, Recently Replaced
Operator Seat Photos	
Cabin Lights	4 - Like New, Recently Replaced

4 - Like New, Recently Replaced



Safety Lock Out / Stop Condition4 - Like New, Recently ReplacedSafety Lock Out / Stop PhotosSafety Lock Out / Stop Photos	Cabin Lights Photos	
Safety Lock Out / Stop Photos	Safety Lock Out / Stop	4 - Like New, Recently Replaced
	Safety Lock Out / Stop Condition	Safety lock out device is present, in good condition, and functional
	Safety Lock Out / Stop Photos	
Controls & Switches 4 - Like New, Recently Replaced		



Controls & Switches Condition	All switches are installed and functional
Controls & Switches Photos	
Hour Meter Activity	4 - Like New, Recently Replaced
Hour Meter Condition	Hour meter is functional and in good condition
Hour Meter Activity Photos	



Other Gauge Activity	0
Heater & A/C	0
Travel Alarm	0
Horn	4 - Like New, Recently Replaced
Horn Condition	Horn is installed and functioning as expected
Backup Camera	0
Engine Info	
Engine	
Engine Type (Make, Model, Cylinders, Hp)	Cummins 6.7 6cyl
Emissions Tier	Tier 4F
Engine Fuel Type	Diesel
Engine Photos	
Engine Smoke (Upon Start-up, Idle, Shutdown)	No
Engine Smoke Notes	No engine smoke issues observed
Engine Exhaust Color	Clear
Battery	4 - Like New, Recently Replaced
Battery Condition	Clean & dry appearance, tight connections
Radiator	4 - Like New, Recently Replaced



Radiator Condition	Radiator fins & components appear to be in good working order, no signs of damage or leaks
Belts	4 - Like New, Recently Replaced
Belt Condition	Belts appear in good condition & alignment with proper tension
Hoses	4 - Like New, Recently Replaced
Hose Condition	Firm, pliant hoses with no signs of wear or leaks
Water Pump	4 - Like New, Recently Replaced
Water Pump Condition	No unusual pump noises heard
Cooling System Leaks	No
Coolant Color / Appearance	4 - Like New, Recently Replaced
Coolant Color/Appearance Notes	Normal Translucent appearance, no visual signs of contamination
Oil Leaks	No
Oil Color / Appearance	3 - Normal Wear & Tear
Oil Color / Appearance Notes	Appropriate oil level
Fuel Leaks	No
Requires DEF (Diesel Exhaust Fluid)	Yes
DEF Tank	4 - Like New, Recently Replaced
DEF Tank Condition	Area around DEF tank cap is clean, fluid is clear & appears free of contaminants
Overall Engine Appearance	Dusty & dry
Overall Engine Comments	Engine main cover doesn't open

Drivetrain Inspection Points

Transmission Info	Hydrostatic drive
Transmission	4 - Like New, Recently Replaced




Transmission Photos	
Shift Lever	0
Left Drive Motor	4 - Like New, Recently Replaced
Left Drive Motor Photos	
Left Final Drive	4 - Like New, Recently Replaced



Left Final Drive Photos	
Right Drive Motor	4 - Like New, Recently Replaced
Right Drive Motor Photos	
Right Final Drive	4 - Like New, Recently Replaced



Right Final Drive Photos



Undercarriage Inspection Points

Rubber Track Undercarriage

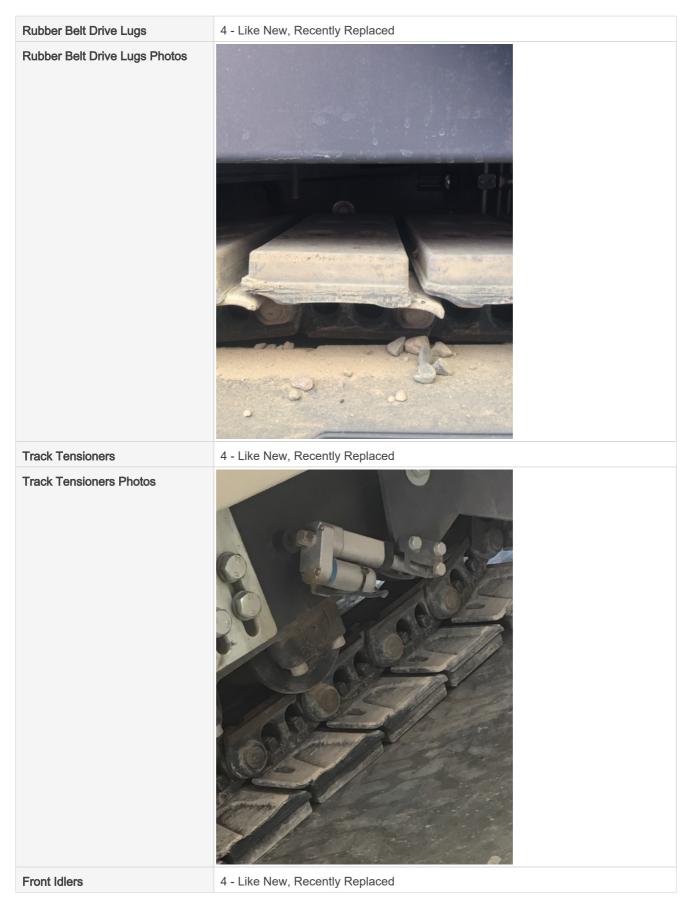
Undercarriage Photos





Track Width (inches)	1.05 feet
Roller Frames	4 - Like New, Recently Replaced
Roller Frames Photos	
Track Belt	4 - Like New, Recently Replaced
Track Belt Photos	







Front Idlers Photos



Rear Idlers

4 - Like New, Recently Replaced

Rear Idlers Photos



Track Rollers

4 - Like New, Recently Replaced



Track Rollers Photos



Sprockets

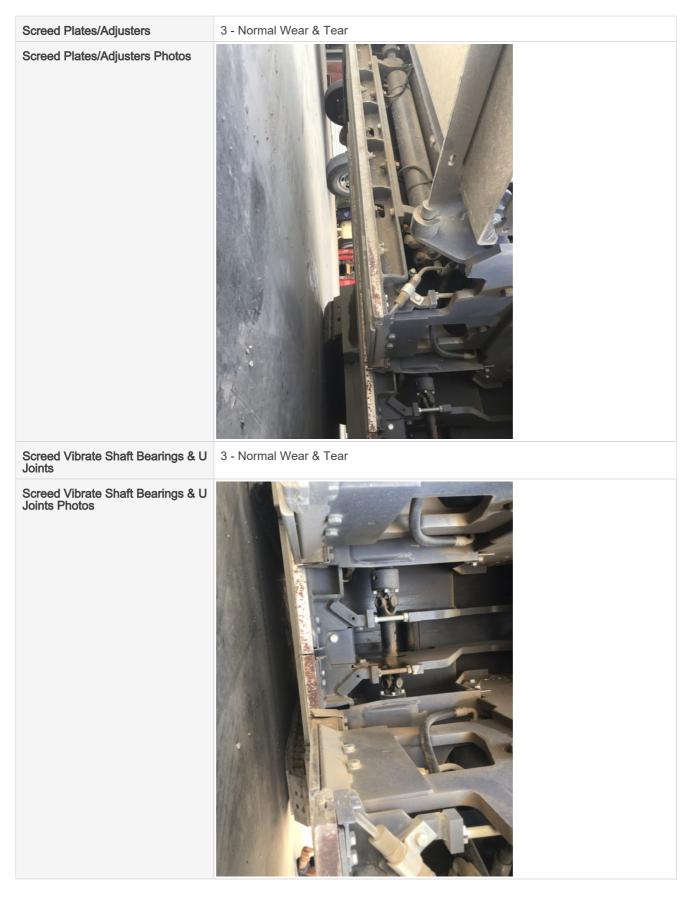
4 - Like New, Recently Replaced

Sprockets Photos



Screed Inspection Points







Screed Transverse Beam	0
Screed Tamper Bars/Shafts/Drives	0
Screed Arm Pivot Point Bearing	4 - Like New, Recently Replaced
Screed Arm Pivot Point Bearing Photos	
Screed Pre-Strikeoff Plate	4 - Like New, Recently Replaced



Screed Pre-Strikeoff Plate Photos	
Screed Heating Elements	0
Screed Diesel Burner Assemblies	0
Hydraulics Overall Inspec	ction Points

Hydraulics Overall Inspection Points

Hydraulics Overall

Hydraulic System

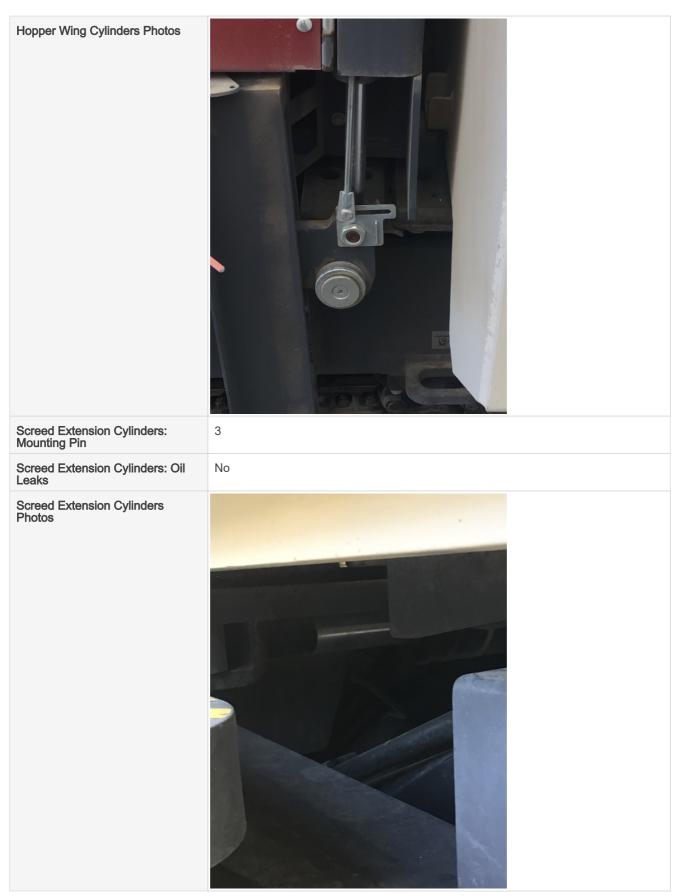
Take close-up photos of the hydraulic components including the pump, lines, fittings, controls, and levers. Note any damage, wear, or leaks.



Hydraulic System Photos	
Wet or Damp Hydraulic Lines / Fittings	No
Appearance of Hydraulic Lines / Fittings	4 - Like New, Recently Replaced
Hydraulic Lines / Fittings Condition	Hydraulic lines & fittings are clean and in good condition
Unusual Noises (Hydraulic Pump)	No
Hydraulics Cylinders Inspection Points	
Hopper Wing Cylinders: Mounting Pin	4

Hopper Wing Cylinders: Oil Leaks No







Functional Test

Forward & Reverse	4 - Operating Within Factory Spec
Screed Extension/Retraction (Right)	4 - Operating Within Factory Spec
Screed Extension/Retraction (Left)	4 - Operating Within Factory Spec
Screed & Platform Hydraulic Elevation/Lowering	4 - Operating Within Factory Spec
Screed Slope Adjustment	4 - Operating Within Factory Spec
Screed Crown Adjustment	4 - Operating Within Factory Spec
Conveyor Forward/Reverse Function	4 - Operating Within Factory Spec
Auger Rotation Left/Right	4 - Operating Within Factory Spec
Edger Plate Extension/Retraction	4 - Operating Within Factory Spec
Operating Video	Click to Download

Inspection Summary

Overall Assessment	
Exterior Rating	3 - Normal Wear & Tear
Interior Rating	4 - Like New, Recently Replaced
Safety Rating	4 - Like New, Recently Replaced
Quality Rating	4 - Like New, Recently Replaced
Functionality Rating	4 - Operating Within Factory Spec
Overall Rating	4 - Like New, Recently Replaced
What's Great About the Machine	Clean & operating as it should
What Needs Work	Overall wash
Date/Time	05-16-2023
