В	А	0		P ()	U	F	S	1	E.	A	Т	Ι	Ν	G
L	I S	Т	Р	RΙ	С	Е	S	Е	F	F	E	С	Т	I١	/Ε
F	Е	В	R	U	A	R	Y		1	,		2	0	2	4

BAO SEATING







Mailing Add	ress:
HBF	
PO Box 8	
Hickory NC	28603-0008

Shipping Address: HBF 900 - 12th Street Drive NW Hickory NC 28601-4763

PAGE

Contact	:	Order P	rocessing:
Phone:	1.855.HBF.2020	Phone:	1.855.HBF.2020
	828.328.2064		828.328.2064
Fax:	828.485.2690	Fax:	828.485.2690
Info:	hbfservice@hbf.com		hbforders@hbf.com
	www.hbf.com		

GENERAL INFORMATION

ANSI/BIFMA e3-2014e Furniture Sustainability5
COM Ordering Requirements
Combinations of Upholstery Applications4
Dimension Guide5
GSA6
HBF Textiles Graded Product11
High Performance Products6
Product Material Options7
Indoor Advantage [™] Gold Certified5
Seating Ordering Procedure2
Special Code Compliance – CAL 117
Veneer Options
Yardage Requirements

LOUNGE SEATING

Bao Pouf	. 12
Ganging Bracket	. 29

Coverings

All upholstered items may be ordered using HBF Textiles, HBF Leathers, or coverings provided by the customer. **Prices listed as COM refer to Customer's Own Material, which includes textiles and leather.** Prices listed as GRADE refer to HBF Textiles and/or HBF Leather.

Yardage requirements shown in the price list are based on non-directional 54" wide material. The following conversion chart should be used to determine yardage requirements when COM textile is 54" wide or less and/or has a repeat of 2" or more. Add together the vertical and horizontal repeat to determine which column should be used as a reference.

Fabric Width	Plain Fabric	2"-10" Repeat	11"-20" Repeat	21"-25" Repeat	26"-30" Repeat	31"-35" Repeat	36"-40" Repeat	41"-45" Repeat
54"	+ 0%	+10%	+15%	+20%	+25%	+30%	+35%	+40%
51"-53"	15%	20%	25%	30%	35%	40%	45%	50%
48"-50"	30%	35%	40%	45%	50%	55%	60%	65%
45"-47"	45%	50%	55%	60%	65%	70%	75%	80%
36"-44"	60%	65%	70%	75%	80%	85%	90%	95%

To determine the possibility of reduced yardage requirements for orders of thirty (30) or more units, please contact The HBF Client Experience Team. HBF reserves the right to request additional yardage of COM at customer expense based on repeat and/or pattern size, and number of rolls.

All COM's must be approved for application before the purchase order is submitted to HBF. Please contact The HBF Client Experience Team at hbfservice@hbf.com to verify that your COM fabric has been approved. If it has not, please request COM approval testing via www.hbf.com under COM Request. Failure to submit a COM for testing may result in additional expenses or rejection of COM. For any repeat and/or pattern size not listed, please contact The HBF Client Experience Team for a yardage requirement quotation.

HBF cannot be held responsible for performance, color accuracy, or weaving of COM materials. All responsibility for COM shipments is between the purchaser and the textile/leather source. HBF reserves the right to reject any COM. HBF assumes no responsibility for suitability or wearability of COM. Difficult COM may be subject to additional charge if additional labor costs are incurred. HBF assumes no responsibility for the flame retardance of any COM. Customers are solely responsible for making sure that COM complies with all applicable codes and regulations. Orders specifying COM will not be scheduled for production until all approved COM(s) are received by HBF. To ensure proper COM expediting, please tag fabric/leather roll(s) with the following information: 1. Purchasing dealer name and purchase order number 2. HBF acknowledgement number, if available 3. Other pertinent information which will enable proper COM identification.

When sending COM leather for use on one of our upholstered pieces, please send eighteen (18) square feet of leather for each yard of 54" plain fabric required for that item.

ΗBF

Coverings (Continued)	COM ORDERING REQUIREMENTS: Prior to acceptance of order specifying COM, a memo sample must be submitted to HBF for determination of suitability. All COM's must be rolled separately, on individual tubes. Multiple materials rolled on the same tube will not be accepted.						
	For ease of expediting your COM order, we require the following information:						
	 Material description Material source Order line, product name or number Material color A swatch of the covering Special application instructions, if any 	Shipping Address:	HBF 900 12th Street Drive NW Hickory, NC 28601-4763				
	If COM is of a type requiring choices of seam placement, face side, position of design or repeat; these instructions must be clearly stated on the original order.						
	HBF cannot be held responsible for performance, color accuracy, or weaving of COM materials. All responsibility for COM shipments is between the purchaser and the textile/leather source.						
	HBF reserves the right to reject any COM. HBF assumes no responsibility for suitability or wearability of COM. Difficult COM may be subject to additional charge if additional labor costs are incurred.						
	HBF assumes no responsibility for the flame retardance of any COM. Customers are solely responsible for making sure that COM complies with all applicable codes and regulations.						
	Orders specifying COM will not be scheduled for production until all approved COM is received by HBF.						
	To ensure proper COM expediting, please tag t 1. Purchasing dealer name and purchase order 2. HBF acknowledgement number, if available 3. Other pertinent information which will enal	number	-				

3. Other pertinent information which will enable proper COM identification

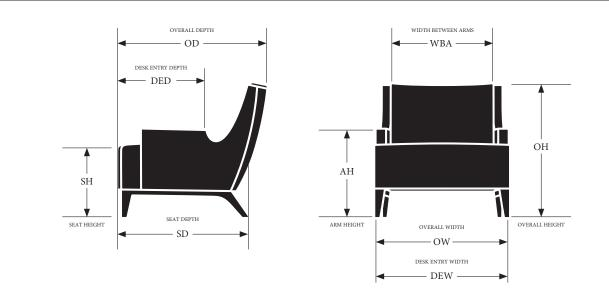


Combination of Upholstery Applications	All seating ordered with combination upholstery application (fabric, leather) that is not offered as standard is subject to a \$103 List Upholstery upcharge and will be entered and processed as a special model, in addition to the following pricing conditions:
	1. Combinations using HBF Textiles and COM will be priced at the COM price. The cost of the portion of the HBF Textiles used, will be entered as a miscellaneous charge on the furniture order.
	2. Combinations using HBF Textiles and HBF Leathers, or COM and HBF Leathers, will be priced at the appropriate Leather I-V price.
	3. Combinations using two HBF Textiles will be invoiced at higher grade price.
	4. When specifying combination of upholstery applications, a sketch indicating placement of textiles and direction of applications must accompany the purchase order.
Special Code	California #117-2013
Compliance	Unless otherwise specified, foam used in all HBF seating products complies with these guidelines.
	Boston Fire Code
	New York Port Authority
	Please contact the HBF Client Experience Team if compliance is required for these special codes.

В

Dimension Guide

ANSI/BIFMA e3-2014e LEVEL® Furniture Sustainability Standard Certification	A majority of HBF's products have met the necessary qualifications to achieve the ANSI/BIFMA Furniture Sustainability Standard certification. The standard and certification were created to deliver the most open and transparent means of evaluating and communicating the environmental and social impacts of furniture products in the built environment. Taking into account a company's social actions, energy usage, material selection and human and ecosystem health impacts, LEVEL* certification addresses how a product is sustainable from multiple perspectives. The organization, facilities, and products are audited on an annual basis to ensure ongoing compliance and improvement.
	With LEVEL [*] certification, customers can make informed choices about sustainable commercial office furniture. The LEVEL [*] certification mark identifies that a product has been vetted by an independent third party certifier and its numeric marking of 1, 2, or 3 indicates the threshold of certification the product has achieved. A majority of HBF's seating, occasional tables, and conference lines are LEVEL [*] certified. Please download the certificates from our product pages for the complete details. For more information about the ANSI/BIFMA LEVEL [*] standard, visit www.levelcertified.org.
ANSI/BIFMA Performance Standards	Our seating products meet or exceed ANSI/BIFMA weight performance standards of 275 lbs. (124.7 kg.) unless otherwise noted.
Indoor Advantage™ Gold certified	All HBF seating products are Indoor Advantage [™] Gold certified. SCS Global Services, a reputable third-party certification and assessment body of environmental, sustainability and safety claims since 1984, has developed internationally recognized standards and certification programs to assist businesses with improving their environmental efforts, social accountability and product performance. The advantages of holding Indoor Air Quality certification are substantial: in addition to improving indoor working environments and meeting qualifications for the LEED-CI EQ 4.5 credit for office furniture as well as the BIFMA Standard for Low-Emitting Office Furniture Systems & Seating M-7.1, there is the added assurance of knowing that the company's entire breadth of products is held to such rigorous standards. For more information regarding Indoor Advantage [™] , please visit: http://www.scsglobalservices.com.



GSA/Federal Contract Inform	nation: GSA Contract Number 47QSMA22D08P9
	 Model numbers identified with the following verbiage "When purchased separately without a configurable TAA compliant end product, not on GSA contract" is to mean that these configurable parts or components: Have no functionality or capability without being integrated into an end product; and Are considered Open Market if purchased without a configurable TAA compliant end product.
HBF High Performance Products	HBF and HBF Textiles have long been leaders in contract furnishings and known for industry-leading product design coupled with the highest quality construction, comfort and aesthetic beauty.
	Now these same principals are the cornerstones of HBF Healthcare high performance products. We have consulted with healthcare designers and clients to provide products and options for interiors that will provide quality sustainable design solutions for the future. These effective solutions will address the unique interactions required by any high-use facility. Visit www.hbf.com for additional high performance product information.
	Seating Product High Performance Options:
	 Guest and Lounge Seating Arm Caps Moisture Barrier Wipe Out - Clean Out Tandem Seating Wall Saver Legs Replaceable Components Upholstery Products from HBF Textiles
Spring Down Cushions	Optional spring down cushions are available on most loose cushion HBF lounge seating. List upcharges are: Chair \$108 Loveseat \$194 Sofa \$297
Veneer and Finishes	Wood owes its inherent beauty to variations in color, grain, and texture; therefore, these variations are not considered defects. Due to the natural color and grain variances of wood substance the final finish color, texture and grain may vary from one furniture piece to another even though they are finished at the same time. Exposure to light and the aging process will cause changes in surface color of natural wood products. Light finishes on wood products do not mask the natural characteristics of wood. HBF does not guarantee the exact matching of grain, pattern and color.
	An upcharge of 5% Net COM per seating unit, with a minimum upcharge of \$500 Net per order, will apply for any custom wood finish.
	Refer to the following page for product material options.



OAK SOLID: (LK) FINISHES (LEG AND HANDLES)



LK301 Clear



LK492 Flint



LK693 Sumatra



LK428 Fossil Shale



LK509 Ebony



LK912 Phantom Ecru



LK434 Loft



LK599 Field Elm



LK435 Muslin



LK625 Skyline



LK446 Titanium



LK629 Nutmeg



LK451 Designer White



LK679 Pinnacle

Screen images are intended as a guide only and should not be regarded as absolutely correct. For exact color/texture, please visit www.hbf.com to request an actual sample.



OAK VENEER: (RK) FINISHES (BASE | EDGE BANDING)



RK301 Clear



RK492 Flint



RK693 Sumatra



RK428 Fossil Shale



RK509 Ebony



RK912 Phantom Ecru



RK434 Loft



RK599 Field Elm



RK435 Muslin



RK625 Skyline



RK446 Titanium



RK629 Nutmeg



RK451 Designer White



RK679 Pinnacle

Screen images are intended as a guide only and should not be regarded as absolutely correct. For exact color/texture, please visit www.hbf.com to request an actual sample.



WALNUT SOLID: (LT) FINISHES (LEG AND HANDLES)

LT625

Skyline



LT601

Natural Walnut





LT629

Nutmeg



LT679 Pinnacle



LT693 Sumatra





WALNUT VENEER: (NT) FINISHES (BASE | EDGE BANDING)







NT693 Sumatra

NT601 Natural Walnut



NT629 Nutmeg



MAPLE SOLID: (LE) CORE FINISHES (LEG AND HANDLES)



LE800 Clear

MAPLE VENEER: (NE) (BASE | EDGE BANDING)



NE800 Clear

Screen images are intended as a guide only and should not be regarded as absolutely correct. For exact color/texture, please visit www.hbf.com to request an actual sample.



METALS: (CAPS | STACKING MODELS)





SBR Satin Brass SNI Satin Nickel

BRAIDED THREAD:



265 Light Tan

Navy





1097

Spruce Green



416

1224

Dark Brown

Charcoal Gray



504 Red



2000 White



663 Dark Olive



3000 Off White



788 Plum



4000 Black

Note: Only available on the following Bao Models with the Decorative Stitch detail: HFE923-311, HFE923-312, HFE923-313, HFE923-321, HFE923-331, HFE923-341

Screen images are intended as a guide only and should not be regarded as absolutely correct. For exact color/texture, please visit www.hbf.com to request an actual sample.



Grade A	Grade B	Grade C	Grade D	Grade E	Grade F
Blink Denim Wash* Walkabout Zippy	Look-see Remember Rush*	Caddy Corner* Checkmate Cuddle Up Picnic Plaid Upbeat	Chenille Striae Crumpled Paper Dot Grid Habu Poppy Skim Coat	Fourfold* Uptown	All Terrain Bunny Cloverleaf Comfort Zone Happy Camper Here & There Knitwork Laugh Lines Moody Moss Notable Grain Sherpa Well-Loved


Grade G	Grade H	Grade J	Grade K	Grade L	Grade M
Beetle Curtain Wall Dashing Equation* Folded Lines High Rise Honest* Inherent Matriarch Pebbled Scribble XS Stardust Upscale	Air Mail* Captain Bubble Crafted Felt Chubby Baby Intersection Lawn Chair Madam Dottie Soft Angles 2.0 Upstart Uptick	Abito Argyle Boucle Belgian Meadow Brushed Canvas Digital Bloom 2.0 Enriched Boucle Glint Lava Rock Quill Scribble XL Sir Stripe-a-lot Tattoo Toile Tessellations Tête-à-Tête Tickled Herring Twist	Afghan Cherished Knit Complex Crosstweed Double Stitch Gather Grateful Grid Heartfelt Merci Boucle Moving Blanket Moving Forward Night Earth Pepper Blend Polygone Quilted Comfort Sideways Sister Solid	Agate Stripe Goosebumps Hipster Landscape Blur Ms. Quilty 2.0 Smart* Sweater Velvet Mix Woven Memory	Crafted Cloud Eccentric Flirt Poodle

Leather I	Leather II	Leather III	Leather IV	Leather V	Leather VI
Clutch	Vivace II	Aviator	Free Way	Wild West	Modern Patina Upper Crust



Bao Pouf Specifications

Collection Details	Small Medium Large Half-Round Stacking Lounge Height Work Height Low Loop High Loop
Leg Handle Options	Low Loop Handle High Loop Handle
	Oak Walnut Maple Solid
	Refer to HBF Standard finishes for color selection. Finish selection must be noted on order.
Base Options	Oak Walnut Maple Veneer
	Refer to HBF Standard finishes for color selection. Finish selection must be noted on order.
Cap Options for Stacking Models	Satin Brass Satin Nickel
Stitching Top Detail	Decorative Stitch (available in 12 colorways) - Signature Pattern Quilted Top



Inspired by the beauty of geometry, Bao brings together form and function to create a pouf that is incredibly welcoming and emotive. The collection is available in six base archetypes—small, medium, large half-round, stacking, low loop handle and high loop handle—and two seat heights (lounge and work) to complement any space with its versatility.

Constructed to embody the experience of a lounge chair, its dual-density cut-foam cushion and webbing provides optimal, firm support for sumptuous comfort. Bao retains its playful and collaborative spirit while serving as a space-saving and stylish seating companion for lively conversations, ideal for both professional and private settings.

- Lightweight and easy to move
- Solid wood legs, veneer wood base

• Discreet glides on legs are designed to highlight the beauty of the wood, while offering a middle ground between stability and mobility

Note: Due to the nature of round product, textiles flow-match will never align perfectly on all seams. The best flow-match is determined by textile pattern type and unique for each scenario.



	List Prices					Sq. Ft	Yards	Dime	ensions (inch	les)
Bao HFE923-031										
	COM/COL226Grade A224Grade B225Grade C226Grade D228Grade E229Grade F230	 Grade H Grade J Grade K Grade L Grade M 	2320 2335 2345 2365 2400 2445	Leather I Leather II Leather III Leather IV Leather V Leather VI	2520 2600 2680 2760 2840 2920	18	1	Carto	oing Weight	AH WBA DED 21 DEW 21 R 15 lbs. ns L 22 W 22 H 24½ 26.04 lbs. 6.86 cubic ft.
Small Round Pouf with Low Loop H	andle Work Height						ANSI/B	IFMA LE	VEL [®] Furniture	Sustainability Standard certified Indoor Advantage™ certified

Also in this Collection: Small Round Pouf and Low Loop Handle with Decorative Stitch or Quilted Top





Decorative Stitch HFE923-331

Quilted Top HFE923-231

PLEASE SPECIFY THE FOLLOWING TO ORDER:

MODEL TEXTILES NUMBER	FLAMMABILITY	LEG & HANDLE - SOLID WOOD Species & Finish	BASE EDGE BANDING - VENEER Species & Finish
Indicate fabric ch	hoice: Indicate flammability:	Leg & Handle will always be the same Species and Finish selection	Options for wood finishes: RK = Oak <i>(Veneer)</i>
See options for fab www.hbftextiles.co		Options for wood finishes: LK = Oak (<i>Solid</i>) 301 = Clear 428 = Fossil Shale 434 = Loft 435 = Muslin 446 = Titanium 451 = Designer White 492 = Flint 509 = Ebony 599 = Field Elm 625 = Skyline 629 = Nutmeg 679 = Pinnacle 693 = Sumatra 912 = Phantom Ecru Options for wood finishes: LT = Walnut (<i>Solid</i>) + \$275 601 = Natural Walnut 625 = Skyline 629 = Nutmeg 679 = Pinnacle 633 = Sumatra 912 = Unacle 633 = Sumatra 0ptions for wood finishes: LT = Walnut (<i>Solid</i>) + \$275 601 = Natural Walnut 625 = Skyline 629 = Nutmeg 679 = Pinnacle 693 = Sumatra Options for wood finishes: LE = Maple (<i>Solid</i>) 800 = Clear	R(1 - Oik (Vener)) $301 = Clear$ $428 = Fossil Shale$ $434 = Loft$ $435 = Muslin$ $446 = Titanium$ $451 = Designer White$ $492 = Flint$ $509 = Ebony$ $599 = Field Elm$ $629 = Nutmeg$ $679 = Pinnacle$ $693 = Sumatra$ $912 = Phantom Ecru$ $Options for wood finishes:$ $NT = Walnut (Veneer)$ $601 = Natural Walnut$ $625 = Skyline$ $629 = Nutmeg$ $679 = Pinnacle$ $629 = Nutmeg$ $629 = Sumatra$ $912 = Sumatra$ $912 = Phantom Ecru$ $Options for wood finishes:$ $NT = Walnut (Veneer)$ $601 = Sumatra$ $913 = Sumatra$ $914 = Sumatra$ $915 = Skyline$ $629 = Sumatra$ $915 = Skyline$ $629 = Sumatra$ $915 = Sumatra$ $915 = Sumatra$ $915 = Sumatra$ $916 = Clear$

HFE923-031.Fabric.Flammability.LegHandle.Base Example: HFE923-031.950-88.U.LE800.NE800



	List Prices					Sq. Ft	Yards	Dime	nsions (inche	es)
Bao HFE923-041										
	COM/COL23Grade A23Grade B23Grade C23Grade D23Grade E23Grade F23	 Grade H Grade J Grade K Grade K Grade L Grade M 	2395 2410 2420 2440 2475 2520	Leather I Leather II Leather III Leather IV Leather V Leather VI	2595 2675 2755 2835 2915 2995	18	1	Carto	ing Weight	AH WBA DED 21 DEW 21 R 16 lbs. 15 L 22 W 22 H 30½ 32.55 lbs. 8.54 cubic ft.
Small Round Pouf with High Loop Han	dle Work Height						ANSI/B	IFMA LEV	/EL® Furniture S	Sustainability Standard certified Indoor Advantage™ certified

Also in this Collection: Small Round Pouf and High Loop Handle with Decorative Stitch or Quilted Top



Decorative Stitch HFE923-341 See page 16



HFE923-241

See page 18

PLEASE SPECIFY THE FOLLOWING TO ORDER:

IODEL Iumber	TEXTILES	FLAMMABILITY	LEG & HANDLE - SOLID WOOD Species & Finish	BASE EDGE BANDING - VENEER SPECIES & FINISH
	Indicate fabric choice:	Indicate flammability:	Leg & Handle will always be the same Species and Finish selection	Options for wood finishes: RK = Oak <i>(Veneer)</i>
	See options for fabrics at www.hbftextiles.com	U = Cal 117	Options for wood finishes: LK = Oak (Solid) 301 = Clear 428 = Fossil Shale 434 = Loft 435 = Muslin 446 = Titanium 451 = Designer White 492 = Flint 509 = Ebony 599 = Field Elm 625 = Skyline 629 = Nutmeg 679 = Pinnacle 693 = Sumatra 912 = Phantom Ecru Options for wood finishes: LT = Walnut (Solid) +\$400 601 = Natural Walnut 625 = Skyline 629 = Nutmeg 679 = Pinnacle 693 = Sumatra Options for wood finishes: LT = Walnut (Solid) +\$400 601 = Natural Walnut 625 = Skyline 629 = Nutmeg 679 = Pinnacle 693 = Sumatra Options for wood finishes: LE = Maple (Solid) 800 = Clear	301= Clear428= Fossil Shale434= Loft435= Muslin446= Titanium451= Designer White492= Flint509= Ebony509= Field Elm625= Skyline629= Nutmeg679= Pinnacle693= Sumatra912= Phantom EcruOptions for wood finishes:NT = Walnut (Veneer)601= Natural Walnut625= Skyline629= Nutmeg679= Pinnacle633= SumatraOptions for wood finishes:NE = Maple (Veneer)800= Clear

HFE923-041.Fabric.Flammability.LegHandle.Base Example: HFE923-041.950-88.U.LE800.NE800



	List Prices					Sq. Ft	Yards	Dime	ensions (inch	es)	
Bao HFE923-331											
	COM/COL2415Grade A2395Grade B2405Grade C2415Grade D2430Grade E2440Grade F2450	Grade G Grade H Grade J Grade K Grade L Grade M	2470 2485 2495 2515 2550 2595	Leather I Leather II Leather III Leather IV Leather V Leather VI	2670 2750 2830 2910 2990 3070	18	1	Carto	21¾ 21 18 18 nct Weight n Dimension ing Weight	DEW R 15 lbs.	
Small Round Pouf with Low Loop Ha	andle Decorative Stitch Wo	ork Height					ANSI/B	IFMA LEV	VEL® Furniture		v Standard certified dvantage™ certified

Also in this Collection: Small Round Pouf and Low Loop Handle with Plain Stitch or Quilted Top



Plain Stitch HFE923-031 See page 13

Quilted Top HFE923-231 See page 17

PLEASE SPECIFY THE FOLLOWING TO ORDER:

MODEL NUMBER	TEXTILES Indicate fabric choice: See options for fabrics at www.hbfiextiles.com	FLAMMABILITY Indicate flammability: U = Cal 117	BRAIDED THREAD Options for thread colors: 2000 = White 3000 = Off White 4000 = Black 416 = Charcoal Gray 265 = Light Gray 825 = Navy 504 = Red 1097 = Spruce Green 1224 = Dark Brown 788 = Plum 663 = Dark Olive	DECORATIVE STITCH STCHI=HBF Signature Stitch	LEG & HANDLE - SOLID WOOD SPECIES & FINISH Leg & Handle will always be the same Species and Finish selection Options for wood finishes: LK = Oak (Solid) 301 = Clear 428 = Fossil Shale 434 = Loft 435 = Muslin 446 = Titanium 451 = Designer White 492 = Flint 509 = Ebony 599 = Field Elm 625 = Skyline 629 = Nutmeg 679 = Pinnacle 693 = Sumatra 912 = Phantom Ecru Options for wood finishes: LT = Walnut (Solid) + \$275 601 = Natural Walnut 625 = Skyline 629 = Nutmeg 679 = Pinnacle 633 = Sumatra 912 = Sumatra 0ptions for wood finishes: LT = Walnut (Solid) + \$275	BASE EDGE BANDING - VENEER SPECIES & FINISH Options for wood finishes: RK = Oak (Veneer) 301 = Clear 428 = Fossil Shale 434 = Loft 435 = Muslin 446 = Titanium 451 = Designer White 492 = Flint 509 = Ebony 599 = Field Elm 625 = Skyline 629 = Nutmeg 679 = Pinnacle 693 = Sumatra 912 = Phantom Ecru Options for wood finishes: NT = Walnut (Veneer) 601 = Natural Walnut 625 = Skyline 629 = Nutmeg 679 = Pinnacle 629 = Sumatra 912 = Phantom Ecru Options for wood finishes: NT = Walnut (Veneer) 601 = Natural Walnut 625 = Skyline 629 = Nutmeg 679 = Pinnacle 693 = Sumatra Options for wood finishes: NE = Maple (Veneer) 800 = Clear
-----------------	--	---	--	--	--	---

HFE923-331.Fabric.Flammability.Thread.Stitch.LegHandle.Base Example: HFE923-331.950-88.U.2000.STCH1.LE800.NE800



	List Prices					Sq. Ft	Yards	Dime	nsions (inch	es)	
Bao HFE923-341											
	COM/COL 2490 Grade A 2470 Grade B 2480 Grade C 2490 Grade D 2505 Grade E 2515 Grade F 2525	Grade G Grade H Grade J Grade K Grade L Grade M	2545 2560 2570 2590 2625 2670	Leather I Leather II Leather III Leather IV Leather V Leather VI	2745 2825 2905 2985 3065 3145	18	1	Carto	28¼ 21 18 18 nct Weight n Dimension ing Weight	AH WBA DED DEW R 16 lbs. 15 L 22 V 32.55 l 8.54 cu	bs.
Small Round Pouf with High Loop Han	dle Decorative Stitch W	ork Height					ANSI/B	IFMA LEV	/EL® Furniture		ity Standard certified Advantage™ certified

Also in this Collection: Small Round Pouf and High Loop Handle with Plain Stitch or Quilted Top



Plain Stitch HFE923-041 See page 14



HFE923-241 See page 18

PLEASE SPECIFY THE FOLLOWING TO ORDER:


MODEL NUMBER	TEXTILES Indicate fabric choice: See options for fabrics at www.hbfiextiles.com	FLAMMABILITY Indicate flammability: U = Cal 117	BRAIDED THREAD Options for thread colors: 2000 = White 3000 = Off White 4000 = Black 416 = Charcoal Gray 265 = Light Tan 412 = Light Gray 825 = Navy 504 = Red 1097 = Spruce Green 1224 = Dark Brown 788 = Plum 663 = Dark Olive	DECORATIVE STITCH STCHI-HBF Signature Stitch	LEG & HANDLE - SOLID WOOD SPECIES & FINISH Leg & Handle will always be the same Species and Finish selection Options for wood finishes: LK = Oak (Solid) 301 = Clear 428 = Fossil Shale 434 = Loft 435 = Muslin 446 = Titanium 446 = Titanium 451 = Designer White 492 = Flint 509 = Ebony 599 = Field Elm 625 = Skyline 629 = Nutmeg 679 = Pinnacle 693 = Sumatra 912 = Phantom Ecru Options for wood finishes: LT = Walnut (Solid) +\$400 601 = Natural Walnut 629 = Nutmeg 679 = Pinnacle 629 = Sumatra 912 = Skyline 629 = Sumatra Options for wood finishes: LT = Walnut (Solid) = Stanta 679 = Pinnacle 693 = Sumatra Options for wood finishes: LE = Maple (Solid) 800 = Clear	BASE EDGE BANDING - VENEER SPECIES & FINISH Options for wood finishes: RK = Oak (Veneer) 301 = Clear 428 = Fossil Shale 434 = Loft 435 = Muslin 446 = Titanium 451 = Designer White 492 = Flint 509 = Ebony 599 = Field Elm 625 = Skyline 629 = Nutmeg 679 = Pinnacle 693 = Sumatra 912 = Phantom Ecru Options for wood finishes: NT = Walnut (Veneer) 601 = Natural Walnut 625 = Skyline 629 = Nutmeg 679 = Pinnacle 633 = Sumatra Options for wood finishes: NT = Walnut (Veneer) 601 = Natural Walnut 625 = Skyline 629 = Sumatra Options for wood finishes: NE = Maple (Veneer) 800 = Clear
•	•	•	•	•		

HFE923-341.Fabric.Flammability.Thread.Stitch.LegHandle.Base Example: HFE923-341.950-88.U.2000.STCH1.LE800.NE800



	List Prices					Sq. Ft	Yards	Dime	ensions (inch	es)	
Bao HFE923-231											
	COM/COL241Grade A238Grade B239Grade C241Grade D243Grade E245Grade F248	 Grade H Grade J Grade K Grade L Grade M 	2505 2535 2555 2590 2650 2730	Leather I Leather II Leather III Leather IV Leather V Leather VI	2860 3000 3140 3280 3420 3560	311/2	1¾	Carto	21¾ 21 18 18 nct Weight n Dimension ing Weight	AH WBA DED DEW R 15 lbs. (s L 22 V 26.04 l 6.86 ct	V 22 H 24½ bs.
Small Round Pouf with Low Loop Hand	lle Quilted Top Work	Height					ANSI/B	IFMA LE	VEL® Furniture		lity Standard certified Advantage™ certified

Also in this Collection: Small Round Pouf and Low Loop Handle with Plain Stitch or Decorative Stitch



Plain Stitch HFE923-031 See page 13

Decorative Stitch HFE923-331 See page 15

PLEASE SPECIFY THE FOLLOWING TO ORDER:

See options for Matrix Market ArrowQUITI = Concentric CirclesSame Species and Finish selection Options for wood finishes: LK = Oak (Veneer)QUITI = Concentric Options for wood finishes: LK = Oak (Solid)QUITI = Clear 428 = Fossil Shale30= Clear 428 = Fossil Shale30= Clear 428 = Fossil Shale41= Loft446 = Titanium 446 = Titanium446 = Titanium 451 = Designer White429= Flint509 = Ebony 625 = Skyline625 = Skyline 633 = Sumatra 912 = Phantom Ecru601= Nutmeg 633 = Sumatra 912 = Phantom Ecru601 = Nutural Walnut 625 = Skyline601= Nutural Walnut 625 = Skyline601 = Nutural Walnut 625 = Skyline602= Nutmeg 633 = Sumatra 912 = Phantom Ecru601 = Nutural Walnut 625 = Skyline601= Nutural Walnut 625 = Skyline601 = Nutural Walnut 625 = Skyline602= Nutmeg 633 = Sumatra 912 = Phantom Ecru601 = Nutural Walnut 625 = Skyline602= Nutmeg 633 = Sumatra601 = Nutural Walnut 625 = Skyline602= Nutmeg 633 = Sumatra601 = Nutural Walnut 625 = Skyline603= Suutmeg 633 = Sumatra601 = Nutural Walnut 625 = Skyline603= Suutmeg 633 = Sumatra603 = Suutmeg 633 = Sumatra603= Suutmeg 633 = Sumatra603 = Suutmeg 633 = Sumatra603= Suutmeg 633 = Sumatra633 = Sumatra603= Suutmeg 633 = Sumatra633 = Sumatra604= Sutmeg 633 = Sumatra0ptions for wood finishes: NE = Ma	MODEL Number	TEXTILES	FLAMMABILITY	QUILTING	LEG & HANDLE - SOLID WOOD SPECIES & FINISH	BASE EDGE BANDING - VENEER SPECIES & FINISH
See spinor for wood finishes: uuw.bbfrextile.com $Circles$ Options for wood finishes: LK = Oak (Solid) 301 = Clear 434 = Loft $uuw.bbfrextile.com432 = Fossil Shale435 = Muslin446 = Titanium428 = Fossil Shale435 = Muslin446 = Titanium434 = Loft446 = Titanium492 = Flint451 = Designer White509 = Ebony509 = Ebony452 = Flint599 = Field Elm599 = Field Elm599 = Field Elm629 = Nutmeg629 = Nutmeg629 = Nutmeg633 = Sumatra912 = Phantom Ecru912 = Phantom EcruOptions for wood finishes:LT = Walnut (Solid) + $275$601 = Natural Walnut629 = Nutmeg693 = Sumatra601 = Natural Walnut629 = Nutmeg693 = Sumatra693 = Sumatra912 = Phantom EcruOptions for wood finishes:LT = Walnut (Solid) + $275$601 = Natural Walnut629 = Nutmeg693 = Sumatra693 = Sumatra029 = Nutmeg693 = Sumatra029 = Nutmeg679 = Pinnacle629 = Nutmeg693 = Sumatra679 = Pinnacle693 = Sumatra029 = Nutmeg679 = Pinnacle693 = Sumatra021000 finishes:NE = Maple (Veneer)679 = Pinnacle693 = Sumatra800 = Clear$		Indicate fabric choice:	Indicate flammability:	Indicate quilting:		
			U = Cal 117		Options for wood finishes: LK = Oak (Solid) 301 = Clear 428 = Fossil Shale 434 = Loft 435 = Muslin 446 = Titanium 451 = Designer White 492 = Flint 509 = Ebony 599 = Field Elm 625 = Skyline 629 = Nutmeg 679 = Pinnacle 693 = Sumatra 912 = Phantom Ecru Options for wood finishes: LT = Walnut (Solid) + $$275$ 601 = Natural Walnut 625 = Skyline 629 = Nutmeg 679 = Pinnacle 693 = Sumatra Options for wood finishes:	301= Clear428= Fossil Shale434= Loft435= Muslin446= Titanium451= Designer White492= Flint509= Ebony599= Field Elm625= Skyline629= Nutmeg679= Pinnacle693= Sumatra912= Phantom EcruOptions for wood finishes:NT = Walnut (Veneer)601= Natural Walnut625= Skyline629= Nutmeg679= Pinnacle693= SumatraOptions for wood finishes:NE = Maple (Veneer)
					800 = Clear	

HFE923-231.Fabric.Flammability.Quilting.LegHandle.Base

Example: HFE923-231.950-88.U.QILT1.LE800.NE800



	COM/COI	L 2490	Grade G	2580	Leather I	2935	311/2	1¾	OH	28¼	AH	
	Grade A	2455	Grade H	2610	Leather II	3075			OW	21	WBA	
$(\bigcirc))$	Grade B	2470	Grade J	2630	Leather III	3215			OD	21	DED	21
	Grade C	2490	Grade K	2665	Leather IV	3355			SH	18	DEW	21
	Grade D	2510	Grade L	2725	Leather V	3495			SD	18	R	
\sim /	Grade E	2530	Grade M	2805	Leather VI	3635						
	Grade F	2555							Produ	ct Weight	16 lbs.	
									Carto	n Dimension	s L 22 V	V 22 H 30½
									Shipp	ing Weight	32.55 l	bs.
									Cube	0 0	8.54 cu	ıbic ft.
ii												
								ANICI/DI	TA 1 TA			ity Standard ce

Also in this Collection: Small Round Pouf and High Loop Handle with Plain Stitch or Decorative Stitch



Plain Stitch HFE923-041 *See page 14*

Decorative Stitch HFE923-341 See page 16

PLEASE SPECIFY THE FOLLOWING TO ORDER:

MODEL Number	TEXTILES	FLAMMABILITY	QUILTING	LEG & HANDLE - SOLID WOOD Species & Finish	BASE EDGE BANDING - VENEER Species & Finish
	Indicate fabric choice:	Indicate flammability:	Indicate quilting:	Leg & Handle will always be the same Species and Finish selection	Options for wood finishes: RK = Oak <i>(Veneer)</i>
	See options for fabrics at www.hbfiextiles.com	U = Cal 117	QILT1 = Concentric Circles	Options for wood finishes: $LK = Oak$ (Solid) $301 = Clear$ $428 = Fossil Shale$ $434 = Loft$ $435 = Muslin$ $446 = Titanium$ $451 = Designer White$ $492 = Flint$ $509 = Ebony$ $599 = Field Elm$ $625 = Skyline$ $629 = Nutmeg$ $679 = Pinnacle$ $693 = Sumatra$ $912 = Phantom Ecru$ Options for wood finishes:LT = Walnut (Solid) + \$400 $601 = Natural Walnut$ $625 = Skyline$ $629 = Nutmeg$ $679 = Pinnacle$ $693 = Sumatra$ Options for wood finishes:LT = Walnut (Solid) + \$400 $601 = Sumatra$ $0ptions for wood finishes:LE = Maple (Solid)800 = Clear$	301= Clear 428 = Fossil Shale 434 = Loft 435 = Muslin 446 = Titanium 451 = Designer White 492 = Flint 509 = Ebony 599 = Field Elm 625 = Skyline 629 = Nutmeg 679 = Pinnacle 693 = Sumatra 912 = Phantom EcruOptions for wood finishes:NT = Walnut (Veneer) 601 = Natural Walnut 625 = Skyline 629 = Nutmeg 679 = Pinnacle 693 = SumatraOptions for wood finishes:NE = Maple (Veneer) 800 = Clear
•	•	•	•	•	

HFE923-241.Fabric.Flammability.Quilting.LegHandle.Base

Example: HFE923-241.950-88.U.QILT1.LE800.NE800



	List Prices						Sq. Ft	Yards	Dime	ensions (inch	es)
Bao HFE923-021											
	COM/COL Grade A Grade B Grade C Grade D Grade E Grade F	1740 1720 1730 1740 1755 1765 1775	Grade G Grade H Grade J Grade K Grade L Grade M	1795 1810 1820 1840 1875 1920	Leather I Leather II Leather III Leather IV Leather V Leather VI	1995 2075 2155 2235 2315 2395	18	1	Carto	oing Weight	AH WBA DED 21 DEW 21 R 14.5 lbs. 15 L 22 W 22 H 24½ 25.54 lbs. 6.86 cubic ft.
Small Round Stacking Pouf Work He	eight							ANSI/B	IFMA LE	VEL® Furniture	Sustainability Standard certified Indoor Advantage™ certified

Also in this Collection: Small Round Stacking Pouf with Decorative Stitch or Quilted Top





Decorative Stitch HFE923-321 See page 20

Quilted Top HFE923-221 *See page 21*

PLEASE SPECIFY THE FOLLOWING TO ORDER:

MODEL NUMBER	TEXTILES	FLAMMABILITY	CAP - FINISH FOR STACKING MODELS	LEG & HANDLE - SOLID WOOD Species & Finish	BASE EDGE BANDING - VENEER SPECIES & FINISH
	Indicate fabric choice:	Indicate flammability:	Options for metal finishes:	Leg & Handle will always be the same Species and Finish selection	Options for wood finishes: RK = Oak (<i>Veneer</i>)
	See options for fabrics at www.hbftextiles.com	U = Cal 117	Options for metal finishes: SBR = Satin Brass SNI = Satin Nickel	same Species and Finish selection Options for wood finishes: LK = Oak (Solid) 301 = Clear 428 = Fossil Shale 434 = Loft 435 = Muslin 446 = Titanium 446 = Titanium 451 = Designer White 492 = Flint 509 = Ebony 599 = Field Elm 625 = Skyline 629 = Nutmeg 679 = Pinnacle 693 = Sumatra 912 = Phantom Ecru Options for wood finishes: LT = Walnut (Solid) +\$75 601 = Natural Walnut 625 = Skyline 629 = Nutmeg 679 = Pinnacle 629 = Sumatra 912 = Phantom Ecru Options for wood finishes: LT = Walnut (Solid) = Statuara 633 = Sumatra 0 = Sumatra 0 = Pinnacle 633 = Sumatra 0 = Pinnacle 633 = Sumatra 0 = Pinnacle 633 = Sumatra 0 = Pinnacle 633 = Sumatra 0 = Pinnacle 634 = Pinnacle 635 = Skyline 629 = Nutmeg 679 = Pinnacle 633 = Sumatra 0 = Pinnacle 634 = Pinnacle 635 = Sumatra 0 = Pinnacle 635 = Sumatra 0 = Pinnacle 635 = Sumatra 0 = Pinnacle 635 = Sumatra 0 = Pinnacle 635 = Sumatra	RK = Oak (Veneer) $301 = Clear$ $428 = Fossil Shale$ $434 = Loft$ $435 = Muslin$ $446 = Titanium$ $451 = Designer White$ $492 = Flint$ $509 = Ebony$ $599 = Field Elm$ $625 = Skyline$ $629 = Nutmeg$ $679 = Pinnacle$ $693 = Sumatra$ $912 = Phantom Ecru$ Options for wood finishes: $NT = Walnut$ (Veneer) $601 = Natural Walnut$ $625 = Skyline$ $629 = Nutmeg$ $679 = Pinnacle$ $693 = Sumatra$ Options for wood finishes: $NT = Walnut (Veneer)$ $601 = Styline$ $629 = Sumatra$ Options for wood finishes: $NE = Maple$ (Veneer) $800 = Clear$
				800 = Clear	
•	•	•	•		

HFE923-021.Fabric.Flammability.Cap.Base Example: HFE923-021.950-88.U.SBR.LE800.NE800



	List Prices					Sq. Ft	Yards	Dime	ensions (inch	les)
Bao HFE923-321										
	COM/COL1890Grade A1870Grade B1880Grade C1890Grade D1905Grade E1915Grade F1925	Grade G Grade H Grade J Grade K Grade L Grade M	1945 1960 1970 1990 2025 2070	Leather I Leather II Leather III Leather IV Leather V Leather VI	2145 2225 2305 2385 2465 2545	18	1	Carto	oing Weight	AH WBA DED 21 DEW 21 R 14.50 lbs. 15 L 22 W 22 H 24½ 25.54 lbs. 6.86 cubic ft.
Small Round Stacking Pouf Decord	ative Stitch Work Height						ANSI/B	IFMA LE	VEL® Furniture	Sustainability Standard certified Indoor Advantage™ certified

Also in this Collection: Small Round Stacking Pouf with Plain Stitch or Quilted Top









Plain Stitch HFE923-021 *See page 19*

Quilted Top HFE923-221 See page 21

PLEASE SPECIFY THE FOLLOWING TO ORDER:

MODEL NUMBER	TEXTILES Indicate fabric choice: See options for fabrics at www. bbftextiles.com	FLAMMABILITY Indicate flammability: U = Cal 117	BRAIDED THREAD Options for Thread Colors: 2000 = White 3000 = Off White 4000 = Black 416 = Charcoal Gray 265 = Light Tan 412 = Light Gray 825 = Navy 504 = Red 1097 = Spruce Green 1224 = Dark Brown 788 = Plum 663 = Dark Olive	DECORATIVE STITCH STCH1 = HBF Signature Stitch	CAP - FINISH FOR STACKING MODELS Options for metal finishes: SBR = Satin Brass SNI = Satin Nickel	LEG & HANDLE - SOLID WOOD SPECIES & FINISH Leg & Handle will always be the same Species and Finish selection Options for wood finishes: LK = Oak (Solid) 301 = Clear 428 = Fossil Shale 434 = Loft 435 = Muslin 446 = Titanium 451 = Designer White 492 = Flint 509 = Ebony 599 = Field Elm 625 = Skyline 629 = Nutmeg 679 = Pinnacle 693 = Sumatra 912 = Phantom Ecru Options for wood finishes: LT = Walnut (Solid) +\$75 601 = Natural Walnut 625 = Skyline 629 = Nutmeg 679 = Pinnacle 633 = Sumatra 0ptions for wood finishes: LT = Walnut (Solid) +\$75 601 = Natural Walnut 625 = Skyline 629 = Nutmeg 679 = Pinnacle 633 = Sumatra Options for wood finishes: LE = Maple (Solid) 800 = Clear	BASE EDGE BANDING - VENEER SPECIES & FINISH Options for wood finishes: RK = Oak (Veneer) 301 = Clear 428 = Fossil Shale 434 = Loft 435 = Muslin 446 = Titanium 451 = Designer White 492 = Flint 509 = Ebony 599 = Field Elm 625 = Skyline 629 = Nutmeg 679 = Pinnacle 693 = Sumatra 912 = Phantom Ecru Options for wood finishes: NT = Walnut (Veneer) 601 = Natural Walnut 625 = Skyline 629 = Nutmeg 679 = Pinnacle 633 = Sumatra 912 = Sumatra 913 = Sumatra 914 = Stanta 655 = Skyline 629 = Nutmeg 679 = Pinnacle 633 = Sumatra 0ptions for wood finishes: NE = Maple (Veneer) 800 = Clear
-----------------	---	--	--	---	---	--	---

HFE923-321.Fabric.Flammability.Thread.Stitch.Cap.Base Example: HFE923-321.950-88.U.2000.STCHI.SBR.LE800.NE800



	List Prices					Sq. Ft	Yards	Dime	ensions (inch	es)
Bao HFE923-221										
	COM/COL1890Grade A1855Grade B1870Grade C1890Grade D1910Grade E1930Grade F1955	Grade G Grade H Grade J Grade K Grade L Grade M	1980 2010 2030 2065 2125 2205	Leather I Leather II Leather III Leather IV Leather V Leather VI	2335 2475 2615 2755 2895 3035	311/2	1¾	Carto	ing Weight	AH WBA DED 21 DEW 21 R 14.50 lbs. 14.50 lbs. 14.50 lbs. 14.50 lbs. 14.50 lbs. 14.50 lbs. 15. 14.50 lbs. 14.50 lbs. 15. 15. 16. 16. 16. 17. 17. 17. 17. 17. 17. 17. 17. 17. 17
Small Round Stacking Pouf Quiltee	l Top Work Height						ANSI/B	IFMA LEV	VEL® Furniture	Sustainability Standard certified Indoor Advantage™ certified

Also in this Collection: Small Round Stacking Pouf with Plain Stitch or Decorative Stitch





Plain Stitch HFE923-021 See page 19

Decorative Stitch HFE923-321 See page 20

PLEASE SPECIFY THE FOLLOWING TO ORDER:

MODEL NUMBER	TEXTILES	FLAMMABILITY	QUILTING	CAP - FINISH FOR STACKING	LEG & HANDLE - SOLID WOOD SPECIES & FINISH	BASE EDGE BANDING - Veneer species & finish
	Indicate fabric choice:	Indicate flammability:	Indicate quilting:	MODELS	Leg & Handle will always be the same Species and Finish selection	Options for wood finishes: RK = Oak <i>(Veneer)</i>
	See options for fabrics at www.hbftextiles.com	U = Cal 117	QILT1 = Concentric Circles	Options for metal finishes: SBR = Satin Brass SNI = Satin Nickel		
					601= Natural Walnut625= Skyline629= Nutmeg679= Pinnacle693= SumatraOptions for wood finishes:LE = Maple (Solid)800= Clear	629 = Nutmeg 679 = Pinnacle 693 = Sumatra Options for wood finishes: NE = Maple (Veneer) 800 = Clear

HFE923-221.Fabric.Flammability.Quilting.CapFinish.Base Example: HFE923-221.950-88.U.QILT1.SBR.LE800.NE800



	List Prices						Sq. Ft	Yards	Dime	ensions (inch	es)	
Bao HFE923-011												
	COM/COL Grade A Grade B Grade C Grade D Grade E Grade F	1625 1590 1610 1625 1640 1660 1680	Grade G Grade H Grade J Grade K Grade L Grade M	1700 1725 1740 1775 1825 1890	Leather I Leather II Leather III Leather IV Leather V Leather VI	2005 2125 2245 2365 2485 2605	27	11/2	Carto	16 25 25 16 22 act Weight n Dimensior ing Weight	32.13 l	V 24 H 17½
Small Round Pouf Lounge Height								ANSI/B	IFMA LE	VEL [®] Furniture		lity Standard certified Advantage™ certified

Also in this Collection: Small Round Pouf with Decorative Stitch or Quilted Top





Decorative Stitch HFE923-311 See page 23

Quilted Top HFE923-211 *See page 24*

PLEASE SPECIFY THE FOLLOWING TO ORDER:

NUMBER Indicate fabric choice: Indicate flammability: SPECIES & FINISH SPECIES & FINISH See option for fabrics at www.hbftextile.com 0 Cal 117 Options for wood finishes: 301 = Clear 434 = Loft 301 = Clear 434 = Loft 435 = Muslin 435 = Muslin 428 = rossil Shale 435 = Muslin 451 = Designer White 436 = Titanium 432 = Flint 599 = Field Elm 436 = Designer White 599 = Field Elm 629 = Nutmeg 625 = Skyline 679 = Pinnacle 629 = Nutmeg 631 = Phantom Ecru Options for wood finishes: NT = Walnut (Veneer) 601 = Natural Walnut 625 = Skyline 629 = Nutmeg 632 = Phantom Ecru Options for wood finishes: NT = Walnut (Veneer) 001 = Naturel Walnut 629 = Nutmeg 623 = Skyline 625 = Skyline 625 = Skyline 629 = Nutmeg 623 = Sumatra	MODEL	TEXTILES	FLAMMABILITY	LEG & HANDLE - SOLID WOOD	BASE EDGE BANDING - VENEER
Same Species and Finish selection $RK = Oak$ (Veneer)See options for fabrics at www.bhfrextiles.com $U = Cal 117$ Options for wood finishes: LK = Oak (Solid) $301 = Clear$ $428 = Fossil Shale301 = Clear428 = Fossil Shale434 = Loft4454 = Loft446 = Titanium446 = Titanium492 = Flint492 = Flint451 = Designer White509 = Ebony422 = Flint509 = Eloal Minet509 = Eloal Minet509 = Eloal Minet509 = Eloal Minet509 = Ebony625 = Skyline679 = Plinacle679 = Plinacle679 = Plinacle679 = Plinacle912 = Plinatom Ecru912 = Phantom EcruOptions for wood finishes:122 = Phantom Ecru601 = Natural Walnut625 = Skyline601 = Sutural601 = Sutural800 = Clear601 = Sutural800 = ClearSutural Sutural800 = Clear$	NUMBER			SPECIES & FINISH	SPECIES & FINISH
Www.hbfrextiles.com $IK = Oak (Solid)$ $428 = Fossil Shale$ $301 = Clear$ $434 = Loft$ $428 = Fossil Shale$ $435 = Muslin$ $435 = Muslin$ $435 = Loft$ $446 = Titanium$ $435 = Muslin$ $435 = Designer White$ $509 = Elony$ $492 = Flint$ $599 = Field Elm$ $625 = Skyline$ $679 = Pinnacle$ $912 = Phantom Ecru$ $912 = Phantom Ecru$ $912 = Phantom Ecru$ $0ptions for wood finishes:$ $1T = Walnut (Solid) + 550$ $625 = Skyline$ $61 = Natural Walnut$ $1T = Walnut (Solid) + 550$ $625 = Skyline$ $61 = Natural Walnut$ $625 = Skyline$ $61 = Natural Walnut$ $629 = Nutmeg$ $625 = Skyline$ $61 = Natural Walnut$ $629 = Nutmeg$ $625 = Skyline$ $61 = Natural Walnut$ $629 = Nutmeg$ $625 = Skyline$ $61 = Natural Walnut$ $629 = Nutmeg$ $625 = Skyline$ $61 = Natural Walnut$ $629 = Nutmeg$ $625 = Skyline$ $61 = Natural Walnut$ $629 = Nutmeg$ $625 = Skyline$ $61 = Natural Walnut$ $629 = Nutmeg$ $625 = Skyline$ $61 = Natural Walnut$ $629 = Nutmeg$ $625 = Skyline$ $61 = Natural Walnut$ $629 = Nutmeg$ $625 = Skyline$ $61 = Natural Walnut$ $629 = Nutmeg$ $625 = Skyline$ $61 = Natural Walnut$ $1T = Walnut (Solid) + 560$ $629 = Sumatra$ $912 = Phantom Ecru$ $NT = Walnut (Veneer)$ $Options for wood finishes:$ $NE = Maple (Veneer)$ $NE = Maple ($		Indicate fabric choice:	Indicate flammability:		
LE = Maple (Solid)		See options for fabrics at		same Species and Finish selection Options for wood finishes: LK = Oak (Solid) 301 = Clear 428 = Fossil Shale 434 = Loft 435 = Muslin 446 = Titanium 445 = Designer White 492 = Flint 509 = Ebony 599 = Field Elm 625 = Skyline 629 = Nutmeg 679 = Pinnacle 693 = Sumatra 912 = Phantom Ecru Options for wood finishes: LT = Walnut (Solid) +\$50 601 = Natural Walnut 625 = Skyline 629 = Nutmeg 679 = Pinnacle	\vec{R} K = Oak (Veneer) 301 = Clear 428 = Fossil Shale 434 = Loft 435 = Muslin 446 = Titanium 451 = Designer White 492 = Flint 509 = Ebony 599 = Field Elm 625 = Skyline 629 = Nutmeg 679 = Pinnacle 693 = Sumatra 912 = Phantom EcruOptions for wood finishes:NT = Walnut (Veneer) 601 = Natural Walnut 625 = Skyline 629 = Nutmeg 679 = Pinnacle 693 = SumatraOptions for wood finishes:NT = Walnut (Veneer) 601 = Natural Walnut 625 = Skyline 629 = Nutmeg 679 = Pinnacle 693 = SumatraOptions for wood finishes:
					800 = Clear
				-	

HFE923-011.Fabric.Flammability.Leg.Base Example: HFE923-011.950-88.U.LE800.NE800



	List Prices					Sq. Ft	Yards	Dime	ensions (inch	es)	
Bao HFE923-311											
	COM/COL1775Grade A1740Grade B1760Grade C1775Grade D1790Grade E1810Grade F1830	Grade G Grade H Grade J Grade K Grade L Grade M	1850 1875 1890 1925 1975 2040	Leather I Leather II Leather III Leather IV Leather V Leather VI	2155 2275 2395 2515 2635 2755	27	11/2	Carto	16 25 25 16 22 act Weight n Dimensior bing Weight	AH WBA DED DEW R 15 lbs. 15 lbs. 15 lbs. 15 l24 V 32.13 l 5.83 ct	V 24 H 17½ lbs.
Small Round Pouf Decorative Stitch	Lounge Height						ANSI/B	IFMA LE	VEL [®] Furniture		lity Standard certified Advantage™ certified

Also in this Collection: Small Round Pouf with Plain Stitch or Quilted Top





Plain Stitch HFE923-011 See page 22

Quilted Top HFE923-211 *See page 24*

PLEASE SPECIFY THE FOLLOWING TO ORDER:

MODEL TEXTILES	FLAMMABILITY	BRAIDED THREAD	DECORATIVE STITCH	LEG & HANDLE - SOLID WOOD Species & Finish	BASE EDGE BANDING - VENEER SPECIES & FINISH
Indicate fabric choice:	Indicate flammability:	Options for Thread Colors:	STCH1 =	Leg & Handle will always be the same Species and Finish selection	Options for wood finishes: RK = Oak <i>(Veneer)</i>
See options for fabrics at www. hbftextiles.com	U = Cal 117	2000 = White 3000 = Off White 4000 = Black 416 = Charcoal Gray 265 = Light Tan 412 = Light Gray 825 = Navy 504 = Red 1097 = Spruce Green 1224 = Dark Brown 788 = Plum 663 = Dark Olive	HBF Signature Stitch	Options for wood finishes: LK = Oak (Solid) 301 = Clear 428 = Fossil Shale 434 = Loft 435 = Muslin 446 = Titanium 451 = Designer White 492 = Flint 509 = Ebony 599 = Field Elm 625 = Skyline 629 = Nutmeg 679 = Pinnacle 693 = Sumatra 912 = Phantom Ecru Options for wood finishes: LT = Walnut (Solid) +\$50 601 = Natural Walnut 625 = Skyline 629 = Nutmeg 679 = Pinnacle 633 = Sumatra 0ptions for wood finishes: LT = Walnut (Solid) +\$50 601 = Natural Walnut 625 = Skyline 629 = Nutmeg 679 = Pinnacle 693 = Sumatra Options for wood finishes: LE = Maple (Solid) 800 = Clear	301= Clear428= Fossil Shale434= Loft435= Muslin446= Titanium451= Designer White492= Flint509= Ebony599= Field Elm625= Skyline629= Nutmeg679= Pinnacle693= Sumatra912= Phantom EcruOptions for wood finishes:NT = Walnut (Veneer)601= Natural Walnut625= Skyline629= Nutmeg679= Pinnacle693= SumatraOptions for wood finishes:NT = Walnut (Veneer)601= Natural Walnut625= Skyline629= Nutmeg679= Pinnacle693= SumatraOptions for wood finishes:NE = Maple (Veneer)800= Clear

HFE923-311.Fabric.Flammability.Thread.Stitch.Base Example: HFE923-311.950-88.U.2000.STCH1.LE800.NE800



	COM/COI	1740	Grade G	1830	Leather I	2185	311/2	1¾	OH	16	AH	
N N	Grade A	1705	Grade H	1860	Leather II	2325			OW	25	WBA	
	Grade B	1720	Grade J	1880	Leather III	2465			OD	25	DED	25
	Grade C	1740	Grade K	1915	Leather IV	2605			SH	16	DEW	25
	Grade D	1760	Grade L	1975	Leather V	2745			SD	22	R	
	Grade E	1780	Grade M	2055	Leather VI	2885						
	Grade F	1805							Produ	ıct Weight	15 lbs.	
7									Carto	n Dimension	s L 24 V	/ 24 H 17½
j=									Shipp	ing Weight	32.13 l	os.
									Cube	0 0	5.83 cu	bic ft.

Small Round Pouf | Quilted Top | Lounge Height

ANSI/BIFMA LEVEL® Furniture Sustainability Standard certified Indoor Advantage[™] certified

Dimensions (inches)

Also in this Collection: Small Round Pouf with Plain Stitch or Decorative Stitch





Plain Stitch HFE923-011 See page 22

Decorative Stitch HFE923-311 See page 23

PLEASE SPECIFY THE FOLLOWING TO ORDER:

MODEL	TEXTLES		OUUTING		DACE FOCE DANDING
MODEL NUMBER	TEXTILES	FLAMMABILITY	QUILTING	LEG & HANDLE - SOLID WOOD Species & Finish	BASE EDGE BANDING - Veneer Species & Finish
	Indicate fabric choice:	Indicate flammability:	Indicate quilting:	Leg & Handle will always be the same Species and Finish selection	Options for wood finishes: RK = Oak <i>(Veneer)</i>
	fabric choice: See options for fabrics at www. hbftextiles.com	flammability: U = Cal 117	QILT1 = Concentric Circles	same Species and Finish selection Options for wood finishes: LK = Oak (Solid) 301 = Clear 428 = Fossil Shale 434 = Loft 435 = Muslin 446 = Titanium 451 = Designer White 492 = Flint 509 = Ebony 599 = Field Elm 625 = Skyline 629 = Nutmeg 679 = Pinnacle	RK = Oak (Veneer) 301 = Clear 428 = Fossil Shale 434 = Loft 435 = Muslin 446 = Titanium 451 = Designer White 492 = Flint 509 = Ebony 599 = Field Elm 625 = Skyline 629 = Nutmeg 679 = Pinnacle 693 = Sumatra 912 = Phantom Ecru
				693= Sumatra912= Phantom Ecru	Options for wood finishes: NT = Walnut (<i>Veneer</i>)
				Options for wood finishes: LT = Walnut (Solid) +\$50 601 = Natural Walnut 625 = Skyline 629 = Nutmeg	601= Natural Walnut625= Skyline629= Nutmeg679= Pinnacle693= Sumatra
				679 = Pinnacle 693 = Sumatra Options for wood finishes: LE = Maple (<i>Solid</i>)	Options for wood finishes: NE = Maple (<i>Veneer</i>) 800 = Clear
	•	•	•	800 = Clear	

Example: HFE923-221.950-88.U.QILT1.SBR.LE800.NE800 HFE923-221.Fabric.Flammability.Quilting.CapFinish.Base



	List Prices						Sq. Ft	Yards	Dime	nsions (inch	es)	
Bao HFE923-012												
	Grade B 2 Grade C 2 Grade D 2 Grade E 2	2340 2285 2315 2340 2370 2395 2430	Grade G Grade H Grade J Grade K Grade L Grade M	2470 2510 2535 2590 2675 2785	Leather I Leather II Leather III Leather IV Leather V Leather VI	2975 3175 3375 3575 3575 3975	45	21/2	Carto	16 37 37 16 34 n Dimension ing Weight	52.31 l	V 36 H 18½
Medium Round Pouf Lounge Height								ANSI/B	IFMA LEV	/EL® Furniture		ity Standard certified Advantage™ certified

Also in this Collection: Medium Round Pouf with Decorative Stitch





HFE923-312 See page 26

PLEASE SPECIFY THE FOLLOWING TO ORDER:

MODEL Number	TEXTILES	FLAMMABILITY	LEG & HANDLE - SOLID WOOD Species & Finish	BASE EDGE BANDING - VENEER SPECIES & FINISH
	Indicate fabric choice:	Indicate flammability:	Leg & Handle will always be the same Species and Finish selection	Options for wood finishes: RK = Oak <i>(Veneer)</i>
	See options for fabrics at www. hbftextiles.com	U = Cal 117	Options for wood finishes: LK = Oak (Solid) 301 = Clear 428 = Fossil Shale 434 = Loft 435 = Muslin 446 = Titanium 451 = Designer White 492 = Flint 509 = Ebony 599 = Field Elm 625 = Skyline 629 = Nutmeg 679 = Pinnacle 693 = Sumatra 912 = Phantom Ecru Options for wood finishes: LT = Walnut (Solid) +\$50 601 = Natural Walnut 625 = Skyline 629 = Nutmeg 679 = Pinnacle 633 = Sumatra 912 = Phantom Ecru Options for wood finishes: LT = Walnut (Solid) +\$50 601 = Natural Walnut 625 = Skyline 629 = Nutmeg 679 = Pinnacle 633 = Sumatra Options for wood finishes: LE = Maple (Solid) 800 = Clear	301 = Clear 428 = Fossil Shale 434 = Loft 435 = Muslin 446 = Titanium 451 = Designer White 492 = Flint 509 = Ebony 599 = Field Elm 625 = Skyline 629 = Nutmeg 679 = Pinnacle 693 = Sumatra 912 = Phantom Ecru Options for wood finishes: NT = Walnut (Veneer) 601 = Natural Walnut 625 = Skyline 629 = Nutmeg 679 = Pinnacle 633 = Sumatra 0ptions for wood finishes: NT = Walnut (Veneer) 601 = Natural Walnut 625 = Skyline 629 = Nutmeg 679 = Pinnacle 693 = Sumatra Options for wood finishes: NE = Maple (Veneer) 800 = Clear
•	•	•	•	

HFE923-012.Fabric.Flammability.Leg.Base Example: HFE923-012.950-88.U.LE800.NE800



	List Prices					Sq. Ft	Yards	Dime	ensions (inch	es)	
Bao HFE923-312											
	COM/COL 2590 Grade A 2535 Grade B 2565 Grade C 2590 Grade D 2620 Grade E 2645 Grade F 2680	Grade G Grade H Grade J Grade K Grade L Grade M	2720 2760 2785 2840 2925 3035	Leather I Leather II Leather III Leather IV Leather V Leather VI	3225 3425 3625 3825 4025 4225	45	2½	Carto	16 37 16 34 act Weight n Dimension ing Weight	AH WBA DED DEW R 23.10 lb 13.88 ct	7 36 H 18½ os.
● ● ● ● ● ● ● ● ● ● ● ● ● ● ● ● ● ● ●	titch Lounge Height						ANSI/B	IFMA LE	VEL® Furniture		ity Standard certified Advantage™ certified

Also in this Collection: Medium Round Pouf with Plain Stitch



Plain Stitch

HFE923-012 See page 25

PLEASE SPECIFY THE FOLLOWING TO ORDER:

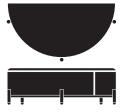
MODEL TEXTILES	FLAMMABILITY	BRAIDED THREAD	DECORATIVE STITCH	LEG & HANDLE - SOLID WOOD Species & Finish	BASE EDGE BANDING - VENEER SPECIES & FINISH
Indicate fabric choice:	Indicate flammability:	Options for Thread Colors:	STCH1 =	Leg & Handle will always be the same Species and Finish selection	Options for wood finishes: RK = Oak <i>(Veneer)</i>
See options for fabrics at www hbftextiles.com		2000 = White 3000 = Off White 4000 = Black 416 = Charcoal Gray 265 = Light Tan 412 = Light Gray 825 = Navy 504 = Red 1097 = Spruce Green 1224 = Dark Brown 788 = Plum 663 = Dark Olive	HBF Signature Stitch	Options for wood finishes: LK = Oak (Solid) 301 = Clear 428 = Fossil Shale 434 = Loft 435 = Muslin 446 = Titanium 451 = Designer White 492 = Flint 509 = Ebony 599 = Field Elm 625 = Skyline 629 = Nutmeg 679 = Pinnacle 693 = Sumatra 912 = Phantom Ecru Options for wood finishes: LT = Walnut (Solid) +\$50 601 = Natural Walnut 625 = Skyline 629 = Nutmeg 679 = Pinnacle 633 = Sumatra 0ptions for wood finishes: LT = Walnut (Solid) +\$50 601 = Natural Walnut 625 = Skyline 629 = Nutmeg 679 = Pinnacle 633 = Sumatra Options for wood finishes: LE = Maple (Solid) 800 = Clear	301= Clear428= Fossil Shale434= Loft435= Muslin446= Titanium451= Designer White492= Flint509= Ebony599= Field Elm625= Skyline629= Nutmeg679= Pinnacle693= Sumatra912= Phantom EcruOptions for wood finishes:NT = Walnut (Veneer)601= Natural Walnut625= Skyline629= Nutmeg679= Pinnacle693= SumatraOptions for wood finishes:NE = Maple (Veneer)800= Clear

HFE923-312.Fabric.Flammability.Thread.Stitch.Leg.Base Example: HFE923-312.950-88.U.2000.STCH1.LE800.NE800



	List Prices	;					Sq. Ft	Yards	Dime	nsions (inch	es)	
Bao HFE923-013												
	COM/CO Grade A Grade B Grade C Grade D Grade E Grade F	L 2340 2305 2320 2340 2360 2380 2405	Grade G Grade H Grade J Grade K Grade L Grade M	2430 2460 2480 2515 2575 2655	Leather I Leather II Leather III Leather IV Leather V Leather VI	2785 2925 3065 3205 3345 3485	311/2	134	Carto	ing Weight	58.37	25½ 48 V 27½ H 18½ bs. cubic ft.
Large Half-Round Pouf Lounge Height								ANSI/B	IFMA LE	/EL [®] Furniture		lity Standard certified Advantage™ certified

Also in this Collection: Large Half-Round Pouf with Decorative Stitch



Note: Brackets available when ganging two half-round poufs.



Decorative Stitch HFE923-313 See page 28

PLEASE SPECIFY THE FOLLOWING TO ORDER:

MODEL NUMBER	TEXTILES	FLAMMABILITY	LEG & HANDLE - SOLID WOOD Species & Finish	BASE EDGE BANDING - VENEER SPECIES & FINISH
	Indicate fabric choice:	Indicate flammability:	Leg & Handle will always be the same Species and Finish selection	Options for wood finishes: RK = Oak <i>(Veneer)</i>
	See options for fabrics at www. hbftextiles.com	U = Cal 117	Options for wood finishes: LK = Oak (Solid) 301 = Clear 428 = Fossil Shale 434 = Loft 435 = Muslin 446 = Titanium 446 = Titanium 451 = Designer White 492 = Flint 509 = Ebony 599 = Field Elm 625 = Skyline 629 = Nutmeg 679 = Pinnacle 693 = Sumatra 912 = Phantom Ecru Options for wood finishes: LT = Walnut (Solid) + \$50 601 = Natural Walnut 625 = Skyline 629 = Nutmeg 679 = Pinnacle 693 = Sumatra 0ptions for wood finishes: LT = Walnut (Solid) + \$50 601 = Natural Walnut 625 = Skyline 629 = Nutmeg 679 = Pinnacle 693 = Sumatra Options for wood finishes: LE = Maple (Solid) 800 = Clear	301= Clear428= Fossil Shale434= Loft435= Muslin446= Titanium451= Designer White492= Flint509= Ebony599= Field Elm625= Skyline629= Nutmeg679= Pinnacle693= Sumatra912= Phantom EcruOptions for wood finishes:NT = Walnut (Veneer)601= Natural Walnut625= Skyline629= Nutmeg679= Pinnacle633= SumatraOptions for wood finishes:NE = Maple (Veneer)800= Clear
•	•	•	•	

HFE923-013.Fabric.Flammability.Leg.Base Example: HFE923-013.950-88.U.LE800.NE800



	List Prices					Sq. Ft	Yards	Dime	ensions (inch	es)	
Bao HFE923-313											
	COM/COL 2590 Grade A 2555 Grade B 2570 Grade C 2590 Grade D 2610 Grade E 2630 Grade F 2655	Grade H Grade J Grade K Grade L Grade M	2680 2710 2730 2765 2825 2905	Leather I Leather II Leather III Leather IV Leather V Leather VI	3035 3175 3315 3455 3595 3735	31½	1*4	Carto	ing Weight	58.37 l	25½ 48 V 27½ H 18½ bs. cubic ft.
Large Half-Round Pouf Decorative Stite	:h Lounge Height						ANSI/B	IFMA LE	VEL® Furniture		lity Standard certified Advantage™ certified

Also in this Collection: Large Half-Round Pouf with Plain Stitch



Note: Brackets available when ganging two half-round poufs.



Plain Stitch HFE923-013 See page 27

```
PLEASE SPECIFY THE FOLLOWING TO ORDER:
```

MODEL Number	TEXTILES	FLAMMABILITY	BRAIDED THREAD	DECORATIVE STITCH	LEG & HANDLE - SOLID WOOD Species & Finish	BASE EDGE BANDING - VENEER SPECIES & FINISH
	Indicate fabric choice:	Indicate flammability:	Options for Thread Colors:	STCH1 =	Leg & Handle will always be the same Species and Finish selection	Options for wood finishes: RK = Oak <i>(Veneer)</i>
	See options for fabrics at www. hbftextiles.com	U = Cal 117	2000 = White 3000 = Off White 4000 = Black 416 = Charcoal Gray 265 = Light Tan 412 = Light Gray 825 = Navy 504 = Red 1097 = Spruce Green 1224 = Dark Brown 788 = Plum 663 = Dark Olive	HBF Signature Stitch	Options for wood finishes: LK = Oak (Solid) 301 = Clear 428 = Fossil Shale 434 = Loft 435 = Muslin 446 = Titanium 451 = Designer White 492 = Flint 509 = Ebony 599 = Field Elm 625 = Skyline 629 = Nutmeg 679 = Pinnacle 693 = Sumatra 912 = Phantom Ecru Options for wood finishes: LT = Walnut (Solid) +\$50 601 = Natural Walnut 625 = Skyline 629 = Nutmeg 679 = Pinnacle 633 = Sumatra Options for wood finishes: LE = Maple (Solid) 800 = Clear	301= Clear428= Fossil Shale434= Loft435= Muslin446= Titanium451= Designer White492= Flint509= Ebony599= Field Elm625= Skyline629= Nutmeg679= Pinnacle633= Sumatra912= Phantom EcruOptions for wood finishes:NT = Walnut (Veneer)601= Natural Walnut625= Skyline629= Nutmeg679= Pinnacle693= SumatraOptions for wood finishes:NE = Maple (Veneer)800= Clear

HFE923-313.Fabric.Flammability.Thread.Stitch.Leg.Base Example: HFE923-313.950-88.U.825.STCH1.LE800.NE800

ΗBF

		Description	List Price	Dimensions	
Bao HA	E923-010				
000		Ganging Bracket for Half Round models only Contents: (2) Outside Corner Brackets	100	Product Weight Carton Dimensions Shipping Weight Cube	1.33 L 4 W 3 H 15 6.27 .10
		(2) Connector Brackets			

Bao Ganging Bracket



Scan QR code to view assembly guide