

## TABLE OF CONTENTS

## TABLE OF CONTENTS

CLICK TO SELECT A SECTION



**BRAND INTRODUCTION** 



WHY GV60?



EXTERIOR DESIGN



INTERIOR DESIGN



ELECTRIC PERFORMANCE





INNOVATIVE SAFETY



CUSTOMER SELECTION



**GENESIS 5-YEAR CARE PLAN** 



PRICE LIST AND TECHNICAL DATA





## BRAND INTRODUCTION



#### **BRAND INTRODUCTION**


### DISTINCTLY KOREAN


Founded in Seoul, we set out to rewrite the experience of buying and owning a premium car. At the heart of this is the very Korean idea that you are more than our customer, you are our son-nim (손님), our cherished guest.


## WELCOME TO GENESIS

We understand your time is precious, so we have rewritten every detail of owning a luxury car to make owning a Genesis as simple as possible. We believe simplicity is the ultimate sophistication.









## WHY GV60?




## DESIGNED TO SET A NEW

The Genesis GV60 embodies a new era of automotive excellence, seamlessly integrating cutting-edge technology with unmatched sophistication. Designed on an 800V charging architecture, the GV60 adapts to different levels of charging power, capable of charging from 10% to 80% in 18 minutes<sup>1</sup>.

## FULL BIOMETRIC EXPERIENCE

From the world's first Face Connect to the Fingerprint Authentication and the intuitive Digital Key system, Genesis revolutionizes luxury with unmatched biometric technology. By flawlessly unlocking the vehicle with a glance or touch, these pioneering features elevate the ownership experience to unparalleled levels of simplicity and security.

<sup>1</sup>18 minute charge is based on 800 V from ultra-rapid chargers (350 kW). Actual charging time will vary and is dependent on a number of factors including battery temperature, condition and age, ambient temperature and the power provided by the charger. Charge time increases in cold weather and if battery temperature activates safeguarding technology.



## EXTERIOR DESIGN

## ATHLETIC ELEGANCE

The GV60 stands as the epitome of innovation within Genesis' electric lineup. It embodies a distinctive interpretation of Genesis "Athletic Elegance" design philosophy, marrying sleek design elements with pioneering advancements.

#### CREST GRILLE AND QUAD HEADLAMPS



The Crest Grille and Quad headlamps combine to form the Genesis wing emblem. The Crest Grille is moved to a lower position to accommodate cooling requirements specific to the dedicated high-performance EV platform.

#### CLAMSHELL BONNET



Introduced with the GV60 in the Genesis lineup, the clamshell bonnet gives a sleek impression by using a single panel that combines the hood and fenders in order to eliminate panel gaps.

#### HIDDEN DOOR HANDLES



The handles blend perfectly with the door when closed, improving aerodynamics. Once the door is open, they pop up for easy access.

The technical features and trims of the described or depicted vehicles throughout this brochure and our website are examples only. They may not be standard or available for all wheelbase types, may vary in specific countries, and are subject to change at any time.





## INTERIOR DESIGN

## ELECTRIFYING THE BEAUTY OF WHITE SPACE

Minimalist with high-tech touches and eco-conscious accents, GV60's interior delivers a luxurious atmosphere that will exceed your expectations for comfort.

#### CCIC WITH OVER-THE-AIR (OTA) SOFTWARE UPDATE



The GV60 is Genesis' inaugural addition to the lineup, showcasing the Connected Car Integrated Cockpit, effortlessly integrating cluster and navigation on a panoramic display. Thanks to OTA software updates, the GV60 stays upto-date without requiring manual effort.

#### **CRYSTAL SPHERE**



The Crystal Sphere creates the illusion of suspension in midair. When the GV60 is turned off, it functions as a mood light. When the car is ready to drive, the sphere rotates to reveal the Shift By Wire controller, indicating the car is powered on for added safety.

#### FLOATING CONSOLE



A heightened sense of spaciousness and modern elegance with the central "floating" console. Designed to create the illusion of hovering in the air, it enhances the interior's openness, adding sophistication to your driving experience.





## ELECTRIC PERFORMANCE

#### OUTSTANDING ELECTRIC PERFOMANCE

## INNOVATIVE CHARGING FOR YOUR ELECTRIC JOURNEY

**ULTRA-FAST CHARGING<sup>1</sup>** 

**18 MINS** 

Discover the future of charging with the Genesis GV60. Experience faster charging times and optimal battery performance, seamlessly integrated with advanced infotainment system compatibility.

#### 800V CHARGING ARCHITECTURE<sup>1</sup>



The charging system is designed to support different power levels of chargers, accommodating multiple inputs of 400V/800V.



Experience fast charging upto 240 kW, enabling the battery to charge from 10% to 80% in just 18 minutes.

BATTERY CONDITIONING



Effortlessly enhance battery performance with battery conditioning technology, managed through the infotainment system. It reduces charging time by optimising battery temperature for better charging efficiency. PLUG AND CHARGE\*



Simplify the electric vehicle charging experience with Plug & Charge. Just plug into a compatible charging station, and let the system handle the rest. No need for manual authentication anymore.

\*Plug & Charge is available for GV60 models produced from January 2023 onwards. Powered by Shell Recharge. Genesis Charge Pass is a product from Shell Recharge Solutions. The charging card is provided to Genesis customers free of charge (included in the price). Register via Shell Recharge App for use at public charging stations.

<sup>1</sup>18 minute charge is based on 800 V from ultra-rapid chargers (350 kW). Actual charging time will vary and is dependent on a number of factors including battery temperature, condition and age, ambient temperature and the power provided by the charger. Charge time increases in cold weather and if battery temperature activates safeguarding technology.

## EFFICIENCY IN MOTION

The GV60 offers you the most comfortable EV driving experience, with advanced features designed to enhance every aspect of your journey.

#### I-PEDAL



Effortlessly accelerate and smoothly decelerate by simply adjusting pressure on the accelerator pedal, thus reducing the need for frequent use of the brake pedal.

#### REGENERATIVE BRAKING SYSTEM



The Genesis GV60 captures energy during braking, recharging the battery for increased efficiency and range. Three levels of braking force are available.

## PREVIEW ELECTRONICALLY CONTROLLED SUSPENSION



To ensure a smooth and safe journey, this system utilises the front camera to identify upcoming road irregularities, adjusting the suspension accordingly for optimal comfort.

The technical features and trims of the described or depicted vehicles throughout this brochure and our website are examples only. They may not be standard or available for all wheelbase types, may vary in specific countries, and are subject to change at any time.

## CUSTOMISE YOUR ELECTRIC PERFORMANCE

Experience the unmatched driving pleasure of the Genesis GV60, distinguished by its ability to adapt to diverse driving styles and environments, and its immediate responsiveness reminiscent of high-performance vehicles.

#### BOOST MODE (ONLY SPORT PLUS)

ELECTRONIC LIMITED SLIP DIFFERENTIAL (E-LSD)



DRIVE MODE (COMFORT/SPORT/ECO)



#### **REFINED PERFORMANCE**

## EMPOWER YOUR OPTIONS

Unlock versatility with the GV60, offering a choice of three distinct electric powertrains. Suitable for all types of driving without compromising range capability.

Max. Torque: 350 Nm	Max. Torque: 605 Nm	Max. Torque: 700 Nm
Max. Power: 168 kW / 229 PS	Max. Power: 234 kW / 318 PS	Max. Power: 360 kW / 490 PS
Range (combined WLTP): 321 miles	Range (combined WLTP): 292 miles	Range (combined WLTP): 289 miles
lineup.	driving conditions.	ultimate thrill.
The GV60 Premium offer the highest range efficiency of the	The GV60 Sport ensures power and confidence in all	The GV60 Sport Plus, with its Boost feature, provides the
Long-distance travel partner.	Designed for boundless adventure.	High performance and fun to drive.
REAR WHEEL DRIVE <sup>1</sup>	ALL WHEEL DRIVE <sup>2</sup>	ALL WHEEL DRIVE <sup>3</sup>
168 KW SINGLE MOTOR	160 KW + 74 KW DUAL MOTOR	180 KW + 180 KW DUAL MOTOR

<sup>1</sup> Genesis GV60 Premium 168 kW (229 PS) - electric energy consumption (combined): 17.0 kWh/100 km; CO<sub>2</sub> - emissions (combined): 0 g/km; electric range based on a full charge (combined): 321 miles (according to WLTP)\*. <sup>2</sup> Genesis GV60 Sport 160 kW RR + 74 kW FF (318 PS) - electric energy consumption (combined): 18.8 kWh/100 km; CO2 emissions (combined): 0 g/km; electric range based on a full charge (combined): 292 miles (according to WLTP)\*. <sup>3</sup> Genesis GV60 Sport Plus 180 kW RR + 180 kW FF (490 PS) - electric energy consumption (combined): 19.1 kWh/100 km; CO2 emissions (combined): 0 g/km; electric range based on a full charge (combined): 289 miles (according to WLTP)\*. The GV60 model is a battery electric vehicle requiring mains electricity for charging. Figures are intended for comparison purposes. Only compare fuel consumption, CO<sub>2</sub>- and electric range figures with other cars tested to the same technical procedures. These figures may not reflect real life driving results, which will depend upon a number of factors including the starting charge of the battery, accessories fitted (post-registration), variations in weather, driving styles and vehicle load. \* The consumption and emission values are based on the Worldwide Harmonised Light Vehicles Test Procedure (WLTP). Further information on the WLTP measurement procedure can be found at https://www.genesis.com/uk/en/wltp.html. Combined range according to WLTP\*. Please note that actual values may vary depending on driving style, driving conditions, the equipment of your vehicle and other factors. Range calculation is based on battery discharge from 100% to 0%. Genesis cars are on sale across the UK mainland only. Excluding Northern Ireland.

The technical features and trims of the described or depicted vehicles throughout our brochure are examples only. They may not be standard or available for all engines styles, may vary in specific countries and are subject to change at any time.

## FIRST GENESIS MODEL ON A DEDICATED BEV PLATFORM

#### 800V PE SYSTEM

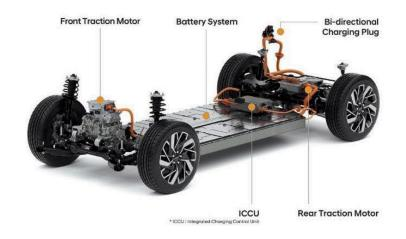
Its modular design enables seamless integration of motor, transmission, and inverter components into a compact unit. Supporting fast charging up to 800 volts and 240 kW, E-GMP facilitates fast battery charging.

#### SPACE INNOVATION


To maximise the benefits of an EV-dedicated platform, utilising the features of electric vehicle systems, a design with a short overhang, a long wheelbase, and flat floors has been crafted to deliver innovation and a spacious interior.

#### DRIVING PERFORMANCE

With a focus on driving performance, rear-wheel drive and advanced suspension systems guarantee superior handling and stability, rendering E-GMP vehicles efficient and dynamic on the road.



\*The image shown above is for example only.



## DESIGN MEETS TECHNOLOGY

#### WHERE DESIGN AND TECHNOLOGY MEET

## CRAFTING CONNECTIVITY TO MEET YOUR DESIRES

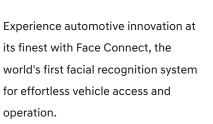
Easy Connectivity enables the GV60 to seamlessly integrate into your everyday life, offering a full biometric experience and effortless initiation of your journey.

FINGERPRINT AUTHENTICATION SYSTEM FACE CONNECT GENESIS DIGITAL KEY 2



Your fingerprint unlocks personalised settings for seat position, contacts, navigation, and more, while also starting the car seamlessly.







With this innovative feature, your smartphone becomes your digital key, allowing you to unlock and start your Genesis vehicle effortlessly. WIRELESS PHONE PROJECTION (APPLE CARPLAY/ ANDROID AUTO)

# Maps Maps

Enjoy easy access to your favourite Apple or Android phone apps, navigation, music, messages and much more, all directly from the car's dashboard screen, without having to worry about physical connections.

#### DIGITAL SIDE MIRRORS



Digital Side Mirrors replace traditional mirrors with highresolution cameras and displays, enhancing visibility and aerodynamics.

## FULL BIOMETRIC EXPERIENCE



## COMFORT AS ITS CORE

At Genesis, hospitality is more than a value, it's a cornerstone. The GV60 embodies this philosophy, harmoniously combining innovation with unparalleled comfort.

#### SUSTAINABLE MATERIAL



From utilising plant-based leather trims to incorporating fabric made from recycled PET bottles and waste fishing nets in the headlining, pillars, and door centre trims, indulge in sustainability without compromising on style.

#### DRIVER'S ERGO MOTION SEATS



The driver's seat utilises air cells inside for an ergonomic ride and includes massage functions. The seat is also certified by the German Back Health Association (Aktion Gesunder Rücken e.V.). AIR PURIFICATION SYSTEM



The air purification system ensures optimal air quality with a fine dust sensor, engine room pre-filter, and high-performance antibacterial filter. The sensor detects air particle concentration, activating to capture larger particles before they enter the cabin.

#### BANG & OLUFSEN SOUND SYSTEM



The GV60 features a premium Bang & Olufsen sound system, winner of the 2022 iF Design award, with 17 speakers. Drivers can choose from four moods for rich sound. Active Road Noise Control ensures a quiet journey by swiftly cancelling out any unwanted cabin noise.

## CREATE SPACE FOR ELECTRIC CONVENIENCE AND FLEXIBILITY

Designed with driver and passenger comfort in mind, the GV60 is equipped with Ergo Motion seats and comfort seats for relaxation. Discover the spaciousness of the cabin, enhanced by our advanced EV platform, which offers generous legroom in both the front and rear.

V2L (VEHICLE-TO-LOAD)

FRUNK

SMART TAILGATE

#### STORAGE CAPABILITY



V2L technology allows the GV60 to power external devices or homes, offering versatility for outdoor activities and emergency situations.



The frunk is a convenient storage compartment located under the hood of the vehicle. It can accommodate up to 53 litres.



In addition to hands-free opening, you have the flexibility to adjust the opening height for added convenience or to prevent any potential contact with a low garage roof.



Up to 503 litres of storage is available with the seats up, while the rear seats offer comfortable reclining and a 60:40 folding option for increased carrying capacity.



## INNOVATIVE SAFETY

#### **INNOVATIVE SAFETY**

## ADVANCED TECHNOLOGIES SERVE SAFETY

Experience next-generation safety and convenience with the GV60. Featuring cutting-edge driving technology and an advanced driver assistance system, the GV60 ensures that passengers are protected both on and off the road.

#### NAVIGATION-BASED SMART CRUISE CONTROL (NSCC)



It automatically slows down upon entering speed limits or winding sections and then returns to the previous set speed afterwards. Helps drive safely by adjusting the speed even on highway ramp sections.

#### FORWARD COLLISION AVOIDANCE (FCA)



Warnings and automatic braking for potential collisions with vehicles, pedestrians, and bicycles. Recognises approaching vehicles at intersections and predicts possible lane change collisions and nearby pedestrians.

#### HIGHWAY DRIVING ASSIST (HDA)



Maintains safe distance and speed from the vehicle ahead using front view camera, radar sensors, and navigation data. Plus, Lane Changing Assist allows for automatic lane changes (above a certain speed) – simply hold the wheel and signal.

#### BLIND-SPOT COLLISION-AVOIDANCE ASSIST (BCA)



Identifies vehicles in blind spots, issuing visual and audible alerts, and activates differential braking if needed to prevent collisions.





## CUSTOMER SELECTION

## EXTERIOR COLOURS, WHEELS AND CALIPERS



#### SOLID COLOUR

#### PEARL COLOURS



ALTA WHITE

#### METALLIC COLOURS



MAUNA RED



MAKALU GRAY



UYUNI WHITE

STORR GREEN



SAVILE SILVER

HANUMA MINT

#### MATTE COLOURS



MATTERHORN WHITE



MAKALU GRAY



STORR GREEN





CAPRI BLUE

VIK BLACK

#### 5 CALIPER COLOURS (VARIES ACCORDING TO PACKAGE)



#### **3 WHEEL DESIGNS**





19" ALLOY WHEEL GV60 Premium

20" ALLOY WHEEL

GV60 Sport



21" ALLOY WHEEL GV60 Sport Plus

## INTERIOR - PREMIUM AND SPORT STANDARD

#### SEAT MATERIAL: LEATHERETTE

#### **INTERIOR GARNISH**





SEAT DESIGN

#### **INTERIOR COLOUR**



**OBSIDIAN BLACK** 



DARK GRAY/ GLACIER WHITE \*

\*Only for Premium and Sport trim

## INTERIOR - PREMIUM AND SPORT OPTIONAL

#### SEAT MATERIAL: NAPPA LEATHER

#### INTERIOR GARNISH





ALUMINIUM A (DIGITAL DOTS)





#### ALUMINIUM D (ARROWS)

SEAT DESIGN

#### INTERIOR COLOUR



**OBSIDIAN BLACK** 



DARK GRAY/ GLACIER WHITE



MONSTERA GREEN/ CAMEL BEIGE




MONSTERA GREEN/ GLACIER WHITE

## INTERIOR - SPORT PLUS STANDARD

#### SEAT MATERIAL: NAPPA LEATHER

#### **INTERIOR GARNISH**





ALUMINIUM A (DIGITAL DOTS)





#### ALUMINIUM D (ARROWS)

SEAT DESIGN

#### **INTERIOR COLOUR**



**OBSIDIAN BLACK** 



DARK GRAY/ GLACIER WHITE




MONSTERA GREEN/ GLACIER WHITE

## INTERIOR - SPORT PLUS OPTIONAL

#### SEAT MATERIAL: NAPPA LEATHER

#### **INTERIOR GARNISH**





ALUMINIUM D (ARROWS)

SEAT DESIGN

#### INTERIOR COLOUR



NEW NAVY

## EXTERIOR DIMENSIONS



change at any time.

### GV60 DIMENSIONS

1,890

















## GENESIS 5-YEAR CARE PLAN

### GENESIS 5-YEAR CARE PLAN PEACE OF MIND AS STANDARD

#### TRANSFORMING CAR OWNERSHIP: THE 5-YEAR CARE PLAN



The Genesis 5-Year Care Plan<sup>1</sup> is designed to make your driving experience hassle-free with the seamless delivery of service. Including five years of warranty<sup>2</sup> and roadside assistance<sup>3</sup>.

WE COME TO YOU: OUR SERVICE PROMISE



Included in your Genesis Care Plan, we offer scheduled servicing for 5 years or 75,000 kilometres.

#### ALWAYS ON: GENESIS CONNECTED SERVICES AND OTA UPDATES



The Genesis Connected Services app connects your smartphone with the car. To keep you on the right track, your Care Plan also includes updates to your in-car navigational maps.

<sup>1</sup> 5-Year Care Plan T&Cs apply – for more information visit: https://www.genesis.com/uk/documents/legal/terms-conditions\_genesis\_care\_plan\_uk\_en.pdf
 <sup>2</sup> Genesis Warranty T&Cs apply – for more information visit: https://www.genesis.com/uk/documents/legal/terms-conditions\_warranty\_genesis\_uk\_en.pdf
 <sup>3</sup> Genesis Roadside Assistance T&Cs apply – for more information visit: https://www.genesis.com/uk/documents/legal/terms-conditions\_roadside-assistance\_genesis\_uk\_en.pdf



# PRICELIST AND TECHNICAL DATA

### PRICES IN GBP (INCLUDING 20% VAT)

#### 5 YEAR CARE PLAN INCL.

POWERTRAIN	MOTOR	POWER KW (PS)	DRIVE	GV60 <sup>1</sup> PREMIUM
ELECTRIC	SINGLE	168 (229)	RWD	54,105 <sup>2</sup> £
Digital Key 2.0 + Face connect	Air Purification System	Battery conditioning	Navigation-based Smart	Drift Mode
Heated Steering Wheel	• Fast charging 10%-80%	<ul> <li>Fingerprint authentication</li> </ul>	Cruise Control	<ul> <li>Eco-Friendly Fabric &amp;</li> </ul>
18 ways to adjust driver's seat	in 18 minutes <sup>3</sup>	Over-The-Air Software Update	Forward Collision-Avoidance	Artificial Leather
Ergo Motion Seats (Driver)	• i-Pedal & smart regenerative	• ccIC Display 12.3" Infotainment +	Assist	• 19" Alloy Wheels
Ambient Light	braking 2.0	12.3 TFT	Blind-Spot Collision-Avoidance	
			Assist	

<sup>1</sup> Genesis GV60 Premium 168 kW (229 PS) - electric energy consumption (combined): 17.0 kWh/100 km; CO<sub>2</sub> - emissions (combined): 0 g/km; electric range based on a full charge (combined): 321 miles (according to WLTP)\*. The GV60 Premium is a battery electric vehicle requiring mains electricity for charging. Figures are intended for comparison purposes. Only compare fuel consumption, CO<sub>2</sub>- and electric range figures with other cars tested to the same technical procedures. These figures may not reflect real life driving results, which will depend upon a number of factors including the starting charge of the battery, accessories fitted (post-registration), variations in weather, driving styles and vehicle load. \* The consumption and emission values are based on the Worldwide Harmonised Light Vehicles Test Procedure (WLTP). Further information on the WLTP measurement procedure can be found at https://www.genesis.com/uk/en/wltp.html. <sup>2</sup> On The Road price includes vehicle, number plates, delivery, first registration fee, 5-Year Care Plan and VAT. Petrol and Diesel: On The Road price includes vehicle, number plates, delivery, first registration fee, first year VED (Vehicle Excise Duty), 5-Year Care Plan and VAT. For vehicles with a retail price over £40,000 (including paint, options, delivery and packs) when new, pay an additional £335 per year on top of the standard rate of VED, for five years from the start of the second year VED. All prices are subject to change.

<sup>3</sup> 18 minute charge is based on 800 V from ultra-rapid chargers (350 kW). Actual charging time will vary and is dependent on a number of factors including battery temperature, condition and age, ambient temperature and the power provided by the charger. Charge time increases in cold weather and if battery temperature activates safeguarding technology. Ultra-fast chargers are currently available on selected motorways/major arterial routes in the United Kingdom. They are not yet available in Northern Ireland.

The technical features and trims of the described or depicted vehicles throughout our brochure are examples only. They may not be standard or available for all engines styles, may vary in specific countries and are subject to change at any time.

### PRICES IN GBP (INCLUDING 20% VAT)

POWERTRAIN	MOTOR	POWER KW (PS)	DRIVE	GV60 SPORT <sup>1</sup>	GV60 SPORT PLUS <sup>2</sup>
ELECTRIC	DUAL	234 (318)	AWD	58,565 <sup>3</sup> £	-
ELECTRIC	DUAL	360 (490)	AWD	-	67,705 <sup>3</sup> £
EQUIPMENT HIGHLIGH	TS				
ADDITIONAL SPORT	ADDI	TIONAL SPORT PLUS			
• 20" Alloy Wheels	• 21"	Alloy Wheels			
	• Nap	opa Leather Seats Pack			
	• Boo	ost Mode <sup>4</sup>			
	• Elec	ctronic Limited Slip Differential			
	(EC	S)			

<sup>1</sup> Genesis GV60 Sport 160 kW RR + 74 kW FF (318 PS) - electric energy consumption (combined): 18.8 kWh/100 km; CO<sub>2</sub>- emissions (combined): 0 g/km; electric range based on a full charge (combined): 292 miles (according to WLTP)\*. <sup>2</sup> Genesis GV60 Sport Plus 180 kW RR + 180 kW FF (490 PS) - electric energy consumption (combined): 19.1 kWh/100 km; CO<sub>2</sub>- emissions (combined): 0 g/km; electric range based on a full charge (combined): 289 miles (according to WLTP)\*. The GV60 Sport and Sport Plus are battery electric vehicle requiring mains electricity for charging. Figures are intended for comparison purposes. Only compare fuel consumption, CO<sub>2</sub>- and electric range figures with other cars tested to the same technical procedures. These figures may not reflect real life driving results, which will depend upon a number of factors including the starting charge of the battery, accessories fitted (post-registration), variations in weather, driving styles and vehicle load.

\* The consumption and emission values are based on the Worldwide Harmonised Light Vehicles Test Procedure (WLTP). Further information on the WLTP measurement procedure can be found at https://www.genesis.com/uk/en/wltp.html. <sup>3</sup> On The Road price includes vehicle, number plates, delivery, first registration fee, first year VED (Vehicle Excise Duty), 5-Year Care Plan and VAT. For vehicles with a retail price over £40,000 (including paint, options, delivery and packs) when new, pay an additional £335 per year on top of the standard rate of VED, for five years from the start of the second year VED. All prices are subject to change. <sup>4</sup> Boost mode only available on Sport Plus. Boost mode adds a 10-second power boost thanks to the additional 20 kW per each motor.

## EXTERIOR AND CALIPER COLOURS, WHEELS AND TYRES



### EXTERIOR COLOURS

ТҮРЕ	PRICE	NAME	CODE	COLOUR	GV60 PREMIUM	GV60 SPORT	GV60 SPORT PLUS
SOLID	- £	Alta White	WHT		•	•	•
	Hanauma Mint	ЕМТ		o	o	o	
		Vik Black	PH3		o	o	o
		Saville Silver	SSS		o	o	o
METALLIC	740 £	Makalu Gray	NCM		o	o	o
		Mauna Red	RJK		o	o	o
		Storr Green	KGN		٥	o	o

### EXTERIOR COLOURS

TYPE	PRICE	NAME	CODE	COLOUR	GV60 PREMIUM	GV60 SPORT	GV60 SPORT PLUS
	Capri Blue	NRB		o	0	O	
PEARL	740 £	Uyuni White	UYH		o	o	o
		Matterhorn White	FT7		o	o	o
MATTE	1,100 £	Makalu Gray	MPE		o	o	0
		Storr Green	MKG		o	o	o

## WHEELS AND TYRES

SIZE	DESIGN	COLOUR	CODE	TYRE/RIM	TYRE BRAND/TYPE	GV60 PREMIUM	GV60 SPORT	GV60 SPORT PLUS
19"	EV aerodynamic performance type	Silver	EWAAYA	235/55R19 105 W (FW & RW) 8.0J x 19 TYPE A (FW & RW)		•	-	-
20"	3D Layered multi-spoke	Silver	EWAAUN	255/45R20 105 W (FW & RW) 8.5J x 20 TYPE A (FW & RW)		-	•	-
21"	Technical deconstruction 5-spoke	Silver	EWAAUP	255/40R21 102 Y XL (FW & RW) 8.5J x 21 TYPE A (FW & RW)		-	-	٠

### CALIPER COLOURS

DESCRIPTION	PRICE	GV60 PREMIUM	GV60 SPORT	GV60 SPORT PLUS
NO COLOR	-	•	•	-
WHITE	280 £	o	o	-
COPPER	280 £	o	o	-
BLACK	-	-	-	•
LIME	280 £	-	-	o

# INTERIOR COLOURS, SEAT MATERIALS AND GARNISHES



### INTERIOR COLOUR

DESCRIPTION	GV60 PREMIUM	GV60 SPORT	GV60 SPORT PLUS
OBSIDIAN BLACK LEATHERETTE [SAAA11]	•	•	-
DARK GRAY/ GLACIER WHITE LEATHERETTE [SAAA11]	•	•	-
OBSIDIAN BLACK NAPPA LEATHER + QUILTING + PIPING [SAAA24]	o	٥	٠
DARK GRAY/ GLACIER WHITE NAPPA LEATHER + QUILTING + PIPING [SAAA24]	o	٥	٠
MONSTERA GREEN/ GLACIER WHITE NAPPA LEATHER + QUILTING + PIPING [SAAA24]	o	o	•
MONSTERA GREEN/ CAMEL BEIGE NAPPA LEATHER + QUILTING + PIPING [SAAA24]	o	o	-
NEW NAVY NAPPA LEATHER + QUILTING + PIPING [SAAA24]	-	-	o

### INTERIOR GARNISH

• = Standard • = Optional - = Not available

MATERIAL	STRUCTURE	GV60 PREMIUM	GV60 SPORT	GV60 SPORT PLUS
ALUMINUM A DIGITAL DOTS [TTAA18]		•	•	•
ALUMINUM F HEXAGONAL [TTAA18]		o (with Nappa leather)	o (with Nappa leather)	•
ALUMINUM D ARROWS [TTAA18]		o (with Nappa leather)	o (with Nappa leather)	•

Some illustrations show optional equipment

## OPTIONAL EQUIPMENT AND PACKAGES



### SINGLE OPTIONS

FEATURES DESCRIPTION	PRICE	GV60 PREMIUM	GV60 SPORT	GV60 SPORT PLUS
ELECTROCROMATIC OUTSIDE REAR VIEW MIRROR	80 £	0	0	0
PREVIEW ECS (ELECTRONIC CONTROL SUSPENSION)	650 £	-	0	•
DIGITAL SIDE MIRRORS (INCLUDES 2X OLED 7 INCH SCREENS)	1240 £	0	0	0

### OPTIONAL PACKS

FEATURES DESCRIPTION	PRICE	GV60 PREMIUM	GV60 SPORT	GV60 SPORT PLUS
INNOVATION PACK REVERSE PCA (PARKING COLLISION-AVOIDANCE ASSIST) DUAL FRONT LED HEADLAMPS (LOW & HIGH PROJECTION) w/ ADAPTIVE DRIVING BEAM FCA-JX (FORWARD COLLISION AVOIDANCE ASSIST - JUNCTION TURNING & CROSSING) RSPA (REMOTE SMART PARKING ASSIST) SVM (SURROUND VIEW MONITOR CAMERAS) AUGMENTED REALITY NAVIGATION BVM (BLIND-SPOT VIEW MONITOR) HDA (HIGHWAY DRIVING ASSIST) II HEAD-UP DISPLAY	2,810 £	o	o	o
NAPPA LEATHER SEATS PACK NAPPA LEATHER SEAT COVER SUEDE HEADLINING SUEDE A/B/C PILLARS SUEDE SUNVISOR (DRIVER & PASSENGER) ALUMINIUM INTERIOR GARNISH (DIGITAL DOTS) LEATHERETTE DASHBOARD SUEDE DOOR CENTER TRIM	2,310 £	o	o	•
PERFORMANCE NAPPA LEATHER SEATS PACK SPORT APPEARANCE (PERFORMANCE SEAT DESIGN) NAPPA LEATHER SEAT COVER SUEDE HEADLINING SUEDE A/B/C PILLARS SUEDE SUNVISOR (DRIVER & PASSENGER) ALUMINIUM INTERIOR GARNISH (DIGITAL DOTS) LEATHERETTE DASHBOARD SUEDE DOOR CENTER TRIM	250 £	-	-	O

### OPTIONAL PACKS

FEATURES DESCRIPTION	PRICE	GV60 PREMIUM	GV60 SPORT	GV60 SPORT PLUS
BANG & OLUFSEN AUDIO SYSTEM ACTIVE ROAD NOISE CANCELING BANG & OLUFSEN AUDIO SYSTEM SPEAKERS REAR QUARTER FRONT & REAR TWEETER + EXTERNAL AMPLIFICATOR + CENTER SPEAKER + SURROUND SOUND	990 £	o	o	o
SUNROOF PERSONAL LAMP (LED) VISION ROOF- FIXED ROOF RAILS	1,120 £	o	o	o
VEHICLE-TO-LOAD PACK VEHICLE TO LOAD (7 PIN- E&F/J/J TYPE PLUG) (OUTSIDE ADAPTER) VEHICLE TO LOAD (7 PIN G TYPE PLUG) (OUTSIDE ADAPTER) VEHICLE TO LOAD (INSIDE PLUG)	880 £	o	o	o



• = Standard • = Optional - = Not available **P** = Optional pack

EXTERIOR	GV60 PREMIUM	GV60 SPORT	GV60 SPORT PLUS
DUAL FRONT LED HEADLAMPS (LOW & HIGH PROJECTION)	•	•	•
LED DAYTIME RUNNING LIGHT (DRL)	•	•	•
LED REAR STOP LAMPS	•	•	•
LED REAR FOG LAMPS	•	•	•
LED REAR COMBINATION LAMPS	•	•	•
LIGHTING BACKUP GUIDELINES	•	•	•
REAR SPOILER WITH HMSL (HIGH MOUNTED STOP LAMP)	•	•	•
AUTO HIGH BEAM + DUSK SENSOR	•	•	•
OUTSIDE REAR MIRRORS ELECTRICAL ADJUSTMENT + HEATED	•	•	•
OUTSIDE REAR MIRRORS ELECTRICAL FOLDING	•	•	•
PUDDLE LAMP WITH LOGO	•	•	•
GLOSSY BLACK PAINT (C-TYPE)	•	•	•
FLUSH DOOR HANDLES (AUTOMATIC)	•	•	•
FRONT SIDE LAMINATED GLASS	•	•	•
LAMINATED REAR GLASS	•	•	•
WINDSHIELD ACOUSTIC FILM	•	•	•
OUTSIDE DOOR HANDLES BODY COLOR	•	•	•

#### • = Standard • = Optional - = Not available **P** = Optional pack

WHEELS	GV60	GV60	GV60
	PREMIUM	SPORT	SPORT PLUS
FRONT BRAKE VENTILATED DISC 19 INCH	•	•	•
REAR BRAKE VENTILATED DISC 19 INCH	•	•	•
BLACK CALIPER COLOR	-	-	•
UNPAINTED SILVER CALIPER COLOR	•	•	-
ALLOY WHEELS 19 INCH	•	-	-
ALLOY WHEELS 20 INCH	-	•	-
ALLOY WHEELS 21 INCH	-	-	•
MICHELIN TIRE	•	•	•
SUMMER TIRE (PILOT SPORT 4)	•	•	•
FRONT HIGH PERFORMANCE DAMPER	•	•	•
REAR HIGH PERFORMANCE DAMPER	•	•	•
PREVIEW ECS (ELECTRONIC CONTROL SUSPENSION)	-	0	•
ELECTRONIC LIMITED SLIP DIFFERENTIAL	-	-	•
TEMPORARY MOBILITY KIT (TMK)	•	•	•
TIRE PRESSURE MONITORING SYSTEM	•	•	•

• = Standard • = Optional - = Not available **P** = Optional pack

INTERIOR	GV60 PREMIUM	GV60 SPORT	GV60 SPORT PLUS
DRINK HOLDER AT CENTER ARMREST	•	•	•
INSERT FILM INTERIOR GARNISH (BRONZE)	•	•	-
ALUMINIUM INTERIOR GARNISH	Р	Р	•
LEATHER STEERING WHEEL	•	•	•
HEATED STEERING WHEEL	•	•	•
STANDARD HEADLINING	•	•	-
SUEDE HEADLINING	Р	Р	•
STANDARD A/B/C PILLARS	•	•	-
SUEDE A/B/C PILLARS	Р	Р	•
STANDARD SUNVISOR (DRIVER & PASSENGER)	•	•	-
SUEDE SUNVISOR (DRIVER & PASSENGER)	Р	Р	•
FABRIC DOOR CENTER TRIM	•	•	-
LEATHERETTE DOOR CENTER TRIM	•	•	-
SUEDE DOOR CENTER TRIM	Р	Р	•
STANDARD PEDALS	•	•	-
METAL PEDALS	-	-	•
CRYSTAL SPHERE	•	•	•
ELECTROCROMATIC INSIDE REAR VIEW MIRROR	•	•	•
REAR LUGGAGE COVER	•	•	•

• = Standard • = Optional - = Not available **P** = Optional pack

SEATS	GV60	GV60	GV60
	PREMIUM	SPORT	SPORT PLUS
STANDARD DASHBOARD	•	•	-
LEATHERETTE DASHBOARD	Р	Р	•
LEATHERETTE SEAT COVER	•	•	-
NAPPA LEATHER SEAT COVER	Р	Р	•
HEADREST UP/DOWN & SLIDING	•	•	•
MEMORY FUNCTION (DRIVER) + ELECTRIC ADJUSTMENT (DRIVER & PASSENGER)	•	•	•
ERGO MOTION SEATS (DRIVER)	•	•	•
ELECTRIC HEIGHT ADJUSTER (DRIVER)	•	•	•
ELECTRIC HEIGHT ADJUSTER (PASSENGER)	•	•	•
ELECTRIC CUSHION TILT-UP (DRIVER)	•	•	•
SIDE BOLSTER & CUSHION & BACK CUSHION ADJUSTER (DRIVER)	•	•	•
ELECTRIC LUMBAR SUPPORT (PASSENGER)	•	•	•
ELECTRIC CUSHION EXTENSION (DRIVER)	•	•	•
PREMIUM RELAXATION SEAT (PASSENGER)	•	•	•
PREMIUM RELAXATION SEAT (DRIVER)	•	•	•
ELECTRIC TILT & TELESCOPIC STEERING WHEEL WITH MEMORY FUNCTION	•	•	•
HEATED SEATS (FRONT & REAR)	•	•	•
VENTILATED SEATS (FRONT)	•	•	•
50:40 SPLIT BACK FOLDING FOR REAR SEATS	•	•	•

• = Standard • = Optional - = Not available **P** = Optional pack

SAFETY	GV60 PREMIUM	GV60 SPORT	GV60 SPORT PLUS
DRIVER & PASSENGER AIRBAG	•	٠	٠
FRONT THORAX & PELVIS, REAR THORAX & CURTAIN AIRBAG	•	•	•
DRIVER'S KNEE AIRBAG	٠	•	•
CENTER SIDE (FRONT) AIRBAG	•	•	•
ISOFIX CHILD ANCHOR: UPPER & LOWER (REAR)	•	•	•
POWER CHILD DOOR LOCK (AUTO)	٠	•	•
RAIN SENSOR	٠	•	•
ECALL FOR EUROPE	•	٠	•
ADVANCED SAFETY	GV60 PREMIUM	GV60 SPORT	GV60 SPORT PLUS
ADVANCED SAFETT	PREMIUM	SPORT	SPORT PLUS
ABS+ ESC+ HAC+ TSA	•	•	•
MULTI-COLLISION BRAKE (MCB)	•	•	•
SMART CRUISE CONTROL (SCC) WITH STOP & START	•	•	•
REAR BLIND-SPOT COLLISION-AVOIDANCE ASSIST (BCA)	•	•	•
LANE KEEPING ASSIST (LKA)	•	•	•
FORWARD COLLISION-AVOIDANCE ASSIST - CAR/ PEDESTRIAN/BICYCLE (FCA)	•	•	•
FORWARD COLLISION AVOIDANCE ASSIST - JUNCTION TURNING (FCA-J)	•	•	•
INTELLIGENT SPEED LIMIT ASSIST (ISLA)	•	•	•
MANUAL SPEED LIMIT ASSIST (MSLA)	•	•	•
LANE FOLLOWING ASSIST (LFA)	•	•	•
HIGHWAY DRIVING ASSIST (HDA)	•	•	•

• = Standard • = Optional - = Not available **P** = Optional pack

INFOTAINMENT	GV60 PREMIUM	GV60 SPORT	GV60 SPORT PLUS
12.3" GENESIS CCIC INFOTAINMENT SYSTEM WITH NAVIGATION	٠	•	•
SPEAKERS FRONT DOOR	•	•	•
SPEAKERS REAR DOOR LOW	•	•	•
TWEETER + EXTERNAL AMPLIFIER + CENTER SPEAKER	•	•	•
INTEGRATED DISPLAY 12.3" TFT LCD (CLU) + 12.3" TFT LCD	•	•	•
DIGITAL KEY 2.0	•	•	•
FACE RECOGNITION	•	•	•
FINGER PRINT READER AUTHENTICATION	•	•	•
FRONT & REAR PARKING SENSORS	•	•	•
REAR VIEW CAMERA (RVM) W/ DYNAMIC GUIDELINES ON SCREEN	•	•	•
STEERING WHEEL AUDIO REMOTE CONTROL	٠	•	•

• = Standard • = Optional - = Not available **P** = Optional pack

CONVENIENCE	GV60 PREMIUM	GV60 SPORT	GV60 SPORT PLUS
BATTERY HEATING SYSTEM	•	٠	٠
BATTERY HIGH-VOLTAGE EXTEND	•	•	•
BATTERY SAVER	•	•	•
EPB (ELECTRIC PARKING BRAKE) WITH AUTOHOLD	٠	•	•
REAR SIDE & BACKLITE PRIVACY GLASS	•	•	•
AMBIENT LIGHTING	•	•	•
AMBIENT LIGHTING IN FOOT AREA	•	•	•
PREMIUM AIR FILTER	•	•	•
PM SENSOR / AIR PURIFICATION	•	•	•
SMART KEY & BUTTON START	•	•	•
IMMOBILIZER	•	•	•
CENTRAL DOOR LOCK ; FR & RR DR LOCK/UNLOCK	•	•	•
DRIVE MODE SELECT	•	•	•
DRIVE MODE INTEGRATED CONTROL	•	•	•
PADDLE SHIFTER (LEVER TYPE)	•	•	•
POWER OUTLET FOR REAR (LOWER CENTER CONSOLE)	•	•	•
FRONT AIR CONDITION W/ DUAL ZONE ADJUSTMENT	•	•	•
2ND ROW HEATING FLOOR OUTPUT	•	•	•
AUTO WINDOW DEFOGGER	•	•	•
2x USB REAR	•	•	•
MANUAL REAR SIDE CURTAIN	٠	•	•
POWER OUTLET FOR TRUNK (RH)	•	•	•
JSB CHARGER CONSOLE FRONT (2 PORT)	•	•	•

• = Standard • = Optional - = Not available **P** = Optional pack

CONVENIENCE	GV60	GV60	GV60
	PREMIUM	SPORT	SPORT PLUS
WIRELESS PHONE CHARGER	•	•	•
REAR SEAT ALERT (W/ SENSOR)	•	•	•
REAR SEAT ALERT (W/O SENSOR)	•	•	•
ELECTRIC REAR TAILGATE OPENING & HEIGHT ADJUSTABLE	•	•	•
TRAILER PACKAGE ; WIRING ONLY	•	٠	•
BEV SPECIFIC	GV60 PREMIUM	GV60 SPORT	GV60 SPORT PLUS
POSITIVE TEMPERATURE COEFFICIENT (PTC) HEATER	•	٠	٠
HEAT PUMP	•	•	•
400 V / 800 V CHARGING TECHNOLOGY	•	•	•
IPEDAL	•	•	•
SMART REGENERATIVE BRAKING	•	•	•
BOOST MODE	-	-	•
DRIFT MODE	•	•	•
VIRTUAL GEARSHIFT	-	-	٠
DOMESTIC CABLE (AC) ICCB (In cable control box) TYPE 2 MODE 2	•	•	•
PUBLIC CHARGING CABLE (AC) TYPE 2 MODE 3	•	•	•



POWERTRAIN	UNIT	GV60 PREMIUM	GV60 SPORT	GV60 SPORT PLUS
ТҮРЕ		BATTERY ELECTRIC VEHICLE (BEV)		SFORT FLOS
DRIVETRAIN		RWD	AV	VD
TYPE OF GEARBOX		SINGLE SPEED AUTOMATIC TRANSMISSION		
GEAR RATIO			2,263	
TOTAL SYSTEM POWER	KW / PS	168 / 229	234 / 318	360 / 490
FRONT ELECTRIC MOTOR	KW / PS	N/A	74 / 100	180 / 245
REAR ELECTRIC MOTOR	KW / PS	168 / 229	160 / 218	180 / 245
TOTAL MAX. TORQUE	NM	350	605	700
MAX RECUP. W/ SMART REGENERATIVE BRAKING	KW		160	
OPERATING VOLTAGE	V		690	
MAX. RPM	1/MIN		19,000	

BATTERY	UNIT	GV60	GV60	GV60
		PREMIUM	SPORT	SPORT PLUS
ТҮРЕ			LITHIUM-ION	
GROSS BATTERY CAPACITY	KWH		77.4	
MAX. CHARGING CAPABILITY AC	KW		11	
MAX. CHARGING CAPABILITY DC	KW	240		
CHARGING TIME	UNIT	GV60	GV60	GV60
	UNIT	PREMIUM	SPORT	SPORT PLUS
DC FAST CHARGING (10% > 80%)	350 KW / 800 V		18 MINUTES <sup>1</sup>	
DC FAST CHARGING (10% > 80%)	50 KW / 400 V		77.4	
AC WALL BOX CHARGING (10% > 100%)	11 KW / 16 A (3 PHASE)		7H 20M	
AC DOMESTIC SOCKET CHARGING (10% > 100%)	2.7 KW / 12 A (1 PHASE)		34H 20M	

<sup>1</sup>18 minute charge is based on 800 V from ultra-rapid chargers (350 kW). Actual charging time will vary and is dependent on a number of factors including battery temperature, condition and age, ambient temperature and the power provided by the

charger. Charge time increases in cold weather and if battery temperature activates safeguarding technology.

DOMESTIC CABLE (AC) ICCB (IN CABLE CONTROL BOX)	UNIT	GV60 PREMIUM	GV60 SPORT	GV60 SPORT PLUS
LENGTH	М		5	
MAX. VOLTAGE	V		230	
MAX. AMPERAGE	А		12	
ТҮРЕ	-		TYPE 2 <-> TYPE E (DE)	
PUBLIC CHARGING CABLE (AC) TYPE 2 MODE 3	UNIT	GV60 PREMIUM	GV60 SPORT	GV60 SPORT PLUS
LENGTH	Μ	FREIVITOIVI	5	SPORTFLUS
MAX. VOLTAGE	V		480	
MAX. AMPERAGE	А		32	
ТҮРЕ	_		TYPE 2 <-> TYPE 2	

BODY	UNIT	GV60 PREMIUM	GV60   SPORT	GV60 SPORT PLUS
NUMBER OF DOORS/SEATS			4 / 5	
LENGTH	MM		4515	
HEIGHT W/O ROOF BARS / WITH ROOF BARS	MM		1580 / 1590	
HEIGHT AT SHARK ANTENNA	MM		1595	
HEIGHT WITH TAILGATE OPEN	MM		1860	
WIDTH MIRROR FOLDED / MIRROR DEPLOYED	MM		1987 / 2150	
WIDTH WITHOUT MIRRORS	MM		1890	
WHEELBASE	MM	2900		
MINIMUM GROUND CLEARANCE	MM		160	
MINIMUM TURNING CIRCLE	Μ		11.94	
MASS IN RUNNING ORDER	KG	2050	2170	2220
MAX. LOADING MASS	KG	2475	2595	2640
PAYLOAD	KG		425	420
ROOF LOAD	KG		100	
TRUNK VOLUME BEHIND FRONT SEATS	L		1460	
TRUNK VOLUME BEHIND REAR SEATS BELOW REAR WINDOW	L		432	
TRUNK VOLUME FRONT ("FRUNK")	L	53	20	)
COEFFICIENT OF DRAG	CD		0.29	
MAX. TOWING CAPACITY (BRAKED/UNBRAKED)	KG	1600 / 750		
TOWING HOOK VERTICAL LOAD	KG		100	

V2I	UNIT	GV60 PREMIUM	GV60 SPORT	GV60 SPORT PLUS
MAX POWER	KW		3.68	
CONSUMPTION & RANGE	UNIT	GV60 PREMIUM	GV60 SPORT	GV60 SPORT PLUS
ELECTRIC CONSUMPTION COMBINED (WLTP)	KWH/100 KM	17.0	18.8	19.1
ELECTRIC CONSUMPTION CITY (WLTP)	50 KW / 400 V	12.8	13.8	14.3
RANGE COMBINED (WLTP)	KM	517	470	466
RANGE CITY (WLTP)	КМ	691	636	621
NOISE REGULATION	UNIT	GV60 PREMIUM	GV60 SPORT	GV60 SPORT PLUS
NOISE MOVING	DB (A)		66	

The consumption and emission values are based on the Worldwide Harmonised Light Vehicles Test Procedure (WLTP). Further information on the WLTP measurement procedure can be found at https://www.genesis.com/uk/en/wltp.html.

The GV60 is a battery electric vehicle requiring mains electricity for charging. Figures are intended for comparison purposes. Only compare fuel consumption, CO2- and electric range figures with other cars tested to the same technical procedures.

These figures may not reflect real life driving results, which will depend upon a number of factors including the starting charge of the battery, accessories fitted (post-registration), variations in weather, driving styles and vehicle load.

		GV60	GV60	GV60
DRIVING DYNAMICS AND SAFETY		PREMIUM	SPORT	SPORT PLUS
SUSPENSION TYPE, FRONT			MCPHERSON TWIN ARM	
SUSPENSION TYPE, REAR			5-LINK MULTI-LINK	
BRAKE TYPE, FRONT			VENTILATED / Ф360X34T	
BRAKE TYPE, REAR			VENTILATED / Ф360X20T	
EURO NCAP			5 STARS <sup>1</sup>	
PERFORMANCE	UNIT	GV60	GV60	GV60
		PREMIUM	SPORT	SPORT PLUS
ACCELERATION 0-100 KM/H	SEC	7.8	5.5	4
ACCELERATION 80-120 KM/H	SEC	5.1	3.7	2.5
TOP SPEED	KM/H (MPH)	185 (115)	200 (124)	235 (146)
BRAKING 100 - 0 KM/H	М		41	

<sup>1</sup> Genesis GV60 awarded five-star Euro Ncap safety rating - https://www.euroncap.com/en/results/genesis/gv60/46605

The technical features and trims of the described or depicted vehicles throughout the brochure and our website are examples only. They may not be standard or available for all engines styles, may vary in specific countries and are subject to change

at any time.

#### THANK YOU FOR READING LEGAL NOTICE & DATA PROTECTION

### THE GENESIS GV60

#### Genesis.com

#### **Sales Consultation**

The descriptions and illustrations contained in this brochure, as well as information about the scope of delivery, equipment, colour, appearance, performance, dimensions, weight, fuel consumption and operating costs of the vehicles, are correct at the time of publication. All prices quoted are recommended retail prices ex works. Illustrations contain special equipment and sometimes show features that are not available on the European market.

Status: June 2024 | Changes and errors excepted.

