

BUILDING FACTS

- 100,146 RSF, 3 Stories
- Building Expandable to 119,310 gsf
- 3rd Floor 28,350 gsf
- 4th Floor 14,439 gsf (expansion space)
- Built in 1924; Renovated 1998 & 2016
- Parking Ratio of 4.0:1,000
- 29 Surface Visitor Spaces
- 371 sf Penthouse
- Loading Dock

BUILDING AMENITIES

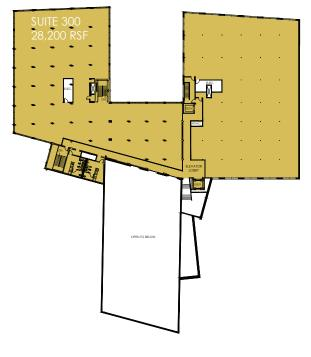
- Full renovated interiors
- Energy management system
- Multiple HVAC zones
- McKinney Avenue Trolley Stop in front of building
- Card key access system
- Exposed ceilings
- High design space exposed ceilings and spiral ducts

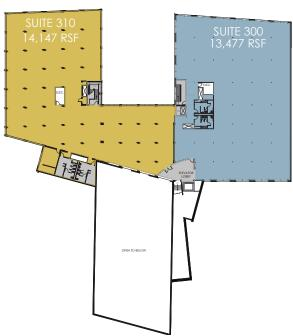


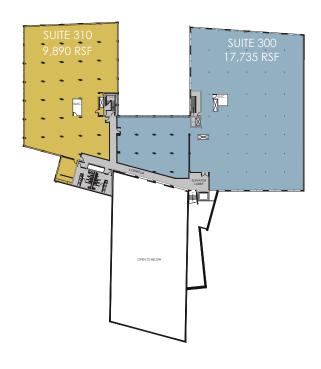


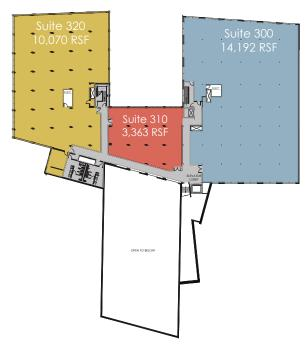


Configuration options









For more information, contact:

TREVOR FRANKE

+1 214 220 0600 trevor.franke@am.jll com **GINI ROUNSAVILLE**

+1 214 220 0600 gini.rounsaville@am.jll com



