



Property « HIGHLIGHTS

Size: Approximately 2,500 RSF

Rent: Negotiable

Availability: Immediate

- Highly visible end cap space
- · Bright unit with tremendous window frontage
- Perfect space for a variety of different uses; financial institutions, medical, dental, and food uses without a hood
- 15 dedicated parking spaces
- Average household income \$128,927

Nearby Tenants: Lodge Bread, A-Frame, Hatchet Hall, Culver Public Market (coming soon), Uzumaki, Copenhagen Pastry, Firestone Walker Brewery, Ginger's Divine Ice Cream, The Corner Door, and Rockenwagner, Equinox, Coffee Bean, Starbucks, AMC Marina Marketplace, Ralphs, Ritz Carlton, Gelson's, Waterside at Marina del Rey





>>> LESS THAN A MILE
FROM FAMOUS
ABBOT KINNEY BOULEVARD
& MARINA DEL REY



TENANTS











THE RITZ-CARLTON











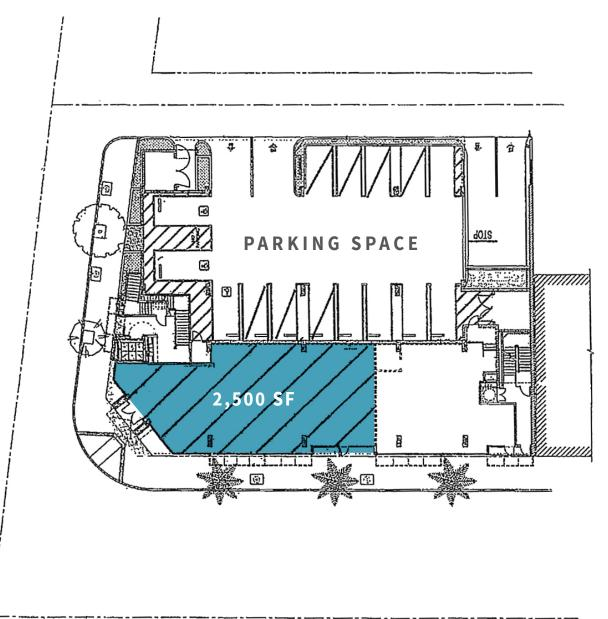












F L O O R

Plan



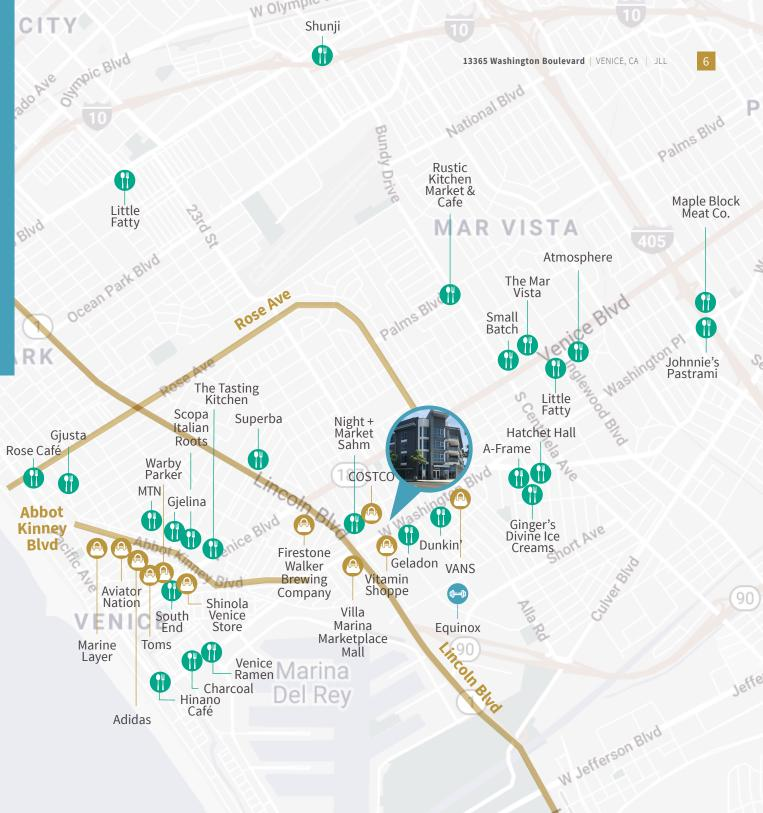


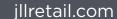


RESTAURANT / RETAIL

Map











For more information, please contact:

GREG BRIEST

Vice President Lic #01949565 Tel +1 310 595 3623 Greg.Briest@am.jll.com

DEVIN KLEIN

Retail Brokerage Advisor Lic #01471525 Tel +1 310 595 3641 Devin.Klein@am.jll.com

HOUMAN MAHBOUBI

Executive Vice President Lic #01450237 +1 310 595 3621 houman.mahboubi@am.jll.com

Although information has been obtained from sources deemed reliable, Owner, Jones Lang LaSalle, and/or their representatives, brokers or agents make no guarantees as to the accuracy of the information contained herein and offer the Property without express or implied warranties of any kind. The Property may be withdrawn without notice. If the recipient of this information has signed a confidentiality agreement regarding this matter, this information is subject to the terms of that agreement. ©2018. Jones Lang LaSalle. All rights reserved.