Home Comfort





Nothing says home comfort like Frigidaire. Nobody delivers better quality, better service or a broader variety of home comfort products.

With units ranging from 5,000 BTUH to 28,500 BTUH we provide quiet, efficient and reliable air conditioners for years of trouble-free service.

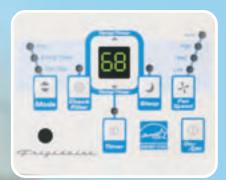
Most include a remote thermostat, clean air filtration and low voltage start-up to add to consumer comfort, convenience and safety.

And with our ENERGY STAR® qualification for efficiency, we can provide comfort and savings for any room in your home.

You expect all this from Frigidaire[®]...and we deliver.



Room Air Conditioner Features



Electronic Controls

Allow you to set the comfort level to your preference, while a convenient temperature readout displays the set temperature.



Antimicrobial Filter

Reduces bacteria, room odors and other airborne particles for a cool, comfortable environment.



Multi-Step Fan

Allows you to select from three convenient speeds to cool a room.



Sleep Mode

Increases room temperature by two degrees in the first thirty minutes and another two after an hour. Conveniently, the controls return the unit to the original preset temperature after seven hours.



Full Function Remote

Provides temperature and fan speed selection from a distance while the Remote Thermostat ensures precise temperature control at the location of the remote.



Leakage Current Detection and Interruption Device

Adds an extra measure of safety by monitoring the power cord for damage. If current flow in the cord is disrupted, power is terminated.

How to Choose a Room Air Conditioner

Compared to large capacity central units, room air conditioners have several advantages. The initial cost of a room air conditioning unit is significantly lower that the cost of central air. Because room air conditioners are designed for cooling small spaces, operating costs are reduced. And, room air conditioners can provide personalized temperature and humidity controls that central systems cannot.

Calculating Cooling Capacity

Cooling capacity is the critical factor in properly selecting a room air conditioner. Cooling capacity is measured in British Thermal Units (BTUs) and typical models will range in capacity from 5,000 BTUs to 28,500 BTUs.

Choosing an undersized unit will overwork the unit and it will not cool properly. Choosing an oversized unit will cost more to buy and operate and it will not dehumidify properly.

Your dealer can help you to calculate capacity. Be prepared to provide specific information on:

- Room dimensions
- A simple floor plan to show the location of doors and north-facing windows
- The number of people it will serve
- Sources of heat such as lamps, TV and appliances
- An explanation of what's above the intended room
- Your insulation provisions

Cooling Capacity by Room Size

Measure the length and width of the area to be cooled. Multiply the length by the width to determine square footage or square meters. Locate the room size in the chart below to select the appropriate BTUs. Then use the product information to select the unit for your room.

Roo	om Size	BTU
Sq. Ft.	Sq. m	
150	14	<i>Up to</i> 5,000
165	15	5,200
216	20	6,000
350	33	8,000
425	39	9,000
500	46	10,000
640	60	14,000
900	84	15,100
1,110	103	18,000
1,170	109	18,500
1,435	133	22,000
1,672	154	25,000
1,960	182	28,500

Note:

When cooling rooms with uninsulated ceilings, great rooms, or southern or western sun exposures – step up to the next BTU size or consult your sales professional.



Mini FAX054P7A

(Shown)

- 5,000 BTUH cooling capacity
- Rotary fan control on base model
- Electronic controls with remote available on select model
- · Cools 150 sq. ft. rooms
- 2-way air direction control
- Slide-out filter access
- 2 models available
- Pleated quick mount window kit included for clean installation
- See specifications chart for specific model features



Mini Compact FAA086P7A

(Shown)



- 5,200 to 8,000 BTUH cooling capacity
- Rotary fan 3-speed control on base models
- Units with full-function electronic controls available. Temperature sensing remote control with thermostat on select models
- Multi-Step fan speeds on electronic models
- Cools room sizes from 165 to 350 sq. ft.

- · 8-way air direction control
- Tilt-out filter access
- Clean air (ionizer) models available
- 6 models available
- ENERGY STAR® models available
- Pleated quick mount window kit included for clean installation
- See specifications chart for specific model features



Compact FAC126P1A

(Shown)



- 10,000 to 12,000 BTUH cooling capacity
- Rotary fan 3-speed control on base models
- Units with full-function electronic controls available. Temperature sensing remote control with thermostat on select models
- Multi-Step fan speeds on electronic models
- Cools room sizes from 500 to 640 sq. ft.

- 8-way air direction control
- Tilt-out filter access
- Clean air (ionizer) models available
- 6 models available
- ENERGY STAR® models available
- Pleated quick mount window kit included for clean installation
- See specifications chart for specific model features



Median FAM186R2A

(Shown)



- 15,100 to 18,500 BTUH cooling capacity
- 16,000 BTUH heating capacity available on select heat and cool model
- Rotary fan 3-speed control available on base model
- Units with full-function electronic controls available. Temperature sensing remote control with thermostat on select models
- Multi-Step fan speeds
- Cools room sizes from 900 to 1,170 sq. ft.

- Multi-directional air control
- Tilt-out filter access
- Clean air ionizer available
- 3 models available
- ENERGY STAR® models available
- Pleated quick mount window kit included for clean installation
- · Slide-out chassis
- See specifications chart for specific model features



Heavy-Duty FAS256R2A

(Shown)



- 22,000 to 28,500 BTUH cooling capacity
- 16,000 BTUH heating capacity available on select heat and cool model
- Rotary fan 3-speed control available on base model
- Units with full-function electronic controls available. Temperature sensing remote control with thermostat on select models
- Multi-Step fan speeds
- Cools room sizes from 1,435 to 1,960 sq. ft.

- · Multi-directional air control
- Tilt-out filter access
- · Clean air ionizer available
- 4 models available
- ENERGY STAR® models available
- Pleated quick mount window kit included for clean installation
- Slide-out chassis
- See specifications chart for specific model features



Through-The-Wall

FAH106S2T

(Shown)



- 8,000 to 14,000 BTUH cooling capacity
- 4,200 to 10,600 BTUH heating capacity available on select heat and cool models
- 3 fan speeds
- Units with full-function electronic controls available. Temperature sensing remote control with thermostat on select models
- Cools or heats room sizes from 350 to 640 sq. ft.
- 4-way air direction control
- Fits all existing wall sleeves.
 New wall sleeves available

- Optional window mounting kit available
- Available in 115 or 230/208V
- 14 models available
- ENERGY STAR® models available
- Universal trim kit covers space between the sleeve and unit
- See specifications chart for specific model features



Slider/Casement

FAK124R1V

(Shown)



- 8,000 to 12,000 BTUH cooling capacity
- · 3 fan speeds
- Units have full-function electronic controls with remote
- Cools room sizes from 350 to 640 sq. ft.
- 4-way air direction control
- Easy mount window kit
- Optional high window kit available

- 3 models available
- ENERGY STAR® model available
- See specifications chart for specific model features



Dehumidifier

FDF70S1 (Shown)



- 2 fan speeds on 50- and 70-pint models
- · Low temperature operation
- Units with full-function electronic controls available
- Washable filter removes both moisture and airborne particulates
- · Easily accessible collection container for complete portability. Level indicator signals when container is full
- Continuous operation is possible when located near a suitable drain
- Fully portable with casters
- Available in 115 voltage
- 3 models available
- ENERGY STAR® models available
- See specifications chart for specific model features







Accessories



Attractive Architectural Grille (EA109T) Heavy-duty, heavy-gauge, anodized aluminum rear grille kit has easy indoor installation and can be ordered for all through-the-wall models.



Through-The-Wall Builder Sleeve (EA108T) All-weather, galvanized steel with internal support for security. Includes a weather-tight seal, adjustable mounting brackets and aluminum rear grille.




Universal Large A/C Support Bracket (AC-160) Supports standard 12,000 BTU - 24,000 BTU A/C units weighing up to 160 lbs. Provides window unit security and has easy indoor installation.



Universal Small A/C Support Bracket (AC-080)
Supports standard 5,000 BTU - 10,000 BTU A/C units weighing up to 80 lbs.



(EA102T)
Adapts Frigidaire® Through-The-Wall models for 28" to 41" wide, 17-1/2" minimum high windows. Specially treated quick-mount side panels resist UV-ray deterioration. Includes rear grille.



Universal Antimicrobial Cut-To-Fit Filter (5304437663)
Washable, reusable filter resists bacteria, mold and fungus growth, removes common particulates and lasts six times longer than standard foam filters



A/C Weather Seal (5304426311)
Foam compresses to seal window unit or sash, reducing vibration, outside noises, dust, insects, cold drafts in winter and warm air during summer.

Frigidaire® Home Comfort Product Parts and Accessories

All Parts and Accessories can be ordered at the same time and through the same channels that the product is ordered or can be ordered by calling 1-866-233-8353, by visiting the website at http://frigidaire.stores.yahoo.net/homecomfort.html or via fax at 1-706-228-6733.

MINI AIR CONDITIONERS

Model	FAX052P7A	FAX054P7A
Series	Frigidaire	Frigidaire
Performance		
BTU (Cool)	5,000	5,000
Dehumidification (Pints/Hour)	0.8	0.8
Cool Area (Sq. Ft.)	150	150
EER	9.7	9.7
Electrical		
Volts	115	115
Amps (Cool)	5.2	5.2
Watts (Cool)	515	515
Length of Power Cord	6'	6'
Plug Type (NEMA)*	LCDI (A)	LCDI (A)
Features		(1/
Controls	Mechanical	Electronic
Fan Speeds (Cool/Fan/Heat)	2/2/-	3/3/-
Low Voltage Start-Up	•	•
Auto Cool Function		
Energy Save		
24 Hour On/Off Timer		
Remote Control		
Air CFM (High/Med/Low)	150-110	150-110
Air Direction Control	2-Way	2-Way
Fresh Air/Exhaust Vent/Closed	No/No/Yes	No/No/Yes
Filter Type	Antimicrobial	Antimicrobial
	Mesh	Mesh
Filter Access	Slide-Out	Slide-Out
Cabinet Louvers		
Window Mounting Kit	Pleated	Pleated
	Quick Mount	Quick Mount
Dimensions		
A-Cabinet Height	11-3/4"	11-3/4"
B-Cabinet Width	15-1/2"	15-1/2"
C-Cabinet Depth	12"	12"
D-Window Height (Min.)	13"	13"
	23"/36"	23"/36"
E-Window Width (Min.)	15"	15"
E-Window Width (Min.) Carton Height	15" 18-1/16"	15" 18-1/16"
E-Window Width (Min.) Carton Height Carton Width		
E-Window Width (Min.) Carton Height Carton Width Carton Depth Unit Weight	18-1/16"	18-1/16"
E-Window Width (Min.) Carton Height Carton Width Carton Depth	18-1/16" 15-1/2"	18-1/16" 15-1/2"



(D) 13'

INSTALLATION

The following dimension and cutout information is for planning purposes only. For complete installation details consult manual packed with product, or download manual at Customer Service, online at frigidaire.com.

Mini Models

(E) 23"/36"

MINI COMPACT AIR CONDITIONERS

Model	FAA055P7A	FAA062P7A	FAA065P7A	FAA082P7A	FAA084P7A	FAA086P7A	
Series	Frigidaire	Frigidaire	Frigidaire	Frigidaire	Frigidaire	Frigidaire	
ENERGY STAR®	CHANGE FOR THE BETTER WITH ENERGY STAR		CHANGE FOR THE BETTER WITH ENERGY STAR			CHANGE FOR THE BETTER WITH ENERGY STAR	
Performance							
BTU (Cool)	5,200	6,000	6,000	8,000	8,000	8,000	
Dehumidification (Pints/Hour)	1.1	1.3	1.3	1.7	1.7	1.7	
Cool Area (Sq. Ft.)	165	216	216	350	350	350	
EER	11.0	9.7	10.7	9.8	9.8	10.8	
Electrical							
Volts	115	115	115	115	115	115	
Amps (Cool)	4.9	6.0	5.5	7.5	7.5	7.1	
Watts (Cool)	475	620	560	815	815	740	
Length of Power Cord	6'	6'	6'	6'	6'	6'	
Plug Type (NEMA)*	LCDI (A)	LCDI (A)	LCDI (A)	LCDI (A)	LCDI (A)	LCDI (A)	
Features							
Controls	Electronic	Mechanical	Electronic	Mechanical	Electronic	Electronic	
Fan Speeds (Cool/Fan/Heat)	3/3/-	3/3/-	3/3/-	3/3/-	3/3/-	3/3/-	
Low Voltage Start-Up	•	•	•	•	•	•	
Auto Cool Function							
Energy Save							
Sleep Mode				-			
Filter Check							
24 Hour On/Off Timer							
Remote Control	Full-Function	-	Full-Function	-	Full Function	Full-Function & Remote T'Stat	
Air CFM (High/Med/Low)	180 / 162 / 150	174/156/144	174/156/144	225/204/186	225/204/186	240/216/198	
Air Direction Control	8-Way	8-Way	8-Way	8-Way	8-Way	8-Way	
Fresh Air/Exhaust Vent/Closed	No/No/Yes	No/No/Yes	No/No/Yes	No/No/Yes	No/No/Yes	No/No/Yes	
Filter Type	Clean Air Ionizer	Antimicrobial Mesh	Clean Air Ionizer	Antimicrobial Mesh	Antimicrobial Mesh	Clean Air Ionizer	
Filter Access	Tilt-Out	Tilt-Out	Tilt-Out	Tilt-Out	Tilt-Out	Tilt-Out	
Cabinet Louvers							
Window Mounting Kit	Pleated Quick Mount	Pleated Quick Mount	Pleated Quick Mount	Pleated Quick Mount	Pleated Quick Mount	Pleated Quick Mount	
Dimensions							
A-Cabinet Height	12-1/2"	12-1/2"	12-1/2"	12-1/2"	12-1/2"	12-1/2"	
B-Cabinet Width	18-1/2"	18-1/2"	18-1/2"	18-1/2"	18-1/2"	18-1/2"	
C-Cabinet Depth (with Front)	14" (15-1/2")	14" (15-1/2")	14" (15-1/2")	14" (15-1/2")	14" (15-1/2")	14" (15-1/2")	
D-Window Height (Min.)	14"	14"	14"	14"	14"	14"	
E-Window Width (Min./Max.)	23"/36"	23"/36"	23"/36"	23"/36"	23"/36"	23"/36"	
Carton Height	14-3/4"	14-3/4"	14-3/4"	14-3/4"	14-3/4"	14-3/4"	
Carton Width	21-3/4"	21-3/4"	21-3/4"	21-3/4"	21-3/4"	21-3/4"	
Carton Depth	18-1/4"	18-1/4"	18-1/4"	18-1/4"	18-1/4"	18-1/4"	
Unit Weight	48 Lbs.	49 Lbs.	49 Lbs.	53 Lbs.	53 Lbs.	54 Lbs.	
Shipping Weight	55 Lbs.	56 Lbs.	56 Lbs.	60 Lbs.	60 Lbs.	61 Lbs.	
UPC (0-12505)	27084-0	27087-1	27090-1	27092-5	27094-9	27096-3	
						-	



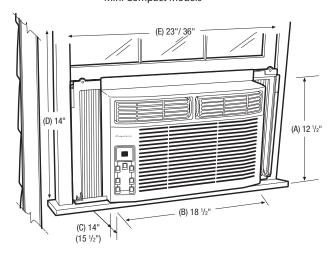




(A) 11 ³/₄"



Mini Compact Models



(B) 15 ½"

COMPACT AIR CONDITIONERS

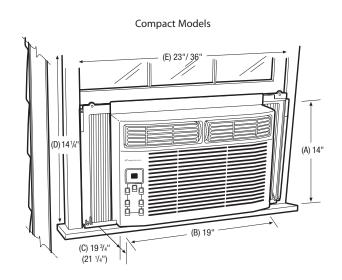
Model	FAC102P1A	FAC104P1A	FAC106P1A	FAC122P1A	FAC124P1A	FAC126P1A
Series	Frigidaire	Frigidaire	Frigidaire	Frigidaire	Frigidaire	Frigidaire
ENERGY STAR®			CHANGE FOR THE BETTER WITH ENERGY STAR	,		Driving FOR THE BETTER WITH ENERGY STAR
Performance			-			
BTU (Cool)	10,000	10.000	10.000	12.000	12.000	12.000
Dehumidification (Pints/Hour)	2.7	2.7	3.0	3.8	3.8	3.8
Cool Area (Sq. Ft.)	500	500	500	640	640	640
EER	9.8	9.8	10.8	9.8	9.8	10.8
Electrical						
Volts	115	115	115	115	115	115
Amps (Cool)	10.2	10.2	9.7	11.6	11.6	11.4
Watts (Cool)	1,020	1,020	925	1,220	1,220	1,110
Length of Power Cord	6'	6'	6'	6'	6'	6'
Plug Type (NEMA)*	LCDI (A)	LCDI (A)	LCDI (A)	LCDI (A)	LCDI (A)	LCDI (A)
Features						
Controls	Mechanical	Electronic	Electronic	Mechanical	Electronic	Electronic
Fan Speeds (Cool/Fan/Heat)	3/3/-	3/3/-	3/3/-	3/3/-	3/3/-	3/3/-
Low Voltage Start-Up			•			
Auto Cool Function			•			
Energy Save			•			
Sleep Mode			•			
Filter Check						
24 Hour On/Off Timer			•			
Remote Control		Full-Function	Full-Function & Remote T'Stat		Full-Function	Full-Function & Remote T'Stat
Air CFM (High/Med/Low)	318/294/270	318/294/270	288/264/240	288/264/240	288/264/240	288/264/240
Air Direction Control	8-Way	8-Way	8-Way	8-Way	8-Way	8-Way
Fresh Air/Exhaust Vent/Closed	Yes/Yes/Yes	Yes/Yes/Yes	Yes/Yes/Yes	Yes/Yes/Yes	Yes/Yes/Yes	Yes/Yes/Yes
Filter Type	Antimicrobial Mesh		Clean Air Ionizer	Antimicrobial Mesh	Antimicrobial Mesh	Clean Air Ionizer
Filter Access	Tilt-Out	Tilt-Out	Tilt-Out	Tilt-Out	Tilt-Out	Tilt-Out
Cabinet Louvers	int out	int out	·	·	·	· ·
Window Mounting Kit	Pleated Ouick	Pleated Ouick	Pleated Ouick	Pleated Ouick	Pleated Ouick	Pleated Ouick
Time or mounting the	Mount	Mount	Mount	Mount	Mount	Mount
Dimensions						
A-Cabinet Height	14"	14"	14"	14"	14"	14"
B-Cabinet Width	19"	19"	19"	19"	19"	19"
C-Cabinet Depth (with Front)	19-3/4" (21-1/4")	19-3/4" (21-1/4")	19-3/4" (21-1/4")	19-3/4" (21-1/4")	19-3/4" (21-1/4")	19-3/4" (21-1/4")
D-Window Height (Min.)	14-1/4"	14-1/4"	14-1/4"	14-1/4"	14-1/4"	14-1/4"
E-Window Width (Min./Max.)	23"/36"	23"/36"	23"/36"	23"/36"	23" / 36"	23"/36"
Carton Height	16-3/4"	16-3/4"	16-3/4"	16-3/4"	16-3/4"	16-3/4"
Carton Width	22-1/4"	22-1/4"	22-1/4"	22-1/4"	22-1/4"	22-1/4"
Carton Depth	23-1/4"	23-1/4"	23-1/4"	23-1/4"	23-1/4"	23-1/4"
Unit Weight	68 Lbs.	70 Lbs.	73 Lbs.	75 Lbs.	75 Lbs.	80 Lbs.
Shipping Weight	76 Lbs.	78 Lbs.	81 Lbs.	83 Lbs.	83 Lbs.	88 Lbs.
UPC (0-12505)	27097-0	27098-7	27100-7	27101-4	27102-1	27104-5





INSTALLATION

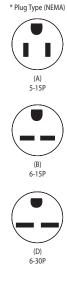
The following dimension and cutout information is for planning purposes only. For complete installation details consult manual packed with product, or download manual at Customer Service, online at frigidaire.com.



Specifications subject to change.

MEDIAN AIR CONDITIONERS

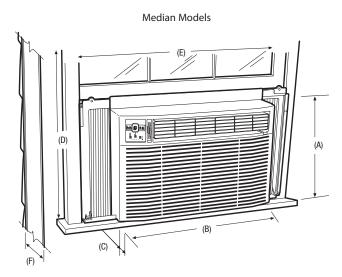
Prigidaire Prigidaire Prigidaire Prigidaire Prigidaire	Model	FAM156R1A	FAM186R2A	FAM18ER2A
Performance		Frigidaire	Frigidaire	Frigidaire
### BTU (Cool) ### BTU (Cool) ### BTU (Cool) ### BTU (Heat) ### BTU (Cool) ### BTU (Cool) ### BTU (Heat) ### BTU (Cool) ### BT	ENERGY STAR®	DAWNSE FOR THE BETTER WITH ENERGY STAR	CHANGE FOR THE BEET TERR WITH ENERGY STAR	
BTU (Heat)	Performance			
BTU (Heat) 3.8 5.5	BTU (Cool)	15.100	18,500/18,200	18.500/18.200
Dehumidification (Pints/Hour) 3.8 5.5 5.5 5.5	BTU (Heat)	7	.,	
See Cool Fee Cool Co	Dehumidification (Pints/Hour)	3.8	5.5	
Electrical Substitution Substi		900	1,170	1,170
Volts 115 230/208 230/208 Amps (Cool) 12.0 7.9/8.6 8.4/9.2 Amps (Heat) 222/20.0 Watts (Cool) 1,410 1,730/1,700 1,900/1,880 Watts (Heat) 4,900/4,000 4,900/4,000 1,900/1,880 Watts (Heat) 4 4' 4 4 Length of Power Cord 4' 4' 4 4 Plug Type (NEMA)* LCDI (A) LCDI (B) LCDI (D) Features Controls Electronic Electronic Electronic Electronic Electronic Electronic Air 3/3-3/3/3 3/3/				
Amps (Cool) 12.0 7.9/8.6 8.4/9.2 Amps (Heat) 22.2/20.0 Matts (Cool) 1,410 1,730/1,700 19.900/1,880 Watts (Lool) 4,900/4,000 4° 4° 4° 4° 4° 19.00/1,880 Matts (Heat) LODI (D) LODI (D) LODI (B) LCDI (B) LCDI (D) LCDI (B) LCDI (D) Features LCDI (B) LCDI (B) LCDI (D) Features LCDI (D) Advaluance Advaluance LCDI (D) Advaluance LCDI (D) LCDI (D) Advaluance LCDI (D) Advaluan	Electrical			
Amps (Cool) 12.0 7.9/8.6 8.4/9.2 Amps (Heat) 22.2/20.0 Watts (Cool) 1,410 1,730/1,700 1,900/1,880 Watts (Heat) 4,900/4,000 4° 4° 4° 4° 4° 1,900/4,000 Length of Power Cord 4° 4° 4° 4° 1,900/4,000 LEDI (B) LCDI (D) LCDI (B) LCDI (D) Features LCDI (B) LCDI (B) LCDI (D) Features LCDI (D) Features LCDI (B) LCDI (D) Features LCDI (D) ACDI (A) ACDI (A) ACDI (A) ACDI (A) LCDI (D) ACDI (A) ACDI	Volts	115	230/208	230/208
Amps (Heat) 22.2/20.0	Amps (Cool)	12.0		
Watts (Cool) 1,410 1,730/1,700 1,900/1,880 Watts (Heat) 4,900/4,000 4,900/4,000 Length of Power Cord 4' 4' 4' Plug Type (NEMA)* LCDI (A) LCDI (B) LCDI (D) Electronic Electronic Electronic Electronic Electronic Electronic 3/3/- 3/3/- 3/3/- Low Voltage Start-Up - - - Auto Cool Function - - - Energy Save - - - - Sleep Mode - - - - Filter Check - - - - 24 Hour On/Off Timer - - - - Air CFM (High/Med/Low) 425/400/375 450/400/350 430/390/350 430/390/350 Air Orection Control Multi-Directional Multi-Directional Multi-Directional Multi-Directional Multi-Directional Multi-Directional Multi-Directional				22.2/20.0
Watts (Heat)		1.410	1,730/1,700	
Length of Power Cord	Watts (Heat)		, ,	
Plug Type (NEMA)* LCDI (A) LCDI (B) LCDI (D)		4'	4'	
Electronic Electronic Electronic Electronic Fan Speeds (Cool/Fan/Heat) 3/3/- 3/3/- 3/3/- 3/3/3 3/3/- 3/3/3 3/3/- 3/3/3 3/3/- 3/3/3 3/3/- 3/3/3 3/3/- 3/3/3 3/3/- 3/3/3 3/3/- 3/3/- 3/3/3 3/3/- 3/3/- 3/3/3 3/3/- 3/3/- 3/3/- 3/3/3 3/3/- 3/3/- 3/3/- 3/3/3 3/3/- 3/3		LCDI (A)	LCDI (B)	LCDI (D)
Fan Speeds (Cool/Fan/Heat) 3/3/- 3/3/- 3/3/3 Low Voltage Start-Up	Features			
Fan Speeds (Cool/Fan/Heat) Low Voltage Start-Up Auto Cool Function Energy Save	Controls	Electronic	Electronic	Electronic
Low Voltage Start-Up	Fan Speeds (Cool/Fan/Heat)			
Auto Cool Function		•		•
Sleep Mode				•
Sleep Mode	Energy Save			
Filter Check 24 Hour On/Off Timer Part				
24 Hour On/Off Timer .				
Remote Control Full-Function & Full-Function & Remote T'Stat Full-Function with Heat with Heat with Heat and Function of Remote T'Stat Full-Function with Heat with Heat with Heat and Function of Remote T'Stat Full-Function with Heat with Heat with Heat and Function of Remote T'Stat Full-Function with Heat with Heat with Heat and Function of Remote T'Stat Full-Function with Heat with Heat with Heat and Function of Remote T'Stat Full-Function with Heat with Heat with Heat and Function of Remote T'Stat A 430/390/350 450/390/390/350 450/390/390/3				
Air CFM (High/Med/Low) & Remote T'Stat & Remote T'Stat with Heat Air CFM (High/Med/Low) 425/400/375 450/400/350 430/390/350 430/390/350 Air Direction Control Multi-Directional Multi-Directional Multi-Directional Fresh Air/Exhaust Vent/Closed Yes/Yes/Yes Yes/Yes/Yes Yes/Yes/Yes Filter Type Clean Air Ionizer Clean Air Ionizer Antimicrobial Mesh Filter Access Tilt-Out Tilt-Out Tilt-Out Slide-Out Chassis • • • Cabinet Louvers • • • Rear Grill • • • Window Mounting Kit Pleated Quick Mount Pleated Quick Mount Pleated Quick Mount Wit Dimensions A - Cabinet Height 17-3/4" 17-3/4" 17-3/4" 17-3/4" B-Cabinet Width 23-5/8" 23-5/8" 23-5/8" 23-5/8" 23-5/8" C-Cabinet Depth (with Front) 24" (25-3/8") 24" (25-3/8") 24" (25-3/8") 24" (25-3/8") 24" (25-3/8") <td< td=""><td></td><td>Full-Function</td><td>Full-Function</td><td>Full-Function</td></td<>		Full-Function	Full-Function	Full-Function
Air Direction Control Multi-Directional Multi-Directional Fresh Air/Exhaust Vent/Closed Yes/Yes/Yes Yes/Yes/Yes Yes/Yes/Yes Filter Type Clean Air Ionizer Clean Air Ionizer Antimicrobial Mesh Filter Access Tilt-Out Tilt-Out Tilt-Out Slide-Out Chassis • • • Cabinet Louvers • • • Rear Grill • • • Window Mounting Kit Pleated Quick Mount Pleated Quick Mount Pleated Quick Mount Dimensions A- Cabinet Height 17-3/4" 17-3/4" 17-3/4" B-Cabinet Width 23-5/8" 23-5/8" 23-5/8" C-Cabinet Depth (with Front) 24" (25-3/8") 24" (25-3/8") 24" (25-3/8") D-Window Height (Min.) 18-1/2" 18-1/2" 18-1/2" 18-1/2" E-Window Width (Min./ Max.) 26-1/2"/40-1/2" 26-1/2"/40-1/2" 26-1/2"/40-1/2" 26-1/2"/40-1/2" 26-1/2"/40-1/2" 26-1/2"/40-1/2" 26-1/2"/40-1/2" 26-1/2"/40-1/2" 26-1/16" 26		& Remote T'Stat		with Heat
Fresh Air/Exhaust Vent/Closed Yes/Yes/Yes Antimicrobial Mesh Tilt-Out Tilt-O	Air CFM (High/Med/Low)	425/400/375	450/400/350	430/390/350
Filter Type Clean Air Ionizer Clean Air Ionizer Antimicrobial Mesh Filter Access Tilt-Out Tilt-Out Tilt-Out Side-Out Chassis • • • • • • • • • • • • • • • • • • •	Air Direction Control	Multi-Directional	Multi-Directional	Multi-Directional
Filter Access Tilt-Out Tilt-Out Tilt-Out Slide-Out Chassis	Fresh Air/Exhaust Vent/Closed	Yes/Yes/Yes	Yes/Yes/Yes	Yes/Yes/Yes
Filter Access Tilt-Out Tilt-Out Tilt-Out Slide-Out Chassis cabinet Louvers Rear Grill .	Filter Type	Clean Air Ionizer	Clean Air Ionizer	Antimicrobial Mesh
Slide-Out Chassis		Tilt-Out	Tilt-Out	Tilt-Out
Rear Grill .				•
Window Mounting Kit Pleated Quick Mount Pleated Quick Mount Kit Dimensions A - Cabinet Height 17-3/4" 17-3/4" 17-3/4" B-Cabinet Width 23-5/8" 23-5/8" 23-5/8" C-Cabinet Depth (with Front) 24" (25-3/8") 24" (25-3/8") 24" (25-3/8") D-Window Height (Min.) 18-1/2" 18-1/2" 18-1/2" 18-1/2" E-Window Width (Min./ Max.) 26-1/2"/40-1/2" 26-1/2"/40-1/2" 26-1/2"/40-1/2" 26-1/2"/40-1/2" F-Max, Wall Thickness 8" 8" 8" 8" Carton Height 19-3/4" 19-3/4" 19-3/4" 19-3/4" Carton Width 26-1/16" 26-1/16" 26-1/16" 26-1/16" 26-1/16" Carton Depth 30-1/4" 30-1/4" 30-1/4" 30-1/4" Unit Weight 111 Lbs. 122 Lbs. 123 Lbs. Shipping Weight 131 Lbs. 142 Lbs. 143 Lbs.	Cabinet Louvers	•		
Dimensions A-Cabinet Height 17-3/4" 17-3/4" 17-3/4" B-Cabinet Width 23-5/8" 23-5/8" 23-5/8" C-Cabinet Depth (with Front) 24" (25-3/8") 24" (25-3/8") 24" (25-3/8") D-Window Height (Min.) 18-1/2" 18-1/2" 18-1/2" E-Window Width (Min./Max) 26-1/2"/40-1/2" 26-1/2"/40-1/2" 26-1/2"/40-1/2" F-Max. Wall Thickness 8" 8" 8" Carton Height 19-3/4" 19-3/4" 19-3/4" Carton Width 26-1/16" 26-1/16" 26-1/16" Carton Depth 30-1/4" 30-1/4" 30-1/4" Unit Weight 111 Lbs. 122 Lbs. 123 Lbs. Shipping Weight 131 Lbs. 142 Lbs. 143 Lbs.	Rear Grill	•		
A-Cabinet Height 17-3/4" 17-3/4" 17-3/4" B-Cabinet Width 23-5/8" 23-5/8" 23-5/8" 23-5/8" C-Cabinet Depth (with Front) 24" (25-3/8") 26-1/2" 40-1/2" 26-1/2" 26-1/2" 40-1/2" 26-1/2" 40-1/2" 26-1/2" 40-1/2" 26-1/2" 40-1/2" 26-1/2" 40-1/2" 26-1/2" 40-1/2" 26-1/2" 40-1/2" 26-1/2" 40-1/2" 26-1/2" 40-1/2" 26-1/2" 40-1	Window Mounting Kit	Pleated Quick Mount	Pleated Quick Mount	Pleated Quick Mount Kit
B-Cabinet Width 23-5/8" 23-5/8" 23-5/8" 23-5/8" C-Cabinet Depth (with Front) 24" (25-3/8") 24" (25-3/8") 24" (25-3/8") D-Window Height (Min.) 18-1/2" 18-1/2" 18-1/2" E-Window Width (Min./Max.) 26-1/2"/40-1/2" 26-1/2"/40-1/2" 26-1/2"/40-1/2" F-Max. Wall Thickness 8" 8" 8" Carton Height 19-3/4" 19-3/4" 19-3/4" Carton Width 26-1/16" 26-1/16" 26-1/16" Carton Depth 30-1/4" 30-1/4" 30-1/4" Unit Weight 111 Lbs. 122 Lbs. 123 Lbs. Shipping Weight 131 Lbs. 142 Lbs. 143 Lbs.	Dimensions			
C-Cabinet Depth (with Front) 24" (25-3/8") 24" (25-3/8") 24" (25-3/8") D-Window Height (Min.) 18-1/2" 18-1/2" 18-1/2" 26-1/2"/40-1/2" 26-1/2"/40-1/2" 26-1/2"/40-1/2" 26-1/2"/40-1/2" 26-1/2"/40-1/2" 26-1/2"/40-1/2" 26-1/2"/40-1/2" 26-1/2"/40-1/2" 26-1/2"/40-1/2" 26-1/2"/40-1/2" 26-1/2"/40-1/2" 26-1/2"/40-1/2" 26-1/2"/40-1/2" 26-1/2"/40-1/2" 26-1/2"/40-1/2" 26-1/2"/40-1/2" 26-1/2"/40-1/2" 26-1/2"/40-1/2" 26-1/2"/40-1/2" 26-1/16" 26-	A-Cabinet Height	17-3/4"	17-3/4"	17-3/4"
D-Window Height (Min.) 18-1/2" 18-1/2" 18-1/2" 18-1/2" E-Window Width (Min./ Max.) 26-1/2" /40-1/2" 26-1/2" /40-1/2" 26-1/2" /40-1/2" F-Max. Wall Thickness 8" 8" 8" Carton Height 19-3/4" 19-3/4" 19-3/4" Carton Width 26-1/16" 26-1/16" 26-1/16" 26-1/16" Carton Depth 30-1/4" 30-1/4" 30-1/4" Unit Weight 111 Lbs. 122 Lbs. 123 Lbs. Shipping Weight 131 Lbs. 142 Lbs. 143 Lbs.	B-Cabinet Width	23-5/8"	23-5/8"	23-5/8"
E-Window Width (Min./Max.) 26-1/2"/40-1/2" 26-1/2"/40-1/2" 26-1/2"/40-1/2" 26-1/2"/40-1/2" 26-1/2"/40-1/2" 26-1/2"/40-1/2" 26-1/2"/40-1/2" 8" 8" 8" 8" 19-3/4" 19-3/4" 19-3/4" 26-1/16" 26-1/16" 26-1/16" 26-1/16" 26-1/16" 20-1/1	C-Cabinet Depth (with Front)	24" (25-3/8")	24" (25-3/8")	24" (25-3/8")
E-Window Width (Min./Max.) 26-1/2"/40-1/2" 26-1/2"/40-1/2" 26-1/2"/40-1/2" F-Max. Wall Thickness 8" 8" 8" Carton Height 19-3/4" 19-3/4" 19-3/4" Carton Width 26-1/16" 26-1/16" 26-1/16" Carton Depth 30-1/4" 30-1/4" 30-1/4" Unit Weight 111 Lbs. 122 Lbs. 123 Lbs. Shipping Weight 131 Lbs. 142 Lbs. 143 Lbs.	D-Window Height (Min.)	18-1/2"	18-1/2"	18-1/2"
Carton Height 19-3/4" 19-3/4" 19-3/4" Carton Width 26-1/16" 26-1/16" 26-1/16" Carton Depth 30-1/4" 30-1/4" 30-1/4" Unit Weight 111 Lbs. 122 Lbs. 123 Lbs. Shipping Weight 131 Lbs. 142 Lbs. 143 Lbs.		26-1/2"/40-1/2"	26-1/2"/40-1/2"	26-1/2"/40-1/2"
Carton Width 26-1/16" 26-1/16" 26-1/16" Carton Depth 30-1/4" 30-1/4" 30-1/4" Unit Weight 111 Lbs. 122 Lbs. 123 Lbs. Shipping Weight 131 Lbs. 142 Lbs. 143 Lbs.	F-Max. Wall Thickness	8"	8"	8"
Carton Depth 30-1/4" 30-1/4" 30-1/4" Unit Weight 111 Lbs. 122 Lbs. 123 Lbs. Shipping Weight 131 Lbs. 142 Lbs. 143 Lbs.	Carton Height	19-3/4"	19-3/4"	19-3/4"
Unit Weight 111 Lbs. 122 Lbs. 123 Lbs. Shipping Weight 131 Lbs. 142 Lbs. 143 Lbs.	Carton Width	26-1/16"	26-1/16"	26-1/16"
Shipping Weight 131 Lbs. 142 Lbs. 143 Lbs.	Carton Depth	30-1/4"	30-1/4"	30-1/4"
	Unit Weight	111 Lbs.	122 Lbs.	123 Lbs.
UPC (0-12505) 27182-3 27185-4 27184-7	Shipping Weight	131 Lbs.	142 Lbs.	143 Lbs.
	UPC (0-12505)	27182-3	27185-4	27184-7





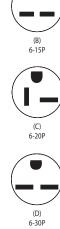
INSTALLATION

The following dimension and cutout information is for planning purposes only. For complete installation details consult manual packed with product, or download manual at Customer Service, online at frigidaire.com.



HEAVY-DUTY AIR CONDITIONERS

Model	FAS226R2A	FAS256R2A	FAS25ER2A	FAS296R2A
Series	Frigidaire	Frigidaire	Frigidaire	Frigidaire
ENERGY STAR®	DAMAGE FOR THE SETTER WITH ENERGY STAR	CHANGE FOR THE SELECT WITH ENERGY STAR	3	3
Performance				
BTU (Cool)	22,000/21,600	25,000/24,700	25,000/24,700	28,500/28,000
BTU (Heat)	22,000, 21,000	25/000/ 21//00	16,000/13,000	20/300/ 20/000
Dehumidification (Pints/Hour)	7.2	8.0	8.0	9.5
Cool Area (Sq. Ft.)	1,435	1.672	1.672	1,960
EER	9.4	9.4	9.4	8.5
Electrical				
Volts	230/208	230/208	230/208	230/208
Amps (Cool)	10.8/11.3	12.0/13.0	12.0/13.0	15.5/16.6
Amps (Heat)			22.5/20.0	
Watts (Cool)	2,340/2,300	2,660/2,630	2,660/2,630	3,365/3,300
Watts (Heat)	2/0 12/ 2/000	_,	4,900/4,000	0,000,0,000
Length of Power Cord	4'	4'	4'	4'
Plug Type (NEMA)*	LCDI (B)	LCDI (C)	LCDI (D)	LCDI (D)
Features	ECST(D)	2001(0)	2001(0)	203. (5)
	El	FI	FI	El
Controls	Electronic	Electronic	Electronic	Electronic
Fan Speeds (Cool/Fan/Heat)	3/3/-	3/3/-	3/3/3	3/3/-
Low Voltage Start-Up	•	•	•	•
Auto Cool Function	•	•	•	•
Energy Save	•	•	•	•
Sleep Mode	•	<u> </u>	•	· ·
Filter Check	•		•	•
24 Hour On/Off Timer	·		•	•
Remote Control	Full Function & Remote T'Stat	Full-Function & Remote T'Stat	Full-Function with Heat	Full-Function & Remote T'Stat
Air CFM (High/Med/Low)	500/425/350	492/421/350	492/421/350	500/437/375
Air Direction Control	Multi-Directional	Multi-Directional	Multi-Directional	Multi-Directional
Fresh Air/Exhaust Vent/Closed	Yes/Yes/Yes	Yes/Yes/Yes	Yes/Yes/Yes	Yes/Yes/Yes
Filter Type	Clean Air Ionizer	Clean Air Ionizer	Antimicrobial Mesh	Clean Air Ionizer
Filter Access	Tilt-Out	Tilt-Out	Tilt-Out	Tilt-Out
Slide-Out Chassis	•			
Cabinet Louvers	•			
Rear Grill	•			
Window Mounting Kit	Pleated Quick Mount	Pleated Quick Mount	Pleated Quick Mount	Pleated Quick Mount
Dimensions				
A-Cabinet Height	18-5/8"	18-5/8"	18-5/8"	18-5/8"
B-Cabinet Width	26-1/2"	26-1/2"	26-1/2"	26-1/2"
C-Cabinet Depth (with Front)	25" (26-1/2")	25" (26-1/2")	25" (26-1/2")	25" (26-1/2")
D-Window Height (Min.)	19"	19"	19"	19"
E-Window Width (Min./Max.)	31"/42"	31"/42"	31"/42"	31"/42"
F-Max. Wall Thickness	10"	10"	10"	10"
Carton Height	20-1/4"	20-1/4"	21-1/4"	21-1/4"
Carton Width	29-1/2"	29-1/2"	29-1/2"	29-1/2"
Carton Depth	31-1/4"	31-1/4"	31-1/4"	31-1/4"
Unit Weight	136 Lbs.	142 Lbs.	145 Lbs.	161 Lbs.
Shipping Weight	151 Lbs.	162 Lbs.	165 Lbs.	181 Lbs.
UPC (0-12505)	27187-8	27188-5	27190-8	27191-5
				

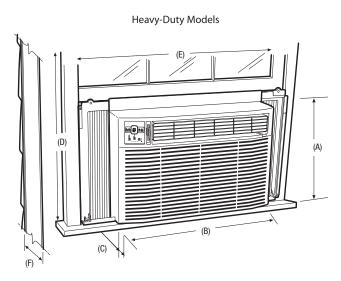


* Plug Type (NEMA)



INSTALLATION

The following dimension and cutout information is for planning purposes only. For complete installation details consult manual packed with product, or download manual at Customer Service, online at *frigidaire.com*.



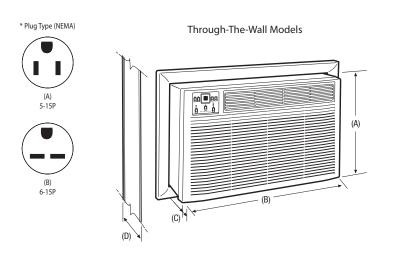
Specifications subject to change.

THROUGH-THE-WALL AIR CONDITIONERS

Model	FAH086S1T	FAH08ES1T	FAH08ER1T	FAH106S1T	FAH106S2T	FAH10ES2T	FAH10ER2T	FAH126S2T	FAH126R2T	FAH12ES2T
Series	Frigidaire	Frigidaire	Frigidaire	Frigidaire	Frigidaire	Frigidaire	Frigidaire	Frigidaire	Frigidaire	Frigidaire
ENERGY STAR®	CHANGE FOR THE SETTER WITH ENERGY STAR			CHANGE FOR THE BETTER WITH ENERGY STAR	CHANGE FOR THE BETTER WITH ENERGY STAR					
Performance										
BTU (Cool)	8,000	8,000	8,000	10,000	10,000/9,800	10,000/9,800	10,000/9,800	12,000/11,700	12,000/11,700	12,000/11,700
BTU (Heat)		4,200	4,200			10,000/8,600	10,000/8,600			10,000/8,600
Dehumidification (Pints/Hour)	1.8	1.8	1.8	2.6	2.8	2.8	2.8	3.5	3.5	3.5
Cool Area (Sq. Ft.)	350	350	350	500	500	500	500	640	640	640
EER	9.4	9.4	9.4	9.4	9.4	9.4	9.4	9.0	9.0	9.0
Electrical										
Volts	115	115	115	115	230/208	230/208	230/208	230/208	230/208	230/208
Amps (Cool)	7.4	7.4	7.6	9,9	4.9/5.3	4.9/5.3	4.8/5.1	5.9/6.6	6.0/6.7	5.9/6.6
Amps (Heat)		11.5	12.3			15.5/14.2	15.3/14.0			15.6/14.3
Watts (Cool)	850	850	850	1,065	1,060/1,045	1,065/1,045	1,065/1,045	1,335/1,300	1,335/1,300	1,335/1,300
Watts (Heat)		1,250	1,250	·		3,450/2,800	3,450/2,800			3,450/2,800
Length of Power Cord	5.9'	5.9'	4.4'	5.9'	5.9'	5.9'	4.4'	5.9'	4.4'	5.9'
Plug Type (NEMA)*	LCDI (A)	LCDI (A)	LCDI (A)	LCDI (A)	LCDI (B)	LCDI (B)	LCDI (B)	LCDI (B)	LCDI (B)	LCDI (B)
Features										
Controls	Electronic	Electronic	Electronic	Electronic	Electronic	Electronic	Electronic	Electronic	Electronic	Electronic
Fan Speeds (Cool/Fan/Heat)	3/3/-	3/3/3	3/3/3	3/3/-	3/3/-	3/3/3	3/3/3	3/3/-	3/3/-	3/3/3
Low Voltage Start-Up	•	•	•	•	•	•	•	•	•	•
Auto Cool Function										
Energy Save										
Sleep Mode										
Filter Check										
24 Hour On/Off Timer										
Remote Control	Full-Function	Full-Function		Full-Function	Full-Function	Full-Function	Full-Function	Full-Function	Full-Function	Full-Function
	Remote T'Stat	with Heat	Full-Function	Remote T'Stat	Remote T'Stat	with Heat	with Heat	Remote T'Stat	Remote T'Stat	with Heat
Air CFM (High/Med/Low)	250/230/205	250/230/205	250/230/205	258/224/185	252/221/185	252/221/185	252/221/185	264/230/195	264/230/195	264/230/195
Air Direction Control	4-Way	4-Way	4-Way	4-Way	4-Way	4-Way	4-Way	4-Way	4-Way	4-Way
Fresh Air/Exhaust Vent/Closed	No/No/Yes	No/No/Yes	No/No/Yes	No/No/Yes	No/No/Yes	No/No/Yes	No/No/Yes	No/No/Yes	No/No/Yes	No/No/Yes
Filter Type	Antimicrobial	Antimicrobial	Antimicrobial	Antimicrobial	Antimicrobial	Antimicrobial	Antimicrobial	Antimicrobial	Antimicrobial	Antimicrobial
	Mesh	Mesh	Mesh	Mesh	Mesh	Mesh	Mesh	Mesh	Mesh	Mesh
Filter Access	Slide-Out	Slide-Out	Slide-Out	Slide-Out	Slide-Out	Slide-Out	Slide-Out	Slide-Out	Slide-Out	Slide-Out
Slide-Out Chassis										
Cabinet Louvers										
Rear Grille	•	•	•	•	•	•	•	•	•	•
Window Mounting Kit	Universal Trim Kit	Universal Trim Kit	Universal Trim Kit	Universal Trim Kit	Universal Trim Kit	Universal Trim Kit	Universal Trim Kit	Universal Trim Kit	Universal Trim Kit	Universal Trim Kit
Dimensions										
A-Cabinet Height	14-1/2"	14-1/2"	14-1/2"	14-1/2"	14-1/2"	14-1/2"	14-1/2"	14-1/2"	14-1/2"	14-1/2"
B-Cabinet Width	24"	24"	24"	24"	24"	24"	24"	24"	24"	24"
C-Cabinet Depth (with Front)	19"	19"	19"	19"	19"	19"	19"	19"	19"	19"
	(20-1/2")	(20-1/2")	(20-1/2")	(20-1/2")	(20-1/2")	(20-1/2")	(20-1/2")	(20-1/2")	(20-1/2")	(20-1/2")
D-Max. Wall Thickness	18"	18"	18"	18"	18"	18"	18"	18"	18"	18"
Carton Height	17"	17"	17"	17"	17"	17"	17"	17"	17"	17"
Carton Width	27"	27"	27"	27"	27"	27"	27"	27"	27"	27"
Carton Depth	28"	28"	28"	28"	28"	28"	28"	28"	28"	28"
Unit Weight	69 Lbs.	75 Lbs.	76 Lbs.	76 Lbs.	78 Lbs.	84 Lbs.	87 Lbs.	80 Lbs.	86 Lbs.	87 Lbs.
Shipping Weight	79 Lbs.	85 Lbs.	101 Lbs.	86 Lbs.	88 Lbs.	94 Lbs.	108 Lbs.	90 Lbs.	108 Lbs.	97 Lbs.
	27205.6	27210.0	27100 4	27206.2	27207.0	27211 7	27100.1	27200.7	27106.0	27212.4
UPC (0-12505)	27305-6	27310-0	27198-4	27306-3	27307-0	27311-7	27199-1	27308-7	27196-0	27312-4

INSTALLATION

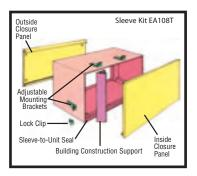
The following dimension and cutout information is for planning purposes only. For complete installation details consult manual packed with product, or download manual at Customer Service, online at frigidaire.com.



THROUGH-THE-WALL BUILDER SLEEVE



Model	EA108T
Dimensions	
Cabinet Height	15-1/4"
Cabinet Width	25-1/2"
Cabinet Depth	17-1/2"
Carton Height	17-1/8"
Carton Width	27-1/6"
Carton Depth	18-8/9"
Unit Weight	25 Lbs.
Shipping Weight	30 Lbs.



THROUGH-THE-WALL AIR CONDITIONERS

Model	FAH12ER2T	FAH146S2T	FAH146R2T	FAH14ER2T
Series	Frigidaire	Frigidaire	Frigidaire	Frigidaire
ENERGY STAR®				
Performance				
BTU (Cool)	12,000/11,700	14,000/13,600	14,000/13,600	14,000/13,600
BTU (Heat)	10,000/8,600			10,600/8,600
Dehumidification (Pints/Hour)	3.5	4.3	4.3	4.3
Cool Area (Sq. Ft.)	640	640	640	640
EER	9.0	9.0	9.0	9.0
Electrical				
Volts	230/208	230/208	230/208	230/208
Amps (Cool)	6.0/6.5	7.0/7.9	8.1/8.7	8.1/8.7
Amps (Heat)	16.0/14.5			15.2/13.8
Watts (Cool)	1,335/1,300	1,550/1,520	1,550/1,520	1,550/1,520
Watts (Heat)	3,450/2,800			3,450/2,800
Length of Power Cord	4.4'	5.9'	5.9'	5.9'
Plug Type (NEMA)*	LCDI (B)	LCDI (B)	LCDI (B)	LCDI (B)
Features				
Controls	Electronic	Electronic	Electronic	Electronic
Fan Speeds (Cool/Fan/Heat)	3/3/3	3/3/-	3/3/-	3/3/3
Low Voltage Start-Up	•	•	•	•
Auto Cool Function				
Energy Save				
Sleep Mode				
Filter Check				
24 Hour On/Off Timer	•			
Remote Control	Full-Function	Full-Function &	Full-Function &	Full-Function
	with Heat	Remote T'Stat	Remote T'Stat	with Heat
Air CFM (High/Med/Low)	264/230/195	312/255/195	312/255/195	312/255/195
Air Direction Control	4-Way	4-Way	4-Way	4-Way
Fresh Air/Exhaust Vent/Closed	No/No/Yes	No/No/Yes	No/No/Yes	No/No/Yes
Filter Type	Antimicrobial	Antimicrobial	Antimicrobial	Antimicrobial
	Mesh	Mesh	Mesh	Mesh
Filter Access	Slide-Out	Slide-Out	Slide-Out	Slide-Out
Slide-Out Chassis				
Cabinet Louvers				
Rear Grille			•	
Window Mounting Kit	Universal Trim Kit	Universal Trim Kit	Universal Trim Kit	Universal Trim Kit
Dimensions				
A-Cabinet Height	14-1/2"	14-1/2"	14-1/2"	14-1/2"
B-Cabinet Width	24"	24"	24"	24"
C-Cabinet Depth (with Front)	19"	19"	22"	22"
•	(20-1/2")	(20-1/2")	(23-1/2")**	(23-1/2")**
D-Max. Wall Thickness	18"	18"	18"	18"
Carton Height	17"	17"	17-5/8"	17-3/4"
Carton Width	27"	27"	26-3/4"	26-3/4"
Carton Depth	28"	28"	28-1/2"	28-1/2"
Unit Weight	91 Lbs.	92 Lbs.	109 Lbs.	109 Lbs.
Shipping Weight	112 Lbs.	102 Lbs.	124 Lbs.	124 Lbs.
UPC (0-12505)	27200-4	27309-4	27197-7	27201-1

^{**}Protrudes 3" more from the wall than other models.

DEHUMIDIFIERS

Series ENERGY STAR® Performance	Frigidaire	Frigidaire	Frigidaire
	CHANGE FOR THE		rrigiaane
Performance	BETTER WITH ENERGY STAR	CHANGE FOR THE BETTER WITH ENERGY STAR	Compy of BETTER WITH ENERGY STAR
Dehumidification (Pints/Day)	30	50	70
Dehumidification (Litres/Day)	14.2	23.7	33.1
EEV (L/KW/H)	1.4	1.6	1.6
Electrical			
Volts	115	115	115
Amps (Cool)	3.5	5.1	6.5
Watts (Cool)	390	590	750
Length of Power Cord	6'	6'	6'
Plug Type (NEMA)*	LCDI (A)	LCDI (A)	LCDI (A)
Features			
Controls	Mechanical	Electronic	Electronic
Fan Speeds	1	2	2
Low Temperature Operation	•	•	•
Air CFM (High/Low)	102/85	128/99	175/146
Filter Type	Antimicrobial	Antimicrobial	Antimicrobial
	Mesh	Mesh	Mesh
Filter Access	Bottom Slide-Out	Bottom Slide-Out	Bottom Slide-Out
Container Capacity (Pints)	17	17	17
Dimensions			
A-Cabinet Height	23-3/5"	23-3/5"	23-3/5"
B-Cabinet Width	15-2/5"	15-2/5"	15-2/5"
C-Cabinet Depth Only	13-2/5"	13-2/5"	13-2/5"
Carton Height	25"	25"	25"
Carton Width	17"	17"	17"
Carton Depth	15"	15"	15"
Unit Weight	39 Lbs.	41 Lbs.	48 Lbs.
Shipping Weight	44 Lbs.	46 Lbs.	53 Lbs.



SLIDER/CASEMENT AIR CONDITIONERS

Model	FAK085R7V	FAK104R1V	FAK124R1V
Series	Frigidaire	Frigidaire	Frigidaire
ENERGY STAR®	CHANGE FOR THE BETTER WITH EMERGY STAR		
Performance			
BTU (Cool)	8,000	10,000	12,000
Dehumidification (Pints/Hour)	3.0	3.4	3.6
Cool Area (Sq. Ft.)	350	500	640
EER	10.5	9.5	9.5
Electrical			
Volts	115	115	115
Amps (Cool)	7.2	10.0	12.0
Watts (Cool)	760	1,050	1,260
Length of Power Cord	6'	6'	6-1/2'
Plug Type (NEMA)*	LCDI (A)	LCDI (A)	LCDI (A)
Features			
Controls	Electronic	Electronic	Electronic
Fan Speeds (Cool/Fan/Heat)	3/3/-	3/3/-	3/3/-
Low Voltage Start-Up			
Auto Cool Function			
Energy Save			
Sleep Mode	•		•
Filter Check	•		•
24 Hour On/Off Timer	•	•	•
Remote Control	Full-Function	Full-Function	Full-Function
Air CFM (High/Med/Low)	380/270/160	485/355/205	500/350/205
Air Direction Control	4-Way	4-Way	4-Way
Fresh Air/Exhaust Vent/Closed	No/No/Yes	No/No/Yes	No/No/Yes
Filter Type	Antimicrobial	Antimicrobial Mesh	Antimicrobial
Filter Access	Mesh Slide-Out	Slide-Out	Mesh Slide-Out
Cabinet Louvers	Slide-Out	Silde-Out	Slide-Out
Window Mounting Kit	Easy Mount/High	Easy Mount/High	Easy Mount/High
	casy Mount/ High	Easy Mount/ High	Easy Mount/ High
Dimensions			
A-Cabinet Height	20-1/4"	20-1/4"	20-1/4"
B-Cabinet Width	14-1/5"	14-1/5"	14-1/5"
C-Cabinet Depth (with Front)	23" (24-1/2")	23" (24-1/2")	23" (24-1/2")
D-Window Height (Min./Max.)	21-1/2"/40"	21-1/2"/40"	21-1/2"/40"
E-Window Width	15-1/2"	15-1/2"	15-1/2"
F-Max. Wall Thickness	8-1/2"	8-1/2"	8-1/2"
Carton Height	24-1/2"	24-1/2"	24-1/2"
Carton Width	18"	18"	18"
Carton Depth	26-1/2"	26-1/2"	26-1/2"
Unit Weight	83 Lbs.	92 Lbs.	93 Lbs.
Shipping Weight	98 Lbs.	107 Lbs.	108 Lbs.
UPC (0-12505)	27202-8	27203-5	27204-2

INSTALLATION

The following dimension and cutout information is for planning purposes only. For complete installation details consult manual packed with product, ordownload manual at Customer Service, online at frigidaire.com.



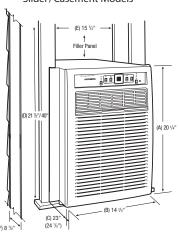
(A) 5-15P

Dehumidifier Models





Slider/Casement Models





Specifications subject to change.

frigidaire.com



FULL ONE-YEAR WARRANTY

Every Electrolux Major Appliances room air conditioner is guaranteed to be free of materials defects or component malfunctions. Electrolux Major Appliances will repair, without charge, any problem that occurs during the first year after original date of purchase.*

LIMITED 2ND-5THYEAR WARRANTY

Sealed Refrigeration System

Electrolux Major Appliances will provide a replacement for any defective part(s) in the Sealed Refrigeration System (compressor, condenser, evaporator and tubing) that breaks due to defects in materials or workmanship (not consumer abuse), for the second through fifth years from original date of purchase.* Diagnostic, transportation and labor costs which are required because of service are the responsibility of the consumer.

*Some restrictions may apply for Alaska.

This warranty is provided by Electrolux Major Appliances North America, a division of Electrolux Home Products Inc. in the U.S.A., and in Canada by Electrolux Canada Corp.

For complete warranty details, please refer to your Owner's Manual.

High standards of quality at Electrolux Major Appliances mean we are constantly working to improve our products. We reserve the right to change specifications or discontinue models without notice.

PARTS AND SERVICE

Wherever you live or move in the U.S.A., our national network of authorized independent service companies provide prompt, professional repair service. To maintain warranties, always ask for Electrolux Major Appliances Genuine Renewal Parts.





USA

Electrolux Major Appliances, North America 250 Bobby Jones Expressway Martinez, GA 30907 1-800-FRIGIDAIRE frigidaire.com

CANADA

Electrolux Canada Corporation 5855 Terry Fox Way Mississauga, ON L5V 3E4 1-800-265-8352



Every Frigidaire® appliance is backed by the global strength of the Electrolux Group, the world's largest manufacturer of kitchen and cleaning appliances.