Haier.

QUICK START GUIDE

Loading



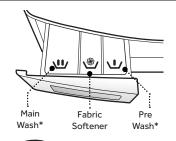
Illustration represents maximum load for a wash-only cycle. Do not pack the drum to full capacity.

Max Wash & Dry Load



Illustration represents maximum load for combination wash and dry cycle. Fill halfway with dry clothes to leave sufficient room for clothes to tumble freely. Leave additional room when loading wet clothes.

Detergent Dispenser

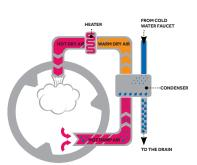




*Use only powdered HE detergent when pre-wash option is selected.

Condensing Drying System

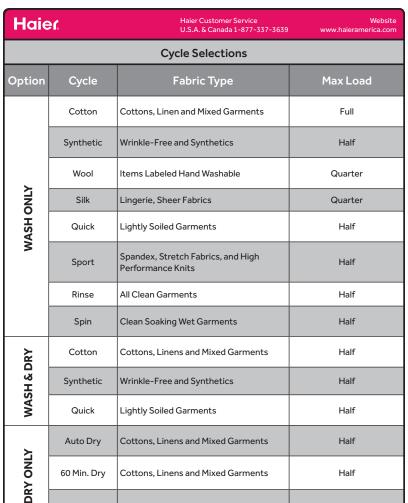
The condenser is the major component of the drying mechanism, and relies on cold water to function. The unit cannot dry clothes unless connected to a cold water faucet. Failure to do so may also result in damage to the unit.



Auto-Lock Door

This washer has a self-locking door that unlocks 3 minutes after the machine has stopped. The door will not open until this time has elapsed.

MINUTES



Cottons, Linens and Mixed Garments

Cottons, Linens and Mixed Garments

Half

Quarter

60 Min. Dry

Touch Up