

OAC-U – MicroSet Ultrasonic Low Voltage Ceiling Sensor

Catalog#	Prepared by					
Project	Date					
Comments	Туре					

Overview

The MicroSet Ultrasonic Low Voltage Occupancy Sensing Ceiling Sensor is a motion sensing lighting control that is used for energy savings and convenience.

Features

- MicroSet self-adjusting time delay and sensitivity
- Optional built-in light level sensor
- Optional BAS/HVAC isolated relay
- Products tested to NEMA WD 7 2011 Occupancy Motion Sensors Standard
- Selectable Walk-Through Mode
- Dual Relay control









Specifications

Technology	Ultrasonic (US)							
Power	Input							
Requirements	10-30 VDC from Greengate Switchpack or Greengate system							
	Maximum current needed is 25mA per sensor Output							
	Open collector output to switch up to ten Greengate Switchpacks							
	BAS with Isolated Form C Relay in (-R) model							
	Isolated Form C Relay Ratings: 1A 30 VDC/VAC							
Time Delays	Self-adjustable, 15 seconds/test (10 minutes Auto), or Selectable 5, 15, 30 minutes, or Zero Time Delay							
Coverage	500, 1000, and 2000 sq. ft. (56 ft. x 16 ft. corridor)							
Light Level Sensing (-R Models)	0 to 300 foot-candles							
Operating	Temperature: 32°F - 104°F (0°C - 40°C)							
Environment	Relative humidity: 20% to 90%, non-condensing							
	For indoor use only							
Housing	Durable, injection molded housing. Polycarbonate resin complies with UL 94V-0							
Size	1.42"H x 4.5"W (36.068mm x 114.3mm)							
Mounting	Mounts directly to ceiling tile, to a 4" square box and round mud ring or to 4" octagon box							
LED Indicators	Green LED for Ultrasonic detection							
Standards	FCC Compliant cULus Listed RoHS Compliant							

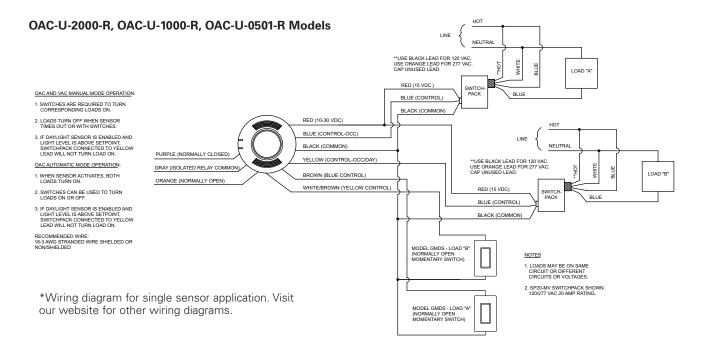
Description/Operation

The ultrasonic sensor uses the Doppler principle. It produces a low intensity, inaudible sound and detects changes in sound waves caused by motion, such as walking into the room, reaching for the telephone, or turning in a chair. They are volumetric in nature and therefore not line-of-sight dependant. Since they fill the space with these sound waves, they are excellent in bathrooms with stalls, enclosed hallways, or other oddly shaped rooms. In addition, they are much more sensitive to smaller motions. The sensor includes self-adaptive technology that continuously self-adjusts sensitivity and Time Delay in real-time, maximizing the potential energy savings that are available in the particular application. In Automatic On Mode, the lights turn ON when a person enters the room. In Manual On Mode (-R model only), the lights are turned ON by activating a momentary switch (model # GMDS-*) that is connected to the sensor. The MicroSet Ultrasonic Low Voltage Ceiling Sensor has an ambient light level sensor. When enabled, the daylighting feature (-R models only) prevents lights from turning ON when the room is adequately illuminated by natural light.

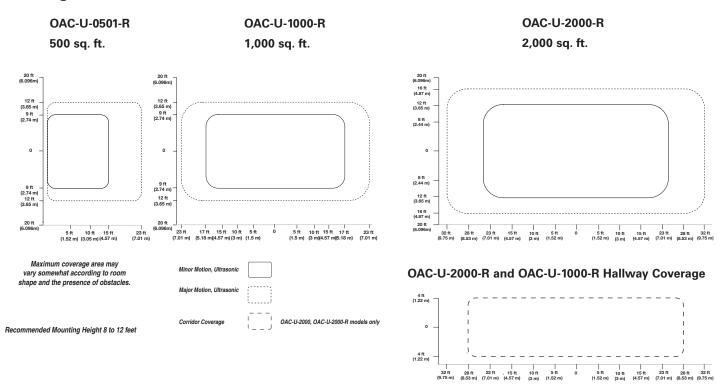
Applications

- Conference Rooms
- Open Office Areas
- Restrooms (With Partitions)
- Restrooms (Non Partitioned)
- Hallways
- Other Indoor Office Spaces

Wiring Diagrams



Coverage



^{*} When creating a sensor coverage layout in a cubicle space, best practice is the use the minor motion coverage pattern as maximum coverage area. Results may vary based on cubicle height and ceiling height. (Cubicle wall height should not exceed 71 inches).

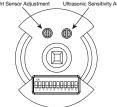
Controls

DIP Switch Legend

	Time I	Delay		Activ	ation .		Not Used	Walk-Throu	ugh Mode	LED	s	Overrio	de	Sweep		Full/Half Logi		HVAC/Tracking		Zero Time Delay	
			Relay	1	Relay 2	2															
DIP Switch	1	2		3		4	5		6		7		8		9		10	11	1	12	
Auto*	•	-	Auto	•	Auto	•		Disable	•	Enable	•	Disable	•	Disable	•	Full	•	Disable	•	Disable	•
5 Minutes	•	_	Manual	_	Manual	_		Enable	_	Disable	•	Enable	_	Enable	_	Half	_	Enable	_	Enable	_
15 Minutes	_	-	(-R model	only)	(-R model	only)		•		•						(-R mode	l only)	(-R mod	el only)		
30 Minutes	_	_	`	,	•	,										,	,		,		
	Daylight Sensor Adjustment Ultrasonic Sensitivity Adjustment																				

*Self-Adjusts to 10 min. user mode

Default =



Ordering

Catalog #	Maximum Room Size	Field of View	Frequency	Features
OAC-U-2000-R	2,000 sq. ft. (56 ft x 16 ft corridor)	Two Way (360°)	32 kHz	w/ BAS Relay & Daylight Sensor
OAC-U-2000	2,000 sq. ft. (56 ft x 16 ft corridor)	Two Way (360°)	32 kHz	
OAC-U-1000-R	1,000 sq. ft.	Two Way (360°)	32 kHz	w/ BAS Relay & Daylight Sensor
OAC-U-1000	1,000 sq. ft.	Two Way (360°)	32 kHz	
OAC-U-0501-R	500 sq. ft.	One Way (180°)	40 kHZ	w/ BAS Relay & Daylight Sensor
OAC-U-0501	500 sq. ft.	One Way (180°)	40 kHz	

Eaton 1000 Eaton Boulevard Cleveland, OH 44122 United States Eaton.com

Eaton's Cooper Controls Business 203 Cooper Circle Peachtree City, GA 30269 coopercontrol.com

© 2014 Eaton All Rights Reserved Printed in USA Publication No. ACC141058 January 20, 2015

Eaton is a registered trademark.

All other trademarks are property of their respective owners.

