Panel Mounted Fuse Holders for ¹%₂" x 1 %₆" to 1 ½" Fuses

HPF



#10 wire max for solder connection

Specifications

Description: Standard fuse holders with *screw-type knob* for 1%2" x 1%6" to 1%2" Fuses.

Dimensions: See Dimensions illustration.

Agency Information: CE, UL Recognized, Guide IZLT2, File E14853; CSA Certified, Class 6225-01, File 47235.

Flammability Rating: UL 94HB.

Terminals: Combination ¼" quick-connect/solder terminals.

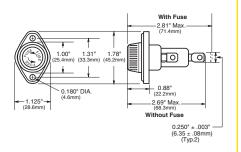
Catalog Numbers

Catalog Numbers	Amp Ratings	Volts	Fuse Description
HPF	30 ²	600	1 ½" (38.1mm)
HPF-C	30 ³	600 ³	1 ½" (38.1mm) clear knob.
HPF-L	5	600	BBS, 13/2" x 1 3/" fuses.
HPF-EE	15	600	SC 0-15, 13/2" x 1 5/6" fuses.
HPF-JJ	20	600	SC 20, 13/2" x 1 13/2" fuses.
HPF-FF ¹	30 ²	480	SC 25 & 30, 13/2" x 1 5/4" fuses.
HPF-RR	30 ²	600	KTK-R, LP-CC & FNQ-R
			Class CC fuses.
HPF-WT	30 ²	600	Splash-proof knob. 13/2" x 1 1/2"
			(38.1mm)

¹ No CSA Certification

² 20A max when used with quick-connect terminals. ³ HPF-C ratings for CSA-15A, 250V

Dimensions - in (mm)



HPS



Specifications

Description: Standard fuse holders with *bayonet-type knob* for ¹%²" x 1%⁶" to 1%" fuses.

Dimensions: See Dimensions illustration.

Agency Information: CE, UL Recognized, Guide IZLT2, File E14853; CSA Certified, Class 6225-01, File 47235.

Flammability Rating: UL 94HB.

Terminals: Combination ¹/₄" quickconnect/solder terminals.

Catalog Numbers

Catalog	Amp		
Symbol	Ratings	Volts	Fuse Description
HPS	30 ^{2 3}	600	¹ ‰2" x 1 ½"
HPS-L	5	600	BBS, ¹ % ₂ " x 1 %" fuses.
HPS-EE*	15	600	SC 0-15, ¹³ / ₂ " x 1 ⁵ / ₆ " fuses.
HPS-JJ*	20	600	SC 20, 13/2" x 1 13/2" fuses.
HPS-F-EE1	15	600	Sleeve on body, leaded for
			¹ %2" x 1%6" fuses.
HPS-FF*1	30 ²	480	SC 25 & 30, 13/2" x 1 %" fuses.
HPS-RR*1	30 ²	600	KTK-R, LP-CC, FNQ-R Class
			CC fuses.

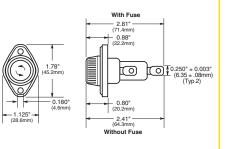
*-EE, -JJ, -FF and -RR versions are UL Recognized for applications requiring branch circuit protection.

No CSA Certification

² 20A max when used with quick-connect terminals.

³ HPS rated at 250V for CSA

Dimensions - in (mm)





Specifications Description: Standard fuse holders with *bayonet-type knob* for 1½" x 1½"

Dimensions: See Dimensions illustrations.

Agency Information: CE, UL Recognized, (Guide IZLT2, File E14853).

Flammability Rating: UL 94V0 - fuse holder body UL 94HB - Knob.

Catalog Numbers

fuses.

Catalog Numbers	Amp Ratings	Volts	Fuse Description
HPG*	30 ¹	600	¹ %2" x 1 ½" fuses
HPG-EE*	15	600	SC 0-15, 13/2" x 1 5/6" fuses.
HPD**	30 ¹	600	¹³ / ₂ " x 1 ½" fuses

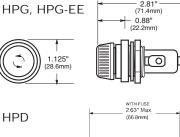
¹ 20A max when used with quick-connect terminals.

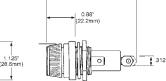
*HPG and HPG-EE has combination ^¼" quick-connect/solder terminals on both side (load) and rear (line) terminals. **HPD has combination ^¼" quick-connect/solder terminal on

side (load) terminal only. Rear (line) terminal is %" shorter than HPG. Rear terminal solder only.

Dimensions - in (mm)

Data Sheet: 2108





 $\overline{\circ}$

Data Sheet: 2113