

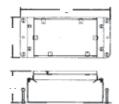
# **Recessed Service Floor Boxes**

#### 664 Series Floor Box



Cat. No.	Description	Std. Ctn.	
664-SC	Stamped-Steel Box which Accepts Two Plates, One Duplex Plate Provided		
664-CI	Cast-Iron Box which Accepts Two Plates, One Duplex Plate Provided	4	
664-S	Shallow Stamped-Steel Box which Accepts Two Plates, One Duplex Plate Provided		

When ordering a 664 Series box, the cover must be ordered separately, see page C48 For communications accessories, see page C84  $\,$ 



### **Engineering Data — 664 Series**

### Multiple-Service Floor Boxes for Power, Communications and Data

Multiple-service floor boxes deliver power, communications and data from standard conduit with no exposed service fittings. Result: Open office planning flexibility. Ideal for the modern office with workstations that have power, communications and data equipment.

Power receptacles and low-voltage connections can be enclosed underfloor in either steel or cast-iron bodies. Galvanized 14-gauge steel boxes are provided with knockouts from 3/4 in. to 1-1/4 in. Cast-iron bodies have threaded openings for 3/4 in. and 1 in. conduit.

- Two-compartment boxes are available in three types: stamped steel (664-SC), shallow (664-S) and cast iron (664-Cl)
- Durable nonmetallic covers include a steel reinforcement plate for added strength
- New! Metallic covers in solid brass and aluminum provide aesthetics
  and durability
- Four leveling screws enable quick leveling to desired concrete depth
- · Cover flange self-levels with the finished floor for easy installation







Cat. No.	Dimensions (in.)			Before Bour Adi	After Pour Adj.	Maximum Capacity	Standard Conduit			Conduit KOS		Covers
	Α	В	С	(in.)	(in.)	(cu. in.)	-		W/O Bushing	Sides	Bottom	
664-SC	3-3/4	4-11/16	10-1/4	2-1/2	3/4	24 per gang 90 total	-	_	_	(4) 1in. – 1-1/4 in. (4) 3/4	None	664-CST Series
664-CI	3-3/4	5-3/32	9-15/16	2-1/2	3/4	24 per gang 90 total	(4) 3/4 in. (4) 1 in.	1	1-1/2	_	_	664-CST Series
664-S	2-7/8	4-11/18	10-1/4	1-1/2	3/4	16.5 per gang 70 total	-	_	_	(6) 3/4 in.	None	664-CST Series



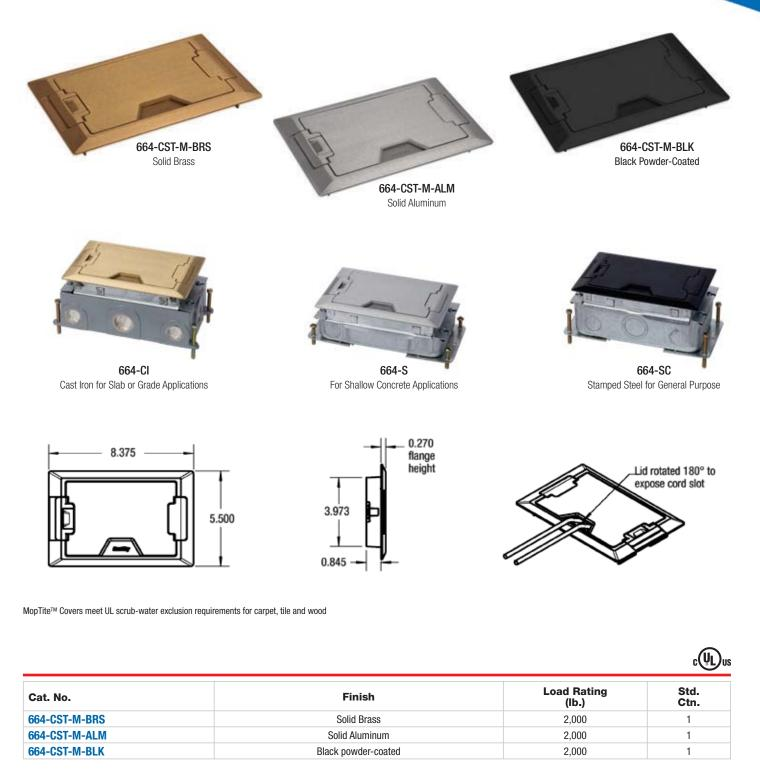




# Floor Boxes

## **Recessed Service Floor Boxes**

**Metallic Covers for 664 Series Floor Boxes** 









Std.

Ctn.

4

# **Recessed Service Floor Boxes**

#### Nonmetallic Covers for 664 Series Floor Boxes


Cat. No.

664-BP

664-GP

- Duplex receptacle face plate for 664 Series floor box for additional power service
- Does not include duplex
- Device plates 664-SC and 664 Cl



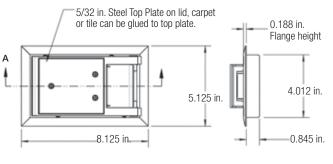


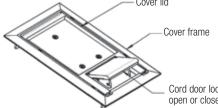
Description

664-CST-SW-BRN



664-CST-SW-GRY



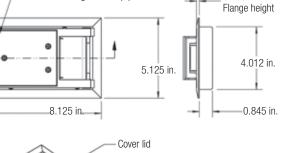


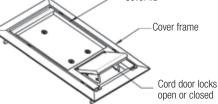
MopTite<sup>™</sup> covers meet UL scrub-water exclusion requirements for carpet, tile and wood

Cat. No.	Colour	Load Rating (lb.)	Std. Ctn.
664-CST-SW-GRY	Grey	1,500	1
664-CST-SW-BRN	Brown	1,500	1
664-CST-SW-BGE	Beige	1,500	1
664-CST-SW-BLK	Black	1,500	1

Material: Polycarbonate with 5/32 in. steel plate (see page C47 for metallic cover options)

C48





֍֎




664-RP **Duplex Receptacle Plate** Caution: When using the center side KOs, all 664 plates must be assembled to the box prior to installing the conduit

#### **Device Plates – 664-S**

Blank Plate

**GFCI Receptacle Plate** 



#### Wire Tunnel for 664 Series

• Wire tunnel for protecting electrical connections between the two duplex receptacles when the box is used for power/power





Cat. No.	For Use With	Std. Ctn.	
664-WT	664 and 664-CI Floor Boxes	4	
664-S-WT	664-S Floor Box	4	



664-CST-SW-BLK



664-CST-SW-BGE

Thomas&Betts A Member of the ABB Group

