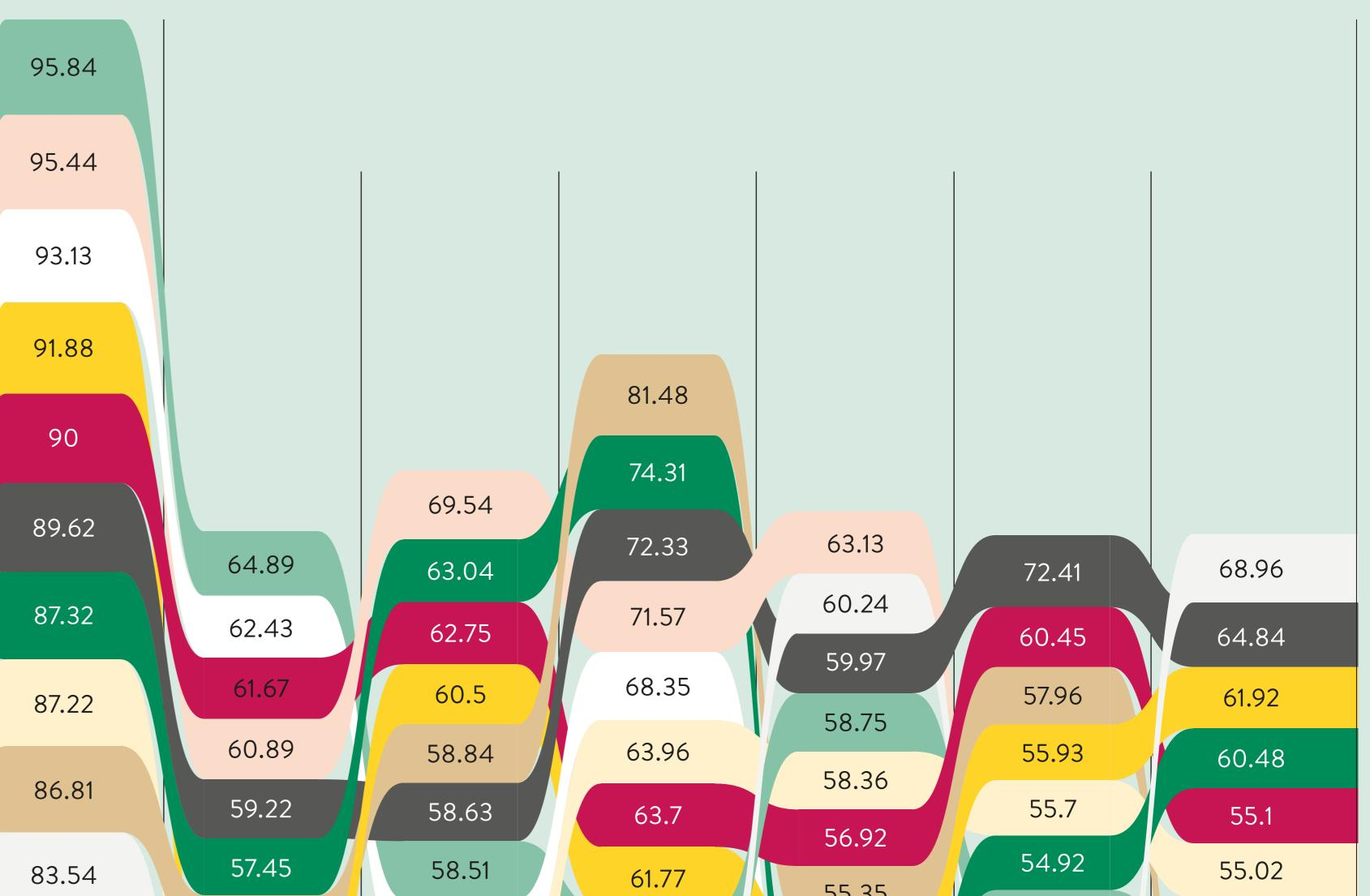
WORLD'S MOST INNOVATIVE COUNTRIES

TOP 10 MOST INNOVATIVE COUNTRIES

GLOBAL INNOVATION INDEX MEASURES EVERYTHING FROM POLITICS AND INVESTMENT TO ONLINE CREATIVITY AND EDUCATION. SCORES OUT OF 100

| SWITZERLAND 68.3 | | | 69.54 | 74.31 | | | | |
|-------------------|---------------------------|----------------------------------|------------------------------|--------------------------|----------------------------|------------------------------------|--------------------------------|--|
| UK 62.42 | 89.62 | 64.89 | 63.04 | 72.33 | 63.13 | 72.41 | 68.96 | |
| SWEDEN 62.4 | 87.32 | 62.43 | 62.75 | 71.57 | 60.24 | 60.45 | 64.84 | |
| NETHERLANDS 61.58 | 87.22 | 61.67 | 60.5 | 68.35 | 59.97 | 57.96 | 61.92 | |
| US 60.1 | 07.22 | 60.89 | 58.84 | 63.96 | 58.75 | 55.93 | 60.48 | |
| FINLAND 59.97 | 86.81 | 59.22 | 58.63 | 63.7 | 58.36 | 55.7 | 55.1 | |
| SINGAPORE 59.36 | 83.54 | 57.45 | 58.51 | 61.77 | 56.92 | 54.92 | 55.02 | |
| IRELAND 59.13 | | 54.03 | 55.71 | 61.51 | 55.35 55.26 | 51.89 | 52.99 | |
| LUXEMBOURG 59.02 | | 51.72 | 54.86 | 56.23 | 53.59 | 51.47 | 52.18 | |
| DENMARK 57.7 | | 50.05 | 54.23 | | 49.71 | 49.06 49.06 | 47.81 | |
| | | 40.84 | | | | 47.00 | 41.71 | |
| | Political environment | Research and development | Ecological sustainability | Trade and competition | Knowledge absorption | Knowledge diffusion | Online creativity | |
| | Regulatory environment | Tertiary education | General infrastructure | Investment | Innovation linkages | Knowledge impact | Creative goods and services | |
| | Business environment | Education | ICTs | Credit | Knowledge workers | Knowledge creation | Intangible assets | |
| | INSTITUTION | HUMAN CAPITAL AND RESEARCH | INFRASTRUCTURE | MARKET SOPHISTICATION | BUSINESS SOPHISTICATION | KNOWLEDGE & TECHNOLOGY TOOLS | CREATIVE OUTPUTS | |
| | | INNOVATION INPUT SUB-INDEX | | | | | INNOVATION OUTPUT SUB-INDEX | |



GLOBAL INNOVATION INDEX FRAMEWORK

Source: World Intellectual Property Organization (WIPO) 2015




70 -

MORE INNOVATIVE NATIONS TEND TO EXPERIENCE HIGHER GDP PER CAPITA, THOUGH LUXEMBOURG AND SINGAPORE ARE TWO EXCEPTIONS

POPULATION


TOP 10 COUNTRIES FOR IP FILING ACTIVITY, 2014





GLOBAL INNOVATION INDEX RANKINGS

SWITZERLAND, SWEDEN AND THE UK HAVE STAYED IN THE TOP THREE FOR THE PAST THREE YEARS



Source: WIPO