## ACCURATE LOCK & HARDWARE

AMERICAN CRAFTED SINCE 1972

## **GS87 SERIES**

7

8

GLASS PATCH MORTISE SETS FOR SLIDING DOORS

## Sleek, Sophisticated & Space Saving

#### **GS87 SERIES**

The GS87 Glass Patch Mortise Set for Sliding Doors is a modern solution designed to maximize capacity and transparency in any room. The GS87 is offered as a complete package including lock body, patch assembly, and levers with emergency egress features that allow the inside handle to retract the deadbolt while pulling the door open in one continuous operation.

#### **GS87-3 FUNCTION WITH 72L LEVER**

## **GS87** Series

#### **GLASS PATCH MORTISE SETS FOR SLIDING DOORS**

• Offered as a complete package including lock body, thumb turn (emergency release when applicable), patch assembly and levers

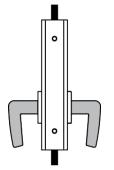
- Standard set up is for 2" backset onto 1/2" thick tempered glass
- Custom options available including: other backsets, other door thicknesses, custom anodized aluminum finishes/colors
- Glass Patch and Dry Wall Strikes specified and sold separately.



## **GS87** Functions

6

5



11

GS87-0 PASSAGE

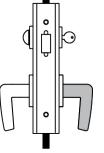
10

No latch bolt or deadbolt.

9

8

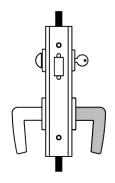
Rigid levers either side.



GS87-3 **ENTRY** Sliding door lock with emergency egress.

Inside lever retracts deadbolt.

Deadbolt by key outside or turn piece inside.



GS87-3i **ENTRY WITH INDICATOR** 

3

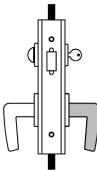
Sliding door lock with emergency egress.

2

1

Inside lever retracts deadbolt.

Deadbolt by key outside or turn piece inside (with indicator).



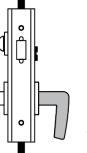
#### **GS87-3ST CLASSROOM DEADLOCK**

Sliding door lock with emergency egress.

Inside lever retracts deadbolt.

Deadbolt by key outside.

7

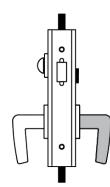


#### GS87-5 **PRIVACY**

Sliding door lock with emergency egress.

Inside lever retracts deadbolt.

Deadbolt by emergency release outside, turn piece inside.



4

#### GS87-5i **PRIVACY WITH INDICATOR**

Sliding door with emergency egress.

Inside lever retracts deadbolt.

Deadbolt by emergency release outside, turn piece inside.

2

11

10

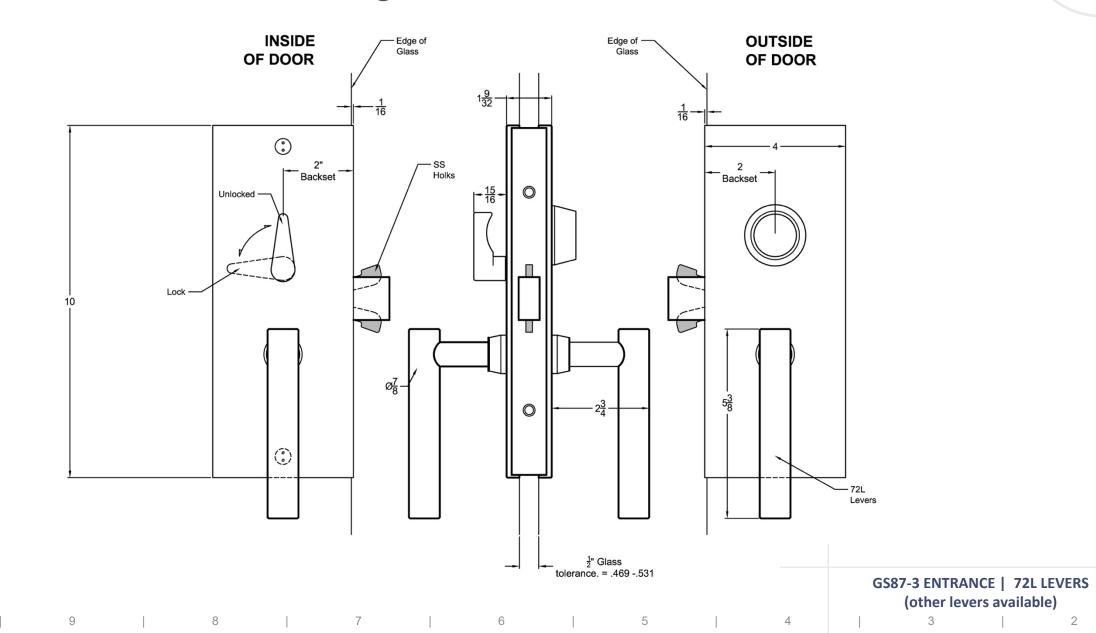
9

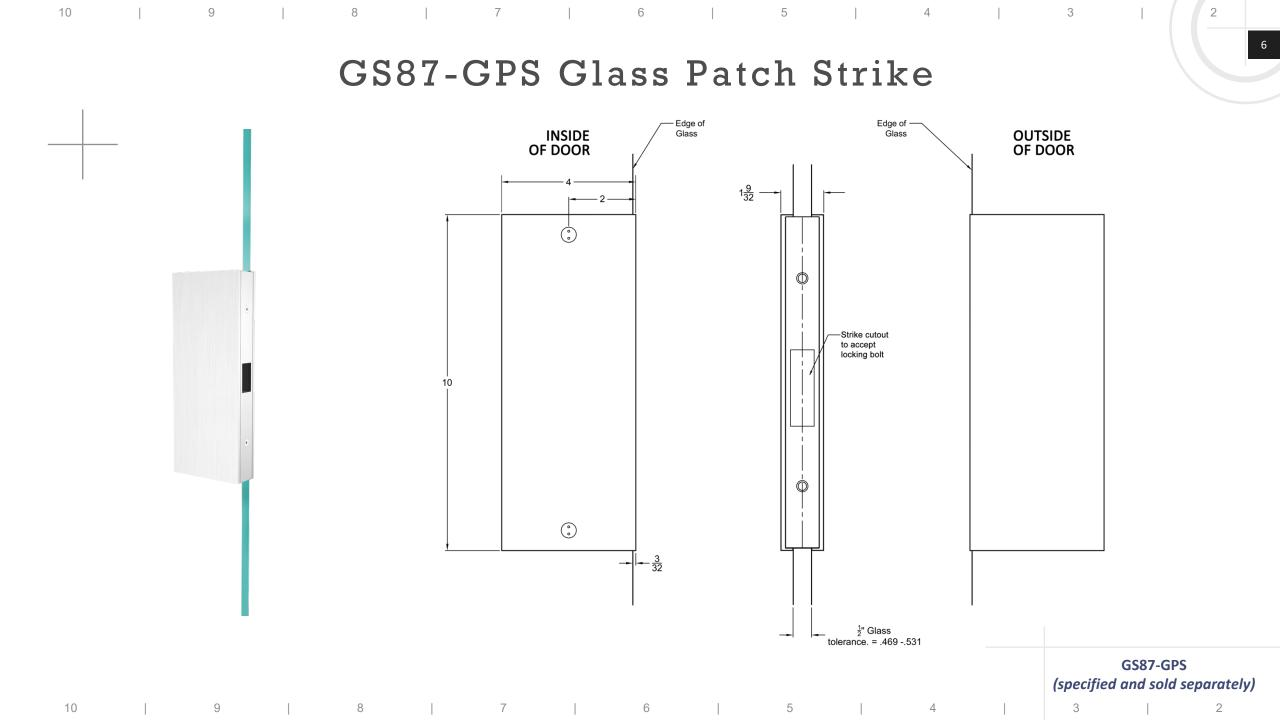
8

6

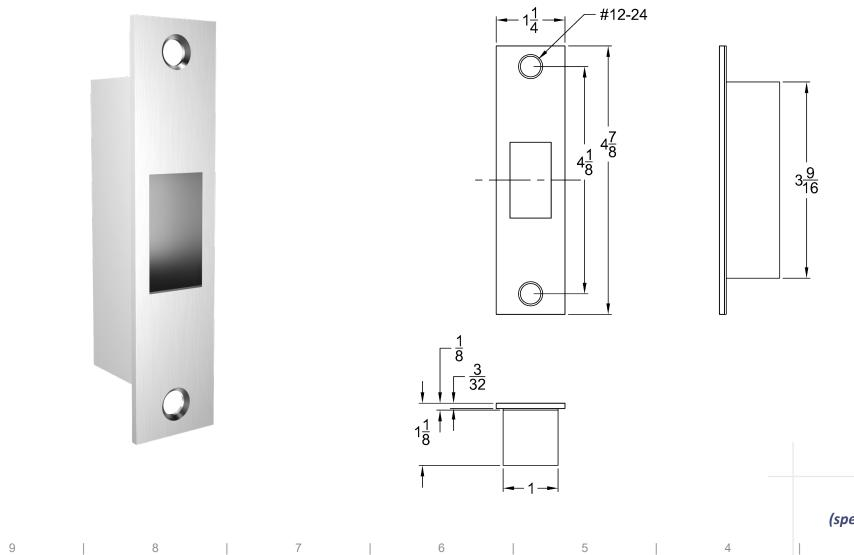
5

**GS87** Sliding Glass Patch Dimensions





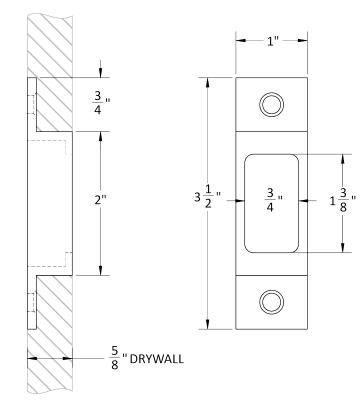
Standard Strike FOR USE WITH WOOD OR METAL DOOR JAMBS



STANDARD STRIKE (specified and sold separately)

## GS87-DWSTK Drywall Strike MOUNTS FLUSH TO THE DRYWALL

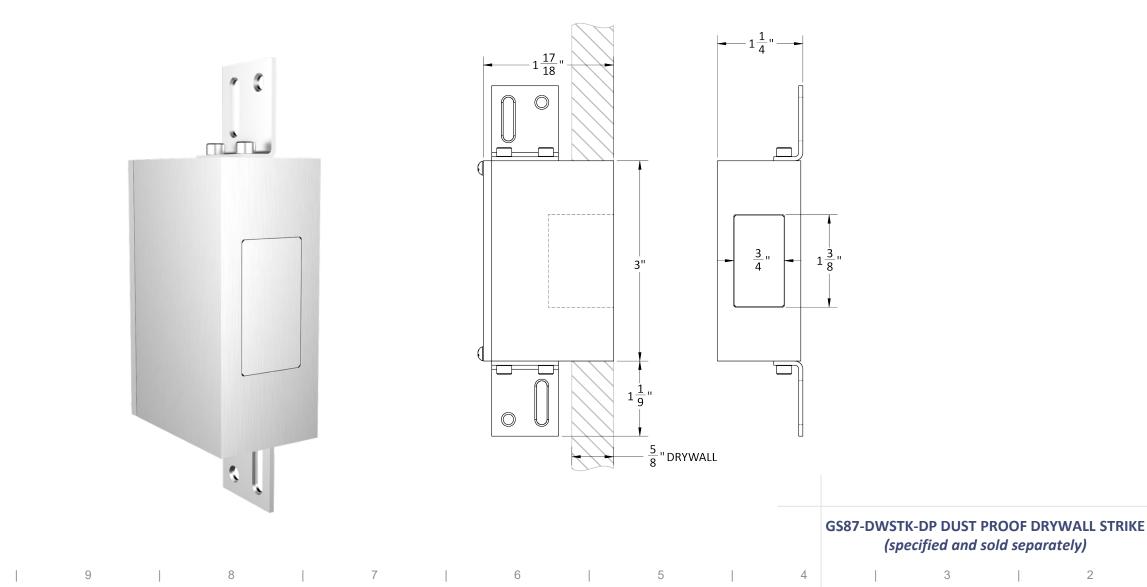




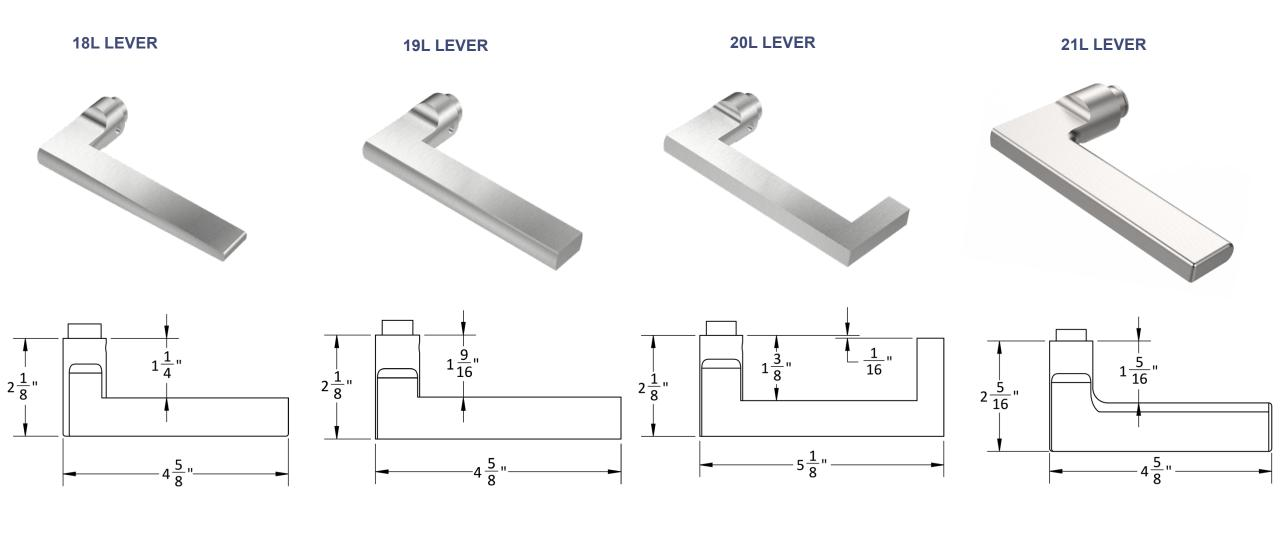
## GS87-DWSTK DRYWALL STRIKE (specified and sold separately)

4	1

## DWSTK-DP Dust Proof Drywall Strike FOR USE WITH DRYWALL | INSTALLED ON STUD (PRIOR TO SHEETROCK)



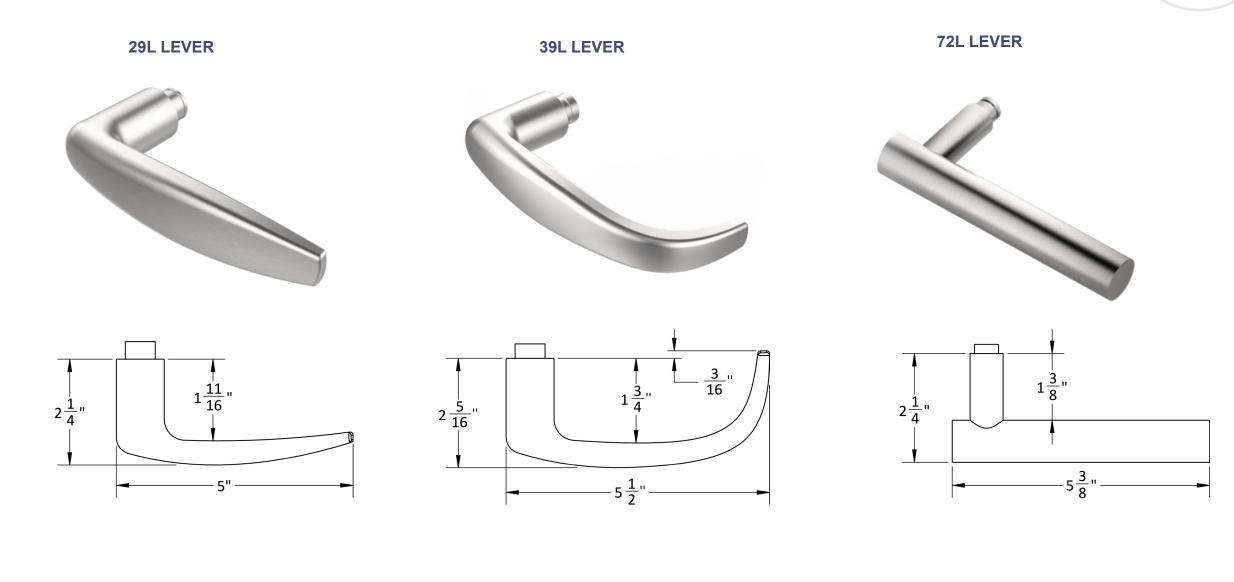
## Accurate Lever Trim Options



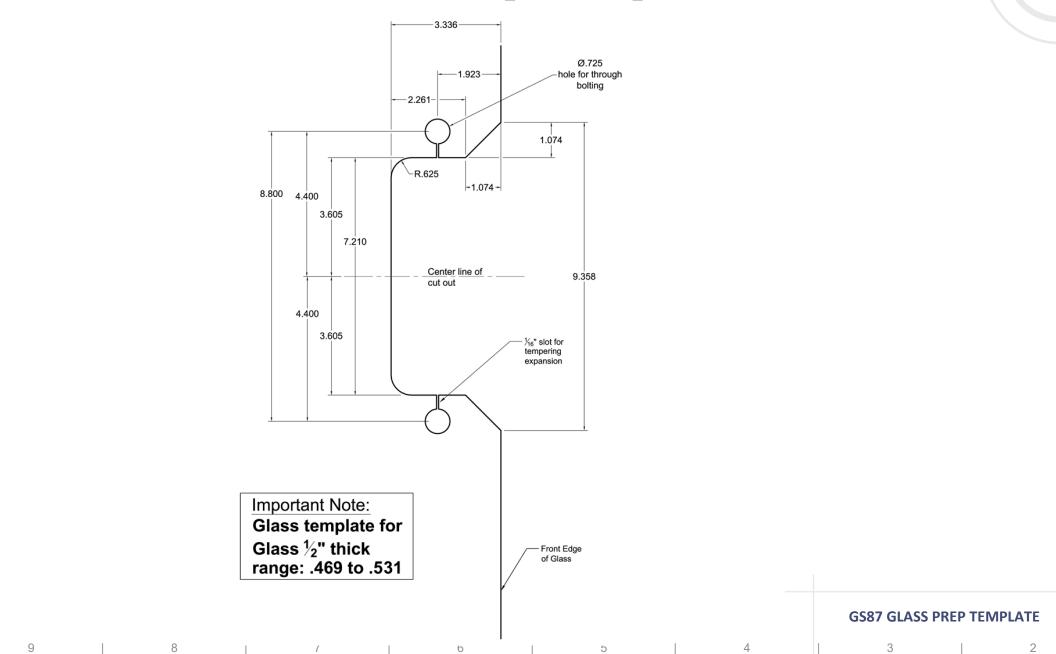
11 | 10 | 9 | 8 | 7 | 6 | 5 | 4 | 3 | 2

## Accurate Lever Trim Options

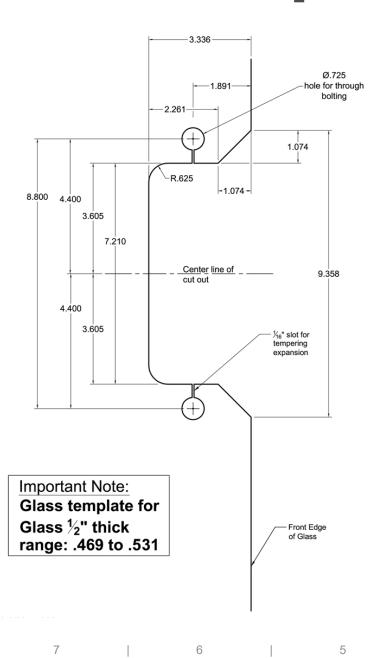
ļ



GS87 Glass Prep Template

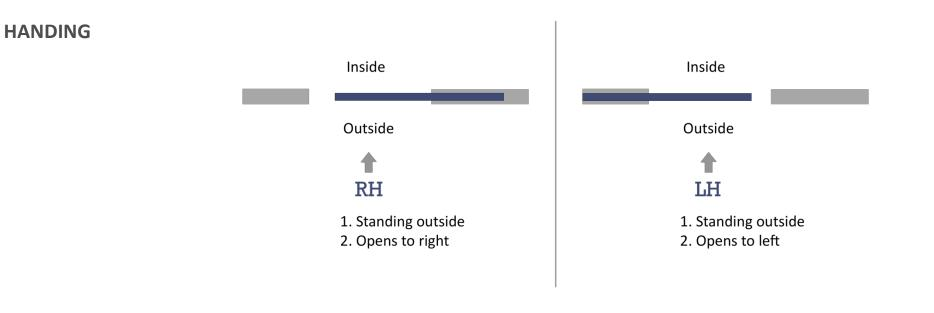


**GS87-GPS Glass Prep Template** 



GS87-GPS GLASS PREP TEMPLATE (specified and sold separately) 3 | 2

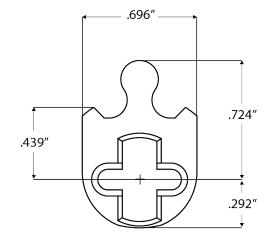
## HOW TO SPECIFY



#### **FINISHES**

US28, ESN, US19

Other finishes available, please <u>contact us</u> for assistance.



#### **CYLINDERS & KEYING**

GS87 Series accepts any standard American mortise cylinder. For details on required cams and compatibility with other manufacturers' cylinders, please visit: <u>Accurate Support</u>



#### **EXAMPLES**

Sliding Door Glass Patch Set | Entry | Matching Patch Strike E.g. GS87-3.2.72L.ESN.RH.1/2.GS87-GPS

Sliding Door Glass Patch Set | Privacy | Dust Proof Dry Wall Strike E.g. GS87-5.2.18L.US19.LH.1/2.GS87-DWSTK-DP

Sliding Door Glass Patch Set | Classroom Deadlock | Dry Wall Strike E.g. GS87-3ST.2.21L.US28.RH.1/2.GS87-DWSTK

#### **CUSTOM OPTIONS AVAILABLE**

• GS87 Series can be set up for levers by other manufacturers.

3

- Access control applications available.
- Strikes specified and sold separately.

11

10

8

9

1

7

6

5

4

2

### ACCURATE LOCK & HARDWARE MANUFACTURERS OF LOCKS AND CUSTOM ARCHITECTURAL HARDWARE

8 7

1 Annie Place | Stamford, CT 06902

P: 203.348.8865F: 203.348.5234E: sales@accuratelockandhardware.com

www.accuratelockandhardware.com

# AMERICAN CRAFTE

3 2