ACCURATE LOCK & HARDWARE AMERICAN CRAFTED SINCE 1972

8700/8800UL Listed Mortise Locks

STRONG, VERSATILE LOCKS FOR NARROW STILE DOORS

DESIGNED WITH STILE IN MIND

8700UL/8800UL NARROW BACKSET MORTISE LOCKS

11

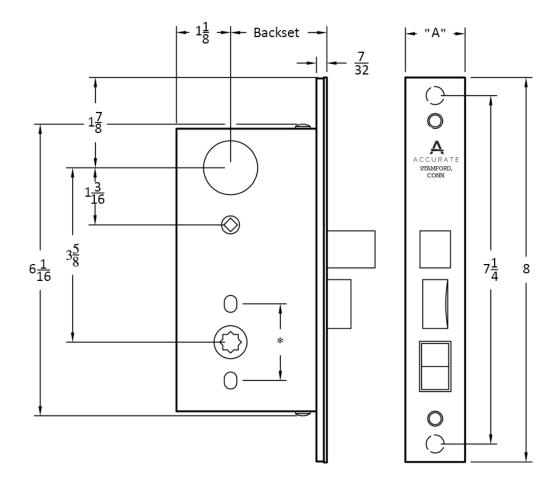
- Narrow backsets including $1^3/_4$ ", 2", and $2^1/_4$ " ideal for narrow stile doors (minimum 3" stile recommended)
- Featuring Emergency Egress (single-action egress): On functions with latch and deadbolts, activating the inside handle, will retract latch bolt and deadbolt simultaneously
- For lever x lever or knob x knob applications
- For use with Accurate's Levers or custom fitted for most manufacturers' sectional (rose) trim.*
- Compatible with SilentPac™ Lever Dampening Disc
- Available for upside down, European-style installation
- Can be customized for use on rabbeted doors (with standard or traditional style rabbeted kits)



8848UL ENTRY LOCK

* Please call for assistance when using escutcheons

8700UL/8800UL Series: Technical Details



BACKSET: 1 ¾", 2", 2 ¼"

A: 8800UL Series - $1^{1}/_{4}$ "

8700UL Series - 1"

CASE: Heavy gauge, plated steel

ARMOR FRONT: Wrought brass, bronze, or stainless steel, adjustable bevel, finished as required (see all finish options here).

LATCH BOLT: Brass, solid type $\frac{3}{4}$ " throw

DEADBOLT: Brass, 1" throw. (Other throw sizes available as a custom order. Please call for assistance.)

STRIKE: $4^7/_8$ " ASA

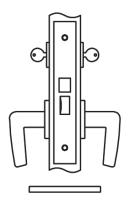
HUBS: Available in different sizes to be compatible with various trims.

THUMB TURN HUB: $^{3}/_{16}$ " (5mm) on the diamond

DUST BOX: Brass, stainless steel or oil rubbed bronze

^{*} To accommodate through-bolting 1 ½" to $1^{11}/_{16}$ " center to center

8700UL/8800UL Series: Functions

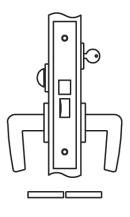


8722UL/8822UL STORE DOOR (ANSI SERIES 1000-F14)

Latch bolt by lever either side.

Deadbolt by key either side.

No emergency egress.

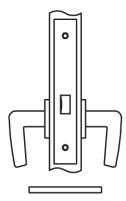


8724UL/8824UL DORMITORY (ANSI SERIES 1000-F13)

Latch bolt by lever either side.

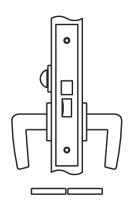
Deadbolt by key outside, thumbturn inside.

A turn of the inside lever retracts latch and deadbolt simultaneously, automatically unlocking outside lever.



8725UL/8825UL PASSAGE AND CLOSET LATCH (ANSI SERIES 1000-F01)

Latch bolt by lever either side.



8739UL/8839UL PRIVACY BEDROOM OR BATHROOM (ANSI SERIES 1000-F19)

Latch bolt by lever either side.

Deadbolt by turn piece inside, optional emergency key outside.

A turn of inside lever retracts latch and deadbolt simultaneously, automatically unlocking outside lever.

11

10

.

8

5

5

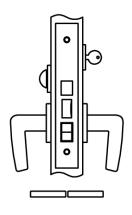
4

3

2

1

8700UL/8800UL Series: Functions



11

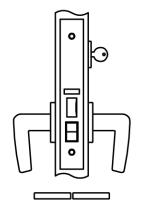
8748UL/8848UL ENTRANCE OR APARTMENT (ANSI SERIES 1000-F12)

Latch bolt by key outside and lever either side unless outside lever is locked by toggle action stop.

Deadbolt by key outside and turn piece inside.

Turning inside lever retracts latch and deadbolt simultaneously.

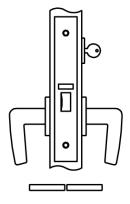
Outside lever remains locked until manually unlocked by toggle.



8756UL/8856UL ENTRANCE OR OFFICE

Latch bolt by key outside and lever either side unless outside lever is locked by toggle-action stop.

Auxiliary latch deadlocks latch bolt.



10

11

8759UL/8859UL STOREROOM OR CLOSET (ANSI SERIES 1000-F07)

Latch by lever inside and key outside.

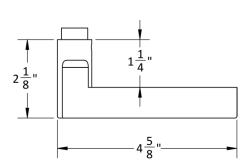
Outside lever always rigid.

Auxiliary latch deadlocks latch bolt.

Accurate Lever Trim

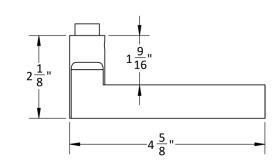






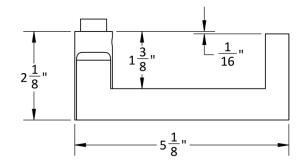
19L LEVER



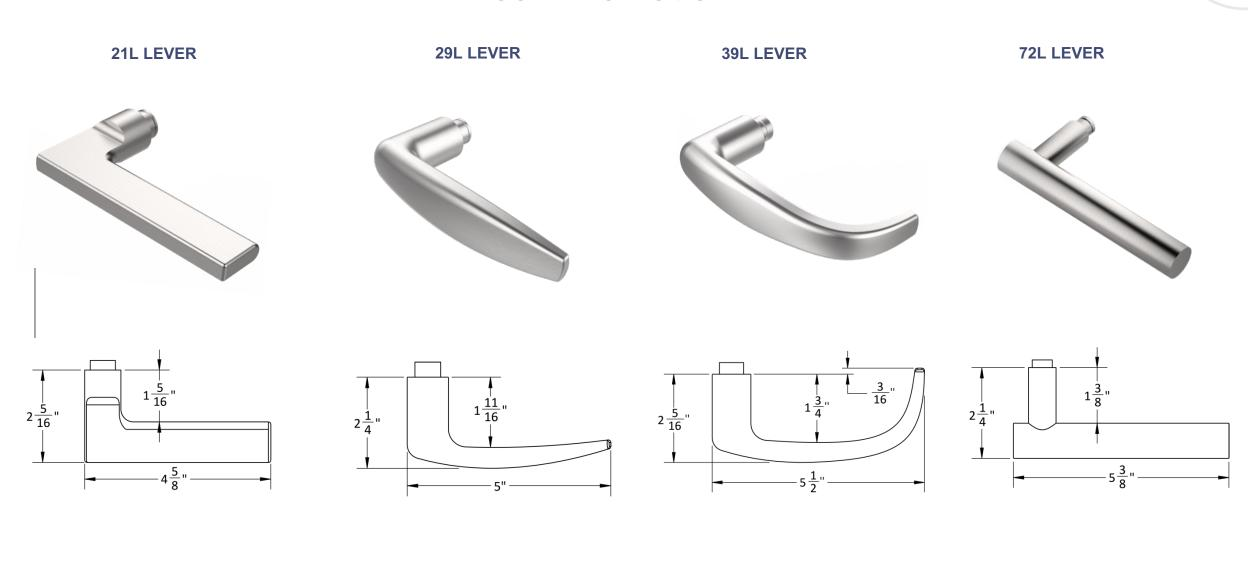


20L LEVER





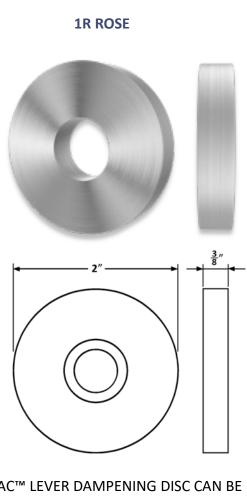
Accurate Lever Trim



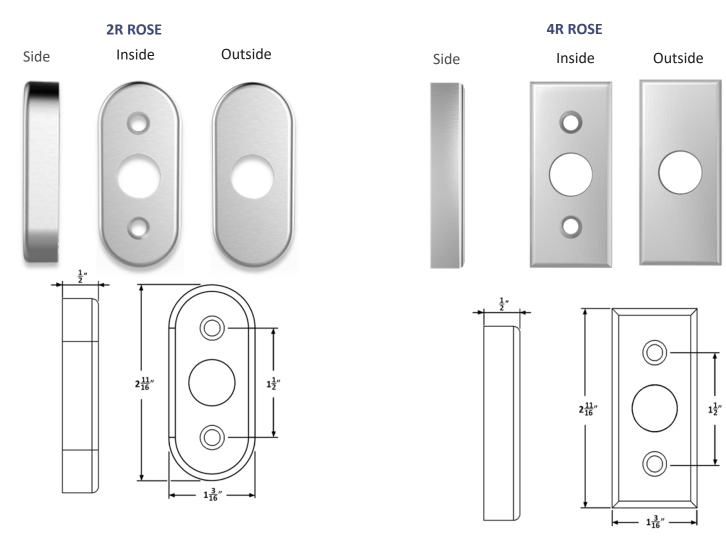
| 10 | 9 | 8 | 7 | 6 | 5 | 4

Accurate Rose Options

COMPATIBLE WITH ALL ACCURATE LEVERS



SILENTPAC™ LEVER DAMPENING DISC CAN BE SPECIFIED WITH THE 1R ROSE VISIT SILENTPACSOLUTIONS.COM



11

10

- 1

9

8

5

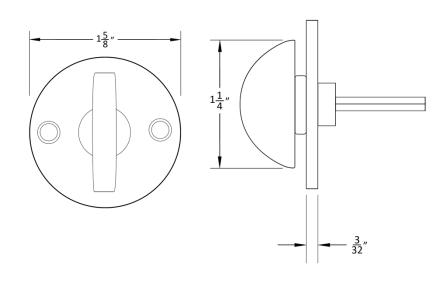
4

2

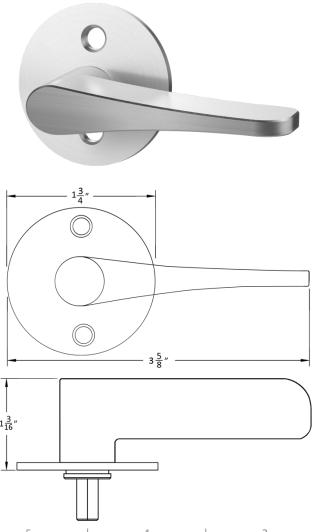
Accessories

GF1106 thumb turn





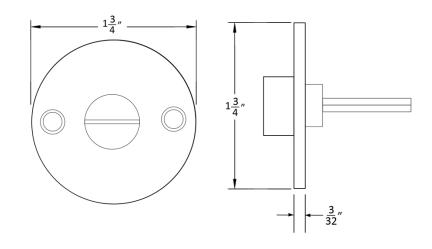
7200ADA thumb turn



Accessories

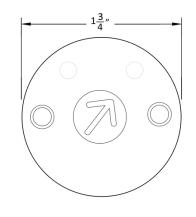
7200ER Emergency Release Trim

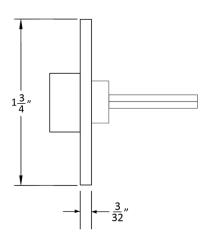




7200ER Emergency Release Trim with Occupancy Indicator



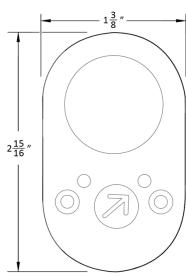




Accessories

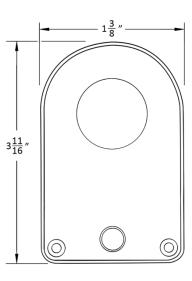
7200Ci Cylinder indicator





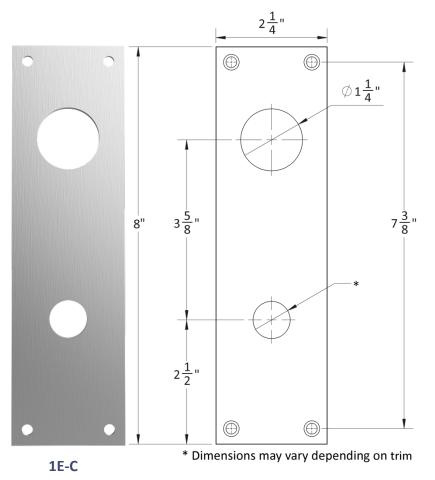
7200SCi Cylinder indicator



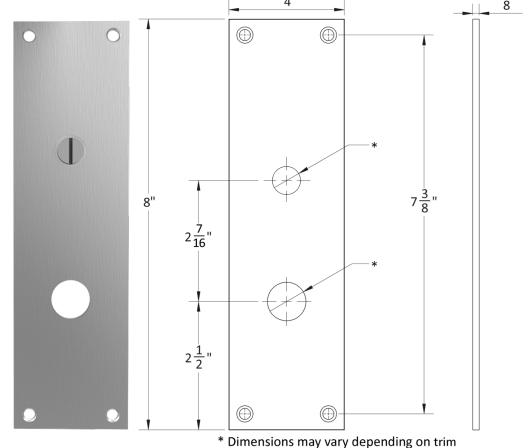


11

Accurate Escutcheons: 1E



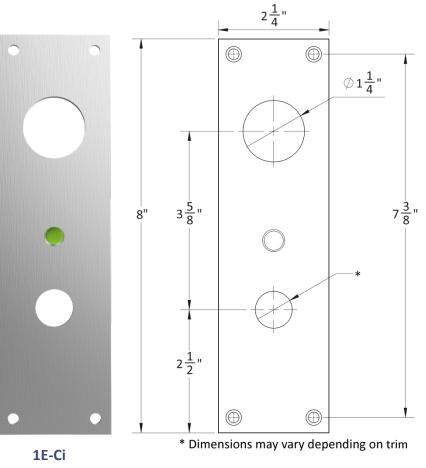
Cylinder Cutout



1E-ECoin emergency release

10

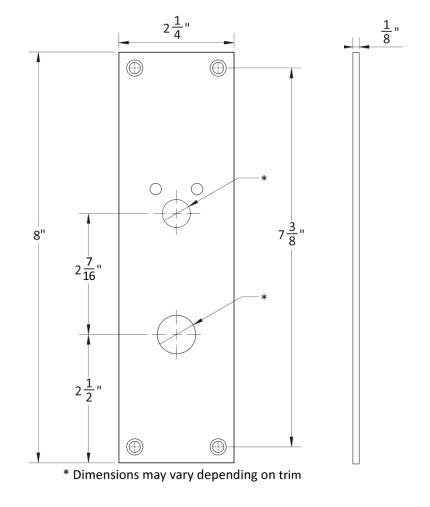
Accurate Escutcheons: 1E



Cylinder Cutout with indicator



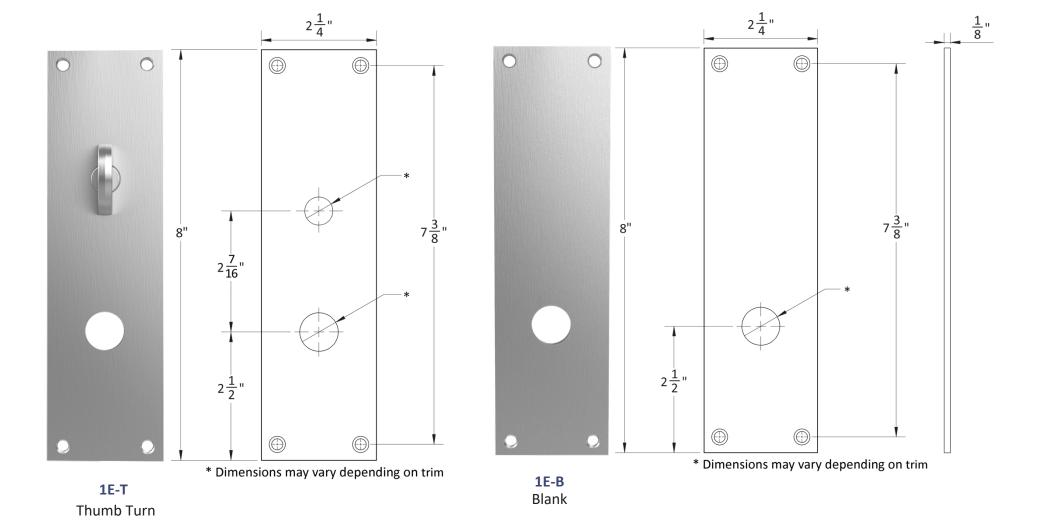
1E-Oi Coin emergency release with indicator



11

11

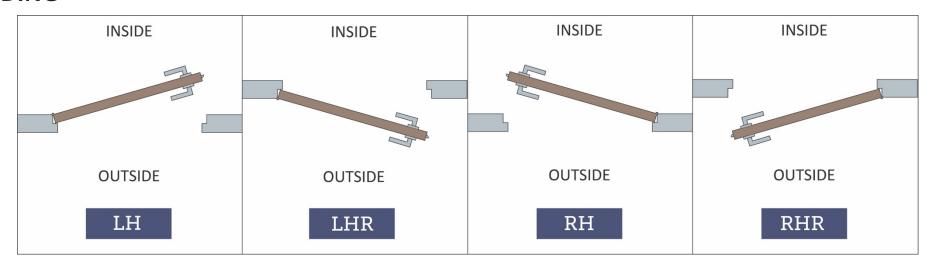
Accurate Escutcheons: 1E



TO

HOW TO SPECIFY

HANDING



FINISHES

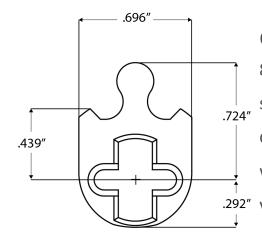
GROUP 1: US4, US4NL, US32D, US26D

GROUP 2: US3, US3NL, US26, US32, US9, US10, US10B,

US14, US15, US19

GROUP 3: BN, BB, TN, TB, DURO, ESN, US15A, US5

To view example of finishes visit: Accurate Finishes



CYLINDERS & KEYING

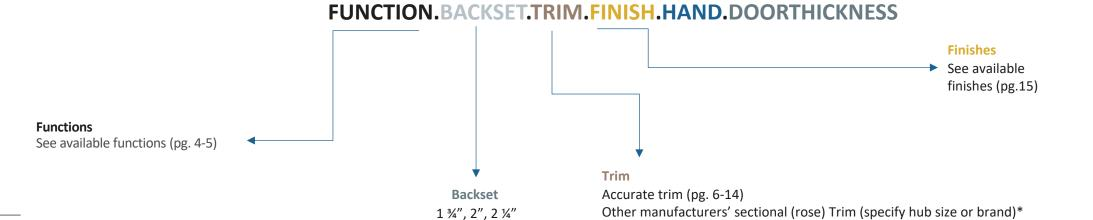
8700UL/8800UL series locks accept any standard American mortise cylinder. For details on required cams and compatibility with other manufacturers' cylinders, please visit: Accurate Support

HOW TO SPECIFY

Configurations:

applications.

• LxL, KxK applications. Please call for assistance for upside down or other



EXAMPLES

11

UL Listed Entry Lock | Knob x Knob | Other Manufacturers' Trim

E.g.: 8824UL.214.KxK.7.2mm.US3.134

UL Listed Office Lock | Accurate Trim E.g.: 8856UL.134.29L/2R.US26D.134

UL Listed Passage Lock | Knob x Knob | Other Manufacturers' Trim

E.g.: 8825UL.134.KxK-7mm.US3NL.134

^{*}Note: For compatibility please verify vertical spacing as well as thru bolting locations or call for assistance.

ACCURATE LOCK & HARDWARE MANUFACTURERS OF LOCKS AND CUSTOM ARCHITECTURAL HARDWARE

1 Annie Place | Stamford, CT 06902

P: 203.348.8865 **F:** 203.348.5234

E: sales@accuratelockandhardware.com

www.accuratelockandhardware.com

AMERICAN CRAFTE - SINCE 1972 -