Q2 2023

# Development Report



# TL;DR

The state of web3 development

# **Q2 Executive Summary**

- Web3 Devs: SDK installs and EVM smart contracts continued to climb, pointing to healthy developer activity
- DeFi + NFTs: Consumer DeFi and NFT trading volumes slumped, but the number of DeFi users is up 35% Q/Q
- Three Transitions: Security, account abstraction, and ZK-rollups gain traction following Vitalik's Three Transitions
- Account Abstraction: Active Account Abstraction users surge 27,360% as ERC-4337 gains traction
- Testnets: Sepolia will soon be the preferred developer testnet as Goerli supply dries up

# Web3 dev activity continued to climb /



Y/Y and Q/Q comparisons highlight sustained growth in dev activity.

26.8M

**Ethereum SDK installs** 

+37% Y/Y +7% Q/Q 11.1M

**Wallet SDK installs** 

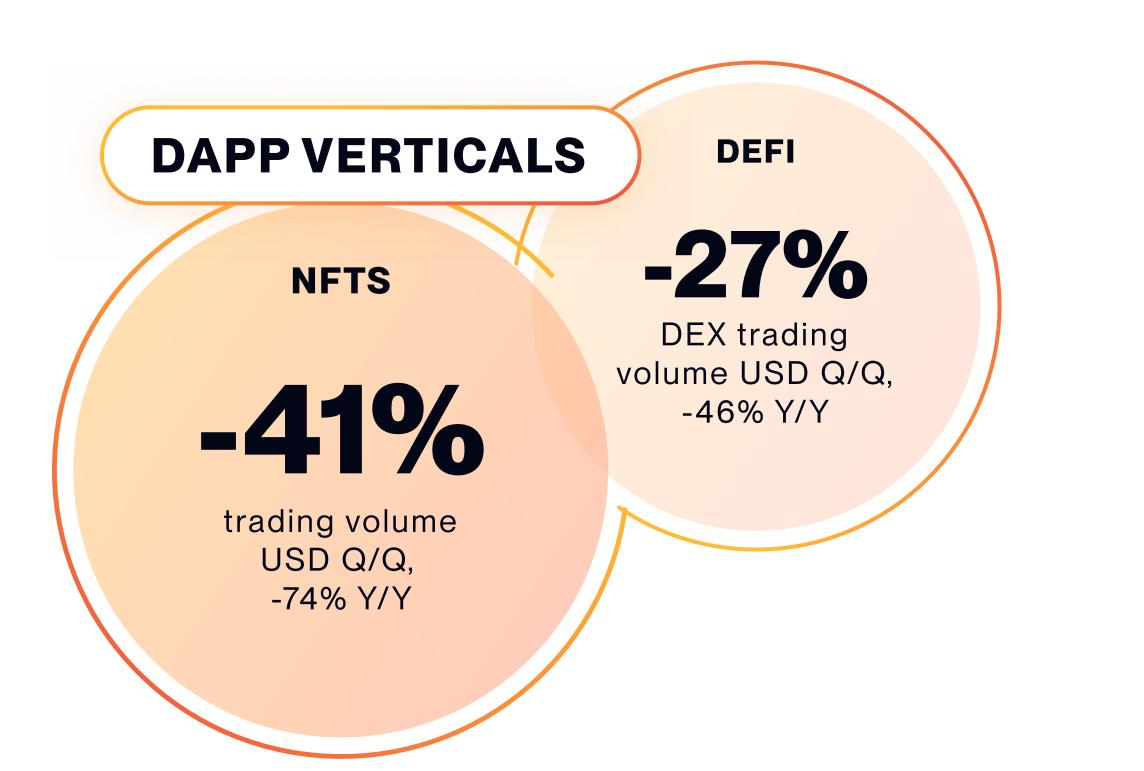
+196% Y/Y +22% Q/Q

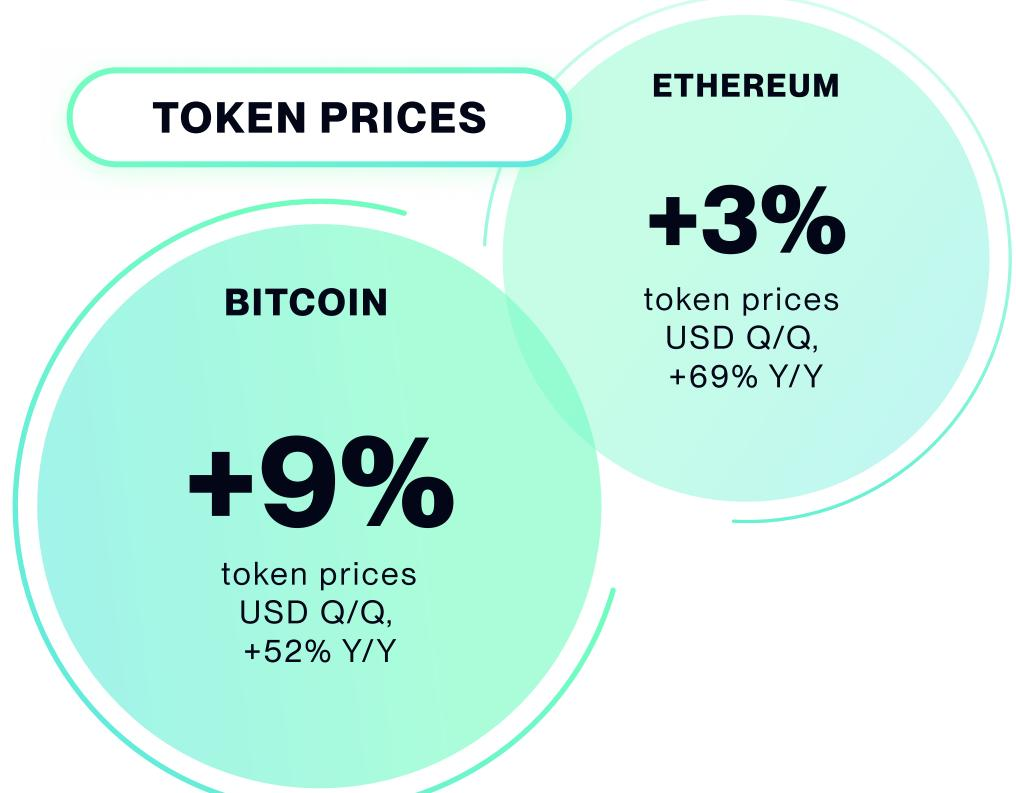
75.9M

**EVM Smart Contracts created** across Ethereum Mainnet, **Arbitrum, Optimism and Polygon** 

+1,106% Y/Y +302% Q/Q

# Trading volume dips, but token prices improve

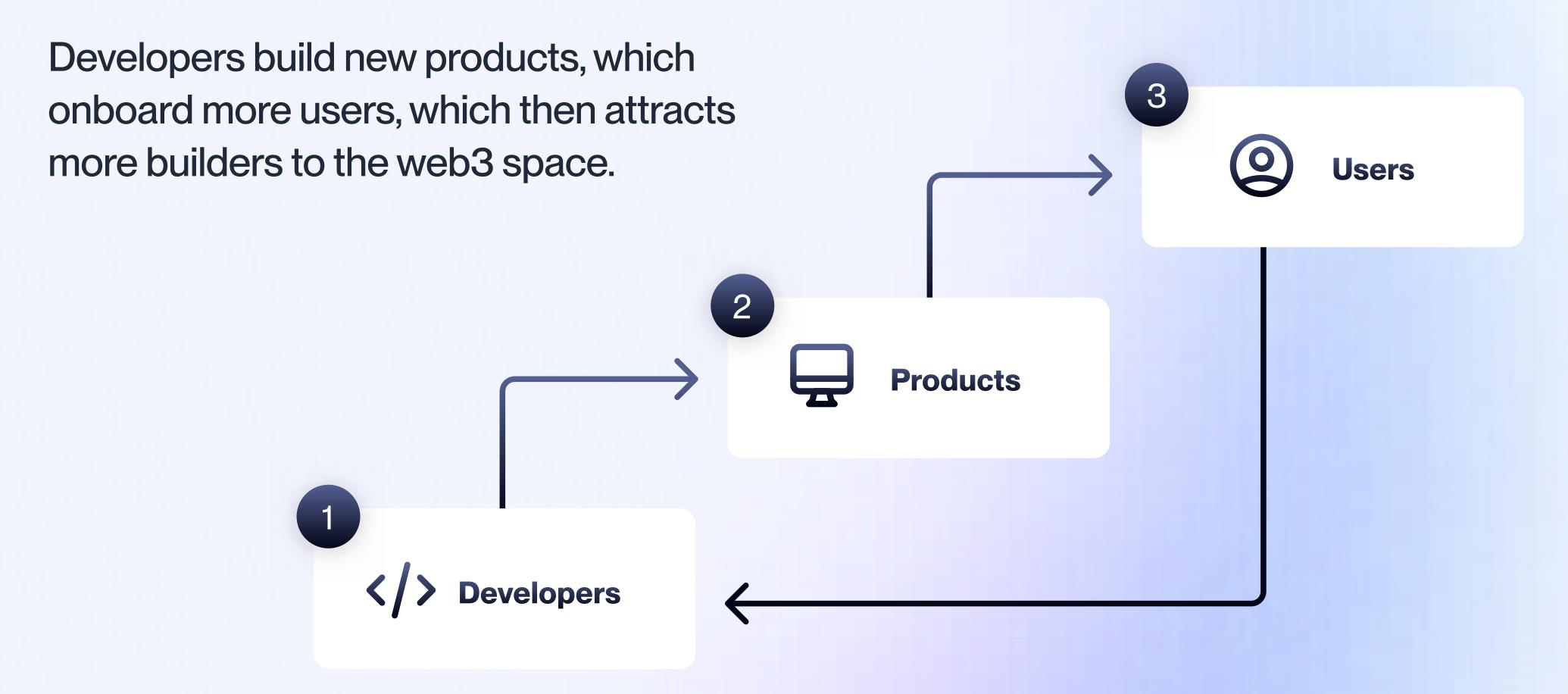




# Our approach

Understanding the builder ecosystem

# The development cycle



# 5 stages of developer activity

DEVELOPMENT STAGE	1. IDEATION & INTEREST	2. LOCAL TESTING	3. TESTNET DEPLOY	4. MAINNET DEPLOY	5. SCALING DAPP USAGE
Action	Developer becomes interested in web3 and forms an idea of what to build	Developer installs libraries for web3 application building and local deployment	Developer connects to a testnet, gets test ETH from a faucet, and deploys their smart contracts	Developer connects to mainnet blockchain, places Ethereum in wallet and deploys to Mainnet	Developer maintains, improves and scales existing codebase for growth
Measurement	Alchemy Dapp Store, Alchemy Ventures,	Library downloads	sepoliafaucet.com, goerlifaucet.com, testnet contracts	Mainnet Contracts, EVM Contracts, L2 Bridging	Alchemy API Usage, Ecosystem Usage

# Measuring builder momentum

These 3 indicators show us how devs are building, deploying, and scaling

#### Libraries

Developer tools to easily read/write to the blockchain

#### **Smart contracts**

Computer programs stored on a blockchain

#### Dapps

End-user ready applications with decentralized backends

- 1 Ideation and interest
- 2 Local development
- 3 Testnet deploy
- 4 Mainnet dev activity
- 5 Scaling usage
- 6 Trends & insights

Positive developer sentiment and fundraising across fast-growing verticals point to continued interest in building web3 products.

#### alchemy Ventures

# Startups focused on security and scaling

Q2 vertical segmentation for Alchemy Ventures focused on security, scaling, and infrastructure improvements.







webacy



RISC ZERO



Founders focused on

20%

30%

Security

Infrastructure

20%

10%

Transaction Infra

Layer 3 Technology

10%

**ZK Tech** 

10%

Decentralized Idenity

## Data driven dapps got a boost 🚀

2,000+

web3 solutions and counting now on Alchemy Dapp Store:

+20%

331

since end of Q1

new dapps approved in Q2

# Fastest growing categories

- Blockchain auditing
- Web3 data companies

+21% Q/Q

#### token terminal



arbitrary/execution





# Alchemy Q2 Developer Survey

- In Q2 2023, Alchemy surveyed web3 developers to gather insights into platform usage and market outlook.
- In total, 625 respondents provided feedback and insights on their interests and main blockers for growth.

#### Alchemy Q2 Developer Survey

# "What topic in web3 are you most interested in?"

People were more interested in security and scalability than general tech trends like Al.

- 1. Smart contract security
- 2. Account abstraction
- 3. ZK-rollups
- 4. Smart contract development
- 5. Al

#### **Alchemy Q2 Developer Survey**

# "What are the top obstacles to growth in the next year?"

People viewed funding as a bigger barrier to growth than regulation.

- 1. Funding
- 2. Awareness
- 3. Regulation
- 4. Resource Bandwidth

#### Web3 use cases in action

#### **Fashion**



Nike launched Our Force 1, an NFT experience that digitizes the option to buy a shoe as an NFT until it is redeemed for a physical shoe.

#### Social



Lens Protocol, the decentralized social media app, launched Momoka, its Optimistic L3 scaling solution that will process transactions at hyperscale.

#### Gaming



Google Play now allows developers to integrate blockchain-based experiences including NFTs and the use of tokenized assets within its apps and games.

- Ideation and interest
- 2 Local development
- 3 Testnet deploy
- 4 Mainnet dev activity
- 5 Scaling usage
- 6 Trends & insights

Before launching projects on testnets or mainnet blockchains, devs build on their personal computers (i.e. locally) to test and iterate before shipping.

26.8M

# **Total Ethereum SDK** installs kept climbing

Ethereum SDKs include ethers, web3, hardhat, truffle, foundry, eth, alchemysdk, viem, userops, and wagmi.

**Q2 QUARTERLY SDK INSTALLS BY YEAR** 

66% Y/Y

4.7M

163% Y/Y

19.5M

**7.4M** 

58% Y/Y

2020 Q2 2021 Q2

2022 Q2

2023 Q2

**2.9M** 

2019 Q2

### Weekly wallet SDK installs set ATHs

Wallet SDKs include Coinbase Wallet, Rainbow, Web3 Onboard, and Web3 Modal which developers use to connect consumers to the Ethereum blockchain, signaling more dapps added wallet support.

**Q2 QUARTERLY SDK INSTALLS BY YEAR** 

1565%Y/Y

80.4K

2019 Q2 2020 Q2

4.8K

579%Y/Y

546.3K

2021 Q2

11.1M

588%Y/Y

3.8M

2022 Q2

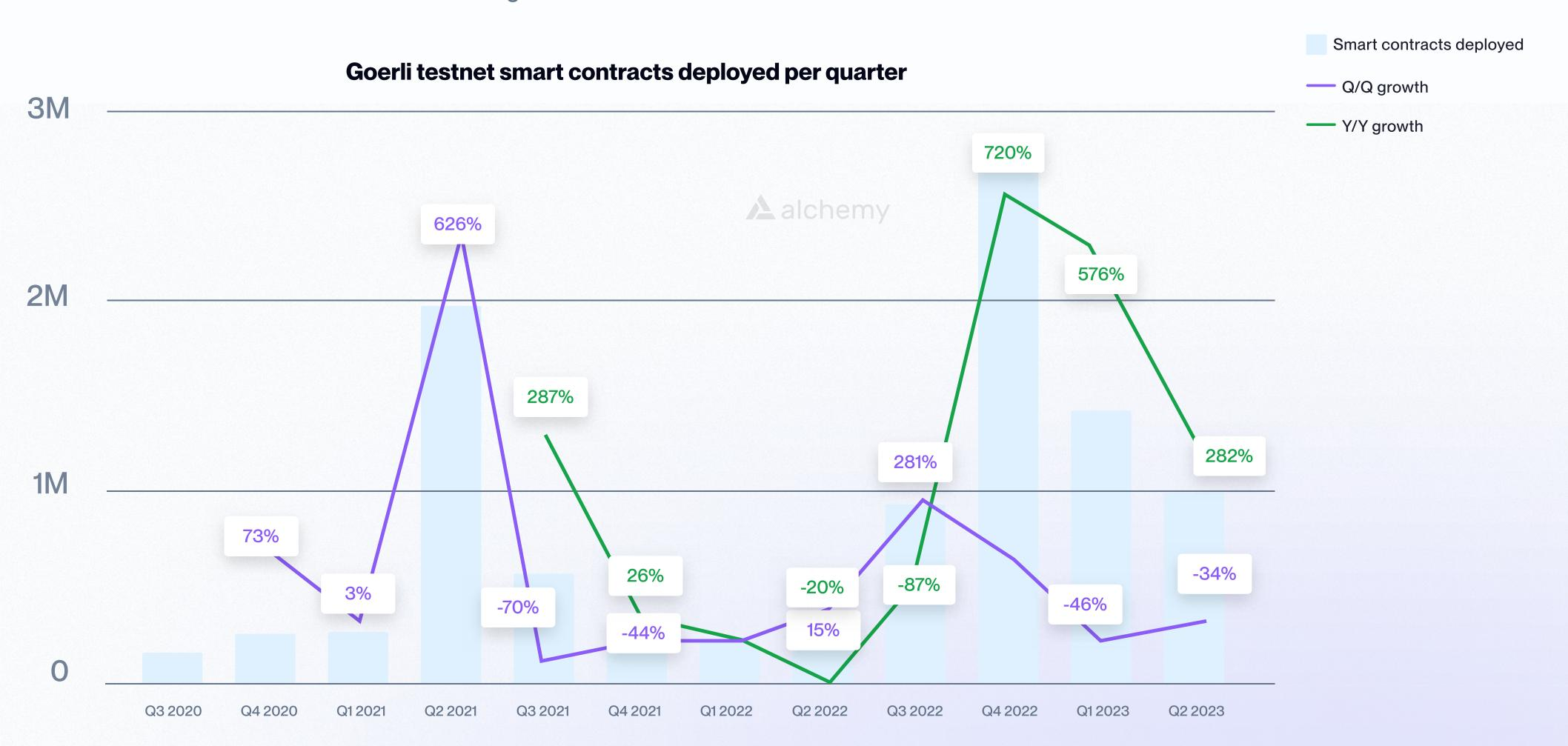
2023 Q2

- Ideation and interest
- 2 Local development
- 3 Testnet deploy
- 4 Mainnet dev activity
- 5 Scaling usage
- 6 Trends & insights

Developers deploy applications to testnets to refine their product on a blockchain that mirrors the mainnet environment without spending real ETH.

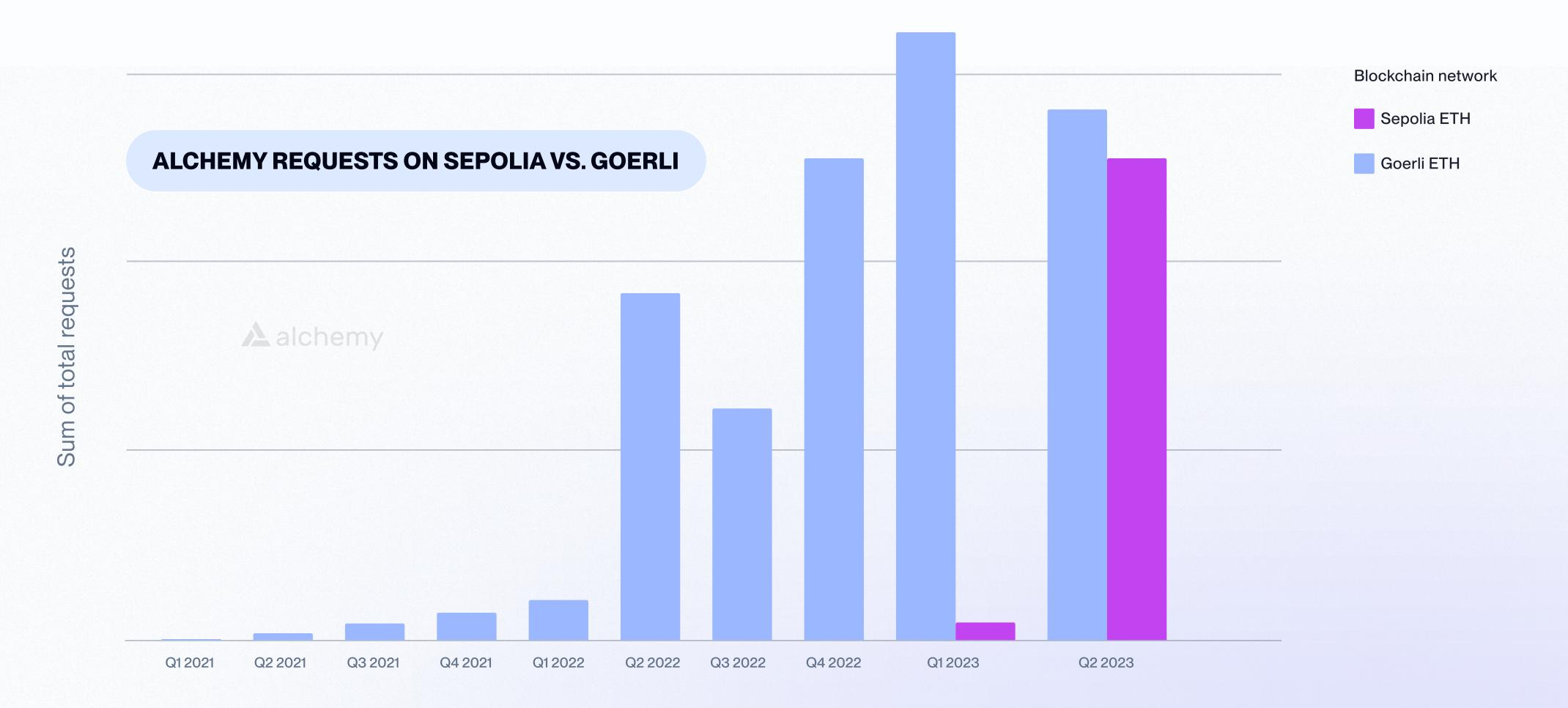
## Goerli contracts dip as devs migrate to Sepolia

The emergence of Goerli ETH secondary markets in Q1 created a scarce supply, resulting in fewer Goerli contracts created in Q2.



# Sepolia flippening is approaching 0

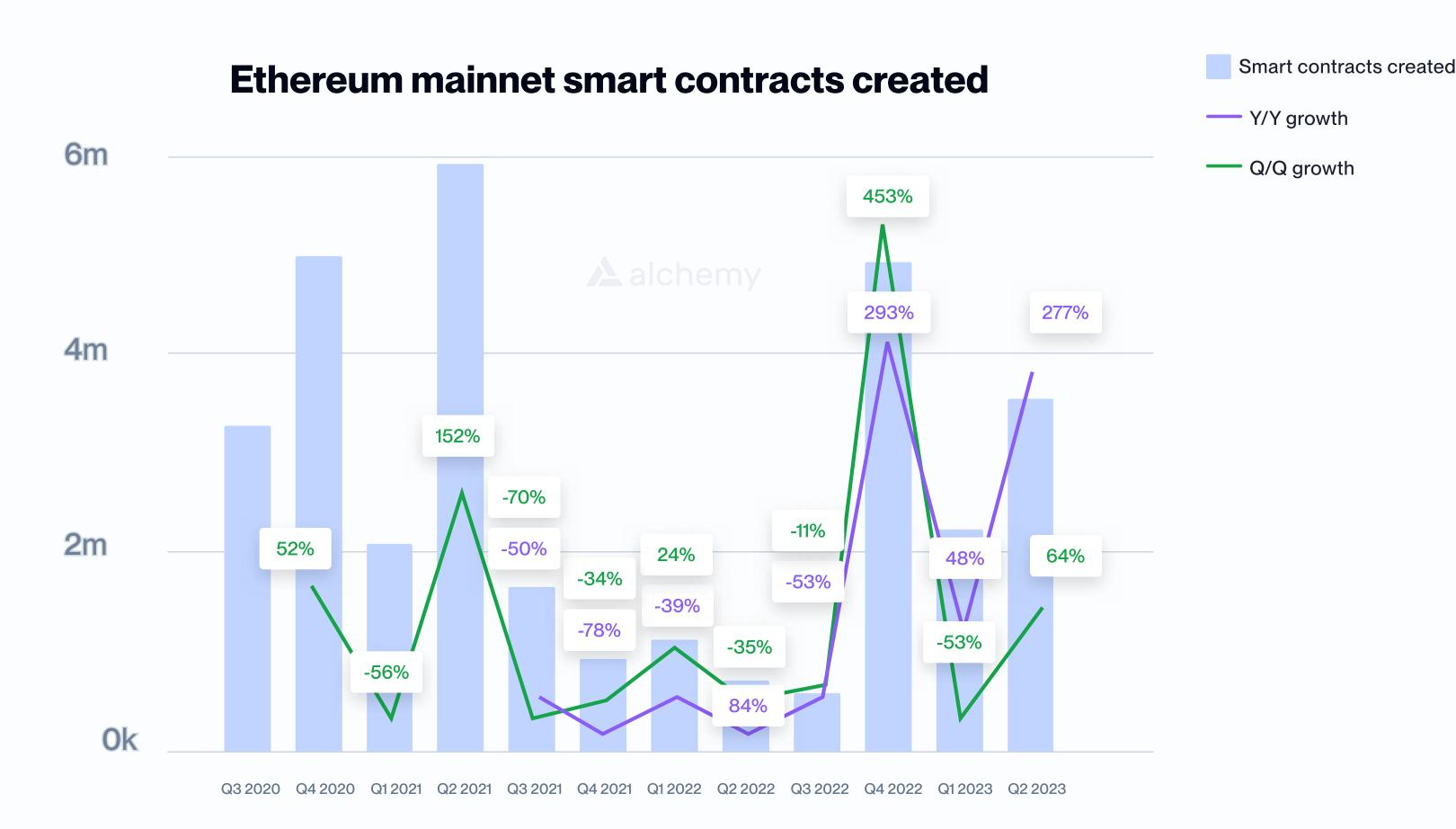




- 1 Ideation and interest
- 2 Local development
- 3 Testnet deploy
- 4 Mainnet dev activity
- 5 Scaling usage
- 6 Trends & insights

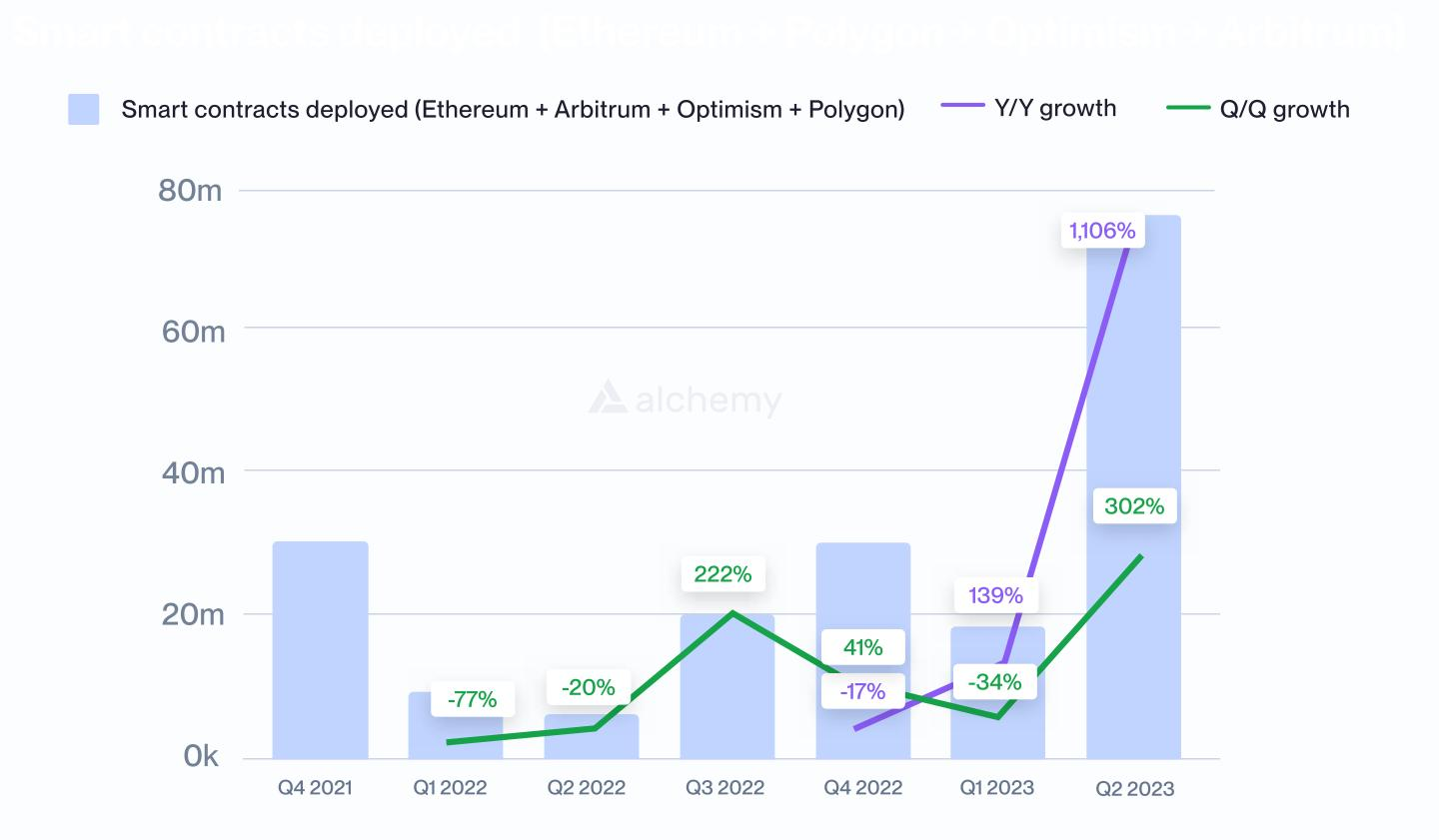
Developers deploy tested applications to the Ethereum Mainnet and Layer 2s when their product is ready to serve real users in a live environment.

# Ethereum smart contract deploys grew Y/Y and Q/Q



## EVM (Mainnet + Layer 2's) contracts grew 1,106% Y/Y

With gas remaining affordable on Polygon, whale contract creators deployed +54M smart contracts created in Q2 alone.



# L2 bridging stayed steady Q/Q

Despite lower DEX and NFT trading volumes as a whole, bridging from Ethereum Mainnet to L2s remained steady Q/Q.



<sup>\*</sup>Total Users includes unique bridge users from Starknet, Polygon, Arbitrum, Optimism, and zkSync

- 1 Ideation and interest
- 2 Local development
- 3 Testnet deploy
- 4 Mainnet dev activity
- 5 Scaling usage
- 6 Trends & insights

As web3 products attract real users and find product-market fit, developers need to scale their systems to support the increased consumer demand.



### Polygon activity on Alchemy pops

Total requests

+33%Y/Y

Free requests

+70%Y/Y

**Enhanced API requests** 

+535% Y/Y

Active teams

+74%Y/Y

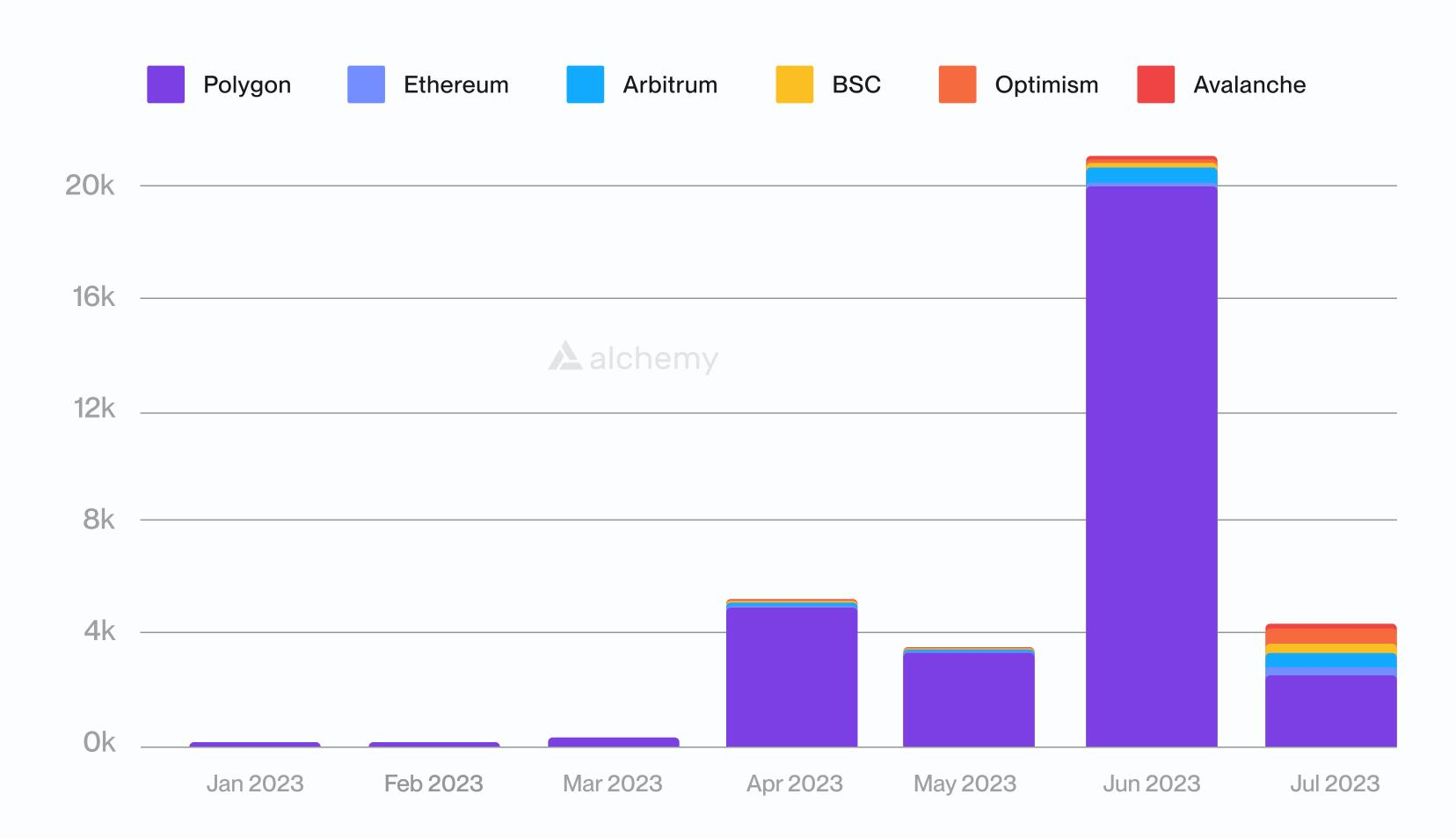
Free teams

+73%Y/Y



## Account abstraction is gaining momentum on Polygon

541% increase in monthly active ERC-4337 Smart Contract Accounts





## Arbinauts arrived en masse on Alchemy

Total requests

+295% Y/Y

Free requests

+485% Y/Y

**Enhanced API requests** 

+7,589% Y/Y

Active teams

+213%Y/Y

Free teams

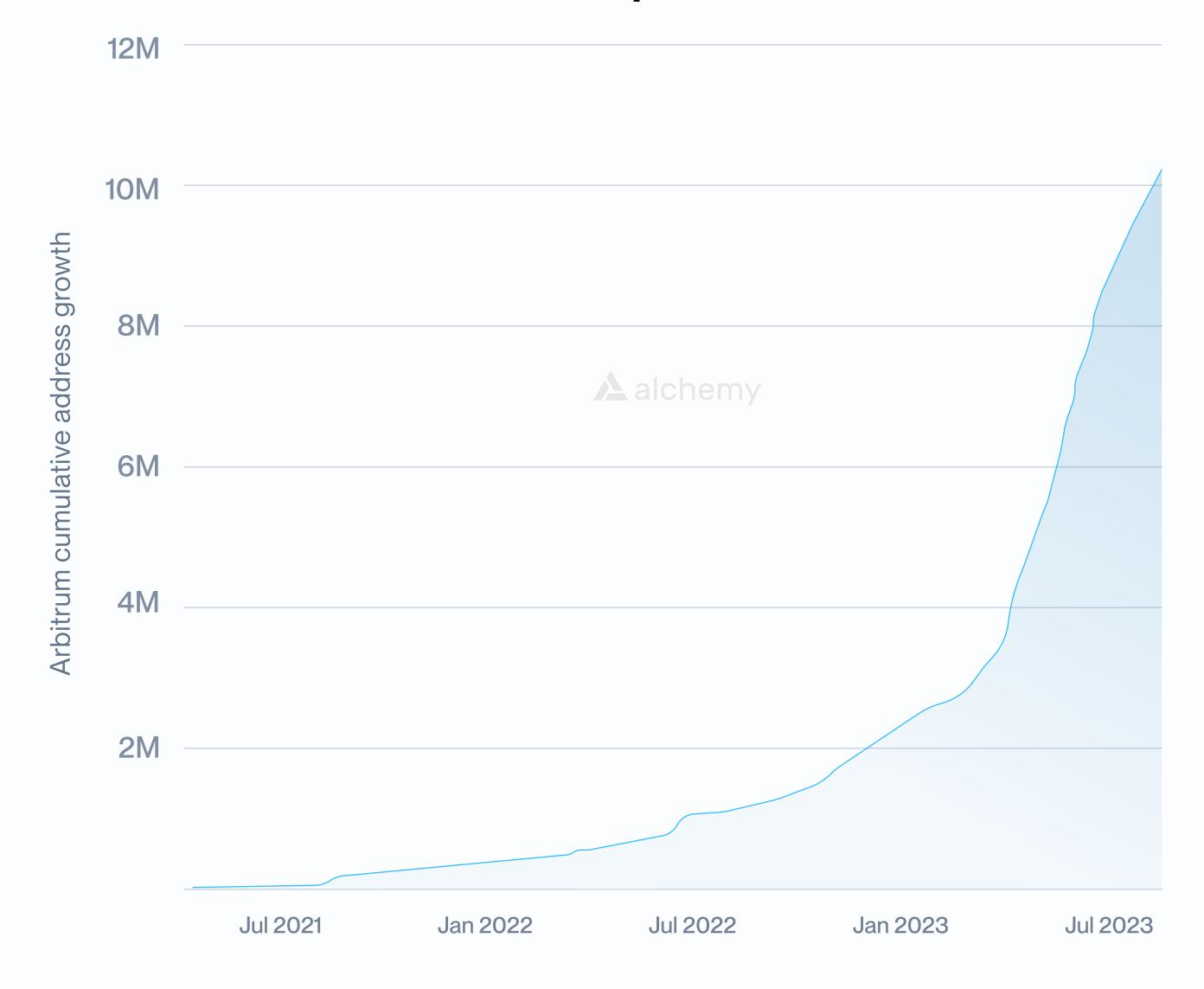
+216% Y/Y

#### Arbitrum unique addresses



# Arbitrum's Layer 2 boomed

Arbitrum One, an optimistic rollup, hit 9.5M unique addresses and more than doubled in Q2.



#### **OPTIMISM**

# Optimism builders skyrocketed on Alchemy

Total requests

+110%Y/Y

Free requests

+637% Y/Y

Enhanced API requests

+4,983%Y/Y

Active teams

+205% Y/Y

Free teams

+212%Y/Y

#### **OPTIMISM**

# And big upgrades ensured a bright future ahead

The Bedrock upgrade enabled Optimism network to have lower fees, reduced deposit times, and improved node performance.

55%

gas savings per transaction \$0.15

average gas fee post-bedrock

\$1.75M

saved in fees in first 30 days



# Solana devs on Alchemy soared to new heights

Total requests

+164% +197%

Q2 2023 / Q3 2022

Free requests

Q2 2023 / Q3 2022

Active teams

+56%

Q2 2023 / Q3 2022

Free teams

+59%

Q2 2023 / Q3 2022



# Astar gets a jumpstart on Alchemy

Total requests

+7%

Q2 2023 / Q3 2022

Active teams

+175%

Q2 2023 / Q3 2022

Free teams

+114%

Q2 2023 / Q3 2022



# And hit some major milestones

Astar holders



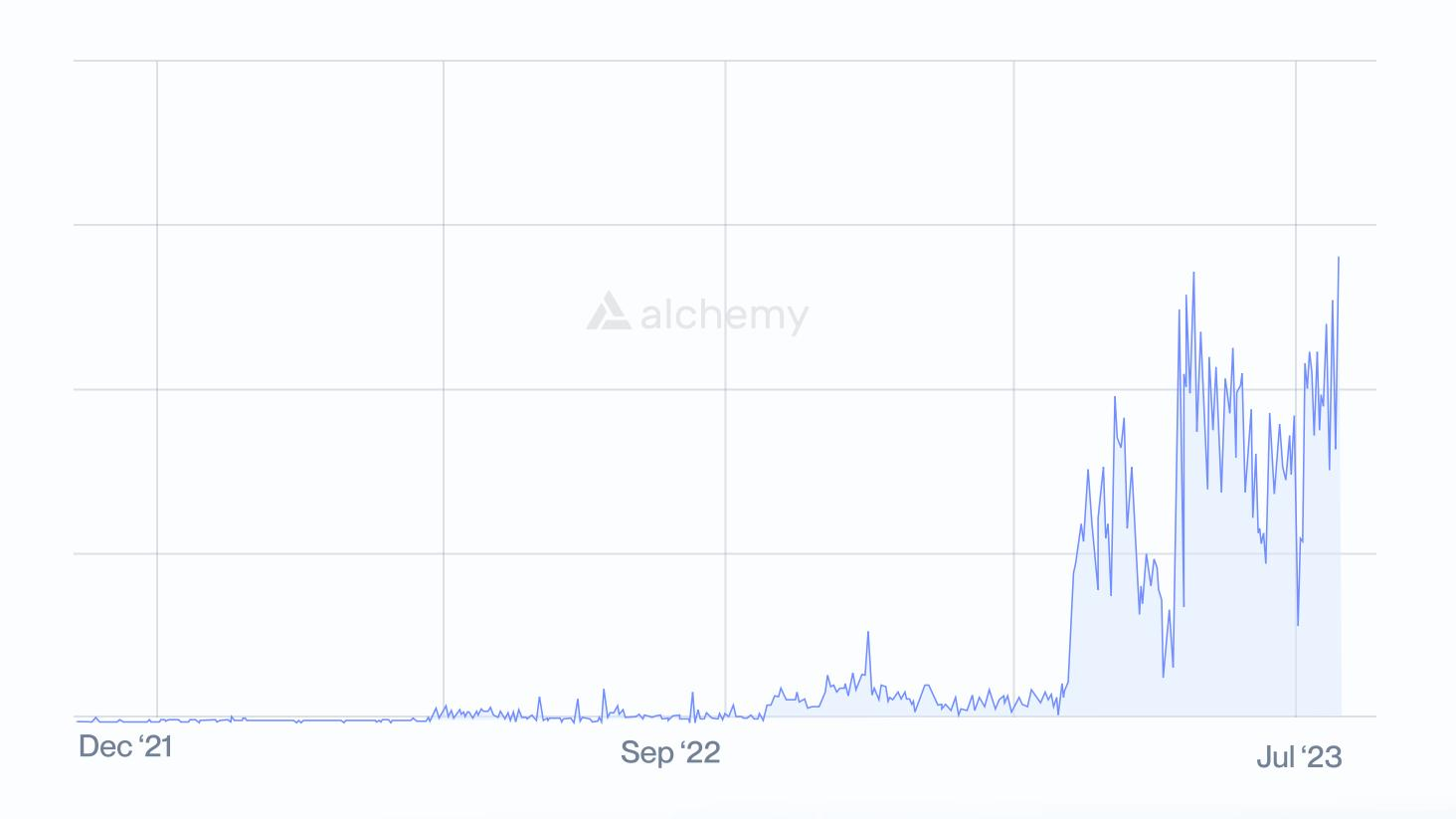
500K 20K + Smart Contracts 2.0



#### Starknet secured huge network

gains

Starknet saw 10x growth in Transactions Per Second (TPS) with their focus on boosting performance to new heights and delivering a seamless UX to attract developers.

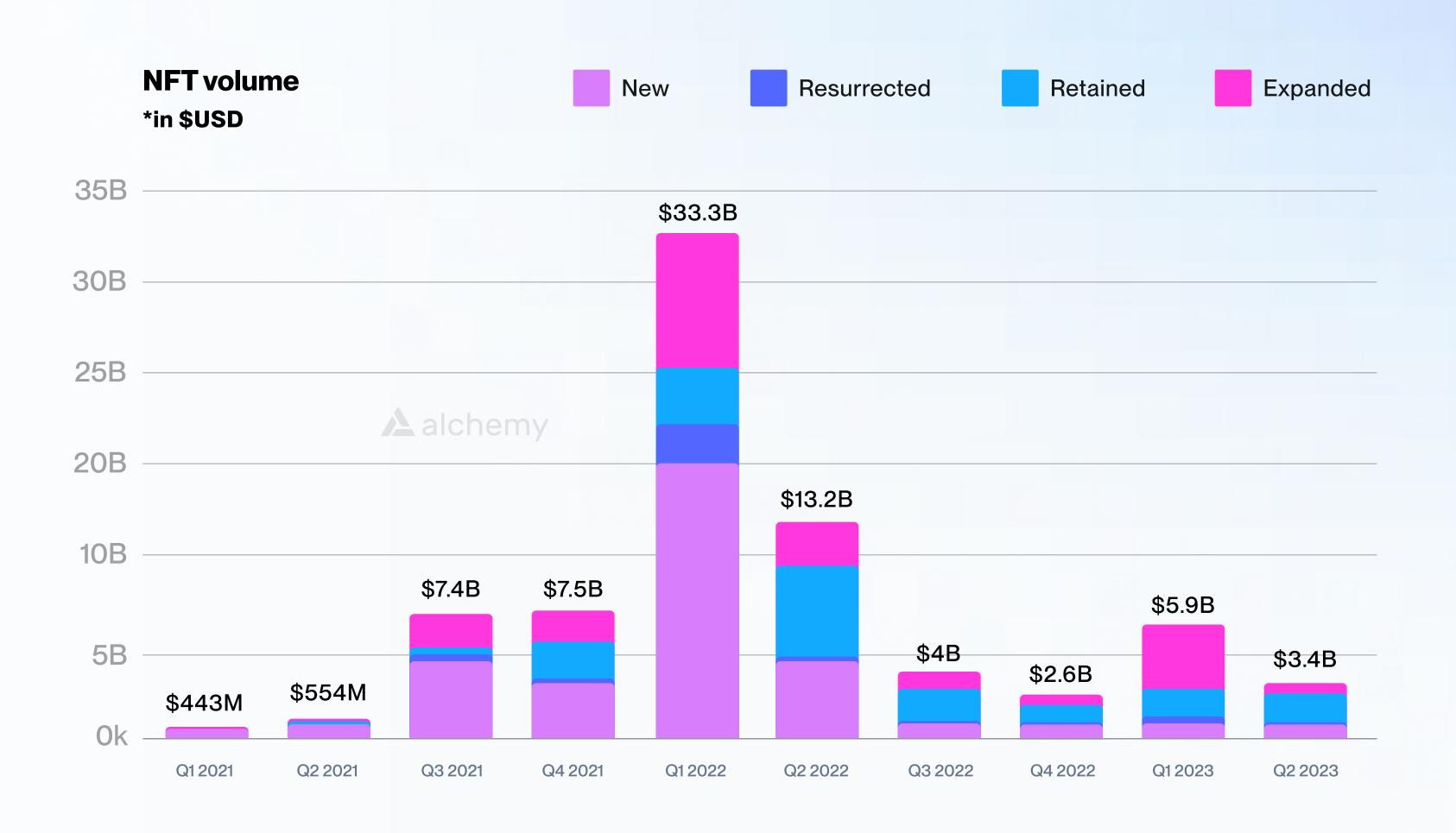


Source: https://starkscan.co/stats 

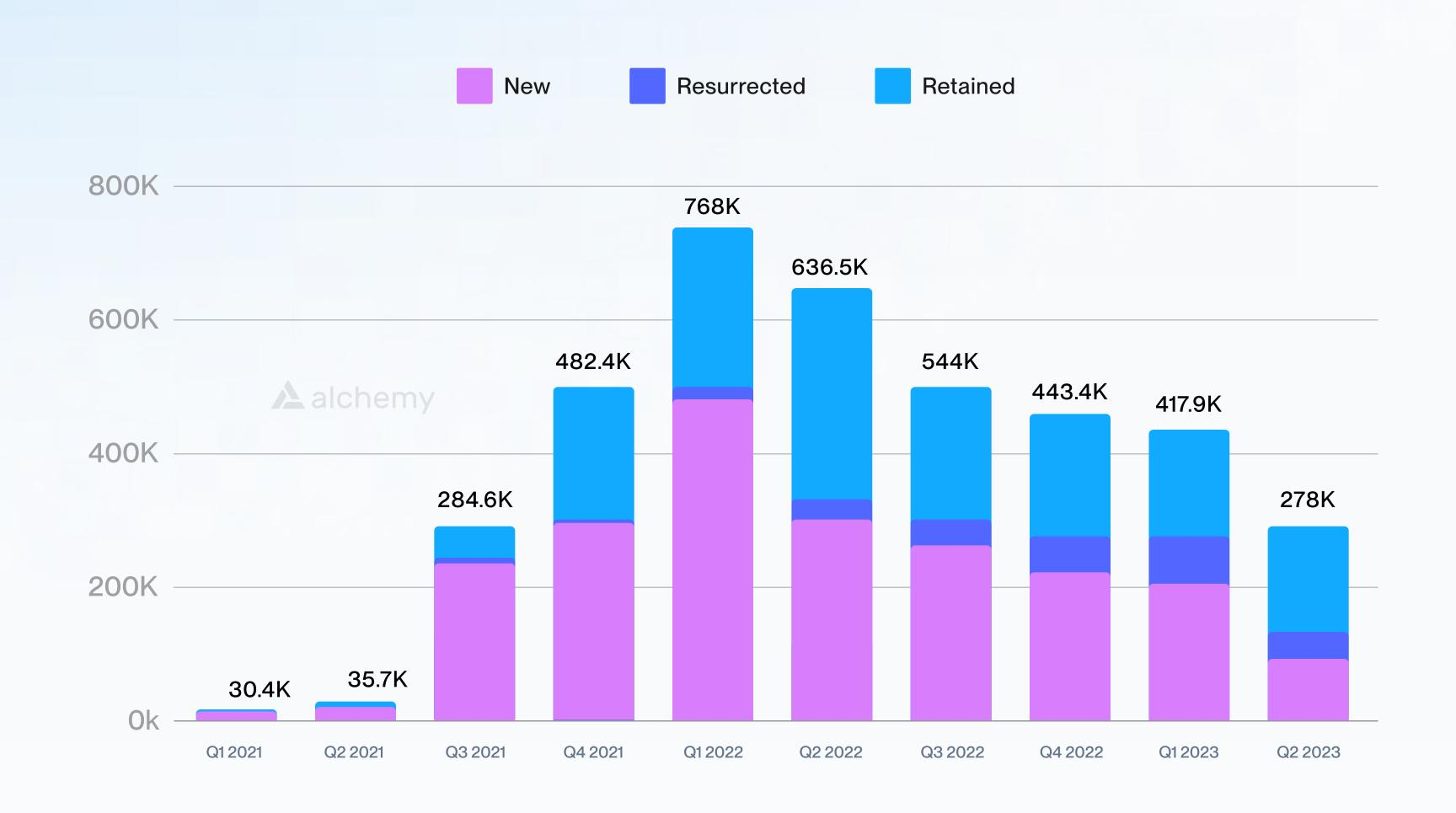
- 1 Ideation and interest
- 2 Local development
- 3 Testnet deploy
- 4 Mainnet dev activity
- 5 Scaling usage
- 6 Trends & insights

From dips in NFT trading activity to encouraging growth in DeFi users, here are a few other trends we found interesting in Q2.

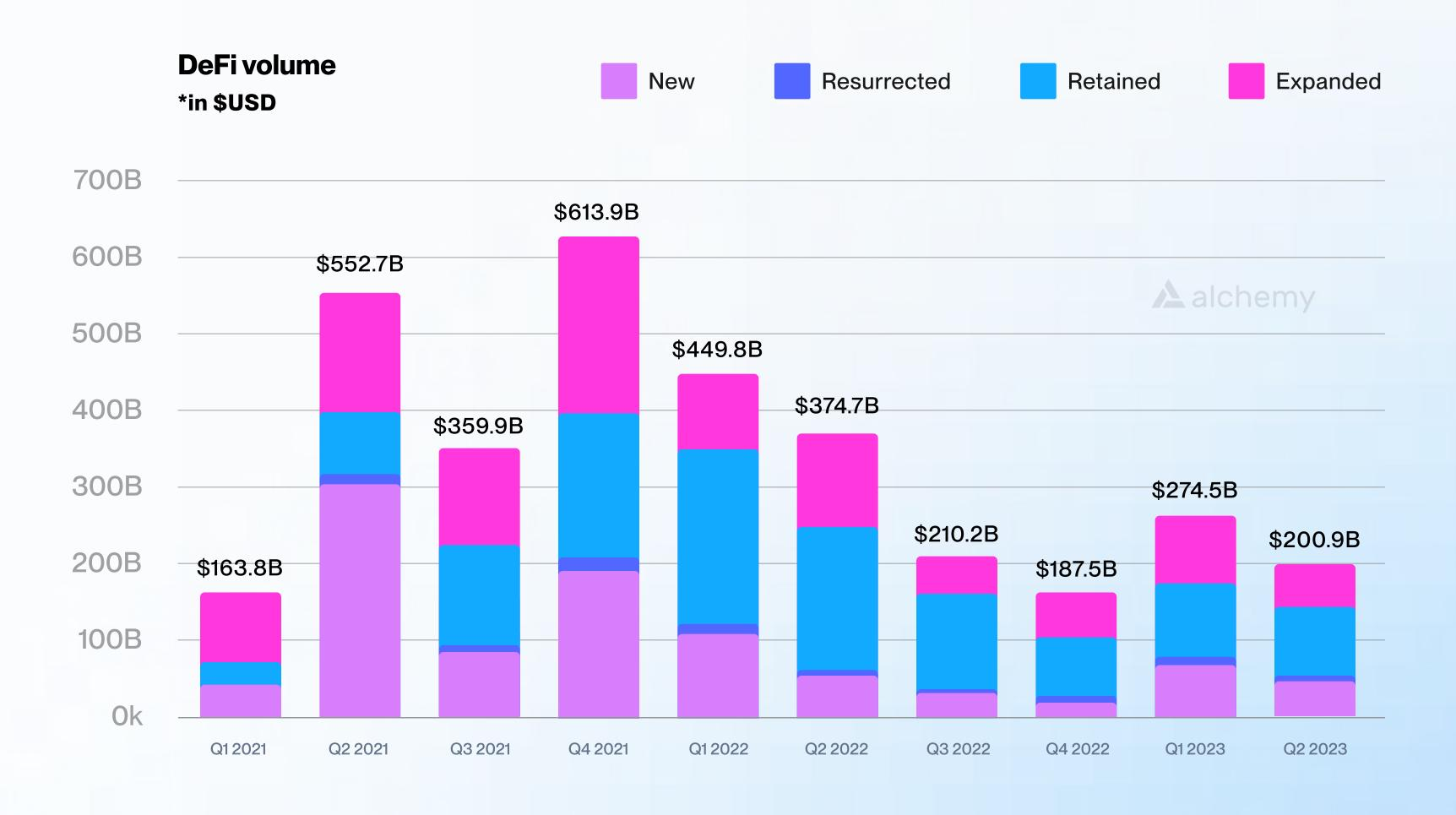
#### NFT volume down -42% Q/Q



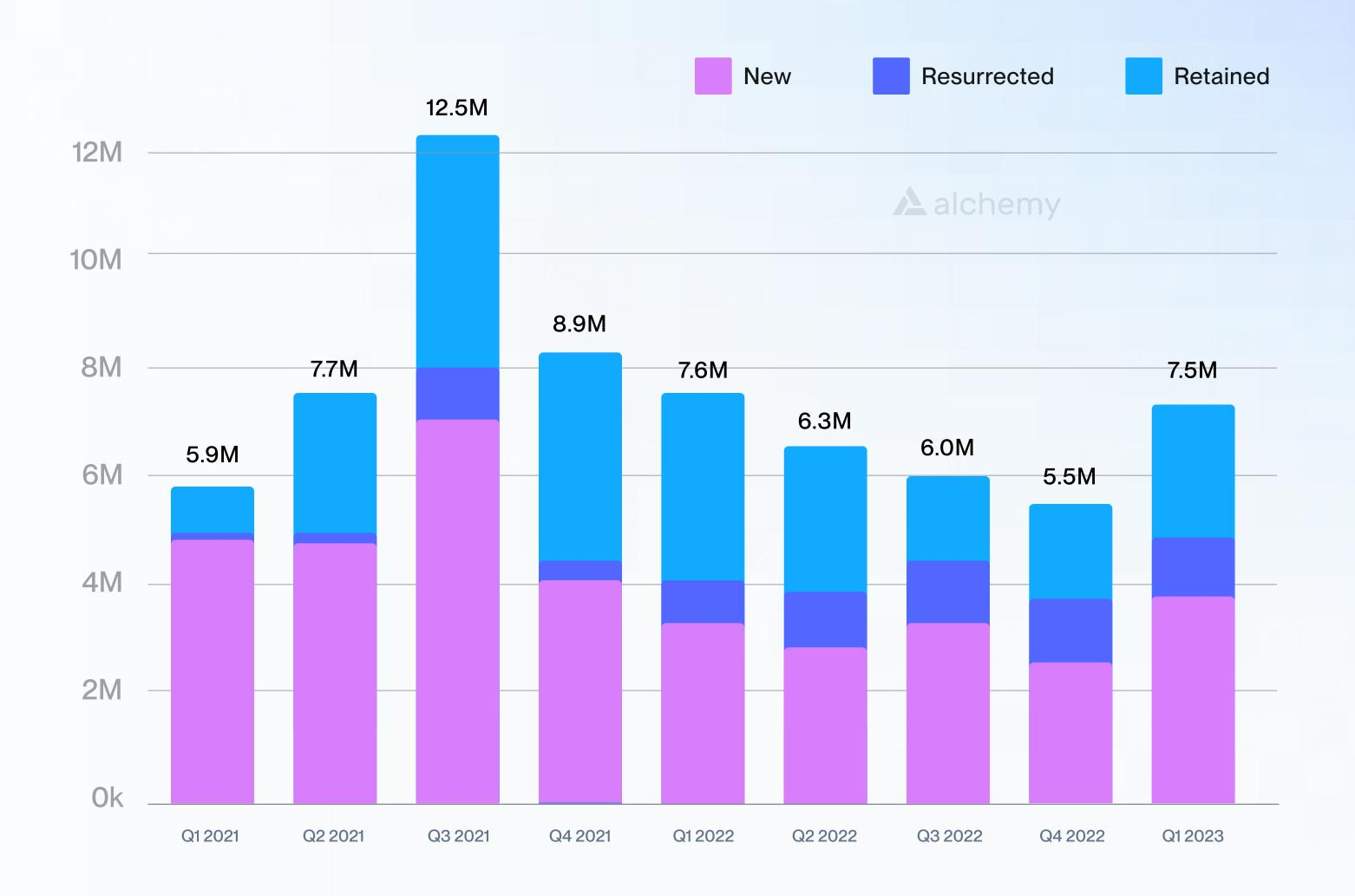
### NFT users down -33% Q/Q



#### DeFivolume down -27% Q/Q

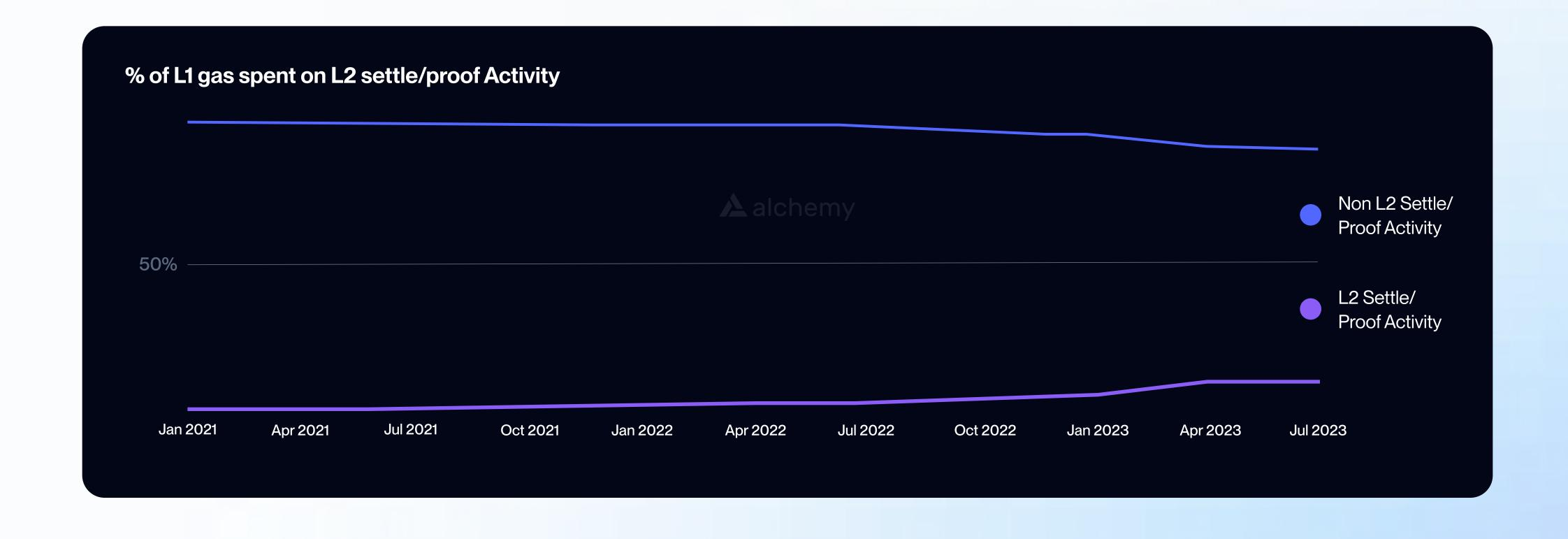


# DeFi users up +35% Q/Q

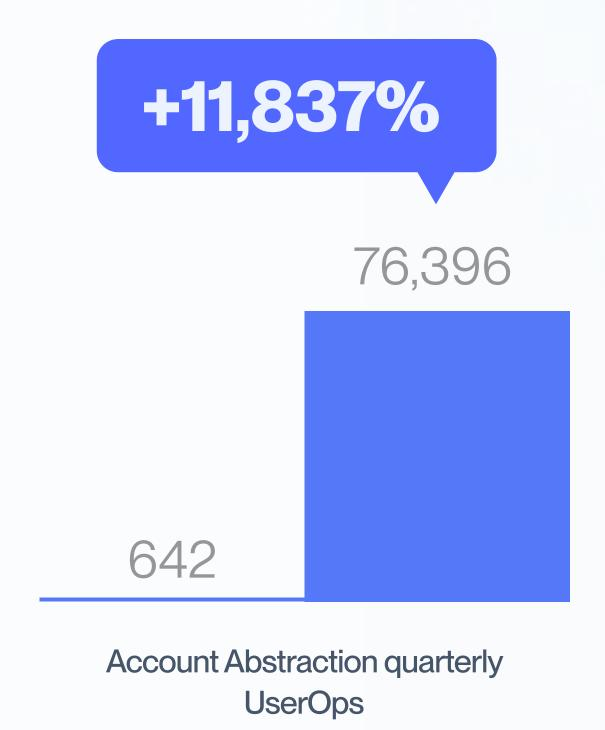


# In Q2 2023, 9% of L1 gas usage was L2 related

L1 gas usage related to L2s grew 85% Q/Q and 383% Y/Y



# ERC-4337 takes off







Account Abstraction quarterly paymaster volume in USD

# Methodology

#### **Our aim**

This report aims to provide an accurate and useful representation of web3 development. The following sources were used for data collection purposes: Alchemy's data, Dune (verified smart contracts), <a href="npmjs.com">npmjs.com</a> (SDK installations and metadata), and Coingecko (token prices).

#### Thanks to our sources

Smart Contracts, Bridging, and Programs: Dune. Special thanks to <u>0xK0fi</u>.

Market and Prices: DappRadar, Defi Pulse, CoinMarketCap, Dune

SDKs: npmjs.com

For developer tools, resources and support, head to:

#### alchemy.com

For more web3 alpha and analysis, join our community:







# Legal Disclaimer

This report is for informational purposes and does not constitute investment, legal, or tax advice. You should not put undue reliance on any statements of historical trends or interpret them as guarantees of future performance or results.

In addition to providing information based on our internal sources, this report contains statistical data and estimates that are based on public information. You should not give undue weight to such data or estimates as we have not verified them.

We make no representations or warranties as to the accuracy or completeness of the data presented nor do we commit to updating such data after the date of this report. By reviewing, sending, receiving, or sharing this report, you acknowledge that you will be solely responsible for your own assessment of the market, our company, and the other organizations mentioned, and you will conduct your own analysis and be solely responsible for forming your own view of any potential future performance.

As indicated on our website (<u>www.Alchemy.com</u>), we have a business relationship with certain chains including Ethereum, Polygon, Optimism, Arbitrum, and Solana. However, this report is not intended to promote the token of any particular chain.

@2023 Alchemy Insights, Inc. All rights reserved worldwide.