



TREX[®] RAILING GUIDE



TREX RAILING

What all the best decks are wearing


Introduction	— 4
Comparison Chart	— 14
Trex Signature [®] Railing	— 16
Product Options	— 20
Trex Transcend [®] Railing	— 26
Product Options	— 30
Trex Select' Railing	— 36
Product Options	— 38
Trex Decking & Railing Duos	— 40
Railing Enhancements	— 42
Product SKUs	
Trex Post Components	— 46
Signature	— 48
Transcend	÷ .
Select	
Trex [®] Outdoor Lighting [™]	
Aluminum ADA Compliant Handrail —	
Aluminum Gates	— 63
Warranties	64
Tools	66















Three lines, ENDLESS POSSIBILITIES

.....

With railing options for all tastes and budgets, it's never been easier to make the Trex® decision that's right for you. Let these pages guide you through the selection process, whether railing is a major design feature of your project or simply must meet safety codes.



FORGET SEASONAL UPKEEP Our low-maintenance, high-performance railing needs no painting, sealing or staining.



ELIMINATE THE GUESSWORK Pre-designed railing kits in our most popular looks keep things simple.



INNOVATE WITHOUT WASTE All of our eco-friendly railing is made of a minimum of 40% recycled materials.



ENJOY PEACE OF MIND Rest easy knowing our railing lines are backed by a 25-Year Limited Residential Warranty.



TIMELESS DESIGN YOU CAN TRUST-AND TAILOR




EFFORTLESS STYLE, EXCEPTIONAL STRENGTH







THE SIMPLE CHOICE FOR YOUR BACKYARD



RAILING CONSIDERATIONS

.....



THINK ABOUT STYLE Our railing lines provide a range of styles to suit any home. Does yours lean standard, traditional or modern?



CHOOSE MATERIALS The choice between an aluminum, composite and mixed materials look is a foundational design decision.



STAY WITHIN BUDGET Determine what you're willing to spend and plan accordingly. We have an option for every wallet.



KEEP IN MIND COMPLEXITY Which will you prioritize for the project: more color and material options or an easier selection process?



ADD FEATURES & ENHANCEMENTS Complete your outdoor area with cocktail railing, lighting, handrails, gates and more.



Classic White WT

Bronze BZ

Charcoal Black BK

MESH

posts: Signature in BK rail kit: Signature Aluminum in BK









EFFORTLESS STYLE, EXCEPTIONAL STRENGTH

Imagine top-tier durability and the refined beauty of negative space. Our four contemporary Trex Signature options feature powder-coated aluminum rails that resist fading and corrosion as well as unique infills to frame the view.



Classic White WT

Charcoal Black BK

Tree House TH

Fire Pit FP

Vintage Lantern VL

Classic White WT

Bronze BZ

Charcoal Black BK





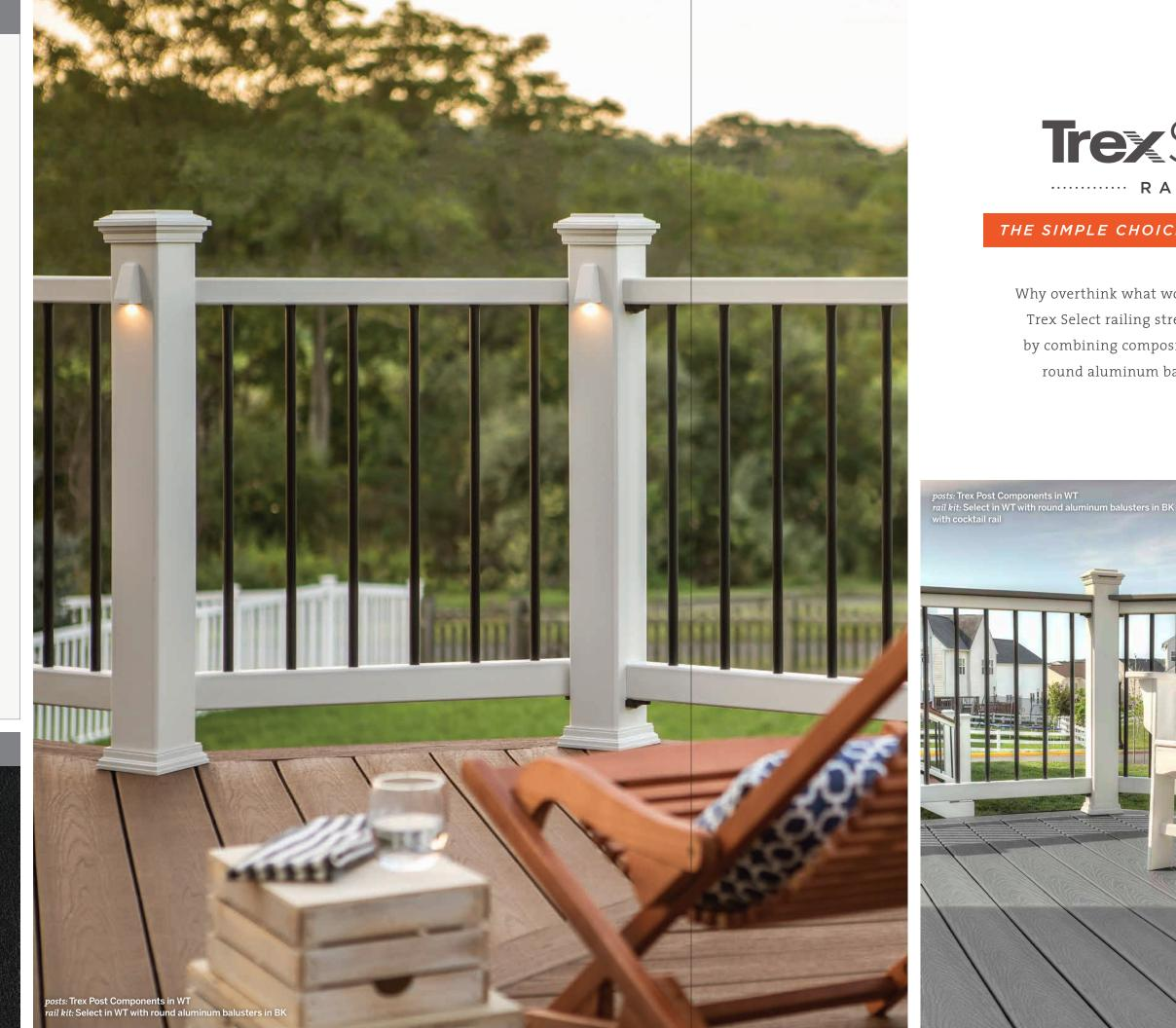






TIMELESS DESIGN YOU CAN TRUST-AND TAILOR

No other line offers the freedom to mix and match infill and rails like Trex Transcend. As strong and sturdy as its namesake decking, Transcend puts every color combination within reach. Get style-specific or eliminate the guesswork with pre-designed kits.



Classic White WT

ALUMINUM

Charcoal Black BK



THE SIMPLE CHOICE FOR YOUR BACKYARD

Why overthink what works? Crisp, safe and effective, Trex Select railing streamlines the design process by combining composite rails in Classic White and round aluminum balusters in Charcoal Black.







	ALUMINUM RAILING	ROD RAIL	MESH RAILING	GLASS RAILING					
		RAIL KITS							
POSTS & RAILS		Aluminum ¹							
INFILLS	Round aluminum balusters OR Square aluminum balusters	balusters OR Aluminum rods Square aluminum		Glass panel ²					
AVAILABLE COLORS	3	3	2	2					
CURVABLE	3								
COCKTAIL RAIL ⁴	\mathbf{O}	۲	•						
соѕт	\$\$-\$\$\$								
STYLE	MODERN								

Composite Square composite balusters OR Round aluminum balusters Composite: 3 Aluminum: 1 \$\$-\$\$\$ TRADITIONAL

¹Rails also compatible with composite Trex Post Components.

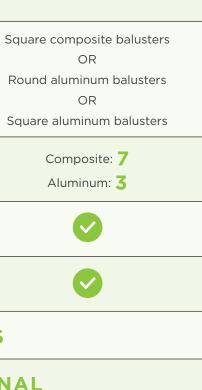
² Glass infill panel not sold by Trex.

³ See trex.com for more information on curving Trex Signature Railing.
⁴ A cocktail rail uses Trex Transcend or Select deck boards as an additional surface for drinks and more. All deck boards sold separately.



Trex Select[®] ······ R A I L I N G ······






RAIL KIT
Composite
Round aluminum balusters
1
\$
STANDARD



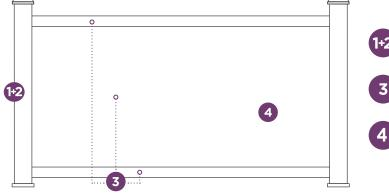
Look A: Aluminum Posts

Keep it consistent with aluminum posts and rails, available in three powder-coated colors.



Look B: Composite Posts

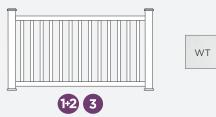
Create a mixed materials look with Trex Post Components and aluminum rails. The addition of composite allows for even more color combinations.



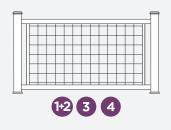


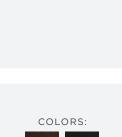
MESH OR GLASS INFILL PANEL

ALUMINUM RAILING



MESH RAILING





COLORS:

ΒZ

ΒK



BK

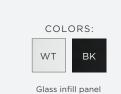
ΒZ



GLASS RAILING

1+2 3

ROD RAIL

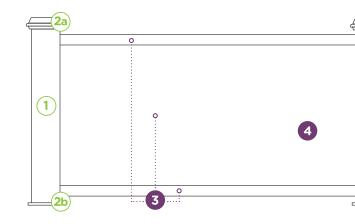


COLOR COMBINATIONS:

First color denotes rails:

second color denotes infill.

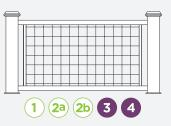
not sold by Trex.



ALUMINUM RAILING



MESH RAILING






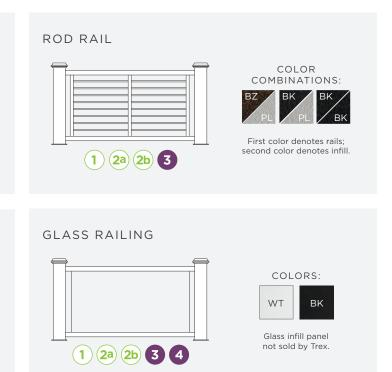
Mesh is 316 mill-finish stainless steel.











Product Options

LOOK A

Continue with Step 1+2 to pick your aluminum posts.

LOOK B

Jump to Steps 1, 2a, 2b on page 22 to pick your composite posts.

STEP 1+2: PICK AN ALUMINUM POST STYLE



ALUMINUM POST Use for a traditional aluminum post look.




Applications Heights 37", 43" Horizontal 53″ Stair



ΒK ΒZ WT



*Stair crossover applications can only be achieved with the use of a swivel crossover bracket. See page 53. (item# XX25RCSWSCBKTAL).



Check out preassembled square baluster panels in Step 3 for easy installation on page 23.



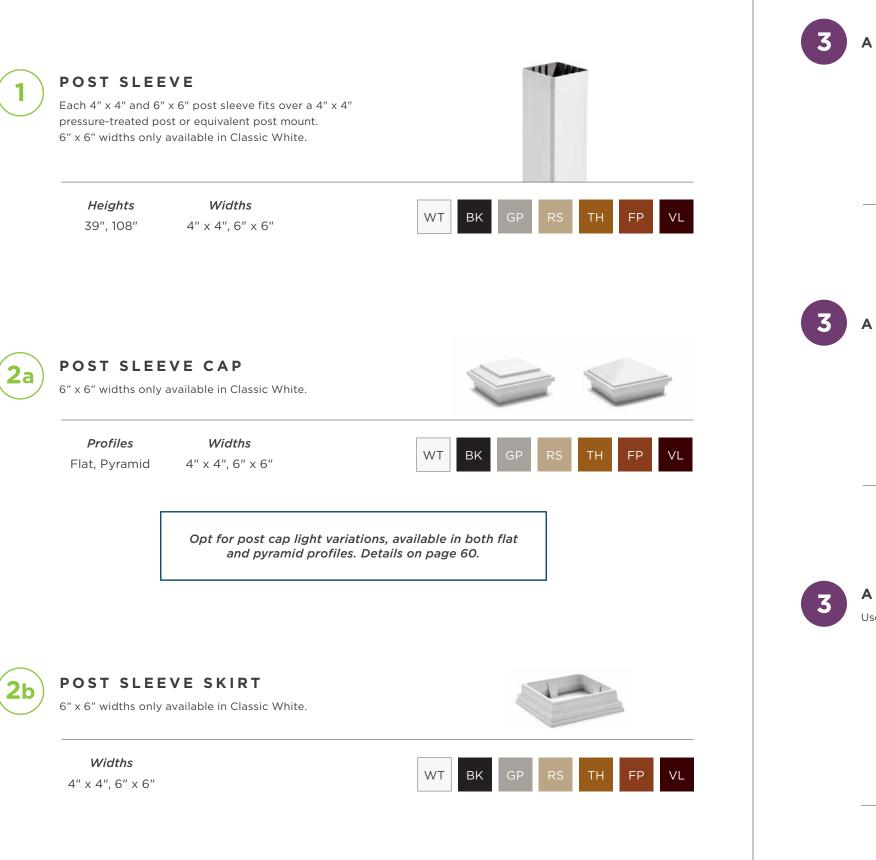





Brackets Line, End, Corner

ΒK

STEP 1, 2A, 2B: PICK A COMPOSITE POST STYLE





STEP 3: GO WITH A RAIL KIT








First color denotes rails; second color denotes infill.



3

MESH RAIL KIT


Mesh infill sold separately. See Step 4 to complete your build.



6′, 8′

Heights 36", 42" Lengths **Applications** Horizontal, Stair



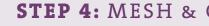


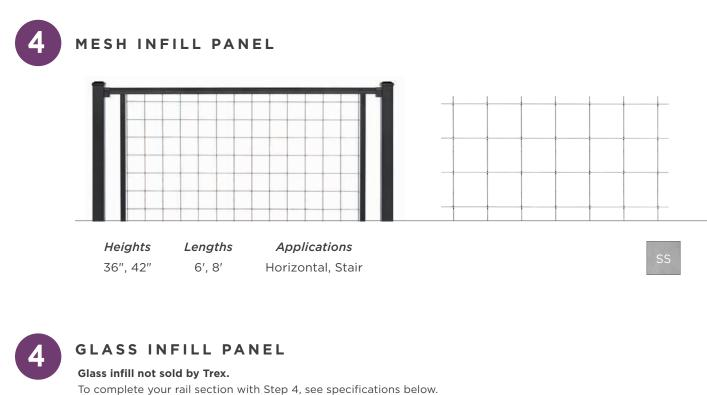
GLASS RAIL KIT Glass infill not sold by Trex.




Lengths **Applications** 6′ Horizontal

ΒK WT







Additional Specs

36" (914 mm) high rail: 1/4" x 32-5/16" x 67" max. (6 mm x 821 mm x 1702 mm) 42" (1067 mm) high rail: 1/4" x 38-5/16" x 67" max. (6 mm x 973 mm x 1702 mm)

> Want an additional surface for drinks, planters and more? Add a cocktail rail using Transcend or Select deck boards. For installation, see Cocktail Rail Bracket on page 52.

Not compatible with Signature Glass railing.

STEP 4: MESH & GLASS INFILL PANELS

GLASS INFILL PANEL SPECIFICATIONS:

Source 1/4" tempered glass infill locally by contacting your local glass supplier or call 1-800-BUY-TREX for more information.



Traditional style made simple WITH RAIL KITS

A Transcend kit includes composite top and bottom rails and your choice of square composite or round aluminum balusters. That means:

. Fewer steps in your selection and ordering processes











Railing componentry all in one box*

Pre-designed in our most popular looks

KIT 3: COCKTAIL RAIL & ROUND ALUMINUM BALUSTER



A cocktail kit allows for a Transcend or Select deck board** to be installed on top of a Universal top/bottom rail, creating the perfect flat surface for beverages, planters and more

Cocktail Rail Kits only available with rails in WT with round aluminum balusters in BK.

*Post, cap and skirt sold separately.

**All deck boards sold separately.

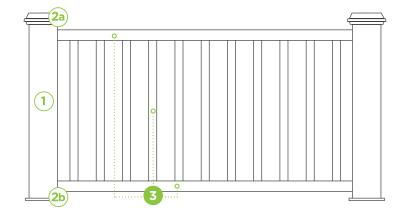
Look A: Rail Kit

Available in our most popular composite hues, a Transcend kit simplifies decision making.

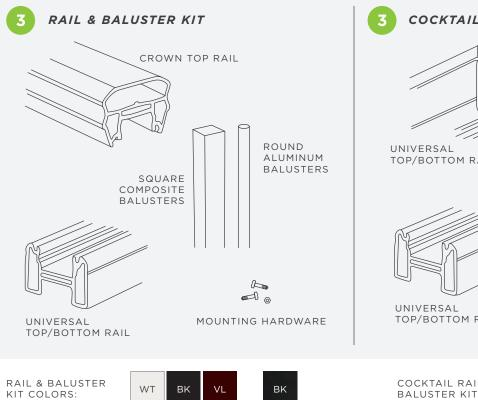


Look B: Custom Build

To choose from our full suite of colors and additional baluster options, go custom.







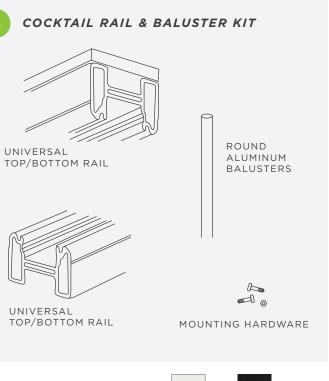
ΒK

Aluminum

WT

ΒK

Composite

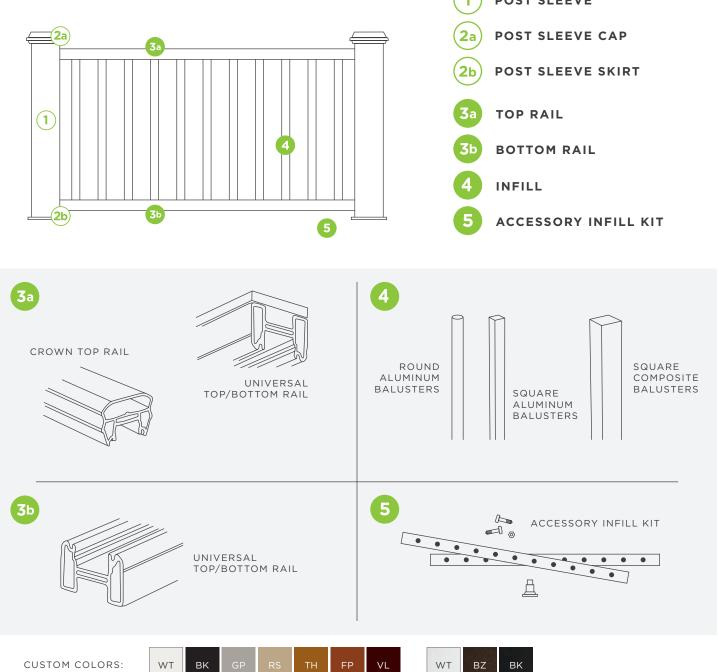


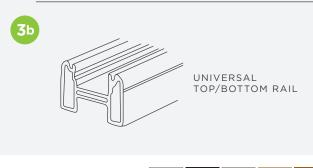




Composite Aluminum





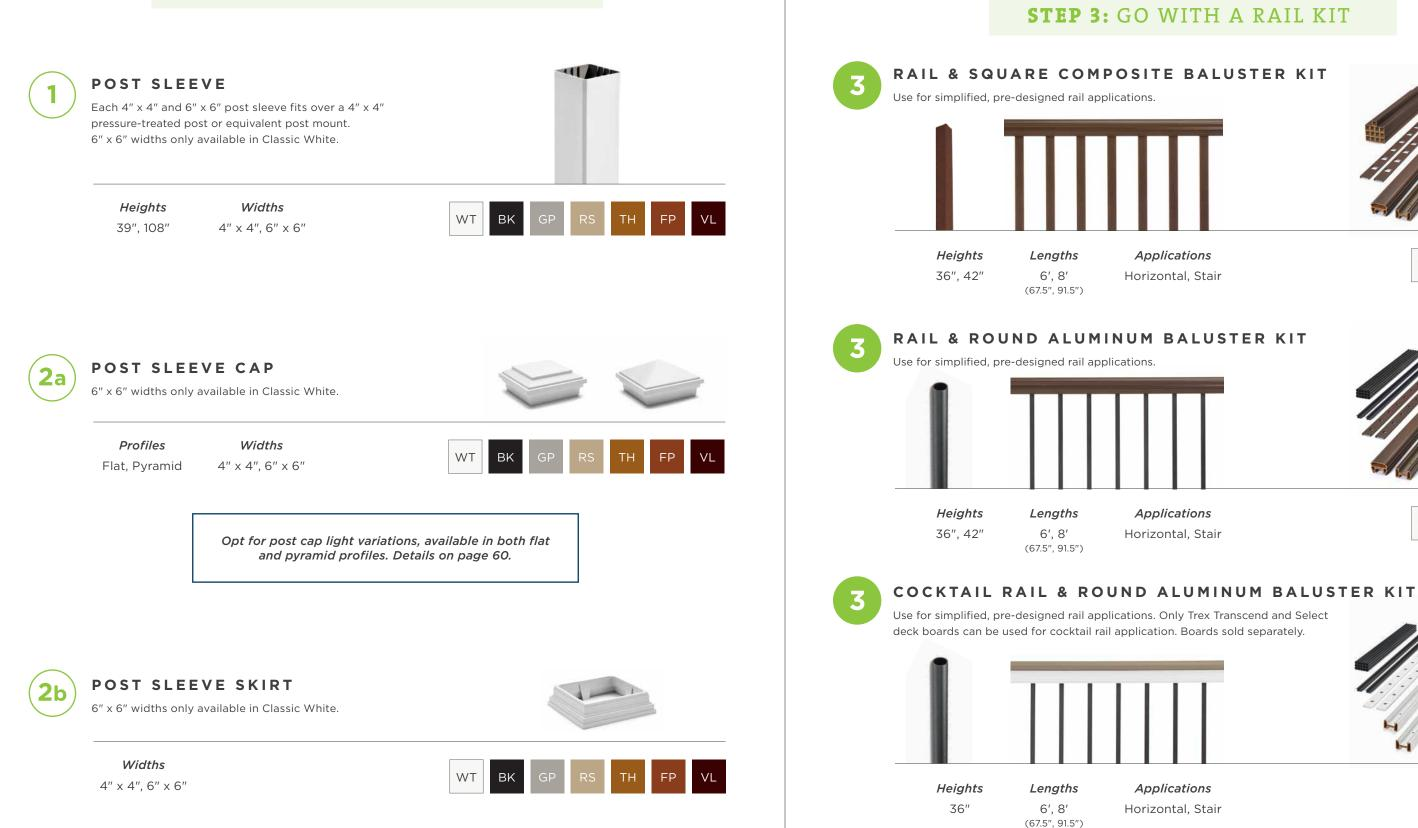


Composite



Product Options

STEPS 1, 2A, 2B: PICK A POST STYLE





STEP 3: GO WITH A RAIL KIT



.....

LOOK A

Continue with Step 3 to

complete your kit look.



Applications Horizontal, Stair







Applications Horizontal, Stair














STEP 4: CHOOSE AN INFILL



WT	ΒZ	BK





GLASS INFILL PANEL

Glass infill not sold by Trex.

To complete your rail section with Step 4, see specifications below.



GLASS INFILL PANEL SPECIFICATIONS: Source 1/4" tempered glass infill locally by contacting your local glass supplier or call 1-800-BUY-TREX for more information.

Additional Specs

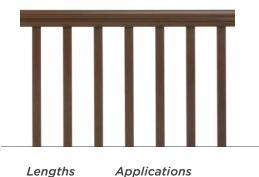
36" (914 mm) high rail: 1/4" x 32-5/16" x 67" max. (6 mm x 821 mm x 1702 mm) 42" (1067 mm) high rail: 1/4" x 38-5/16" x 67" max. (6 mm x 973 mm x 1702 mm)

STEP 5: SELECT AN ACCESSORY INFILL KIT



SQUARE COMPOSITE BALUSTER INFILL KIT

Use this hardware to assemble a railing section consisting of square composite balusters.




Lengths 6', 8'


Horizontal, Stair







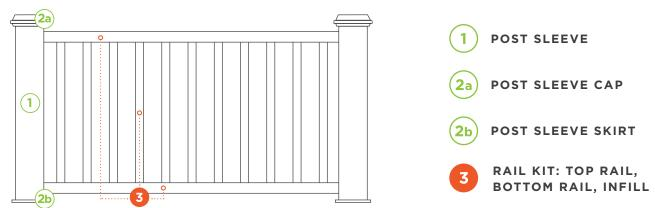
6′

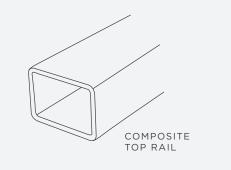




The Standard Look

Trex Select rails and balusters come in one neutral colorway—which means choosing your Trex Post Components is the only choice you'll have to make.






KIT COLORS: WT

ΒK Composite Aluminum

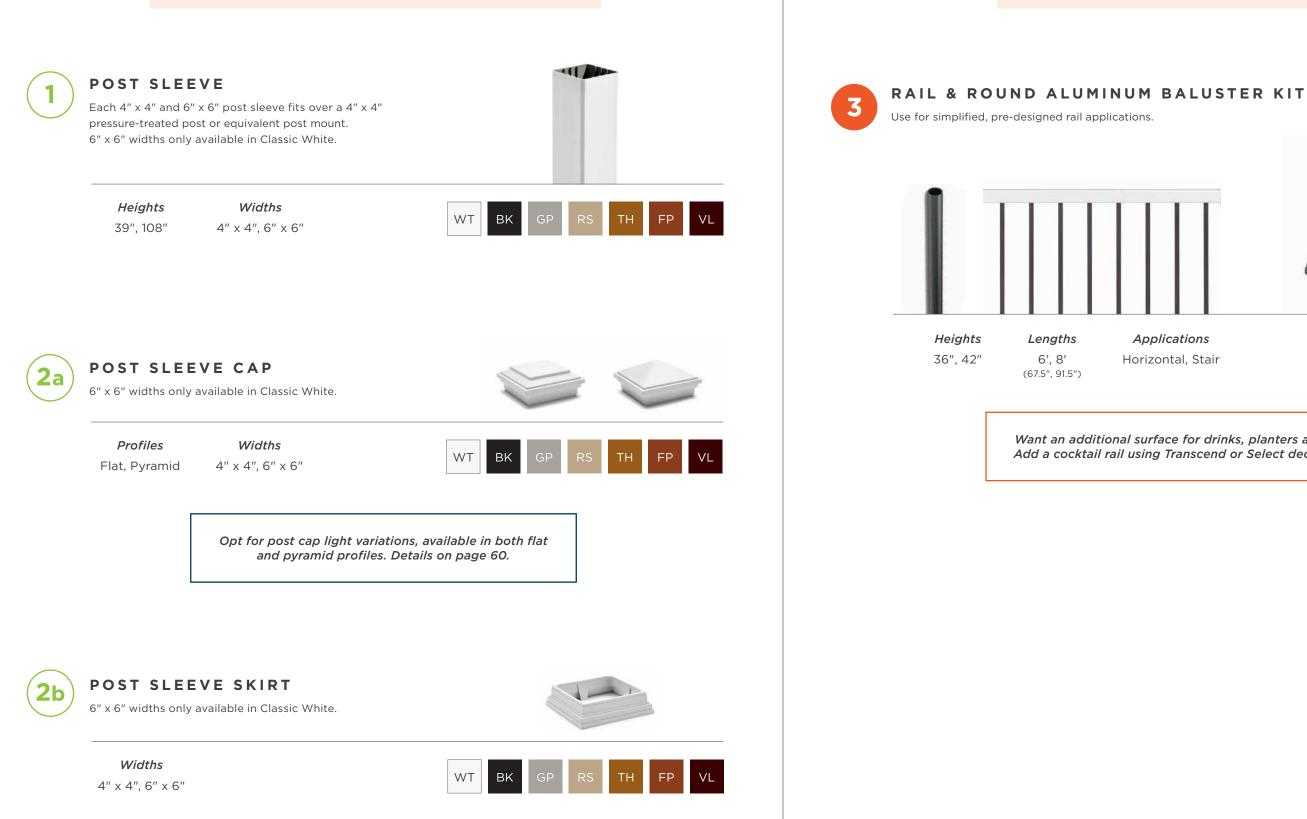






Product Options

STEPS 1, 2A, 2B: PICK A POST STYLE



STEP 3: GO WITH A RAIL KIT



Applications Horizontal, Stair

WT

Want an additional surface for drinks, planters and more? Add a cocktail rail using Transcend or Select deck boards.

The ultimate railing shortcut

TREX® DECKING & RAILING DUOS

Trex created Decking & Railing Duos to simplify your planning process. Our design team perfectly matched **three unique railing looks** to each of our composite board colors. The result? More than 60 unique ensembles, all accompanied with a thorough materials list to make ordering easy.

Take a look at the three options we curated for Transcend Spiced Rum decking.


Visit **trex.com/duos** to see each and every combination.







featuring: Transcend Spiced Rum Decking & Railing Duo SR-3





TREX RAILING enhancements

Whether you want to brighten your outdoor space or ensure it's accessible, a few add-ons can truly elevate a deck. Our enhancements are just as durable and design-minded as our railing.


ADA HANDRAIL

.....





OUTDOOR LIGHTING





ALUMINUM GATES

.....



ALUMINUM ADA COMPLIANT HANDRAIL

STRENGTH, DURABILITY & ACCESSIBILITY

Compatible with every Trex railing option, our sturdy aluminum handrails feature an AAMA-2604 compliant finish that resists fading and corrosion.

Find product specifications on page 62.



OUTDOOR LIGHTING

HOW SPACES GO FROM INVISIBLE TO INVITING

Our soft white, energy-efficient LED lighting includes post cap lights, recessed deck lights, stair risers and more, all backed by a limited warranty.

Discover lighting options compatible with every Trex railing line on page 60.







ALUMINUM GATES

ENTER SUPERIOR SECURITY

Our powder-coated aluminum gates add secure entrances to any outdoor space and can be easily customized to fit openings up to 48" wide.

See color and baluster options on page 63.

TREX POST COMPONENTS

POST SLEEVE 1

COMPONENT		DIMENSIONS	ITEM #	COLORS
Post Sleeve		4" x 4" x 39" Composite Post Sleeve Actual external dimensions: 4.45 in x 4.45 in x 40 in (113 mm x 113 mm x 101 cm)		WT BK GP
		4" x 4" x 108" Composite Post Sleeve Actual external dimensions: 4.45 in x 4.45 in x 108 in (113 mm x 113 mm x 274 cm)	XX0404108APS	RS TH FP VL
		6" x 6" x 39" Composite Post Sleeve Actual external dimensions: 5.5 in x 5.5 in x 40 in (139 mm x 139 mm x 990 mm)	WT060639APS	WT
		6" x 6" x 108" Composite Post Sleeve Actual external dimensions: 5.5 in x 5.5 in x 108 in (139 mm x 139 mm x 274 cm)	WT0606108APS	WT

(2a)POST SLEEVE CAP

COMPONENT	DIMENSIONS	ITEM #	COLORS
Post Sleeve Cap Includes 1 post sleeve cap.	Flat 4" x 4" Composite Post Sleeve Cap Actual internal dimensions: 4.55 in x 4.55 in (115 mm x 115 mm)	PXXSQCAP4X4	WT BK GP RS
Also available with LED lighting. See page 60.	Pyramid 4" x 4" Composite Post Sleeve Cap Actual internal dimensions: 4.55 in x 4.55 in (115 mm x 115 mm)	PXXPYCAP4X4	TH FP VL
	Flat 6" x 6" Composite Post Sleeve Cap Actual internal dimensions: 5.55 in x 5.55 in (140 mm x 140 mm)	PWTSQCAP6X6	
	Pyramid 6" x 6" Composite Post Sleeve Cap Actual internal dimensions: 5.55 in x 5.55 in (140 mm x 140 mm)	PWTPYCAP6X6	- WT

POST SLEEVE SKIRT (**2**b)

COMPONENT	DIMENSIONS	ITEM #	COLORS
Post Sleeve Skirt Includes 1 post sleeve skirt.	4" x 4" Composite Post Sleeve Skirt Actual internal dimensions: 4.55 in x 4.55 in (115 mm x 115 mm)	PXXSKIRT4X4	WT BK GP RS TH FP VL
	6" x 6" Composite Post Sleeve Skirt Actual internal dimensions: 5.55 in x 5.55 in (140 mm x 140 mm)	PWTSKIRT6X6	WT

ACCESSORIES

	COMPONENT	DESCRIPTION	ITEM #	COLORS
	Aluminum Surface Mount Post Includes 2 aluminum inserts with set screws and one 2.5" IRC-compliant	The Surface Post Mount is an alternative to a traditional wood post under the post sleeve. It is designed to be used on either decks or	ALPOSTMOUNT36	n/a
-	aluminum post with base. Mounting hardware sold separately.	concrete surfaces. Actual external dimensions of insert: 3.75 in x 3.75 in x 7 in (95 mm x 95 mm x 177 mm)	ALPOSTMOUNT42	li/d
	Aluminum Surface Mount Post Hardware Includes 1 back plate, (4) 3/8" x 6" HG bolts, 8 flat washers and 4 hex nuts.	Designed specifically to connect the 36" or 42" Trex Surface Post Mount to a wood deck surface.	ALPOSTHWDECK	n/a
	Aluminum Joist Mount Post Includes 63" aluminum post (cut-to-length), aluminum inserts with set screws, 1/2" HG bolts, washers and nuts and a bolt spacing template.	For use with all Trex railing heights and 4" x 4" and 6" x 6" Trex composite post sleeves. Actual external dimensions of insert: 3.75 in x 3.75 in x 7 in (95 mm x 95 mm x 177 mm)	CPJMNTPOST63	n/a

TREX POST COMPONENTS

TREX SIGNATURE RAILING

1+2 POSTS, CAPS & SKIRTS

COMPONENT	ORIENTATION	DIMENSIONS	ITEM #	COLORS
Aluminum Post Includes post, cap and skirt.	Horizontal	2.5" x 2.5" x 37" Post	XXAL252537RCAP	WT BZ BK
		2.5" x 2.5" x 43" Post	XXAL252543RCAP	
	Stair	2.5" x 2.5" x 53" Post	XXAL252553RCAP	
Aluminum Crossover Post	Horizontal	2.5" x 2.5" x 36" Crossover Post	XXAL252536RCCP	WT BZ
-	honzontar	2.5" x 2.5" x 42" Crossover Post	XXAL252542RCCP	BK
Aluminum Joist Mount Post Includes post, cap, skirt, hardware and spacing template. For use with Trex Elevations' Steel Deck Framing or wood framing.	Horizontal	2.5" x 2.5" x 63" Joist Mount Post	XXJMNTPOST63	WT BZ BK
Aluminum Post	Line	2.5" x 2.5" x 37" Post with Brackets	BKAL252537RCAPLINE	
with Premounted Brackets Includes post with premounted brackets,		2.5" x 2.5" x 43" Post with Brackets	BKAL252543RCAPLINE	
cap and skirt.	End	2.5" x 2.5" x 37" Post with Brackets	BKAL252537RCAPEND	ВК
	End	2.5" x 2.5" x 43" Post with Brackets	BKAL252543RCAPEND	BK
	Corner	2.5" x 2.5" x 37" Post with Brackets	BKAL252537RCAPCNR	
	Comer	2.5" x 2.5" x 43" Post with Brackets	BKAL252543RCAPCNR	

Dimensions above are nominals. See below for actuals and metrics.

2.5 in x 2.5 in x 36 in (63 mm x 63 mm x 914 mm) 2.5 in x 2.5 in x 37 in (63 mm x 63 mm x 939 mm) 2.5 in x 2.5 in x 42 in (63 mm x 63 mm x 106 cm)

2.5 in x 2.5 in x 43 in (63 mm x 63 mm x 109 cm) 2.5 in x 2.5 in x 53 in (63 mm x 63 mm x 134 cm) 2.5 in x 2.5 in x 63 in (63 mm x 63 mm x 160 cm)

TREX SIGNATURE RAILING

3 RAIL KITS

	COMPONENT	ORIENTATION	DIMENSIONS	ITEM #	COLORS
	Aluminum Rail &		6' x 36" Rail & Baluster Kit	XXAS0636HRK	
	Square Baluster Kit Includes top rail, bottom rail, balusters, mounting and support hardware.		8' x 36" Rail & Baluster Kit	XXAS0836HRK	
		Horizontal	6' x 42" Rail & Baluster Kit	XXAS0642HRK	
			8' x 42" Rail & Baluster Kit	XXAS0842HRK	WT
			6' x 36" Rail & Baluster Kit	XXAS0636SRK	BZ BK
		Chain	8' x 36" Rail & Baluster Kit	XXAS0836SRK	
		Stair	6' x 42" Rail & Baluster Kit	XXAS0642SRK	
			8' x 42" Rail & Baluster Kit	XXAS0842SRK	
			6' x 36" Rail & Baluster Kit	XXAR0636HRK	
ы В И	Aluminum Rail & Round Baluster Kit	Horizontal	8' x 36" Rail & Baluster Kit	XXAR0836HRK	WT BZ BK
AILIN	Includes top rail, bottom rail, balusters, mounting and support hardware.		6' x 42" Rail & Baluster Kit	XXAR0642HRK	
α Σ			8' x 42" Rail & Baluster Kit	XXAR0842HRK	
ALUMINUM		Stair	6' x 36" Rail & Baluster Kit	XXAR0636SRK	
ΜN			8' x 36" Rail & Baluster Kit	XXAR0836SRK	
ΑL			6' x 42" Rail & Baluster Kit	XXAR0642SRK	
			8' x 42" Rail & Baluster Kit	XXAR0842SRK	
	Aluminum Preassembled Square Baluster Panel		4' x 36" Preassembled Panel	BKASO436HRPNL	
	Includes a preassembled panel of railing with square balusters.	Horizontal	6' x 36" Preassembled Panel	BKASO636HRPNL	
	Mounting hardware sold separately.		8' x 36" Preassembled Panel	BKAS0836HRPNL	
			4' x 42" Preassembled Panel	BKAS0442HRPNL	BK
	11111		6' x 42" Preassembled Panel	BKAS0642HRPNL	
			8' x 42" Preassembled Panel	BKAS0842HRPNL	

Dimensions above are nominals. See below for actuals and metrics.

XX=COLOR PREFIX

4' x 36": 48 in x 36 in (122 cm x 914 mm) 4' x 42": 48 in x 42 in (122 cm x 106cm) 6' x 42": 72 in x 42 in (182 cm x 106 cm)

8' x 36": 96 in x 36 in (243 cm x 914 mm) 8' x 42": 96 in x 42 in (243 cm x 106 cm)

TREX SIGNATURE RAILING

RAIL KITS (continued) 3

	COMPONENT	ORIENTATION	DIMENSIONS	ITEM #	COLORS
	Rod Rail Kit		6' x 36" Rod Rail Kit	XXXXROD0636HRK	
	Includes top rail, bottom rail, rods, mounting and support hardware.	Horizontal	8' x 36" Rod Rail Kit	XXXXROD0836HRK	
AIL		Horizontai	6' x 42" Rod Rail Kit	XXXXROD0642HRK	
R			8' x 42" Rod Rail Kit	XXXXROD0842HRK	BKPL BZPL
ROD			6' x 36" Rod Rail Kit	XXXXROD0636SRK	BKBK
		Stair	8' x 36" Rod Rail Kit	XXXXROD0836SRK	First color denotes rails; second color denotes infill.
		Stair	6' x 42" Rod Rail Kit	XXXXROD0642SRK	denotes infili.
			8' x 42" Rod Rail Kit	XXXXROD0842SRK	
	Mesh Rail Kit		6' x 36" Mesh Railing Kit	XXA0636PNLHRK	
	Includes top rail, bottom rail, foot block, verticals, anti-rattle gaskets, hardware and bracket pack. Mesh infill sold separately.	Horizontal	8' x 36" Mesh Railing Kit	XXA0836PNLHRK	BZ BK
U Z			6' x 42" Mesh Railing Kit	XXA0642PNLHRK	
AILIN			8′ x 42″ Mesh Railing Kit	XXA0842PNLHRK	
H R		Stair	6′ x 36″ Mesh Railing Kit	XXA0636PNLSRK	
ΜES			8′ x 36″ Mesh Railing Kit	XXA0836PNLSRK	
			6' x 42" Mesh Railing Kit	XXA0642PNLSRK	
			8' x 42" Mesh Railing Kit	XXA0842PNLSRK	
GLASS RAILING	Glass Rail Kit Includes top rail, bottom rail, foot block, verticals, hardware and bracket pack. Glass infill not sold by Trex. To complete your rail section, source glass infill locally.	Horizontal	6' Glass Railing Kit	XXA06HGLRK	WT BK

Dimensions above are nominals. See below for actuals and metrics.

6' x 36": 72 in x 36 in (182 cm x 914 mm) 6' x 42": 72 in x 42 in (182 cm x 106 cm) 8' x 42": 96 in x 42 in (243 cm x 106 cm)

4 INFILL PANEL

	COMPONENT	ORIENTATION	DIMENSIONS	ITEM #	COLORS
ш Z	Mesh Panel		6' x 36" Mesh Panel	SSMESH0636HZ	
ΡA	Includes 316L stainless steel mesh panel.	Horizontal	8' x 36" Mesh Panel	SSMESH0836HZ	
ЕSН	For use with Trex Signature Mesh Kit.		8' x 42" Mesh Panel	SSMESH0842HZ	SS
Σ		Stair	Universal 316L Mesh Panel	SSMESHUNIVST	

Dimensions above are nominals. See below for actuals and metrics.

6' x 36": 64 in x 32.375 in (162 cm x 822 mm) 8' x 36": 88 in x 32.375 in (223 cm x 822 cm) Universal 316: 108.1875 in x 36.1875 (274 cm x 919mm)



ACCESSORIES

COMPONENT	DESCRIPTION	ITEM #	COLORS
IRC Aluminum Mounting Plate & Hardware Includes hardware for 2.5" IRC Trex Signature surface mount posts, 1 aluminum bracket plate, 4 HG carriage bolts and 4 HG washers and nuts.	Surface mount post attachment hardware for wood substructure used to achieve IRC-compliant post attachment.	ALPOSTHWDECK	n/a
Concrete Post Mount Kit Includes 4 3/8" x 3-3/4" (10 mm x 95 mm) expansion anchors, 4 flat washers and 4 hex nuts.	Surface mount post attachment hardware for concrete used to achieve IRC-compliant post attachment.	ALPOSTHWCONC	n/a
Fascia Mount Bracket - Wood Framing Includes fascia mount bracket.	Required for the mounting of Trex Signature joist mount post; for fascia mount applications only.	XXFMNTWOOD	WT BZ BK
Fascia Mount Post - Corner Kit Includes fascia mount bracket and hardware for 2.5" Trex Signature joist mount post.	Mounting bracket and hardware for joist mount double-corner posts, used for fascia-mounted Trex Signature railing installations. Fascia mount brackets also required. For wood frames only.	XXCORNERFMNTWOOD	WT BZ BK

XX=COLOR PREFIX

WT Classic White BZ Bronze BK Charcoal Black SS Stainless Steel

TREX SIGNATURE RAILING

PANEL	A (WIDTH)	B (HEIGHT)	C (CROSS-HATCHING)
6' x 36" Horizontal	64″	32.375″	
8' x 36" Horizontal	88″	32.375″	411
8' x 42" Horizontal	88″	38.375″	4"
8' x 42" Stair	108.1875″	36.1875″	

TREX SIGNATURE RAILING

ACCESSORIES (continued)

COMPONENT	DESCRIPTION	ORIENTATION	ITEM #	COLORS	
Rod Rail Vertical Kits		Horizontal	XX36RODHVERTK	_	
Includes end verticals, anti-rattle straws	Used as an accessory for cut rod rail kit sections.		XX42RODHVERTK	BK	
and mounting hardware.	Brackets not included.	Stair	XX36RODSVERTK	PL	
		Stall	XX42RODSVERTK		
Trex Signature Bracket Templates Includes 1 reusable template.	Simplify bracket placement when installing Trex Signature aluminum railing with 4" x 4" Trex aluminum posts.	Horizontal	SIGTEMP4X4SLEEVE		
() (3) TextSoretize	Simplify bracket placement when installing Trex Signature aluminum posts.	Horizontai	SIGTEMPIRCPOST	n/a	
Cocktail Rail Bracket Includes 10 brackets and 40 color-matched screws.	Mounting hardware to attach a deck board or 2" x 4" cocktail rail to the top rail of Trex Signature rail kits. Only Trex Transcend and Select deck boards can be used. Not compatible with Signature glass.	n/a	XXCTBKTAL10PK	WT BZ BK	
Fixed Bracket Includes 2 top rail brackets with covers, 2 bottom rail brackets with covers and 1 fastener pack.	Supplementary brackets for cut rail	Horizontal	XXFHBKTAL	WT	
	sections.	Stair	XXFSBKTAL	BZ BK	
Tabless Fixed Bracket Includes 2 top rail brackets with covers, 2 bottom rail brackets with covers, 1 fastener pack and 2 3M VHB adhesive tabs.	Brackets with tabs removed to work with assembled panels, glass railing and mesh railing.	Horizontal	XXFHBKTALPNL	WT BZ BK	

TREX SIGNATURE RAILING

ACCESSORIES (continued)

COMPONENT	DESCRIPTION	ORIENTATION	ITEM #	COLOR
Swivel Bracket		Horizontal	XXSWHBKTAL	
Includes 2 swivel brackets per kit: 1 top and 1 bottom, 2 fastener covers and 1 fastener pack.	Use for angled applications to achieve up to a 45° angle off of a post.	Stair	XXSWSBKTAL	BZ BK
Compound Swivel Bracket Includes 2 swivel brackets: 1 top and 1 bottom, 2 fastener covers and 1 fastener pack.	Use for applications where maximum bracket flexibility is required, such as flared stair railing. Use in place of fixed stair brackets.	Stair	XXCPDSWBKTAL	WT BZ BK
Crossover Brackets Includes 2 top rail brackets with covers, 2 bottom rail brackets with covers and 1 fastener pack.	Use to create continuously graspable top rail on horizontal sections. Bracket is included on horizontal crossover posts (see page 48).	Horizontal	XX25FHCBKTAL	WT BZ BK
Swivel Crossover Bracket Includes 2 swivel brackets per kit: 1 top and 1 bottom.	Use to maintain an uninterrupted top rail down stairs. Internal nut loosens to allow various angles.	Stair	XX25RCSWSCBKTAL	WT BZ BK
Aluminum Foot Block Includes 1 foot block, anchor and fastener.	Use to reinforce the bottom rail. Required for 8' sections.	Horizontal	XXALFTBLK	WT BZ BK
Touch-up Pen Includes 1 touch-up pen.	If you scratch a Trex Signature aluminum rail, use these touch-up pens to make the issue disappear.	n/a	XXTOUCHUPPEN	WT BZ BK

TREX TRANSCEND RAILING

RAIL KITS

	COMPONENT	ORIENTATION	DIMENSIONS	ITEM #	COLORS
RS	Rail & Square Composite Baluster Kit		6' x 36" Rail & Baluster Kit	XX0636HRK	
STE	Includes Crown top rail, Universal top/ bottom rail, square balusters, baluster	Horizontal	8' x 36" Rail & Baluster Kit	XX0836HRK	WT BK
ALU	spacers, adjustable foot block and mounting hardware.	Honzontai	6' x 42" Rail & Baluster Kit	XX0642HRK	VL
В Ш	Color option indicates rails and balusters.		8' x 42" Rail & Baluster Kit	XX0842HRK	
0 S I T			6' x 36" Rail & Baluster Kit	WT0636SRK	WT
Δ Σ		Stair	8' x 36" Rail & Baluster Kit	XX0836SRK	WT BK
0 0			8' x 42" Rail & Baluster Kit	XX0842SRK	UL DK
RS	Rail & Round Aluminum Baluster Kit		6' x 36" Rail & Baluster Kit	XXRD0636HRK	
USTE	Includes Crown top rail, Universal top/ bottom rail, round aluminum balusters, baluster spacers, adjustable foot block	Llevizental	8' x 36" Rail & Baluster Kit	XXRD0836HRK	
BALU	and mounting hardware. Color options indicate rails.	Horizontal	6' x 42" Rail & Baluster Kit	XXRD0642HRK	WT
Σ Ω	Round aluminum balusters come in Charcoal Black.		8' x 42" Rail & Baluster Kit	XXRD0842HRK	BK VL
N N N N N			8' x 36" Rail & Baluster Kit	XXRD0836SRK	
ALI		Stair	8' x 42" Rail & Baluster Kit	XXRD0842SRK	
۸IL	Cocktail Rail & Round Aluminum Baluster Kit Includes two Universal top/bottom rails, round aluminum balusters, baluster spacers, adjustable foot block and		6' x 36" Cocktail Rail & Baluster Kit	WTRD0636HRKCKTL	
KTAIL RA	mounting hardware. Color option indicates rails. Round aluminum balusters come in Charcoal Black. Only Trex Transcend and Select deck boards	Horizontal	8' x 36" Cocktail Rail & Baluster Kit	WTRD0836HRKCKTL	WT
СОСК	can be used for cocktail rail application.	Stair	8' x 36" Cocktail Rail & Baluster Kit	WTRD0836SRKCKTL	

3a TOP RAILS COMPONENT **Crown Top Rail** Includes 1 Crown top rail. 8' Universal Top/Bottom Rail Includes 1 Universal top/bottom rail. For use when installing a cocktail rail application.

BOTTOM RAILS 3b



Dimensions above are nominals. See below for actuals and metrics. 6': 67.5 in (171 cm) 8' : 91.5 in (232 cm)

Dimensions above are nominals. See below for actuals and metrics.

6' x 36'': 67.5 in x 36 in (171 cm x 914 mm) 6' x 42'': 67.5 in x 42 in (171 cm x 106 cm) 8' x 42'': 91.5 in x 42 in (232 cm x 106 cm)

XX=COLOR PREFIX

XX=COLOR PREFIX

54

TREX TRANSCEND RAILING

DIMENSIONS	ITEM #	COLORS
6' Crown Top Rail	XXCROWNTR06	WT BK GP RS
8' Crown Top Rail	XXCROWNTR08	TH FP VL
6' Universal Top Rail	XXUNIVTBR06	WT BK GP
8' Universal Top Rail	XXUNIVTBR08	RS TH FP VL

DIMENSIONS	ITEM #	COLORS
Universal Bottom Rail	XXUNIVTBR06	WT BK GP RS
Universal Bottom Rail	XXUNIVTBR08	RS TH FP VL

TREX TRANSCEND RAILING

INFILLS

	COMPONENT	DIMENSIONS	ITEM #	COLORS
0 S I T E	Square Composite Balusters	Balusters for 36" Rail Height <i>16 pack</i>	XX020230SBK	WT BK GP RS
COMPO	composite balusters.	Balusters for 42" Rail Height <i>16 pack</i>	XX020236SBK	TH FP VL
	Round Aluminum Balusters	Balusters for 36" Rail Height 20 pack	XXTA30RBK	WT
ΜΟΝΙ	aluminum balusters.	Balusters for 42" Rail Height 20 pack	XXTA36RBK	BZ BK
ALUMI	Square Aluminum Balusters	Balusters for 36″ Rail Height 20 pack	XXTA30SBK	WT
	aluminum balusters.	Balusters for 42″ Rail Height 20 pack	XXTA36SBK	BZ BK

Dimensions above are nominals. See below for actuals and metrics.

Composite 36": 1.418 in x 1.418 in x 30.375 (36 mm x 36 mm x 771 mm) Composite 42": 1.418 in x 1.418 in x 36.375 (36 mm x 36 mm x 923 mm) Aluminum 36": .75 in x 30.25 in (19 mm x 768 mm) Aluminum 42": .75 in x 36.25 in (19mm x 920 cm)

HOW MANY BALUSTERS DO YOU NEED TO COMPLETE A RAILING SECTION?

BALUSTER TYPE	ORIENTATION	6' SECTION	8' SECTION
Square	Horizontal	13	18
Square composite	Stair	11	15
Round/Square	Horizontal	15	20
aluminum	Stair	12	16

TREX TRANSCEND RAILING

5 ACCESSORY INFILL KITS

	COMPONENT	ORIENTATION	DIMENSIONS	ITEM #	COLORS
ш	Square Composite Baluster Infill Kit	Horizontal	6' Accessory Infill Kit	XXSQHIK06	
POSIT	Includes 2 baluster spacers, adjustable foot block	Horizontai	8' Accessory Infill Kit	XXSQHIK08	WT BK GP
C O M P	and mounting hardware.	Stair	6' Accessory Infill Kit	XXSQSIK06	RS TH FP VL
		Stall	8' Accessory Infill Kit	XXSQSIK08	
	Round Aluminum Baluster Infill Kit	Horizontal	6' Accessory Infill Kit	XXRDHIK06	
	Includes 2 baluster spacers, adjustable foot block and		8' Accessory Infill Kit	XXRDHIK08	WT BK GP - RS
_	mounting hardware.	Stair	6' Accessory Infill Kit	XXRDSIK06	TH FP VL
ALUMINUM		Stall	8' Accessory Infill Kit	XXRDSIK08	
ALUM	Square Aluminum Baluster Infill Kit	Horizontal	6' Accessory Infill Kit	XXASBKIH06	
	Includes 2 baluster spacers, adjustable foot block and	Tionzontar	8' Accessory Infill Kit	XXASBKIH08	WT BK GP - RS
	mounting hardware.	Stair	6' Accessory Infill Kit	XXASBKIS06	TH FP VL
		Stall	8' Accessory Infill Kit	XXASBKIS08	
GLASS	Glass Panel Infill Kit Includes panel support moldings, adjustable foot block and mounting hardware.	Horizontal	6' Accessory Infill Kit	XXGLIK06	WT BK GP RS TH FP VL

Dimensions above are nominals. See below for actuals and metrics.

6': 67.5 in (171 cm) 8' : 91.5 in (232 cm)

							XX=COLOR PREFIX	
	Composite: WT Classic White	BK Charcoal Black	GP Gravel Path	RS Rope Swing	TH Tree House	FP Fire Pit	VL Vintage Lantern	xx=c
ŝ				Aluminum:	WT Classic White	BZ Bronze	BK Charcoal Black	wт

TREX TRANSCEND RAILING

ACCESSORIES

COMPONENT	DESCRIPTION	ORIENTATION	ITEM #	COLOF	
Trex Transcend Bracket Templates Includes 1 reusable template.	Reusable template to simplify bracket placement when installing Trex Transcend Railing with 4" x 4" Trex Composite Post Sleeves	Horizontal	TSCTEMP4X4SLEEVE	n/a	
Foot Block Includes 1 adjustable foot block.	Used to reinforce the rail; required for every Trex composite rail section.	n/a	XXFTBLKPC	WT BK GP RS TH FP VL	
Mounting Hardware for Cut Rails Includes 2 Crown top rail gaskets, 4 Universal top/bottom rail gaskets, 4 RSB rail brackets,	Solution for the installation that	Horizontal	XXHZACCYKIT	WT BK GP	
8 rail-to-bracket fasteners, and 8 rail-to-post fasteners.	requires making two railing sections from one kit.	Stair	XXSTACCYKIT	RS TH FP VL	
Transcend RSB Bracket Pack 🛛 📾 🖤 🖉	Use this with mounting hardware kit	Horizontal	TSHBRACKET		
Includes RSB rail brackets, and the steners and rail-to-post fasteners.	without the gaskets.	Stair	TSSBRACKET	n/a	
O° Rail Gasket Pack Includes 2 Crown top rail gaskets and 4 Universal	Gasket pack for Trex Transcend railing installed at a 0° angle off the post.	Horizontal	XX00HGASK	WT BK GP RS	
top/bottom 🔊 🖄 rail gaskets.	Hardware not included.	Stair	XXOOSGASK	TH FP VL	
22.5° Rail Gasket Pack Includes 2 Crown top rail gaskets and 4 Universal top/bottom rail gaskets.	Gasket pack for Trex Transcend railing installed at a 22.5° angle off the post.	Horizontal	XX22HGASK	WT BK GP RS TH FP VL	
45° Birdsmouth Gasket Pack Includes (4) 45° adapters for RSB Rail Brackets, 2 Crown top rail gaskets and 4 Universal top/bottom rail gaskets.	For 4" x 4" post. Bracket adapter pack for Trex Transcend railing installed at a 45° angle off of the post.	Horizontal	XX45RSBADAPK	WT BK GP RS TH FP VL	
45° Gasket Pack Includes 2 Crown top rail gaskets and 4 Universal top/bottom rail gaskets.	For 6" x 6" post. Bracket adapter pack for Trex Transcend railing installed at a 45° angle off of the post.	Horizontal	WT45HGASK	WT	

RAIL KITS 3

	COMPONENT	ORIENTATION	DIMENSIONS	ITEM #	COLORS
S	Rail & Round Aluminum	Horizontal	6' x 36" Rail & Baluster Kit	WTRD0636HSELK	
STER	Baluster Kit Includes top rail, bottom rail, round aluminum balusters, adjustable foot		8' x 36" Rail & Baluster Kit	WTRD0836HSELK	
BALU	block and hardware pack. Color option indicates Classic White rails round aluminum balusters in Charcoal Black.	Horizontai	6' x 42" Rail & Baluster Kit	WTRD0642HSELK	
Σ Ω			8' x 42" Rail & Baluster Kit	WTRD0842HSELK	WT
N N N N			6' x 36" Rail & Baluster Kit WTRD0636SSEL	WTRD0636SSELK	
ΑL		Stair	8' x 36" Rail & Baluster Kit	WTRD0836SSELK	
			8' x 42" Rail & Baluster Kit	WTRD0842SSELK	

Dimensions above are nominals. See below for actuals and metrics.

6' x 36": 675 in x 36 in (171 cm x 914 mm) 6' x 42": 675 in x 42 in (171 cm x 106 cm) 8' x 42": 91.5 in x 42 in (232 cm x 106 cm)

ACCESSORIES

COMPONENT	DESCRIPTION	ORIENTATION	ITEM #	COLORS
Mounting Hardware for Cut Rails Includes 8 bracket-to-post fasteners, 12 bracket-to-rail	Used to mount 1 section of Select rail. The perfect solution for any installation that requires making two railing	Horizontal	BKENHZBKT	ВК
fasteners and 4 railing brackets.	sections from one kit.	Stair	BKENSTBKT	
8' Aluminum Rail Stiffener Includes 1 aluminum rail stiffener.	Used to strengthen and stabilize the 8' rail. IRC-compliant applications only. Compatible with top rail only.	n/a	SELALRAILSTIFFENER	n/a
Foot Block Includes 1 adjustable foot block.	Used to reinforce the rail; required for every Trex composite rail section.	n/a	XXFTBLKPC	WT BK GP RS TH FP VL

XX=COLOR PREFIX

WT Classic White BK Charcoal Black GP Gravel Path RS Rope Swing TH Tree House FP Fire Pit VL Vintage Lantern

58

TREX SELECT RAILING

RAILING ENHANCEMENTS

OUTDOOR LIGHTING

COMPONENT	DIMENSIONS	ITEM #	COLORS
Flat Post Cap Light Includes LED Post Cap Light and 5.5' Male LightHub Lead. Use with Trex 4" x 4" composite post sleeve.	4" x 4" LED Composite Post Cap Light Actual internal dimensions: 4.55 in x 4.55 in (115 mm x 115 mm)	XXSQLEDCAP4X4C	WT BK GP RS TH FP VL
Pyramid Post Cap Light Includes LED Post Cap Light and 5.5' Male LightHub Lead. Use with Trex 4" x 4" composite post sleeve.	4" x 4" LED Composite Post Cap Light Actual internal dimensions: 4.55 in x 4.55 in (115 mm x 115 mm)	XXPYLEDCAP4X4C	WT BK GP RS TH FP VL
Aluminum Post Cap Light Includes LED Aluminum Post Cap Light and 5.5' Male LightHub Lead. Use with Trex 2.5" x 2.5" Signature Aluminum Posts.	2.5" x 2.5" LED Aluminum Post Cap Light Actual internal dimensions: 2.6 in x 2.6 in (66 mm x 66 mm)	XXALCAPLED25	WT BZ BK
Aluminum Deck Rail Light Includes LED Deck Rail Light and 5.5' Male LightHub Lead.	LED Deck Rail Light Actual dimensions: 2.75 in (69 mm)	XXLAMPLEDC	WT BZ BK
Aluminum Wedge Deck Rail Light Includes LED Wedge Deck Rail Light and 5.5' Male LightHub Lead.	LED Deck Rail Light Actual dimensions: 1.875 in x 3 in (47 mm x 76 mm)	XXALPOSTLAMPLED	WT BZ BK
Aluminum Stair Riser Light Includes 4 LED Stair Riser Lights and 5.5' Male LightHub Lead.	Stair Riser Lights Actual dimensions: 1.25 in (31 mm)	XXRISERLED4PKC	WT BZ BK
Recessed Deck Light Includes 4 LED Recessed Lights and 5.5' Male LightHub Lead.	Recessed Deck Lights Actual dimensions: 1 in (25 mm)	RECESSLED4PKC	n/a

RAILING ENHANCEMENTS

OUTDOOR LIGHTING ACCESSORIES

COMPONENT	DIMENSIONS	ITEM #	COLO
Transformer with Timer	8.3A, 100W Dimmable Transformer <i>Output Voltage: 12VDC</i>	83DLTRANSFORMERCC	- 1-
photo-activated timer and 20' LightHub wire extension cable.	2.5A, 30W Transformer <i>Output Voltage: 12VDC</i>	25DLTRANSFORMER	n/a
Multizone Transformer Adapter Splits the Transformer ports for multi-zone installs.	n/a	DL5TFSPLIT1PK	n/a
Motion Controller and Dimmer Includes 1 remote, 1 motion sensor, 2 AAA batteries, 2 screws, 5' Male/Male wire extension cable.	n/a	XXDLMOTION	W1 BK
Dimmer Includes single channel with remote.	n/a	DLDIMMER	n/a
Forstner Bit Includes 6 bits.	Forstner Bit—6 pack Actual dimensions: 1 in (25 mm)	DLBIT6PK	n/a
3-Way Splitter	n/a	DL3SPLIT6PK	n/
6-Way Splitter	n/a	DL6SPLIT4PK	n/a
Wire Extension Cable	5 ft (1.52 m) Wire Extension Cable	DL5FTWR4PK	
	10 ft (3.04 m) Wire Extension Cable	DL10FTWR4PK	
	20 ft (6.09 m) Wire Extension Cable	DL20FTWR4PK	n/a
	40 ft (12.19 m) Wire Extension Cable	DL40FTWR2PK	
	60 ft (18.28 m) Wire Extension Cable	DL60FTWR1PK	
20' Transformer Wire	20 ft (6.09 m) Wire Cable	DL20FTWRTF1PK	n/-
Female-to-Female Adapter	n/a	DLFADAP6PK	n/

							XX=COLOR PREFIX	
	Composite: WT Classic White	BK Charcoal Black	GP Gravel Path	RS Rope Swing	TH Tree House	FP Fire Pit	VL Vintage Lantern	
50				Aluminum:	WT Classic White	BZ Bronze	BK Charcoal Black	

XX=COLOR PREFIX

RAILING ENHANCEMENTS

ADA HANDRAILS

COMPONENT	DESCRIPTION	ITEM #	COLORS
Hand Rail	1.375 in x 8 ft Actual dimensions: 1.375 in x 96 in (34 mm x 243 cm)	XXALADARAIL8	WT BZ BK
Wall Return 90°	Termination bracket for your ADA installation.	XXALADA90WR2G	WT BZ BK
Wall Mount	Supports the rail as it spans past posts to create a continuously graspable rail.	XXALADAWMNT2G	WT BZ BK
Corner Mount	Used to make a turn on a landing. You'll need this mount attached to the inside corner of one of the posts.	XXALADAICORNER2G	WT BZ BK
Post Return ("Candy Cane")	Allows installations to terminate back into the top and/or bottom post.	XXALADA180CCANE	WT BZ BK
5° Elbow	Used for wheelchair ramps and allows the 180° "Candy Cane" to be installed parallel to the ground. Match the angle of your stairs to the angle of this elbow.	XXALADA05ELB	WT BZ BK
31° Elbow	Used with 180° "Candy Cane". Needed to make sure the termination is parallel to the ground. Match the angle of your stairs to the angle of this elbow.	XXALADA31ELB	WT BZ BK
34° Elbow	Used with 180° "Candy Cane". Needed to make sure the termination is parallel to the ground. Match the angle of your stairs to the angle of this elbow.	XXALADA34ELB	WT BZ BK
36° Elbow	Used with 180° "Candy Cane". Needed to make sure the termination is parallel to the ground. Match the angle of your stairs to the angle of this elbow.	XXALADA36ELB	WT BZ BK
90° Inside/Outside Elbow	Used on turns inside stair landings, or used in creative ways to create railing terminations.	XXALADA90ELB2G	WT BZ BK
Straight 4" Internal Connector	Used where two hollow pieces come together. Collar is included to ensure a smooth transition between pieces.	XXALINTCONN	WT BZ BK
Inline Rail Termination Adapter	The inline bracket is used for straight-line terminations such as into a post or a wall.	XXALADAINLINE	WT BZ BK
Rail End Cap	Used to cover up the hollow handrail at a termination, the aluminum end cap is used.	XXALADACAP	WT BZ BK
Aluminum Collar	Some installations could require extra aluminum collars to ensure all gaps are covered.	XXALADACLR	WT BZ BK


RAILING ENHANCEMENTS



GATES

XX=COLOR PREFIX

WT Classic White BZ Bronze BK Charcoal Black



XX=COLOR PREFIX

Our ADA-compliant handrail system uses multiple components to create a continuously graspable handrail.

- 1 Hand rail
- **2** Post return (Candy Cane)
- **3** Elbow
- 4 Wall mount
- 5 Collar
- 6 90° wall return

DESCRIPTION	ITEM #	COLORS	
Rail Height, adjustable up to vide opening I dimensions: 120 cm x 914 mm	XX36SQADJGATE	WT BZ	
Rail Height, adjustable up to vide opening I dimensions: 120 cm x 106 mm	XX42SQADJGATE	BK	
Rail Height, adjustable up to vide opening I dimensions: 120 cm x 914 mm	XX36RDADJGATE	WT	
Rail Height, adjustable up to vide opening I dimensions: 120 cm x 106 cm	XX42RDADJGATE	BZ BK	
ware Pack	BKGATEHW	ВК	



TREX[®] LIMITED WARRANTY

Trex Company, Inc. (hereinafter "Trex") warrants to the original purchaser ("Purchaser") that, for the period of time set forth in the following sentence, under normal use and service conditions, Trex® product (the "Product") shall be free from material defects in workmanship and materials, and shall not split, splinter, rot or suffer structural damage from termites or fungal decay. The term of such warranty shall be twenty-five (25) years from the date of original purchase for a residential application, and ten (10) years from the date of original purchase for a commercial application. If a defect occurs within the warranty period, Purchaser shall notify Trex in writing and, upon confirmation by an authorized Trex representative of the defect. Trex's sole responsibility shall be, at its option, to either replace the defective Product or refund the portion of the purchase price paid by Purchaser for such defective Product (not including the cost of its initial installation).

For purposes of this warranty, a "residential application" shall refer to an installation of the Product on an individual residence, and a "commercial application" shall refer to any installation of the Product other than on an individual residence.

Notwithstanding the foregoing, (a), the term of the warranty for the LED lights and housing for Trex[®] DeckLighting[™] shall be seven (7) years, the term of the warranty for the LED lights and housing for Trex LandscapeLighting[™] shall be five (5) years, the term of the warranty for the dimmer, timer and transformer for both shall be three (3) years, and the term of the warranty for the motion controller for both shall be one (1) year, in each case provided that a Trex transformer is used (with no warranty on any components if a Trex transformer is not used), and any other parts or accessories shall not be warranted; (b) with respect to hardware for the Trex Surroundings[®] gate (gate frame, hinges and screws), the term of the warranty shall be five (5) years, (c) with respect to Trex Decorative Balusters, the term of the warranty covering the paint coating shall be ten (10) years, and shall be prorated in the following manner: 100% replacement for the first five (5) years; and 50% replacement for the next five (5) years, (d) the term of the warranty for Transcend Product used as outdoor cladding shall be twenty-five (25) years for both a residential application and a commercial application, and (e) this warranty shall not apply to Trex Elevations[®] steel deck framing, Trex Signature[®] aluminum railing and TrexTrim[™] (which each have separate warranties).

TO THE FULLEST EXTENT PERMITTED UNDER THE LAW. THIS WARRANTY SHALL NOT COVER AND TREX SHALL NOT BE **RESPONSIBLE FOR COSTS AND EXPENSES INCURRED WITH RESPECT TO THE REMOVAL OF DEFECTIVE PRODUCT OR THE** INSTALLATION OF REPLACEMENT MATERIALS, INCLUDING BUT NOT LIMITED TO LABOR AND FREIGHT.

With respect to a residential application, this warranty may be transferred one (1) time, within the five (5) year period beginning from the date of original purchase by the Purchaser, to a subsequent buyer of the property upon which the Product was originally installed. With respect to a commercial application, this warranty is freely transferable to subsequent buyers of the property upon which the Product was originally installed.

To make a claim under this limited warranty, Purchaser, or the transferee, shall send to Trex, within the warranty period referred to above, a description of the claimed defect and proof of purchase, to the following address:

Trex Company, Inc. Customer Relations 160 Exeter Drive Winchester, VA 22603-8605

Trex does not warrant against and is not responsible for any condition attributable to: (1) improper installation of Product and/or failure to abide by Trex's installation guidelines, including but not limited to improper gapping; (2) use of Product beyond normal use and service conditions, or in an application not recommended by Trex's guidelines and local building codes; (3) movement, distortion, collapse or settling of the ground or the supporting structure on which Product is installed; (4) any act of God (such as flooding, hurricane, earthquake, lightning, etc.), environmental condition (such as air pollution, mold, mildew, etc.), staining from foreign substances (such as dirt, grease, oil, etc.), or normal weathering (defined as exposure to sunlight, weather and atmosphere which will cause any colored surface to gradually fade, chalk, or accumulate dirt or stains); (5) variations or changes in color of Product; (6) improper handling, storage, abuse or neglect of Product by Purchaser, the transferee or third parties; or (7) ordinary wear and tear.

No person or entity is authorized by Trex to make and Trex shall not be bound by any statement or representation as to the quality or performance of Product other than as contained in this warranty. This warranty may not be altered or amended except in a written instrument signed by Trex and Purchaser.

TO THE FULLEST EXTENT PERMITTED UNDER THE LAW. UNDER NO CIRCUMSTANCES WILL TREX BE LIABLE FOR INCIDENTAL OR CONSEQUENTIAL DAMAGES, WHETHER SUCH DAMAGES ARE SOUGHT IN CONTRACT, IN TORT (INCLUDING BUT NOT LIMITED TO NEGLIGENCE AND STRICT LIABILITY) OR OTHERWISE, AND TREX'S LIABILITY FOR NON-PERSONAL INJURY CLAIMS WITH **RESPECT TO DEFECTIVE PRODUCT SHALL IN NO EVENT EXCEED** THE REPLACEMENT OF SUCH PRODUCT OR REFUND OF THE PURCHASE PRICE. AS DESCRIBED ABOVE.

Some States or Provinces do not allow the exclusion or limitation of incidental or consequential damages, so the above limitation or exclusion may not apply to you. This warranty gives you specific legal rights, and you may also have other rights that vary from State to State or Province to Province.

Copyright © 2019 Trex Company, Inc.



TREX SIGNATURE'/REVEAL' RAILING LIMITED WARRANTY

Trex Company, Inc. (hereinafter "Trex") warrants to the original purchaser Trex does not warrant against and is not responsible for any condition ("Purchaser") that, under normal use and service conditions. Trex attributable to: (1) improper installation of the Product: (2) use of the Signature/Reveal[®] Railing (the "Product") shall, for a period of twenty-five Product beyond normal use and service conditions, or in an application (25) years from the date of original purchase, be free from material defects not recommended by Trex's guidelines and local building codes; (3) in workmanship and materials. If a defect occurs within the warranty movement, distortion, collapse or settling of the ground or the supporting period, Purchaser shall notify Trex in writing and, upon confirmation by structure on which the Product is installed; (4) damages attributable to fire, an authorized Trex representative of the defect. Trex's sole responsibility violent storms, earthquake or other Acts of God, accidents, vandalism, or shall be, at its option, to either replace the defective Product or refund the other casualties, impact of objects, or exposure to atmospheric pollutants portion of the purchase price paid by Purchaser for such defective Product or conditions other than natural weather processes. (5) improper handling. (not including the cost of its initial installation). storage, abuse or neglect of the Product by Purchaser, the transferee or third parties; or (6) ordinary wear and tear.

With respect to installations where the atmosphere is influenced by a body of salt water (or other contaminant conditions), failure to adhere to the No person or entity is authorized by Trex to make and Trex shall not be cleaning guidelines available at www.trex.com will void this warranty with bound by any statement or representation as to the quality or performance respect to any condition resulting from such failure. of Trex products other than as contained in this warranty. This warranty may not be altered or amended except in a written instrument signed by TO THE FULLEST EXTENT PERMITTED UNDER THE LAW. THIS Trex and Purchaser.

WARRANTY SHALL NOT COVER AND TREX SHALL NOT BE

RESPONSIBLE FOR COSTS AND EXPENSES INCURRED WITH TO THE FULLEST EXTENT PERMITTED UNDER THE LAW. UNDER RESPECT TO THE REMOVAL OF DEFECTIVE PRODUCT OR THE NO CIRCUMSTANCES WILL TREX BE LIABLE FOR INCIDENTAL OR INSTALLATION OF REPLACEMENT MATERIALS. INCLUDING BUT CONSEQUENTIAL DAMAGES, WHETHER SUCH DAMAGES ARE NOT LIMITED TO LABOR AND FREIGHT. SOUGHT IN CONTRACT, IN TORT (INCLUDING BUT NOT LIMITED TO NEGLIGENCE AND STRICT LIABILITY) OR OTHERWISE. AND This warranty may be transferred one (1) time, within the five (5) year TREX'S LIABILITY FOR NON-PERSONAL INJURY CLAIMS WITH period beginning from the date of original purchase by the Purchaser, to a **RESPECT TO DEFECTIVE PRODUCTS SHALL IN NO EVENT EXCEED** subsequent buyer of the property upon which the Product was originally THE REPLACEMENT OF SUCH PRODUCTS OR REFUND OF THE installed. PURCHASE PRICE. AS DESCRIBED ABOVE.

To make a claim under this limited warranty, Purchaser, or the transferee, Some States or Provinces do not allow the exclusion or limitation of shall send to Trex, within the warranty period referred to above, a incidental or consequential damages, so the above limitation or exclusion description of the claimed defect and proof of purchase, to the following may not apply to you. This warranty gives you specific legal rights, and you address: may also have other rights that vary from State to State or Province to Province. Trex Company, Inc.

Customer Relations 160 Exeter Drive Winchester VA 22603-8605

Copyright © 2018 Trex Company, Inc.

Ready to build?

GET STARTED WITH OUR HELPFUL TOOLS



NEED INSTALLATION INSTRUCTIONS?

Download them at trex.com/literature



NEED SPARE OR REPLACEMENT PARTS?

Order them at **shop.trex.com**



NEED ANSWERS OR GUIDANCE?

Call our Customer Excellence Center at **1-800-BUY-TREX**





NEED A TREXPRO^{*} BUILDER? Find a local, pre-approved contractor at **trex.com/findapro**



NEED A TREX DEALER? Find nearby retailers at **trex.com/locations**

For a chance to be featured in our Instagram feed, share your snaps with #trexrailing and tag @TrexCompany.



Share your build



FRONT posts: Signature in BZ rail kit: Signature Mesh in BZ

BACK

posts: Trex Post Components in TH rails: Transcend Crown top rail and Universal top/bottom in TH infill: Square composite balusters in VL



Engineering What's Next in Outdoor Living®

Visit trex.com or call 1-800-BUY-TREX

© 2020 Trex Company, Inc. All rights reserved. Trex[®], the Trex logo, Trex Select[®], Trex Transcend[®], Trex Signature[®], Trex Elevations[®], Trex[®] Outdoor Lighting[™], Trex LightHub[®] and Trex Reveal[®] are either federally registered trademarks, trademarks or trade dress of Trex Company, Inc., Winchester, Virginia or its licensees.