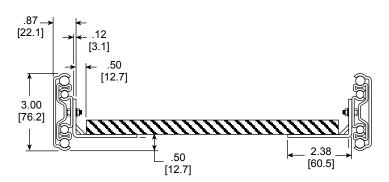


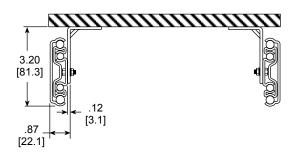
# ACCESSORY PLATFORM BRACKET KITS

**APPLICATIONS:** Used to install platform-mounted pantry pullouts, shelving units, or storage trays for tools, luggage, and equipment.

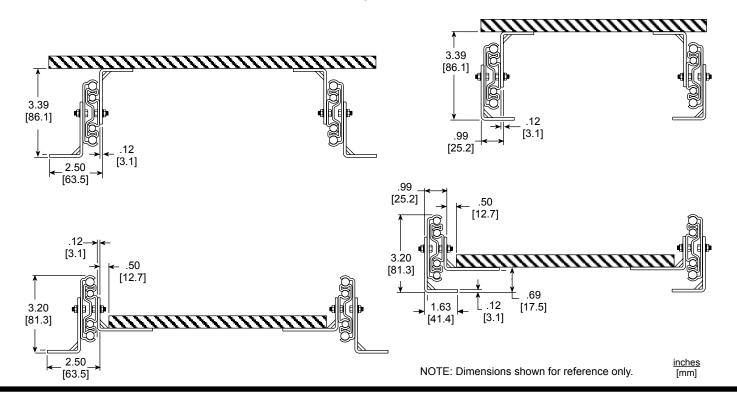
Facilitates platform mounting of models 9301, 9307, and 9308. Brackets provide 4 bottom and 2 side mount options.

# Side-Mount Slide Mounts to Side of Cabinet





Bottom-Mount
Bracket Mounts to Top or Bottom of Cabinet



Finish Bright electro-zinc (C) only

Load Drawers up to 18" [457 mm] wide

Rating 500 lbs. [227 kg] per pair\*

Drawers up to 42" [1067 mm] wide

350 lbs. [160 kg] per pair\*\*

**Hardware** 1/4" X 5/8" [6.4 mm X 15.9 mm] hex head screw,

1/4" [6.4 mm] hex head nuts and lock washers

Features Unhanded bracket design

**Bracket** 12.00" [304.8 mm] **Lengths** 16.00" [406.4 mm]

22.00" [558.8 mm] 28.00" [711.2 mm]

Height Slide only: 3.00" [76.2 mm]

Slide and bracket depending upon bracket configuration:

3.00" [76.2 mm] 3.20" [81.3 mm] 3.39" [86.1 mm]

NOTE: Dimensions shown for reference only

Bracket Information 2

The unhanded bracket allows for 6 platform mounting combinations: 4 bottom mount and 2 side mount options.

In order to minimize inventory requirements, four bracket lengths have been designed to be used either individually or in combination to accomodate all slide lengths.

#### **Slide Lengths**

12" through 32"

1 kit to side mount, 2 kits to bottom mount.

34" through 36"

2 kits (same part number) required for side mount, 4 kits (same part number) for bottom mount.

40" 42", 48", and 60"

2 kits (different part numbers) to side mount, 4 kits (2 different part numbers) to bottom mount.

To determine the number of bracket kits required for each slide length, refer to the chart at the right.

## Example:

To side mount model C9301-48, order:

- 1 of kit part number 4180-0471-XE, and
- 1 of kit part number 4180-0474-XE.

To **bottom** mount model C9301-48, order:

- 2 of kit part number 4180-0471-XE, and
- 2 of kit part number 4180-0474-XE.

9301 Accessory Bracket Kits								
Bracket Kit Part Number	12" Bracket 4180-0471-XE		16" Bracket 4180-0472-XE		22" Bracket 4180-0473-XE		28" Bracket 4180-0474-XE	
Slide Part Number	Side Mount	Bottom Mount	Side Mount	Bottom Mount	Side Mount	Bottom Mount	Side Mount	Bottom Mount
C 9301-12	1	2						
C 9301-14	1	2						
C9301-16			1	2				
C 9301-18			1	2				
C 9301-20			1	2				
C 9301-22					1	2		
C 9301-24					1	2		
C 9301-26					1	2		
C 9301-28							1	2
C 9301-30							1	2
C 9301-32							1	2
C 9301-34	2	4						
C 9301-36	2	4						
C 9301-40	1	2			1	2		
C 9301-42	1	2			1	2		
C 9301-48	1	2					1	2
C 9301-60					1	2	1	2

#### **Bracket Kit Ordering Instructions**

Complete your order for model 9301 accessory bracket kits by specifying the following:

Example: Kits needed for 1 pair, C9301-48, bottom mounted.

2 Each 4180-0471-XE 2 Each 4180-0474-XE

Total Bracket Kits Required - Bracket Kit Part Numbers —

### **Packaging**

Each accessory bracket kit contains hardware to mount brackets to the slides. Kit includes two brackets, four 1/4" hex head screws, four 1/4" hex head nuts, and lock washers packaged in a polybag. Customer supplies hardware to mount brackets to base and/or platform/drawer.

Bracket kits are packaged 4 each per box.

### **Specifications**

Brackets: Cold rolled steel RoHs Compliant.

Note: Specifications, materials, prices, terms, and delivery

are subject to change without notice.

# Accuride

ACCURIDE INTERNATIONAL INC.

12311 Shoemaker Avenue Santa Fe Springs, CA 90670 TEL (562) 903-0200

FAX (562) 903-0208 www.accuride.com

Manufacturing, Engineering, and Sales

United States • Germany • Japan • Mexico • United Kingdom • China