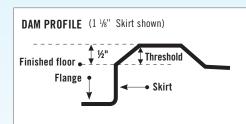
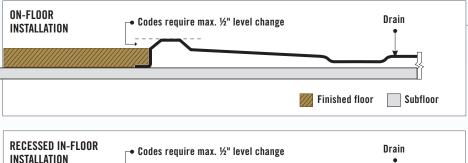
INSTALLS EASILY ANY WAY YOU CHOOSE

Outlook *plus* compliant series installs easily, cleanly and securely in any situation. Choose our standard 1 ½ inch skirt with a built-in flange or our ¾-inch reduced skirt for recessed in-floor or on-floor installation.



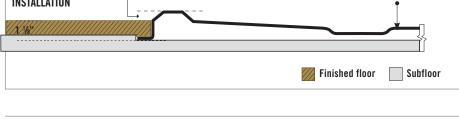
Whichever unit or method you choose, code compliance comes easily. Simply ensure the top of finished floor meets the start of the sloped exterior threshold.

Once properly installed, the ½-inch interior and exterior beveled threshold edges of our Outlook *plus* units allow walk-in or roll-in shower access without worry. It also prevents water seepage.



OUR 1 1/8 INCH SKIRT

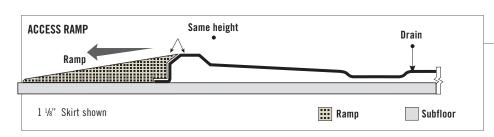
Simplify your work with this unit added height for recessed in-floor or on-floor installation. A front flange provides a strong and sturdy installation that prevents cracking or bowing of the dam.



ON-FLOOR INSTALLATION Codes require max. ½" level change Drain RS REDUCED SKIRT Finished floor Subfloor

OUR 34 INCH REDUCED SKIRT

Perfect for common ¾-inch finished floor applications. A front flange provides a strong and sturdy installation that prevents cracking or bowing of the dam.



ACCESS RAMP

A code-compliant access ramp, when installed according to its manufacturer's guidelines, can also be used with either product or installation methods.