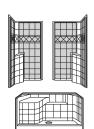
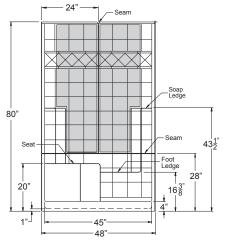
SAFE. ACCESSIBLE. BATHING SOLUTIONS.

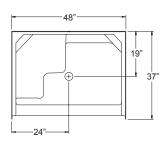
UPGRADE to solid surface



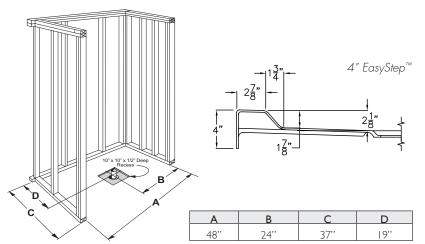








gray shading represents wood backing



Due to the nature of the materials, dimensions may vary $^+$ /- 0.5".

MP 3648 SH IS 3P 4.0

OUTER DIMENSION	48'' × 37'' × 79.5''
ENCLOSURE (up to)	45'' × 74''
THRESHOLD	4'' EasyStep™
DRAIN	Center
HANDED	Seat L/R
SHIPPING WEIGHT	170
LOAD FACTOR	0.97
TRUCK LOAD FACTOR	0.97







EasyStep™ Threshold

Solid Surface Finish

AcryIX' Finish

NOTES

CODES IPC, UPC, ANSI Z 124.2 NAHB, HUD and FHA.

BACKING All multi-piece showers are offered standard with reinforced walls.

RAPID SHIP All multi-piece showers are in stock for rapid shipment - ships in four business days.

WARRANTY All multi-piece showers are offered with an unprecedented lifetime limited warranty.



THE PRAXIS COMPANIES | praxiscompanies.com customer service 800.443.7269