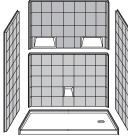
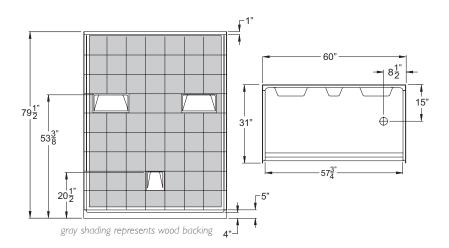
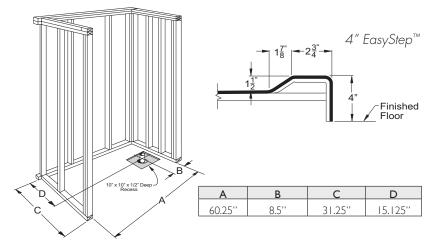
ACCESSIBLE. SAFE. BATHING SOLUTIONS.









Due to the nature of the materials, dimensions may vary $^+/- 0.5''$.

MP 6030 SH 5P 4.0 L/R

OUTER DIMENSION	60''×31''×79.5''
ENCLOSURE (up to)	57.75''×71''
THRESHOLD	4'' EasyStep™
DRAIN	Left or Right
HANDED	Drain
SHIPPING WEIGHT	437
LOAD FACTOR	2.4
TRUCK LOAD FACTOR	0.64





Threshold

Finish

NOTES

CODES ANSI Z 124.2 HUD, FHA, CSA, NAHB-(Home Innovation Research Lab)

WOOD BACKING All multi-piece showers are offered standard with wood reinforced walls.

RAPID SHIP All multi-piece showers are in stock for rapid shipment - ships in four business days.

WARRANTY All multi-piece showers are offered with an unprecedented thirty year limited warranty.



THE PRAXIS COMPANIES | praxiscompanies.com customer service 800.443.7269