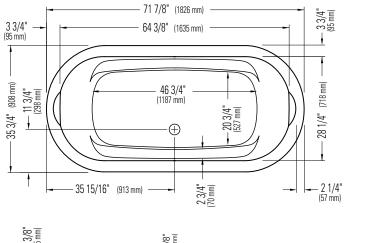
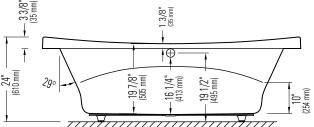
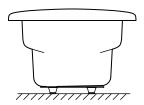


## **REVELATION 3672**

## Bathtub







produitsneptune.com 09-2017

 $<sup>^*\</sup>mbox{A}$  bathtub fitted with back jets can cause the pump to protrude by approximately 3" from the overall dimension.

<sup>\*\*</sup>All dimensions are approximate and subject to change without notice. Please refer to the installation guide before beginning the installation