

Bathtub with Integrated Tiling Flange - Alcove Installation

Key Features:

- Thermoformed acrylic reinforced with fiberglass for a durable bathtub
- Gloss finish resistant to stains and discoloration
- Multiple sizes available
- Alcove installation, perfect for remodeling
- Above-the-floor rough (AFR) so pipes can be routed without breaking ground or relocating the drain
- Integrated tiling flange for added leak protection
- Available in left or right installation



The Pia Family is Growing!



			DROP-IN	IF	IFS	CORNER L2L/R2R	CORNER L2R/R2L
	3060	AFR	•	•	•	•	•
		N-AFR			•		
	3260	AFR		•	•	•	•
		N-AFR			•		
NEW	3660	AFR		•	•	•	•
		N-AFR			•		
	3272	AFR		•	•	•	•
		N-AFR			•		
	3672	AFR		•	•	•	•
		N-AFR			•		

Description	Dimensions	Drain Position	Installation Type	Sellable Codes
PIA 30 x 60 AFR with Tiling Flange, RH	30" x 60"	Right-hand drain	Alcove	220190-000-001-002
PIA 30 x 60 AFR with Tiling Flange, LH	30" x 60"	Left-hand drain	Alcove	220190-000-001-001
PIA 32 x 60 AFR with Tiling Flange, RH	32" x 60"	Right-hand drain	Alcove	220204-000-001-002
PIA 32 x 60 AFR with Tiling Flange, LH	32" x 60"	Left-hand drain	Alcove	220204-000-001-001
PIA 36 x 60 AFR with Tiling Flange, LH	36" x 60"	Left-hand drain	Alcove	220389-000-001-001
PIA 36 x 60 AFR with Tiling Flange, RH	36" x 60"	Right-hand drain	Alcove	220389-000-001-002
PIA 32 x 72 AFR with Tiling Flange, LH	32" x 72"	Left-hand drain	Alcove	220391-000-001-001
PIA 32 x 72 AFR with Tiling Flange, RH	32" x 72"	Right-hand drain	Alcove	220391-000-001-002
PIA 36 x 72 AFR with Tiling Flange, LH	36" x 72"	Left-hand drain	Alcove	220393-000-001-001
PIA 36 x 72 AFR with Tiling Flange, RH	36" x 72"	Right-hand drain	Alcove	220393-000-001-002

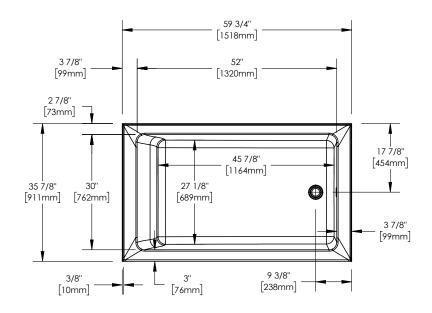


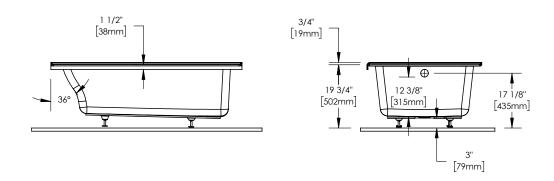
Complementary product

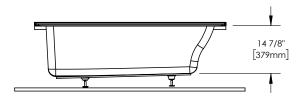
Herencia Door

Description	Dimensions	Sellable Code	
Herencia Tub Door	42" x 59"	220085	

Pia 3660 IF AFR

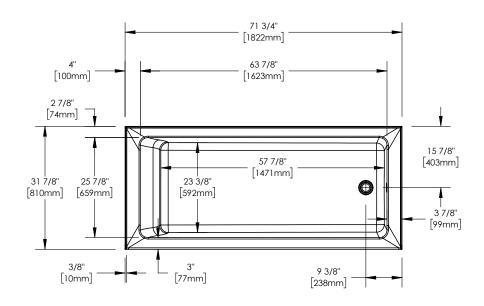


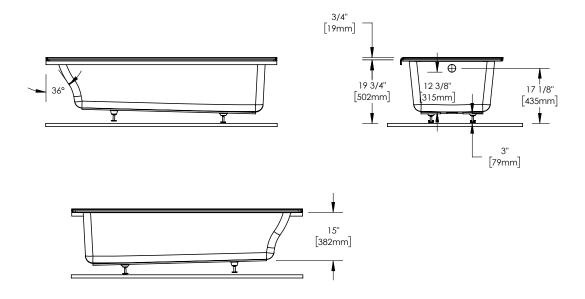




Wood support design may vary.
All dimensions are approximate.
Structure measurements must be verified against the unit to ensure proper fit.

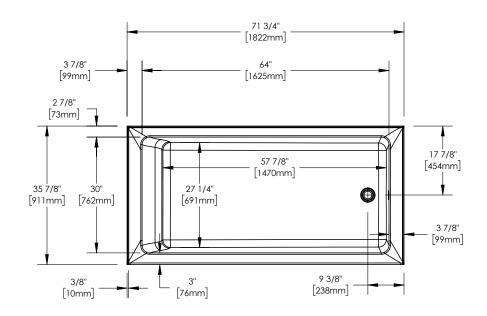
Pia 3272 IF AFR

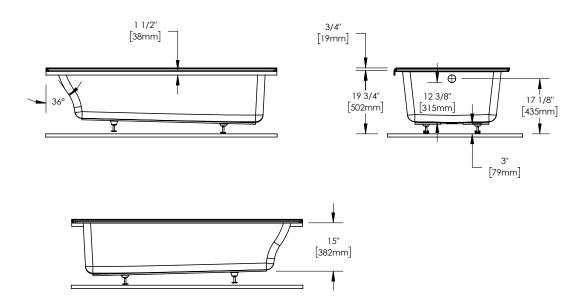




Wood support design may vary.
All dimensions are approximate.
Structure measurements must be verified against the unit to ensure proper fit.

Pia 3672 IF AFR





Wood support design may vary.
All dimensions are approximate.
Structure measurements must be verified against the unit to ensure proper fit.