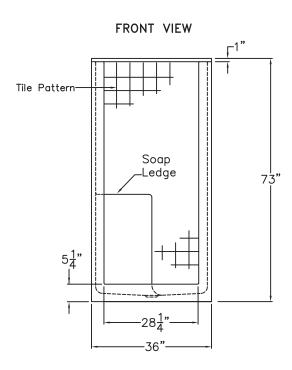
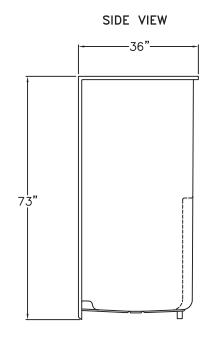
LUXURY ACRYLIC SERIES

SUBMITTAL DATA





TOP VIEW

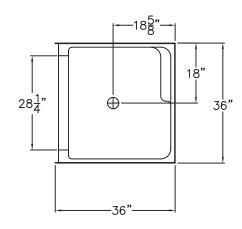
Simulated Tile Acrylic Shower

The tub shower enclosure shall be Praxis model S674 center drain. Finished surface shall be sanitary grade applied acrylic. The unit shall have outside dimensions of $36" \times 36" \times 73"$.

The unit shall meet IAPMOZ124-2011, and CSA B45.5-11.

The unit shall be equipped with the following factory installed accessories:

- 1) One molded soap ledge,
- 2) Simulated tile pattern on the walls,
- 3) Center drain location,
- 4) 5 1/4" Threshold.



DUE TO THE NATURE OF THE MATERIALS DIMENSIONS MAY VARY $\pm~1/2$ "

Model:		PRAXIS
Approved by Print Name:		Drawing#: S674
Approved by Signature:	Date Approved:	Date: 7-18-96 Revised: 11-10-16
Rep.:	Wholesaler:	Quote No.:
	PRAXIS INDUSTRIES, INC.	•

PRAXIS INDUSTRIES, INC. 435 INDUSTRIAL RD — SAVANNAH, TN 38372 1 (800) 443-7269 — FAX (901) 925-4290