# **TECHNICAL BROCHURE**

BGT R3



Now available with an optional higher base.

# GT IRRI-GATOR™

SELF-PRIMING<sup>®</sup> CENTRIFUGAL PUMPS - 60 HZ





# Residential Water Systems

#### **FEATURES**

① Self-Priming Design: Once pump is initially primed, filled with water, it will reprime when the water level rises above the end of the suction pipe.

#### Serviceable:

- Back pullout design allows disassembly of pump for service without disturbing piping.
- Two compartment motor for easy access to motor wiring and replaceable components.

**Diffuser (Guidevane):** Bolt down diffuser provides positive alignment with impeller. F.D.A. compliant, injection molded, glass filled Lexan® for durability and abrasion resistance.

**Corrosion Resistant:** Electro-coat paint process is applied inside and out, then baked on.

#### **APPLICATIONS**

Specifically designed for the following uses:

- Lawn sprinkling
- Heat pumps

Irrigation

- Water transfer
- Air conditioning systems
- Dewatering

#### **SPECIFICATIONS**

#### **Pump:**

- Pipe connections:
   1½" NPT suction 1½" NPT discharge
- Capacities: to 110 GPM at 5 foot suction lift
- Heads: to 128 feet
- Reprime capabilities: to 25 feet suction lift
- Maximum water temperature: 140° F (60° C)
- Rotation: clockwise when viewed from motor end.

#### Motor:

- NEMA standard open drip proof
- 60 Hz, 3500 RPM
- Stainless steel shaft
- Single phase: ¾-1½ HP, 115/230 V; 2 and 3 HP, 230 V only. Built-in overload with automatic reset.
- Three phase: 230/460 V. Overload protection must be provided in starter unit. Starter and heaters (3) must be ordered separately.
- Optional TEFC motors are available. See price book for order numbers.

#### **Options:**

- Add a "B" suffix for a Silicon Brass Impeller, ex. GT07B
- Add an "S" suffix for an Extended (higher) Base.

Impeller: Standard - glass-filled, abrasion resistant

Noryl®

**Optional** - Silicon Brass is available (lead content is < .05%)

Casing: Cast iron, 4-bolt, back pull-out design. Openings for vacuum gauge and casing drain.

Powered for Continuous Operation: Pump ratings are within the motor manufacturer's recommended working limits. Can be operated continuously without damage.

Mechanical Seal: Carbon/ceramic faces, BUNA elastomers. 300 series stainless steel metal parts. Diaphragm prevents the seal from running dry.

#### **AGENCY LISTINGS**



Canadian Standards Association (except GT30\_)



Class 6853 01 - Low Lead Content Certification

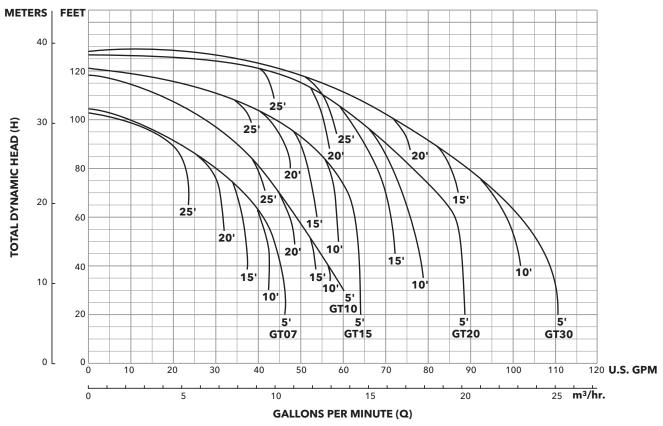
# STANDARD ODP MODELS

Model	НР	Phase
GT07	3/4	
GT10	1	
GT15	1½	1
GT20	2	
GT30	3	
GT073	3/4	
GT103	1	
GT153	1½	3
GT203	2	
GT303	3	

Add on "S" suffix for extended base. See back page.



#### **PERFORMANCE CURVE**

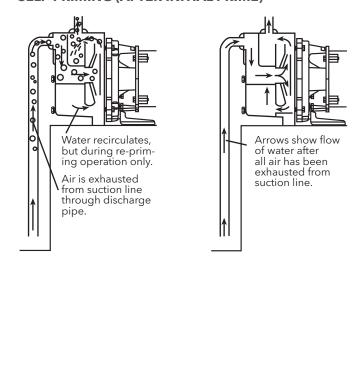


Single and three phase have same performance.

#### **PERFORMANCE RATINGS**

	PSI	Suction Lift in Feet					
Model	Discharge Pressure	5	10	15	20	25	
	20	44	41	36	31	24	
GT07/ GT073	30	34	31	26	22	14	
21070	40	10	4	0	0	0	
GT10/ GT103	20	53	51	49	46	41	
	30	43	41	38	36	32	
	40	29	22	16	8	0	
	20	63	59	54	49	39	
GT15/ GT153	30	60	55	51	46	37	
	40	45	38	33	20	14	
GT20/ GT203	20	86	77	70	59	46	
	30	80	72	67	57	44	
	40	65	60	57	50	43	
	20	105	100	88	76	60	
GT30/ GT303	30	92	90	84	75	57	
	40	73	67	62	55	50	

### **SELF-PRIMING (AFTER INITIAL PRIME)**<sup>®</sup>

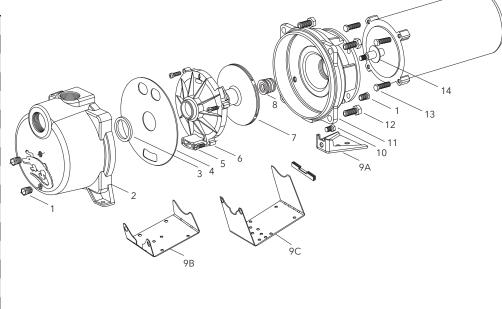


Performance ratings are in GPM.

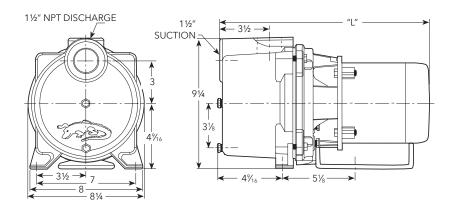
#### **COMPONENTS**

Item	No.	Description
------	-----	-------------

item No.	Description				
1	Plug - ¼" NPT				
2	Casing				
3	Seal ring - diffuser				
4	Diaphragm				
5	Machine screw				
6	Diffuser with SS wear ring				
7	Impeller				
8	Mechanical seal				
9A	Foot - ¾ and 1 HP				
9B	Base - 1½ HP and up				
9C	Extended base - "S" suffix ①				
10	Bolt - foot to adapter				
11	Motor adapter				
12	Bolt - casing to adapter				
13	Bolt - adapter to motor				
14	Deflector				



 $<sup>\ \, \</sup>textcircled{1}$  9C - Order by adding an "S" suffix, ex. GT07S. It is also sold as a 15K86 stand alone part.



# **DIMENSIONS AND WEIGHTS**

Model	GT07	GT10	GT15	GT20	GT30	GT073	GT103	GT153	GT203	GT303
НР	3/4	1	1½	2	3	3/4	1	1½	2	3
Length "L"	193/16	197/8	21¾ <sub>16</sub>	2031/32	2111/32	19	19¾	201/16	2013/16	213/16
Width	81/4									
Height	9¼ (13¼ with "S" Base)									
Weight (lbs.)	48	52	60	65	76	49	52	55	69	71
Phase	Single				Three					

(All dimensions are in inches and weights in lbs. Do not use for construction purposes.)



Xylem Inc.

2881 East Bayard Street Ext., Suite A

Seneca Falls, NY 13148 Phone: (866) 325-4210 Fax: (888) 322-5877

www.gouldswatertechnology.com

Goulds is a registered trademark of Goulds Pumps, Inc. and is used under license. Irri-gator is a trademark of Xylem Inc. or one of its subsidiaries. Noryl and Lexan are registered trademarks of GE Plastic.

© 2016 Xylem Inc. BGT R3 February 2016