



Astro 2 Series

Three-speed wet-rotor circulators

NSF 372



SOLUTION OUTLINE

FILE NO: 10.125
DATE: OCTOBER 2017

SUPERSEDES: 10.125
DATE: SEPTEMBER 2017

MORE VALUE BUILT IN REN

BENEFITS



With four new sizes, the Astro 2 circulator range allows you to service more customers and address a broader range of applications.

Astro 2 circulators offer contractorfriendly features for fast and convenient installation.

Astro 2 circulators will provide your customers years of trouble-free operation.

With new selection tools, finding the right Astro 2 model for your situation couldn't be easier.

BUILT TO WIN

unning a contracting business is challenging. You want solutions that make your work easier, and simplify your installations. Armstrong understands your requirements and has built in the functionality and reliability you need to be successful.

Compare and check the details. Armstrong has listened to contractors and added a host of new features to the Astro 2 circulator line. No other circulator line on the market is designed with such attention to detail, and offers as much value to your contracting business and customers.

Expanded line with four new models. Astro 280, 290, 210 and 286 models are now available in both cast iron and stainless steel, allowing you to serve an even wider range of applications. The full Astro 2 offering for hydronics applications covers 100% of common competing models.

KEY FEATURES

Cross-reference information is printed on the box, for convenient access.

e-Coating on the inside of cast-iron volutes provides enhanced corrosion protection for improved reliability.

Flange-to-flange compatibility offers quick and easy exchange of competing models.

Large wiring box and convenient plug-in terminal strip save time.

High-flow check valve, is pre-installed for convenience. Where the installation does not call for a check valve, it can be removed in seconds.

Motor data

MODEL	INPUT	SPEED	FULL LOAD AMP DRAW (A)	NOMINAL POWER (W)		
ASTRO 210CI/SS		3	1.06	200		
		2	1.50			
		1	1.72			
ASTRO 220SSU		3	0.29	33		
		2	0.27			
		1	0.20			
ASTRO 225BS		3	0.64	75		
		2	0.49			
		1	0.38			
ASTRO 225SSU		3	0.69	83		
		2	0.55			
	Single phase	1	0.43			
ASTRO 230SS/ CI/CI-R		3	0.81	97		
	priase	2	0.58			
		1	0.45			
ASTRO 250SS/ CI/CI-R		3	0.98	117		
		2	0.79			
		1	0.65			
ASTRO 280CI/SS		3	1.90	218		
		2	1.80			
		1	1.50			
ASTRO 290CI/SS		3	1.90			
		2	1.60	218		
		1	1.40			
ASTRO 280CI/SS 230V		3	0.90			
	230V,60НZ	2	0.86	210		
	Single	1	0.80			
ASTRO 286CI/SS	phase	1	1.60	375		

TECHNICAL DATA

Max. fluid temperature*: 185°F/85°C (Astro 286 up to 1.35A) 150°F/65°C (Astro 286 over 1.35A) 230°F/110°C (all others)

Max. working pressure: 150 PSI / 1034 kPa

Certification: ETL listed for US and Canada (conforms to UL STD.778 certified to CSA STD. C22.2 NO.108-01)

NSF 372 (for lead free bronze and stainless steel models)

Warranty: 30 months

MATERIALS OF CONSTRUCTION

Pump body: ■ Cast iron (closed system)

Stainless steel** (open system)

Lead-free bronze** (open system)

Impeller: Noryl
Shaft: ceramic
Bearings: ceramic
Gasket: EPDM

^{*}Since water conditions can vary with geographical location (i.e. amount and type of dissolved solids) it is recommended that the operating temperature of the fluid for open (potable) systems be kept as low as possible (i.e. below 150°F or 65°C) to avoid precipitation of calcium.

^{**}Certified <0.25 weighted average percent lead (NSF 372) and complies with California Health and Safety code section 116875 (commonly known as AB1953).

ASTRO 225BS ASTRO 230SS/CI & 250SS/CI ASTRO 220SSU & 225SSU ASTRO 220SSU & 225SSU

Dimensions and weights

LEAD FREE BRONZE*		A	В	С	D	Е	F	CONNECTION TYPE & SIZE	WEIGHT
110223-303	Astro 225BS ½" SWT	5.00 (127)	5.00 (127)	4.13 (105)	_	3.00 (76)	_	Sweat - ½"	6.0 (2.7)
110223-304	Astro 225BS ¾" SWT	5.00 (127)	5.00 (127)	4.13 (105)	_	3.00 (76)	_	Sweat - ¾"	6.0 (2.7)
STAINLESS STEEL*		А	В	с				CONNECTION TYPE & SIZE	WEIGHT
110223-309	Astro 220SSU**	6.00 (152)	5.00 (127)	4.00 (102)	_	3.00 (76)	_	Union - 1¼" NPSM	6.5 (2.9)
110223-310	Astro 225ssu**	6.00 (152)							
110223-306	Astro 230ss**	6.38 (162)	6.00 (150)	4.00 (102)	4.00 (102)	3.00 (76)	3.25 (80)	Flange – (2) ½" dia. bolt holes	8.0 (3.6)
110223-308	Astro 250ss**	0.36 (102)							
110223-327	Astro 210ss **		6.37 (162)	4.87 (124)	4.00 (102)	3.50 (90)	3.13 (80)	Flange – (2) ½" dia. bolt holes	10.1 (4.6)
110223-323	Astro 28oss (230v)**	6.50 (165)							
110223-325	Astro 286ss**								
110223-329	Astro 290ss**	8.50 (216)	6.65 (169)	5.20 (132)	4.00 (102)	3.50 (90)	3.45 (88)	Flange – (2) ½" dia. bolt holes	13.2 (6.0)
CAST IRON		A	В	С	D	E	F	CONNECTION TYPE & SIZE	WEIGHT
110223-305	Astro 230CI**	6.38 (162)	6.00 (150)	4.00 (102)	4.00 (102)	3.00 (76)	3.25 (80)	Flange - (2) ½" dia. bolt holes	8.0 (3.6)
110223-315	Astro 230CI-R**	6.38 (162)	5.63 (137)	4.00 (102)	4.00 (102)	3.00 (76)	3.25 (80)	Flange - (2) ½" dia. bolt holes	8.0 (3.6)
110223-307	Astro 250cı**	6.38 (162)	6.00 (150)	4.00 (102)	4.00 (102)	3.00 (76)	3.25 (80)	Flange - (2) ½" dia. bolt holes	8.0 (3.6)
110223-317	Astro 250CI-R**	6.38 (162)	5.63 (137)	4.00 (102)	4.00 (102)	3.00 (76)	3.25 (80)	Flange - (2) ½" dia. bolt holes	8.0 (3.6)
110223-326	Astro 210CI**		6.37 (162)	4.87 (124)	4.00 (102)	3.50 (90)	3.13 (80)	Flange – (2) ½" dia. bolt holes	10.1 (4.6)
110223-322	Astro 280CI (230V)**	6.50 (165)							
110223-324	Astro 286cı**								
110223-328	Astro 290CI**	8.50 (216)	6.65 (169)	5.20 (132)	4.00 (102)	3.50 (90)	3.45 (88)	Flange - (2) ½" dia. bolt holes	13.2 (6.0)

NOTE: All dimensions are in inches (mm) and weights in lbs (kg).

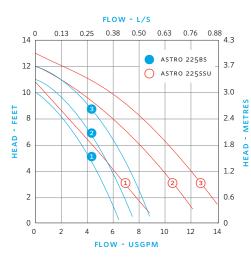
- * Certified < 0.25 weighted average percent lead and complies with California Health and Safety Code Section 116875 (commonly known as AB 1953).
- ** Removable check valve installed at pump outlet.

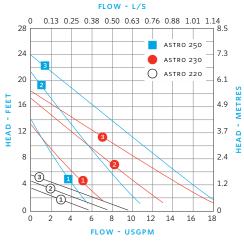
Performance curves

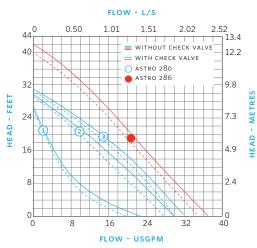
ASTRO 225BS, 225SSU

ASTRO 220, 230, 250

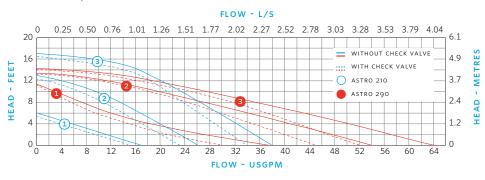
ASTRO 280, 286







ASTRO 210, 290



TORONTO

+1 416 755 2291

BUFFALO

+1 716 693 8813

BIRMINGHAM

+44 (0) 8444 145 145

MANCHESTER

+44 (0) 8444 145 145

BANGALORE

+91 (0) 80 4906 3555

SHANGHAI

+86 (0) 21 5237 0909

SÃO PAULO

+55 11 4781 5500

For more information, contact your Armstrong representative or visit us at: www.ArmstrongFluidTechnology.com/

ContactUs

ARMSTRONG FLUID TECHNOLOGY ESTABLISHED 1934

ARMSTRONGFLUIDTECHNOLOGY.COM

