

- 1

COLLECTION REFERENCE GUIDE 2018-2019 | EFFECTIVE NOVEMBER 4, 2018

1 Sunday Strike

IMPORTANT PRICE INCREASE

®

Effective December 30, 2018, all prices in the Winter 2018-2019 Brizo Price Book will increase 5%. Please refer to brizo.com or the Brizo electronic price file for current pricing.

No. of Street



IT'S THE CULTURE WE EXPERIENCE, the places we travel, the things we eat and yes, the way we design our homes.

<u>LIFESTYLE.</u>

For those who embrace fashion as a lifestyle, every choice they make is an opportunity to make a statement. To put their taste and perspective on display. To elevate their surroundings—and inspire those around them.

Those people aren't just wearing fashion; *they're living it.*

REDEFINING THE LUXURY KITCHEN.

A statement piece. A center of attention. A finely crafted tool for self-expression. A Brizo[®] kitchen faucet is all of these—combining leading-edge design with exceptional functionality—to elevate any culinary space.

EVERY PRODUCT IN A BRIZO KITCHEN COLLECTION IS DESIGNED TO CREATE A STRIKING FORM—STANDING OUT IN ANY SPACE.

Kitchen Faucets

Design is only the beginning. A luxury faucet should be as functional as it is beautiful—innovating beyond what the eye can see by putting water activation at your fingertips with SmartTouch[®] Technology or bringing unmatched versatility to your workflow with the Articulating Kitchen Faucet.

Bar and Prep Faucets

Continue the distinctive style of a collection throughout a room with coordinating bar and prep faucets.

Pot Fillers

The perfect complement in any kitchen—wall and deck mount pot fillers make it easy to fill large cooking vessels quickly with a flow rate twice that of kitchen faucets.

Beverage Faucets

A beverage faucet acts as an ideal partner to a water filtration or R/O system or simply as an independent cold water tap.

Accessories

Every element in the kitchen—from soap pumps to towel hooks—comes together to create a cohesive look. True luxury is knowing even the smallest details have been designed to perfection.

KITCHEN

COLLECTIONS ARRANGED FROM **STATELY** TO **MODERN**.



IRESA®





VUELO®

PC PCMW SS SSCO

TALO®



BELO®

PC SS







VENUTO[®]











SOLNA®



Please visit brizo.com for full collection details and complete finish offerings.

KITCHEN

A kitchen that's equal parts beauty, function and inspiration at your fingertips. Use these charts and the following pages to determine available configurations, finishes and features for each of our distinctive collections, and find starting list prices on the following pages.

For additional details, please reference the Brizo® Price Book or visit brizo.com/kitchen.

KITCHEN									
COLLECTIONS	TRESA [®]	TALO [®]	BALIZA®	ARTESSO [®]	VUELO [®]	BELO [®]	VENUTO [®]	LITZE [®]	SOLNA®
FINISHES									
PC	•	•	•	•	•	•	•	•	•
PN 🥥	•	•	•	•				•	
ss 🔘	•	•	•	•	•	•	•	•	•
MW									•
gl 🧶				•				•	
rb	•	•	•	•					
BZ		•	•						
BL									•
BLST							•		
PCMW					•				
BLGL 🌒								•	
ssco 🌑					•				
SSST 🌒							•		
FEATURES									
SmartTouch®		•		•	•		•	•	•
MagneDock®		•	•	•	•	•	•	•	•
2-Button, 4-Function Spray Wand		•	•			•			
DIAMOND Seal® Technology		•	•	•	•	•	•		•
Water Efficient	•	•	•	•	•	•	•	•	•

KITCHEN FINISHES

Polished Chrome (PC)

Brilliance® Polished Nickel (PN)

Brilliance® Stainless (SS)

Matte White (MW)

Brilliance[®] Luxe Gold™(GL)

Venetian Bronze® (RB)

Brilliance[®] Brushed Bronze (BZ)

Matte Black (BL)

Matte Black with Soft-Touch® (BLST)

Polished Chrome / Matte White (PCMW)

● Matte Black / *Brilliance*® Luxe Gold™(BLGL)

Brilliance[®] Stainless / Cocoa Bronze[™] (SSCO)

Brilliance® Stainless with Soft-Touch® (SSST)



KITCHEN	The	\int_{Γ}	5	\mathbf{r}	\mathbf{A}	\mathbf{Q}	\mathbf{r}	$\bigcap_{\mathbf{F}}$	
COLLECTIONS	TRESA®	TALO [®]	BALIZA®	ARTESSO [®]	VUELO [®]	BELO®	VENUTO [®]	LITZE®	SOLNA®
KITCHEN FAUCETS									
Pull-Down		•		•	•	•	•	•	•
Articulating				•				•	•
Pull-Out			•						•
Single-Handle	•								
Two-Handle	•								
Bridge	•			•				•	

PREP AND BAR FAUCETS

Pull-Down Prep		•	•	•	•	•		•
Prep	•							
Bridge Prep	•							
Bar			•				•	

BEVERAGE FAUCETS AND POT FILLERS

Traditional Beverage Faucet	•	•	•	•	•	•			
Euro Beverage Faucet							•	•	•
Artesso Deck Mount Pot Filler				•					
Traditional Deck Mount Pot Filler	•	•	•		•	•			
Euro Deck Mount Pot Filler							•	•	•
Artesso Wall Mount Pot Filler				•					
Traditional Wall Mount Pot Filler	•	•	•		•	•			
Euro Wall Mount Pot Filler							•	•	•

HANDLE OPTIONS AVAILABLE

Knurled Lever				•	
Industrial Lever				•	

Venuto*

63070LF-PC \$668

PULL-DOWN FAUCETS



63003LF-PC \$628

63044LF-PC

\$598



63025LF-PC \$616





63053LF-PC

\$598

Vuelo*

\$538

63055LF-PC



Litze^{*} with Angled Spout 63063LF-PC \$598

Solna* 63020LF-PC \$486

Belo*

63052LF-PC \$744







Litze® 63244LF-PC \$770



Litze* with Finished Metal Hose 63144LF-PC \$770



Solna*

\$770

63221LF-PC

NEW

Artesso* 63225LF-PC \$770

Artesso* with Finished Metal Hose 63125LF-PC \$770





Solna^{*} with Finished Metal Hose 63121LF-PC \$770

PULL-OUT FAUCETS



63005LF-PC

\$574

Solna*

1

63220LF-PC \$472

Tresa*

61036LF-PC \$726





Tresa* 61136LF-PC \$858

TWO-HANDLE FAUCETS



Tresa* 62036LF-PC \$704



Tresa* 62136LF-PC \$838

BRIDGE FAUCETS





Tresa* 62436LF-PC \$740

Tresa* 62536LF-PC \$872

Artesso*

62525LF-PC \$840



Litze* with Arc Spout 62543LF-PC \$876



Litze* with Square Spout 62554LF-PC \$876



Litze* with Angled Spout 62563LF-PC \$876

PULL-DOWN PREP FAUCETS



Talo*

63903LF-PC \$562



Artesso*

63925LF-PC \$584





Belo*

63952LF-PC \$686

Venuto* 63970LF-PC \$596





Solna* 63920LF-PC \$424

TWO-HANDLE AND BRIDGE PREP FAUCETS





Tresa* 62936LF-PC \$638

Tresa* 62636LF-PC \$670

BAR FAUCETS



Artesso* 61025LF-PC

\$394

Litze* with Arc Spout 61043LF-PC \$402





Litze* with Square Spout 61053LF-PC \$402

Litze* with Angled Spout 61064LF-PC \$402

BEVERAGE FAUCETS





Euro 61320LF-PC \$266

POT FILLERS

Traditional 61310LF-PC \$266













Artesso* Deck Mount 62725LF-PC \$772 Traditional Deck Mount 62710LF-PC \$772

Euro Deck Mount 62720LF-PC \$772

Artesso* Wall Mount 62825LF-PC \$772

Traditional Wall Mount 62810LF-PC \$772

Euro Wall Mount 62820LF-PC \$772

an indulgent experience. **THE LUXURY BATH.**

For some, it's a place to set trends. For others, it's a place to retreat, a tranquil sanctuary. Whatever you're seeking, Brizo[®] bath collections are designed to make a statement.

WITH A FULL ARRAY OF PRODUCT OFFERINGS, YOU CAN CREATE A COHESIVE SPACE THAT COMPLETES ANY VISION FOR THE BATH.

Lavatory Faucets

A variety of design styles and handle configurations—including singlehandle, two-handle, wall mount and vessel—means the only limit is your imagination. Models with 1.2 gpm (ECO) flow rate are available to address state-specific water efficiency requirements.

Tub Fillers

Roman tubs and tub fillers create stunning focal points for a relaxing, spa-like experience.

Showers

Create an escape with a Brizo shower and add handshowers, showerheads and/or body sprays for a completely custom, completely indulgent experience.

Accessories & Grab Bars

Enhance the space with functional accents. A range of accessories and grab bars complete the look of any room.

BATH

COLLECTIONS ARRANGED FROM **STATELY** TO **MODERN**.





PC PN RB BN BZ





ROOK®

PC PN NKBL RB NK GL



PC PN PNCO BN



VIRAGE®



PC RB BN

VESI®



RSVP® PC BN

VETTIS™

PC BL NKPC NK



LEVOIR™





LITZE®





SOTRIA®

ODIN®

0 0 0 0 0

PC PCBL BNBL BN GL





SIDERNA®



BL



JASON WU FOR BRIZO™

Please visit brizo.com for full collection details and complete finish offerings.



BATH

These charts provide an overview of the available configurations and finishes for each of our bath collections-everything you need to create a stunningly luxurious retreat. View models and find starting list prices on the following pages.

For additional details, please reference the Brizo[®] Price Book or visit brizo.com/bath.

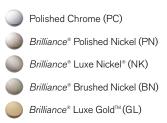
BATH	5A.®	°A*	PROVIDENCE [™]	ž	CHARLOTTE*	е В	8	8	NEW LEVOIR™	۱A®	SIDERNA®	IS [™]	ĥı	8_	JASON WU FOR BRIZO™
FINISHES	TRESA®	BALIZA®	PROV	ROOK*	CHAF	VIRAGE®	VESI®	RSVP®	NEW	SOTRIA [®]	SIDE	VETTIS™	LITZE®	©DIN®	JASO FOR I
PC	•	•	•	•	•	•	•	•	•	•	•	•	•	•	
PN	•	•		•	•	•			•	•			•		
NK				•					•	•		•	•		
BN	•	•	•		•	•	•	•			•			٠	
GL				•		•			•				•	•	
RB	•	•	•	•		•	•								
BZ		•				•	•								
SL									•						
BL										•	٠	•			•
NKPC												•	•		
РСТК													•		
NKTK													•		
PCBL														٠	
PNCO					•										
NKBL				•											
BNBL														•	
FEATURES															
SmartTouch <i>Plus</i> ™				•	•									•	•
WaterSense® Labeled	•	•	•	•	•	•	•	•	•	•	•	•	•	٠	•
H₂Okinetic® Technology	•	•		•	•	•	•	•	•	•	٠	•	•	٠	•
	s														
NKPC													•		
РСТК													•		
NKTK													•		
вс									•						
Green Glass											•				
Solar Gray Glass											٠				

BATH COLLECTIONS



LAVATORY FAUCETS					
Widespread	•	•	•	•	
Mini-Widespread		•			
Vessel	•	•		•	
Bridge	•				
Wall Mount	•				
Electronic Single-Hole					
Single-Handle	•	•		•	
BIDET/TUB FAUCETS	·	·	·	·	-
Bidet	•	•	•	•	
Roman Tub	•	•	•	•	
Single-Handle Floor Mount Tub Filler				•	
Two-Handle Floor Mount Tub Filler	•	•	•	•	
Two-Handle Deck Mount Tub Filler	•	•	•	•	
Two-Handle Wall Mount Tub Filler	•	•	•	•	
SHOWER					
Pressure Balance	•	•	•	•	
Integrated Pressure Balance Valve with Diverter				•	
TempAssure [®] Thermostatic	•	•	•	•	
Integrated TempAssure® Thermostatic Valve with Diverter				•	
Sensori [®] Thermostatic	•	•	•	•	
HANDLE OPTIONS / Availab	le for LHP models o	inly.			
Cross	•	•	•	•	
Low Cross					
High Cross					
Lever	•	•	•	•	
Low Lever					
High Lever					
Extended Lever					
T-Lever					
Industrial Lever					
French Lever			•		

FAUCET FINISHES



Venetian Bronze® (RB)

Brilliance[®] Brushed Bronze (BZ)

Brilliance[®] Luxe Steel[™](SL)

Matte Black (BL)

Brilliance[®] Luxe Nickel[®] with Polished Chrome (NKPC)



ROOK[®]





•	•	•
•	•	
•	•	
•		
•	•	

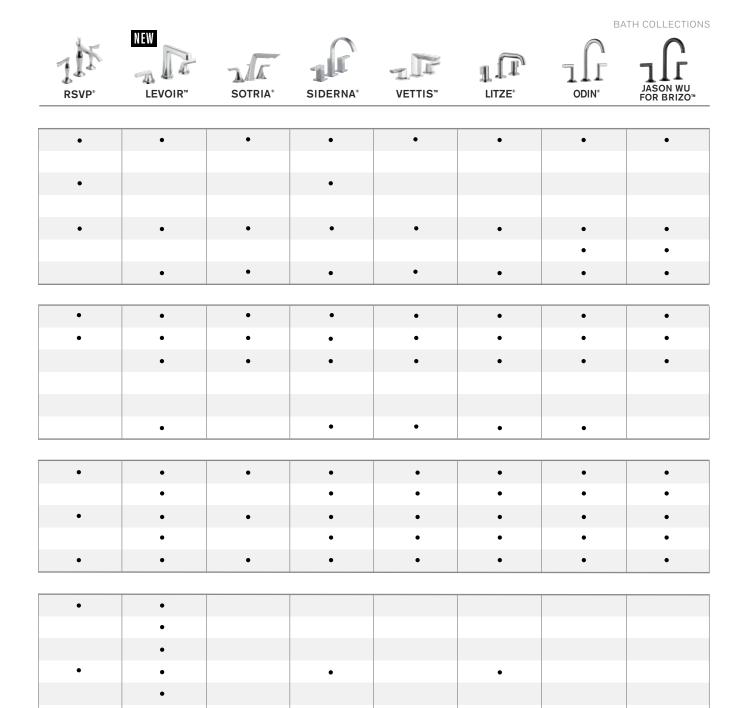
•	•	•
•	•	•
	•	
•		
•		
•	•	
		1

•	•	•
	•	
•	•	•
	•	
•	•	•

•	

Ū	
Ĩ	
Ă	

Polished Chrome with Teak (PCTK) Brilliance® Luxe Nickel® with Teak (NKTK) Polished Chrome / Matte Black (PCBL) Brilliance[®] Polished Nickel / Cocoa Bronze[™] (PNCO) Brilliance® Luxe Nickel® / Matte Black (NKBL) Brilliance® Brushed Nickel / Matte Black (BNBL)



HANDLE FINISHES & ACCENTS

Brilliance[®] Luxe Nickel[®] with Polished Chrome (NKPC)

•

Polished Chrome with Teak (PCTK)

Black Crystal (BC)

•

Green Glass

Brilliance[®] Luxe Nickel[®] with Teak (NKTK)

Solar Gray Glass

WIDESPREAD LAVATORY FAUCETS



Tresa[®] 65336LF-PC \$640

Virage

\$602

Sotria*

\$566

65350LF-PC

65330LF-PC

Baliza

65305LF-PCLHP, HX505-PC \$504

Providence™ 6520LF-PCLHP, HK37H/C-PC

\$460

B Rook*

\$594

65360LF-PCLHP, HL5360-PC



\$724

\$536



\$556

Rook* with Channel Spout Charlotte* 65361LF-PCLHP, HX5361-PC 65385LF-PCLHP, HL5385-PC





Vesi* 65340LF-PC \$534



Vesi* with Channel Spout 65345LF-PC \$666

RSVP* 65390LF-PCLHP, HL5390-PC \$676



Levoir[™] with Low Spout

65397LF-PCLHP, HL5397-PC



Levoir[™] with High Spout 65398LF-PCLHP, HL5398-PC \$596





Sotria* with Channel Spout Siderna* 65351LF-PC \$674



65380LF-PCLHP, HL5380-PC \$596

Vettis™

\$580

65388LF-PC



Vettis[™] with **Open-Flow Spout** 65386LF-PC-ECO \$698



Litze* with Low Spout 65337LF-PCLHP, HL5332-PC \$550



Litze* with High Spout 65335LF-PCLHP, HL5334-PC \$656

Odin* 65375LF-PC \$540



WIDESPREAD VESSEL LAVATORY FAUCETS





Charlotte[®] 65485LF-PCLHP, HL5485-PC \$702



RSVP 65790LF-PCLHP, HX5790-PC \$852

SINGLE-HANDLE VESSEL LAVATORY FAUCETS



65461LF-PC

\$616



\$588

MINI-WIDESPREAD LAVATORY FAUCET



Baliza 65505LF-PCLHP. HL505-PC \$466

BRIDGE LAVATORY FAUCET



Tresa* 65538LF-PC \$778

Tresa* Baliza* 65436LF-PC 65105LF-PC \$584 \$518

Jason Wu for Brizo™ 65375LF-BL \$702

TWO-HANDLE WALL MOUNT LAVATORY FAUCETS / Rough included unless noted.











Rough sold separately.

Rough sold separately.

T65798LF-PC

Levoir™

\$466



Tresa* 65836LF-PC \$648

Charlotte* 65885LF-PCLHP, HL5885-PC \$660

Virage* 65830LF-PC \$684

RSVP^{*} 65890LF-PCLHP, HL5890-PC \$748

Levoir™ T65898LF-PCLHP, HL5898-PC \$480 \$522



SINGLE-HANDLE WALL MOUNT LAVATORY FAUCET NEW



Litze* T65735LF-PC

\$462



Siderna* 65880LF-PCLHP. HL5882-PC \$762

Vettis[™] with Open-Flow Spout T65886LF-PC-ECO \$528

Odin* 65875LF-PC \$594

Jason Wu for Brizo™ 65875I E-BI \$772

ELECTRONIC SINGLE-HOLE LAVATORY FAUCETS



Charlotte*

\$774

65685LF-PC

65036LF-PC

\$512

NEW

Levoir™

\$486

Litze*

\$500

65035LF-PC

65098LF-PC



65675LF-PC

\$766

Jason Wu for Brizo™ 65675LF-BL \$906

SINGLE-HANDLE LAVATORY FAUCETS



Baliza* 65005LF-PC \$434



Rook* 65060LF-PC \$512



Rook* with Channel Spout Charlotte* 650611 F-PC 65085LF-PC \$474



Virage* 65030LF-PC \$502



Vettis[™] with Open-Flow Spout 65086LF-PC-ECO



Sotria*

\$472

Odin*

\$466

65075LF-PC

65050LF-PC



65051LF-PC

\$554

Odin[®] 65175LF-PC \$456

Sotria* with Channel Spout Siderna* 65080LF-PC \$512





Jason Wu for Brizo™ 65075LF-BL \$606





Jason Wu for Brizo™ 65175LF-BL \$592

Vettis™

\$496

65088LF-PC

\$592

65061LF-PC \$564

TWO-HANDLE BIDET FAUCETS





Tresa* 6310-PCLHP, HK36-PC \$744

Baliza* 68405-PCLHP, HL505-PC \$896



Providence™ 6310-PCLHP, HK33H/C-PC \$792



Charlotte* 68485-PCLHP, HL5385-PC \$990

0



Virage* 68430-PC \$1,014



Vettis™ 68488-PC \$946

Vesi* 6340-PC

\$806

RSVP* 68490-PCLHP, HX5390-PC \$962



Levoir™ 68498-PCLHP, HL6898-PC \$964

æ

Sotria* 68450-PC \$836



Siderna* 68480-PCLHP, HL5380-PC \$886





Odin* 68475-PC \$846

Jason Wu For Brizo™ 68475-BL \$1,104

SINGLE-HANDLE BIDET FAUCET



Litze* 68135-PC \$504

ROMAN TUB FAUCETS / All Roman tub faucets available without handshower unless noted. Rough not included.



T67436-PC \$952





TRI


Providence™ 6720-PCLHP, HK33C/H-PC, 6010-PCLHP, HK33H-PC \$1,072



T



Rook* with Channel Spout Charlotte* T67461-PCLHP, HL660-PC \$1,228



T67485-PCLHP, HL685-PC \$942



Virage* T67430-PC \$1,106

Vesi* T67740-PC \$944



RSVP* T67490-PCLHP, HX790-PC \$1,100

Levoir™ T67498-PCLHP, HX698-PC \$980

Sotria* T67450-PC \$980











Siderna* T67480-PCLHP, HL681-PC \$1.028

Vettis™ T67488-PC \$926

Litze* T67435-PCLHP, HL633-PC \$992

Odin* T67475-PC \$880

Sotria*

T70150-PC \$2,736



Siderna*

T70180-PC \$2,374

\$1.148



Vettis™ T70188-PC \$2,360



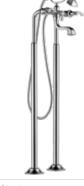


TWO-HANDLE FLOOR MOUNT TUB FILLERS / Rough not included.









Tresa* * T70210-PCLHP, T70336-PC RP73766PC \$1,850

T70210-PCLHP.

T70338-PC,

RP73765PC \$1,396

Baliza* T70210-PCLHP, T70305-PC, RP73766PC \$1,852

Rook* T70210-PCLHP, T70361-PC, RP73766PC \$1,902

Charlotte* T70210-PCLHP, T70385-PC, RP73766PC \$1,904

TWO-HANDLE DECK MOUNT TUB FILLERS





T70210-PCLHP. T70305-PC, RP73765PC \$1,398



Rook* T70210-PCLHP. T70360-PC, RP73765PC \$1,428



T70210-PCLHP. T70385-PC, RP73765PC \$1,450

TWO-HANDLE WALL MOUNT TUB FILLERS



Tresa* * T70210-PCLHP, T70336-PC, RP73764PC \$1,124

NEW

Available Early 2019

Siderna*

\$692

/16



T70210-PCLHP, T70305-PC, RP73764PC \$1.126

Rough not included



Rough not included

Vettis™ T70480-PCLHP, HL70480-PC T70488-PC \$690



Rook* T70210-PCLHP, T70360-PC, RP73764PC \$1,156



Rough not included

Litze T70435-PCLHP, HL70432-PC \$580



Charlotte* T70210-PCLHP, T70385-PC, RP73764PC \$1,178



Rough not included

Odin* T70475-PC \$570



Rough not included.

Virage* T70430-PC \$798



Rough not included.

Jason Wu for Brizo™ T70475-BL \$742





Rough not included.

_____T70498-PCLHP, HL7098-PC \$758

PRESSURE BALANCE Shower Only Trim / Also available as tub/showers. Rough not included.









Traditional* T60P210-PC \$348

Vesi* T60P240-PC \$376

RSVP* T60P290-PC \$430



TEMPASSURE[®] THERMOSTATIC Shower Only Trim / Also available as tub/showers unless noted. Rough not included.



Traditional* T60210-PC \$540

Baliza* T60205-PC \$518



NEW

Not available as tub/shower.

Rook* T60261-PC \$614



T60285-PC \$604



Virage*

T60230-PC \$604



Vesi*



RSVP*



T60290-PC \$620

Levoir™ T60298-PC \$714



Sotria* T60250-PC \$606



Siderna* T60280-PC \$572



Not available as tub/shower.



Not available as tub/shower.

Litze® T60235-PCLHP, HL6033-PC \$718







Odin* T60275-PC \$570





/ 17













PRESSURE BALANCE Valve Only Trim / Rough not included.

NEW



Baliza* T60P005-PC \$238



\$298







Charlotte* T60P085-PC

\$244

Litze* T60P035-PC



Virage* T60P030-PC \$272

NEW





Levoir™ T60P098-PCLHP, HL60P98-PC \$266







Sotria* T60P050-PC \$246

Siderna* T60P080-PC

\$282



\$280

Odin* T60P075-PC \$286

Jason Wu for Brizo™ T60P075-BL \$374

TEMPASSURE® THERMOSTATIC Valve Only Trim / Rough not included.



Tresa*

RSVP*

\$504

T60090-PC

T60010-PC \$410



Baliza*

Levoir™

T60098-PC \$500

\$396

T60005-PC



Charlotte*

T60085-PC

\$414

Virage* T60030-PC \$488



Vesi* T60040-PC \$462



Litze® T60035-PCLHP, HL6032-PC \$442



Sotria* T60050-PC \$424



Siderna* T60080-PC \$458



\$454



Odin* T60075-PC \$466



Jason Wu for Brizo™ T60075-BL \$608







Rook* T75P560-PC \$402

Odin*

\$426

T75P575-PC







Jason Wu for Brizo™

T75P575-BL

\$554



NEW

Levoir™ T75P598-PCLHP, HX75P98-PC



\$416

PRESSURE BALANCE VALVE with Integrated Diverter Trim / 3-function diverter shown. 6-function diverter also available. Rough not included.

NEW

Siderna* T75P580-PC



Vettis™ T75P588-PC \$438



Litze* T75P535-PCLHP, HL75P33-PC \$472



TEMPASSURE® THERMOSTATIC VALVE with Integrated Diverter Trim / 3-function diverter shown. 6-function diverter also available. Rough not included.





Virage*









Rook* T75561-PC \$642



T75530-PC \$606 NEW Available Early 2019

Levoir™

Vettis™ T75588-PC \$594

Litze* T75535-PCLHP, HL7534-PC \$678



Odin*

\$576

T75575-PC

Tresa* 1

\$524

RSVP*

\$548

Odin*

\$496

T66T095-PC

T66T038-PC

Jason Wu for Brizo™

T75575-BL

\$750

T75598-PC \$586







T66T040-PC



Litze* T66T035-PCLHP, HL6633-PC \$544

\$504

Levoir™ T66T098-PCLHP, HL6698-PC \$500



T66T075-PC T66T075-BL \$648





SENSORI® THERMOSTATIC VALVE TRIM / Coordinating Sensori volume control trims required.

Sotria[®] T66T050-PC \$500



Charlotte* T66T085-PC \$504





Virage* T66T030-PC \$522

T66T088-PC \$496

Vesi* \$554

*Coordinates with Providence.™



Jason Wu for Brizo™

Rook[®] T66T061-PC \$556

Siderna* T66T080-PC \$498

Vettis™



DESIGNING FOR THE FUTURE.

Innovation inspires everything we do—from breakthrough SmartTouch® and SmartTouchPlus™ Technology to the Articulating Kitchen Faucet. Fashion never stands still, and neither do we.

INNOVATION for the kitchen

SMARTTOUCH® TECHNOLOGY

Allowing you to activate water flow with a simple touch to the faucet body, spout or handle, SmartTouch Technology brings a new level of convenience to the kitchen.

DIAMOND SEAL® TECHNOLOGY

DIAMOND Seal Technology uses a diamond-coated valve built to last up to 10 times longer than the industry standard (based on ASME 112.18.1 of up to 500,000 cycles).

MAGNEDOCK® TECHNOLOGY

MagneDock features a patented, state-of-the-art magnetic docking system to securely hold the spray wand in place when not in use.

ARTICULATING FAUCET

Available with either a finished or exposed hose, the Articulating Faucet offers a larger range of movement than a traditional pull-down faucet.

WATER EFFICIENCY

Brizo® offers a wealth of kitchen products that meet or exceed CALGreen standards, maximizing water efficiency without compromising the user experience. The maximum flow rate for all Brizo kitchen faucets is 1.8 gpm (6.8 liter/ minute), compared to the industry standard of 2.2 gpm (ASME.A112.18.1/CSA.B125.1).

INNOVATION for the bath

SMARTTOUCH*PLUS*[™] TECHNOLOGY

The next generation of SmartTouch Technology adds proximity sensing—allowing for both hands-free and touchsensitive operation—while integrated TempID[™] Technology lets you know exactly how warm or cool the water is.

TEMPIQ® TEMPERATURE CONTROL TECHNOLOGY

TempIQ Temperature Control Technology maintains a consistent water temperature with no sudden changes by sensing the water temperature before it leaves the spout and continually adjusting the hot and cold water mixture.

H₂OKINETIC[®] TECHNOLOGY

By controlling water's shape, velocity and thermal dynamics, we've reinvented the showering experience—creating a warmer, more luxurious spray that provides the feeling of a high-flow spray with a fraction of the water.

WATER EFFICIENCY

Working with state and local municipalities, we ensure Brizo products are compliant with evolving regulations, including 1.2 gpm (ECO) lavatory faucets and 1.75 gpm showerheads to address state-specific water efficiency requirements. Brizo also has a large offering of WaterSense® labeled products, which use 20% less water than their less-efficient counterparts, while maintaining the high standards of performance expected from a Brizo fixture.



WaterSense® is a registered trademark of the U.S. Environmental Protection Agency.



BRIZO.COM

BRIZO®

BRIZO KITCHEN & BATH COMPANY 55 EAST 111TH STREET PO BOX 40980 INDIANAPOLIS, IN 46280 1 877 345 BRIZO (2749)

©2018 BRIZO KITCHEN & BATH COMPANY

BR-0649