

# S59-3080 (HL80) Thermostatic High-Low Valves

- Lead-Free Brass Design †
- Reliable Liquid-Filled Thermostat with 10 year warranty
- Integral Strainer Checkstops on Inlets
- Adjustable Set Point within Temperature Range
- Accurate Temperature Control to within ±3° F
- Positive Shutoff of Flow in the Event of Cold Supply Line Failure or Thermostat Failure
- · Easy Installation and Serviceability
- · Dirt and Lime Resistant
- · Factory Assembled and Tested
- Universal Mounting Capability
- · Dial Thermometer
- Cabinet Features:
  - 18 Gauge Body & Door
  - Left-Hand Hinge
  - Cylinder Lock
  - Inlet/Outlet Knock-Out Holes for Mounting Flexibility
  - Stainless Steel or Baked White Enamel Finishes
  - Surface-Mounted or Recessed Style with Flange

# Valve Specifications Maximum Operating Pressure

125 PSI (860 kPA)

### **Maximum Inlet Temperature**

180° F (82° C)

 Std.
 90° F (32° C) to 120° F (49° C)
 110° F (43° C)

 High
 110° F (43° C) to 140° F (60° C)
 130° F (54° C)

## Flow Capacities - GPM

Model	Min.	Pressure Drop – PSI							
	Flow*	5	10	15	20	30	45	60	
\$59-3080	2.0	26.0	36.0	44.0	51.0	63.0	77.0	88.0	

### Flow Capacities - L/Min

Model	Min.	Pressure Drop – Bar								
	Flow*	.5	1.0	1.5	2.0	2.5	3.0	4.0		
\$59-3080	7.5	110.0	157.0	193.0	223.5	250.5	275.0	318.0		

<sup>\*</sup>Recirculation system only (See diagram on Page 2). When properly installed near the hot water source with a continuously operating recirculation pump, the valve will maintain set temperature with a .5 GPM (2.0 L/Min) draw from the plumbing system.

# **Product Compliance**



# Listed by IAPMO R&T to

- ASSE 1017, CSA B125.3
- Uniform Plumbing Code (UPC),
- · National Plumbing Code of Canada and
- International Plumbing Code (IPC)



# Listed by ASSE International to

• ASSE 1017



# Listed by NSF International to

• NSF/ANSI 372

Standard product selections contained within this document are third party CERTIFIED to NSF/ANSI 372 meeting the Lead-Free content requirement. Any product configured with custom options will be COMPLIANT with NSF/ANSI 372 meeting the Lead-Free content requirement.

Page 1 of 4 10/14/2019 This information is subject to change without notice. Bradley\_TMV\_HighLow\_HL80



Valve Model Model	Description
□ \$59-3080	High-Low Thermostatic Mixing Valve

Configurable Valve	Model (select one)
Model	Description
□ HL80	HL80 Thermostatic Mixing Valve with Options
□ CAB-HL80	HL80 Thermostatic Mixing Valve Cabinet Only
<b>Optional Valve Sele</b>	ctions
Finish	
$\square$ R	Rough Brass (standard)
□ C	Chrome Plated
Thermostat	
□ <b>\$</b>	Standard Range Thermostat
□Н	High Range Thermostat
Bracket	
$\Box$ B	Wall Mounting Bracket
□ 0	None
Piped Assembly	
□ <b>P</b>	Piped Assembly with Inlet and Outlet Shutoff
□ N	Piped Assembly with Outlet Shutoff
□ 0	None
<b>Optional Cabinet Se</b>	lections
Cabinets (includes bracket)	
□ SS	Surface Mount Stainless Steel
□ RS	Recessed Stainless Steel
□ SE	Surface Mount White Enamel
□ RE	Recessed White Enamel
□ 0	None
Window	
$\square$ W	Plexi-Glass Window in Door
□ <b>0</b>	None

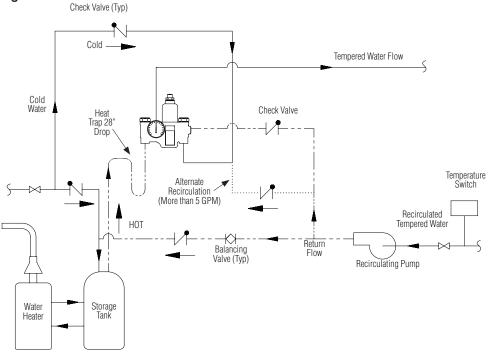
† Wetted surface contains less then .25% lead

Engineer's Approval \_\_\_\_

© 2019 Bradley
P.O. Box 309, Menomonee Falls, WI 53052-0309
800 BRADLEY (800 272 3539) +1 262 251 6000
bradleycorp.com

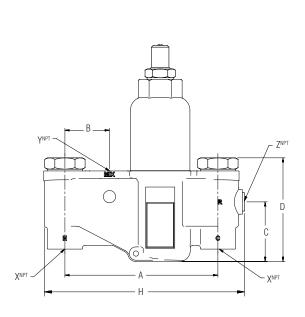


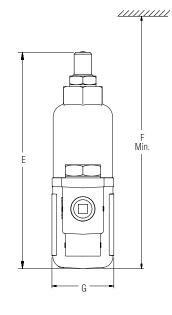
Recirculation Diagram (mm)



# **Dimensions**

Model	A	В	C	D	E	F	G	Н	X <sup>NPT</sup>	YNPT	Z <sup>NPT</sup>
\$59-3080	8-3/4" (224)	2-1/2" (64)	3-3/8" (86)	5-7/8" (149)	12-1/4" (312)	19" (483)	3-1/2" (90)	11-1/2" (292)	1"	1-1/4"	3/4"





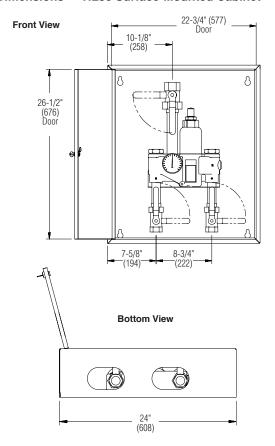
Page 2 of 4 10/14/2019 This information is subject to change without notice. Bradley\_TMV\_HighLow\_HL80

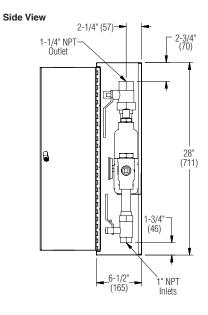
© 2019 Bradley
P.O. Box 309, Menomonee Falls, WI 53052-0309
800 BRADLEY (800 272 3539) +1 262 251 6000
bradleycorp.com



# **Dimensions — HL80 Surface-Mounted Cabinet**

(mm)





# 5-1/4" 9-3/4" 1/2" Dia. Holes (6) Places (6) Places (248) 9-3/16" (233) 9-3/16" (233) 9-3/16" (233) 9-3/16" (508)

**Mounting Hole Locations** 



# Dimensions — HL80 Recessed Cabinet

(mm)

