

# 2023 International Builders' Show **PRODUCT GUIDE**

© T. I. 2023

**Travis Industries** is the largest, privatelyowned wood, pellet, and gas stove, insert, and fireplace company in America. We manufacture four premier brands of highquality hearth products: Lopi™, Fireplace Xtrordinair™, DaVinci Custom Fireplaces™ and Fire Garden™. These brands are

available exclusively from a network of more than 1,200 authorized retailers throughout the United States, Canada, and Australia. Our products are proudly built in Mukilteo, Washington at our 11-acre, state-of-the-art facility called The House of Fire.'

**<u>Fire Garden</u><sup>™</sup>** provides the ultimate warmth and outdoor gathering space for any occasion. This captivating collection of outdoor fire pit burners,

complete fire pits, outdoor fireplaces, and gas torches, featuring the most alluring presentations of fire available.

#### DaVinci Custom Fireplaces™

are the most incredible custom fireplaces in the world. These

innovative luxury fireplaces deliver near-limitless options to fit any design vision for all spaces, grand to small.

**<u>Fireplace Xtrordinair</u>**<sup>®</sup> is America's leader in premium fireplaces and fireplace inserts. Featuring a wide variety of wood and gas fireplaces in both traditional

and contemporary styles, Fireplace Xtrordinair truly offers a fireplace for every room..

**Lopi**<sup>®</sup> has been North America's favorite choice in fire for over 43 years, featuring wood, pellet, and gas stoves and fireplace inserts. With a worldwide reputation for

solid craftsmanship and award-winning innovations. Lopi heating products are the best investment for your home.











#### INTERNATIONAL BUILDERS SHOW PRODUCT INDEX

<u>Fire Garden</u> ™	<u>Page</u>
Linear Burners & Fire Pits	-
Linear Stainless Steel - Three Sizes	4-5
Complete Linear Fire Pits - Three Sizes	6-7
Stainless Steel Burners	
Stainless Steel Gas - Five Sizes	8-9
<u>Prism™ Custom Fire Sculpture</u>	10-11
Outdoor Gas Fireplaces	
4024 Linear Single Sided & See-Thru	12-13
6424 Linear Single Sided & See-Thru	14-15
4035 Traditional Single Sided	16-17
<u>Fire Garden™ Media Options</u>	18-19
<u>Tempest™ Gas Torches &amp; Lanterns</u>	
20K BTU Torch & 20K BTU Lantern	20
50K BTU Lantern	21
DaVinci Custom Gas Fireplaces™	
Over 1,000 custom fireplaces available	
Timber Fire Collection	22-23
DaVinci Custom Linear Fireplace Collection	24-25
Firenze <sup>™</sup> Collection	26-27
<u>Fireplace Xtrordinair</u> ™	
ProBuilder Gas Fireplaces	
<u>Clean Face Gas Fireplace Collection</u>	28-29
Linear Gas Fireplace Collection	30-31
Linear das riteplace collection	30-31
Deluxe Gas Fireplaces	~~ ~~
Deluxe Traditional Gas Fireplace Collection	32-33
Deluxe Linear Gas Fireplace Collection	34-35



#### FIRE GARDEN™ LINEAR STAINLESS STEEL BURNERS



#### Features:

- IT"S ALL ABOUT THE FIRE!
- Three sizes: 36", 60" and 96"
- · Bold, beautiful flame
- Stainless Steel Burner
- Standard 3/8" thick tempered glass wind guard with chrome hardware
- Ability to control up to 6 Fire Garden<sup>™</sup> units off of one 24V transformer
- · Come ready to hard pipe to Natural Gas
- Optional Key Valve Kit
- Safety gas shut off
- Self draining
- Standard LP Conversion Kit

Standard Ignition Kit:

 All-Weather 24V AC Hot Shot<sup>™</sup> electronic ignition system. This US Patent Pending hot surface igniter is the most robust, reliable system offered in the industry. This is the same proven system that our Tempest Torches use.

Transitional Media:


- Crushed Glass: Platinum, Bronze, Cobalt, or Black
- Tumbled Stone
- Rock Embers



#### FIRE GARDEN™ LINEAR STAINLESS STEEL BURNERS



Easy Access to the Hot Shot™ Electric Ignition System (Patent Pending)



IN STOCK						
SKU	Product	BTU	LxWxH	MSRP		
94900430	36" Burner	65K	36"x12"x 6"	\$2,862		
94900447	60" Burner	120K	60"x12"x 6"	\$3,518		
IN STOCK MARCH 1ST						
94900460	96" Burner	185K	96" x 12" x 6"	\$5,518		



# FIRE GARDEN™ COMPLETE FIRE PITS

Features:

- IT"S ALL ABOUT THE FIRE!
- · Fully-assembled Complete Fire Pit
- Three lengths: 48", 72", 108"
- Big, bold flames featuring an alluring presentation of outdoor fire
- Durable stainless steel construction with tempered glass wind guard and built-in water outlets, for year-round enjoyment
- Standard 3/8" thick tempered glass wind guard with chrome hardware
- Ability to control up to 6 Fire Garden<sup>™</sup> units off of one 24V transformer
- Safety gas shut off
- Self draining
- Standard LP Conversion Kit

Standard Ignition Kit:

• All-Weather 24V AC Hot Shot<sup>™</sup> electronic ignition system. This US Patent Pending hot surface igniter is the most robust, reliable system offered in the industry. This is the same proven system that our Tempest Torches use.

Transitional Media:

- Crushed Glass: Platinum, Bronze, Cobalt, or Black (Shown in Booth with Black Glass)
- Tumbled Stone
- Rock Embers



# FIRE GARDEN™ COMPLETE FIRE PITS



48" Firepit™



72" Firepit™



108" Firepit™

IN STOCK MARCH 15TH					
SKU	Product	BTU	LxWxH	MSRP	
94900432	48" Black	65K	48"x 24"x 16"	\$3,948	
94900449	72" Black	120K	72"x 24"x 16"	\$4,744	
94900461	108" Black	185K	108"x 24"x 16"	\$7,514 As Shown	



#### FIRE GARDEN™ STAINLESS STEEL FIRE PIT BURNERS



Features:

- IT"S ALL ABOUT THE FIRE!
- Five burner sizes: 10", 13", 18", 22", 32"
- Two burner styles: Round or Square (custom styles available)
- Beautiful, mesmerizing flames with natural flame pattern
- Durable stainless steel construction
- Reliable All-Weather 24V AC Hot Shot™ Electronic Ignition System
- 5 standard ¼" aluminum plate sizes: 19", 23" 29", 35", and 41"
- Safety gas shut off
- Self draining
- Standard LP conversion kit

Media Options:

- Crushed Glass: Platinum, Bronze, Cobalt, or Black
- Tumbled Stone (Shown in Booth)

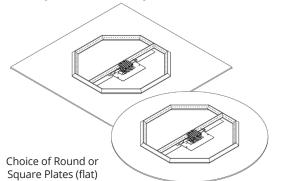
Options:

- Birch Bon-Fyre<sup>™</sup> Log Set (see page 19)
- · Custom aluminum plate sized to fit your application



#### FIRE GARDEN™ STAINLESS STEEL FIRE PIT BURNERS

Burner Includes Gas Stainless Steel Burner and your choice of Square or Round Plate



IN STOCK APRIL 1ST						
SKU	MSRP					
94900330	65K	10" Burner-19" Round Plate	\$1,407			
94900331	125K	13" Burner-23" Round Plate	\$1,635			
94900332	200K	18" Burner-29" Round Plate	\$1,955			
94900333	300K	22" Burner-35" Round Plate	\$2,156			
94900334	350K	32" Burner-41" Round Plate	\$2,409			

IN STOCK APRIL 1ST						
SKU	MSRP					
94900340	65K	10" Burner-19" Square Plate	\$1,407			
94900341	125K	13" Burner-23" Square Plate	\$1,635			
94900342	200K	18" Burner-29" Square Plate	\$1,955			
94900343	300K	22" Burner-35" Square Plate	\$2,156			
94900344	350K	32" Burner-41" Square Plate	\$2,409			



#### FIRE GARDEN™ PRISM™ CUSTOM FIRE SCULPTURE



Black glass cubes are arranged to create magical fire reflections

Features:

- IT"S ALL ABOUT THE FIRE!
- The first outdoor modular custom fire pit sculpture
- Individual cubes in four heights: 12", 18", 24" and 30"
- · Can be displayed individually or in groupings
- Durable stainless steel burner construction
- Reliable All-Weather 24V AC Hot Shot™ Electronic Ignition System
- Custom base plate plumbed for gas line and designed to your grouped configuration
- Safety Gas Shut off
- Black glass side panels
- Under-lite LED lighting
- Ability to control up to 6 Cubes, Fire garden™ Fire Pits™ or Tempest units off of one 24V transformer
- Standard LP conversion kit

Media Options:

- Crushed Glass: Platinum, Bronze, Cobalt, or Black
- Tumbled Stone
- Bon-Fyre<sup>™</sup> Log set



#### FIRE GARDEN™ PRISM™ CUSTOM FIRE SCULPTURE

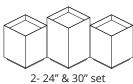


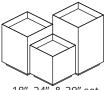


12". 18", 24, & 30" stand alone cubes

•	• •	Ψ.					
IN STOCK APRIL 1ST							
SKU	Product	BTU	MSRP	+ LED			
94900369	12" Cube 18" x18" x12" T	45K	\$2,602	\$556			
94900370	18" Cube 18"x18"x 18" T	35K	\$3,098	\$556			
94900371	24" Cube 20"x20"x 24" T	65K	\$3,808	\$556			
94900372	30" Cube 20"x20"x 24" T	65K	\$4,372	\$556			
		-					

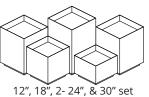
Some of the ways you can configure the Prism™





18", 24", & 30" set





IN STOCK APRIL 1ST							
Grouping/Set	Total BTUs	MSRP	+LED				
2-24" & 30"	195K	\$12,084	\$678				
12", 24", & 30"	175K	\$10,278	\$678				
18", 24", & 30"	165K	\$10,772	\$678				
12", 18", 2-24", & 30" <b>Shown in Booth</b>	275K	\$17,248	\$806				



#### FIRE GARDEN™ OUTDOOR 4024 LINEAR GAS FIREPLACES



#### Features: (Not Shown in Booth)

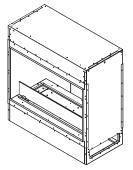
- IT"S ALL ABOUT THE FIRE!
- Available in Single-Sided or See-Thru VENTLESS
   models
- 36" 65K BTU Stainless Steel burner
- Standard LP Conversion kit
- 3/8" Thick tempered glass wind screen 6" tall
- Ability to control up to 6 Fire Garden<sup>™</sup> or Tempest units off of one 24V transformer
- Standard Black Glass Fire Backs
- 16 Gauge Stainless Steel Construction
- Viewing Area: (Taken from actual firebox opening) Single-Sided: 40" W x 24" T =960 sq. in.
   See-Thru: 40" W x 24" T x 2 =1920 sq. in.

Ignition Kit:

 All-Weather 24V AC Hot Shot<sup>™</sup> electronic ignition system. This US Patent Pending hot surface igniter is the most robust, reliable system offered in the industry. This is the same proven system that our Tempest Torches use.

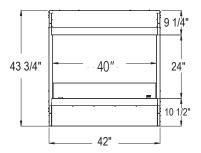


#### FIRE GARDEN<sup>™</sup> OUTDOOR 4024 LINEAR GAS FIREPLACES









IN STOCK MARCH 15TH					
SKU	Product	BTU	Fireplace Dimensions H x W x D	MSRP	
94900290	Single Sided	65K	43 3/4"x 42"x 19 5/8"	\$4,878	
94900296	See-Thru	65K	43 3/4"x 42"x 19 5/8"	\$4,610	



ALL MSRP PRICES IN LMSKPFNE USA DOLLARS 13

#### FIRE GARDEN™ OUTDOOR 6424 LINEAR GAS FIREPLACES



#### FEATURED IN

Features:

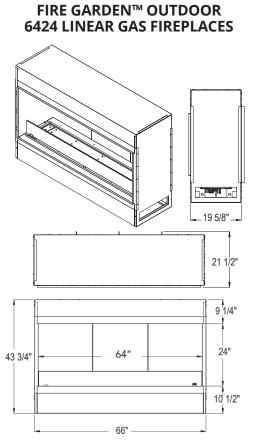


- IT"S ALL ABOUT THE FIRE!
- Available in Single-Sided or See-Thru VENTLESS models
- 60" 120K BTU Stainless Steel burner
- Standard LP Conversion kit
- 3/8" Thick tempered glass wind screen 6" tall
- Ability to control up to 6 Fire Garden<sup>™</sup> or Tempest units off of one 24V transformer
- Standard Black Glass Fire Backs
- 16 Gauge Stainless Steel Construction
- Viewing Area: (Taken from actual firebox opening) Single-Sided: 64" W x 24" T =1,518 sq. in.
   See-Thru: 64" W x 24" T x 2 = 3,036 sq. in.

Ignition Kit:

 All-Weather 24V AC Hot Shot<sup>™</sup> electronic ignition system. This US Patent Pending hot surface igniter is the most robust, reliable system offered in the industry. This is the same proven system that our Tempest Torches use.





IN STOCK MARCH 15TH						
SKU	J Product BTU Fireplace Dimension H x W x D					
94900300	Single Sided	120K	43 3/4"x 66"x 19 5/8"	\$6,239		
94900306	See-Thru	120K	43 3/4"x 66"x 19 5/8"	\$5,779		



#### FIRE GARDEN™ OUTDOOR 4035 TRADITIONAL GAS FIREPLACE



#### Features:

- IT"S ALL ABOUT THE FIRE!
- Single-Sided VENTLESS model
- 90,000 BTUs
- · Incredibly realistic flames mimic a wood-burning fire
- · High definition detailed log set
- Durable stainless steel construction with built-in water outlets and heavy gauge steel burner
- Standard LP conversion kit
- 3/8" Thick tempered glass wind screen 6" tall
- Ability to control up to 6 Fire Garden<sup>™</sup> or Tempest units off of one 24V transformer
- Standard Black Glass Fireback
- 40" W x 35" T = 1,418 sq. inches of viewing area (Taken from actual firebox opening)

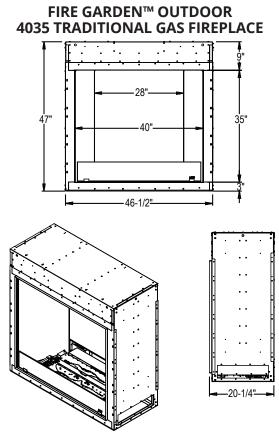
Ignition Kit:

 All-Weather 24V AC Hot Shot<sup>™</sup> electronic ignition system. This US Patent Pending hot surface igniter is the most robust, reliable system offered in the industry. This is the same proven system that our Tempest Torches use.

#### IN STOCK JUNE 1ST As Shown with Birch Log Option

SKU	Product	BTU	HxWxD	MSRP
94900325	Single Sided	90K	47" x 46 7/16 x 20 5/16"	\$8,410





IN STOCK JUNE 1ST					
SKU	Product	Details	MSRP		
94500982	Birch Log Set	9 Piece	\$1,182		
94500983	Oak Log Set	9 Piece	\$1,058		
94500984	Bon-Fyre Birch Log Set	11 Piece	\$2,114		

Uses same logs as the FireplaceX 4237



#### **FIRE GARDEN™ GAS FIREPIT AND FIREPLACE MEDIA**





**IN STOCK** 

Platinum Glass Media 94500580 MSRP \$104

Bronze Glass Media 94500581 MSRP \$104





Cobalt Blue Glass Media 94500582 MSRP \$104

Black Glass Media 94500583 MSRP \$104



#### **FIRE GARDEN™ GAS FIREPIT AND FIREPLACE MEDIA**





**IN STOCK** 

Rock Embers Media Linear Fire Pits Only 94500962 MSRP \$116

Tumbled Stone Media 94500961 MSRP \$142



OCK APRIL 1

Birch Bon-Fyre<sup>™</sup> Log Set for Stainless Steel Burners ONLY MSRP \$1,700



USA DOLLARS

#### FIRE GARDEN™ 20K BTU TEMPEST TORCH™ & 20K BTU TEMPEST LANTERN™



Features:

- · Beautiful natural spiraling flame
- · Timeless design complements any hardscape style,
- from traditional to transitional
- Durable and built to last with stainless steel and
- powder coated construction
- Reliable All-Weather 24V AC Hot Shot™ Electronic
- · Ignition System, or manual ignition
- The patented design creates a natural venturi effect of fire without the use of electricity or a fan.
- Can be installed in four different ways: Ground Post, Deck Post, Pillar Mount, or Wall Mount.
- · Has an automatic gas shutoff as an added safety feature.
- The Lantern features a durable high temperature black powder coated frame & cap.
- BTUs: 14,000 (NG), 17,000 (LP) 20,000 (NG/LP)

<b>ΙΝ STOCK</b>							
SKU	Product	H x W (per side)	MSRP Electric Ign	MSRP MV Ign			
94900745	Torch Head NG	221/2″x87/8″	\$1,780	\$1,064			
94900755	Torch Head LP	221/2″x87/8″	\$1,780	\$1,064			
94900747	Lantern Head NG	22 1/2" x 9 1/2"	\$2,020	\$1,412			
94900757	Lantern Head LP	27 3/8" x 9 1/2"	\$2,020	\$1,412			



#### FIRE GARDEN™ 50K BTU TEMPEST LANTERN™



Features:

- Fire Garden's largest natural spiraling flame
- Timeless design complements any hardscape style, from traditional to transitional
- Durable and built to last with stainless steel and powder coated construction
- Reliable All-Weather 24V AC Hot Shot Electronic Ignition
  System
- The Lantern features a durable high temperature black powder coated frame & cap.
- · Natural Gas Comes with Propane Conversion Kit
- Can be installed in four different ways: Ground Post, Deck Post, Pillar Mount, or Wall Mount.
- Has an automatic gas shutoff as an added safety feature.
- Maximum BTU Input: 50,000 (NG), 45,000 (LP)

IN STOCK						
SKU Product		HxWxD	MSRP Electric Ign			
94900748	Lantern Head NG	33 1/8" x 11" x 11	\$3,284			



# DAVINCI 4' TIMBER FIRE™ GAS FIREPLACES



#### Features: (Not Shown in Booth)

- Mountain Modern Meets Rustic Elegance
- Glass viewing area 48" x 30"
- Showstopper, traditional landscape look with 9 Piece massive Timber Log Set with steel grate & ember chunks
- · Two styles: Single-Sided or See-Thru
- Power Vented
- · Zero clearance to combustibles
- · Ember bed under lighting and top accent lights
- Double pane ceramic glass & ClearFire<sup>™</sup> screen
- Black Glass Liners
- TouchSmart <sup>™</sup> control system
- Patent-pending HeatSmart<sup>™</sup> Heat Exchanger directs heat inside or outdoors with the touch of a button
- · Zero clearance to combustibles
- Outdoor Window Kit option

Venting Requirements:

- 10" B-Vent to in-line fan then 8"
- 180 in-line or RS16 Power Vents
- 8" Intakes only
- Power venting allows the venting to go down and out
   7' below the unit

IN STOCK					
Product	BTU	Viewing Area MSRP			
Single Sided	115K	48" W x 30" H, 1,444, sq. in.	\$31,852		
See-Thru	130K	48" W x 30" H, 2,888, sq. in.	\$32,792		



#### DAVINCI 6′ SEE-THRU TIMBER FIRE™ GAS FIREPLACE



#### Features: (In Booth with Handmade Brick Fireback)

- · Mountain Modern Meets Rustic Elegance
- Glass viewing area 72" x 30"
- Enormous, breathtaking presentation of fire with tall, inviting flames Gigantic high definition Timber Logs and realistic glowing embers
- Two styles: Single-Sided or See-Thru
- Power Vented
- Zero clearance to combustibles
- · Ember bed under lighting and top accent lights
- Double pane ceramic glass & ClearFire<sup>™</sup> screen
- Black Glass Liners
- TouchSmart <sup>™</sup> control system
- Patent-pending HeatSmart<sup>™</sup> Heat Exchanger directs heat inside or outdoors with the touch of a button
- · Zero clearance to combustibles
- Outdoor Window Kit option

Venting Requirements:

- 10" B-Vent to in-line fan then 8"
- 180 in-line or RS16 Power Vents
- 8" Intakes only
- Power venting allows the venting to go down and out 7' below the unit

<b>ΙΝ STOCK</b>					
Product	BTU	Viewing Area MSRP			
Single Sided	170K	72" W x 30" H, 2,160, sq. in.	\$36,498		
See-Thru	210K	72" W x 30" H, 4,320, sq. in.	\$37,552		



# DAVINCI 10' X 20" CUSTOM LINEAR SINGLE-SIDED FIREPLACE



FEATURED IN NAHB The New American Features:

- Clean style built with design in mind. Finish to the edge of the glass with materials of your choice
- Unmatched beauty compared to any other custom fireplace
- Completely customizable your choice of length, glass height, and configuration. You dream it, we'll build it!
- Standard safety features: SafeTouch Glass™, factory certified and tested
- TouchSmart<sup>™</sup> control panel
- 14,500 BTU per foot
- Power Venting can vent exhaust over 150 feet from fireplace, vertically or horizontally
- Overhead halogen accent lighting and digitally controlled LED under-lighting
- Optional artisan trims and Fyre-Art<sup>™</sup> media choices
- Optional HeatSmart<sup>™</sup> heat exchanger
- Optional exterior window kit for outdoor installation of Single-Sided and See-Thru models

#### SHOWN WITH BLACK GLASS FIREBACK AND TWIGS AND STONE KIT - MSRP \$49,138



#### DAVINCI CUSTOM LINEAR GAS FIREPLACE COLLECTION

# **ALL MODELS IN PRODUCTION NOW**

Under-lit LED's, Awesome Flames, Safe Touch Glass™, 12", 20", 30", 36", 48" and 58" Glass Heights, Power Vented, 2 to 66 Foot Lengths, Each in Seven Designs.

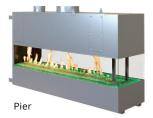








**Right Corner** 











#### DAVINCI FIRENZE<sup>™</sup> GAS FIREPLACE COLLECTION

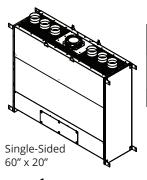


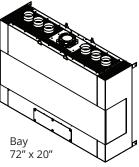
DaVinci Firenze™ is the best of both world's Features:

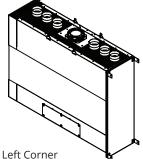
- A custom fireplace look at a valued price point
- Four design configurations to choose from,all featuring 20" tall frame-less glass:
- Quiet remote 400 CFM convection fan
- · Heats without the need of additional heat exchanger
- Electronic SIT<sup>™</sup> ignition system
- Tempered glass No screen required
- DaVinci TouchSmart<sup>™</sup> wall mounted control
- · Under-lit adjustable color LED lighting
- Standard CoolSmart TV Wall Kit™
- Power Vent optional
- · Standard 5x8 direct vent pipe
- · Zero clearance to combustibles
- · Fireback Options: Black Painted or Black Glass
- Media: Platinum Crushed Glass

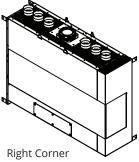


#### **DAVINCI FIRENZE**<sup>™</sup> GAS FIREPLACE COLLECTION









66" x 20"

66" x 20"

IN STOCK JUNE 15TH							
SKU	Product	BTU	LxH	MSRP			
98500538	Single Sided	60K	60" x 20"	\$10,759			
98500541	Left Corner	60K	66" x 20"	\$11,999			
98500540	Right Corner	60K	66" x 20"	\$11,999			
98500539	Вау	60K	72" x 20"	\$13,299			



# FIREPLACE XTRORDINAIR® PROBUILDER 36 CLEAN FACE SEE-THRU



Features:

- · Sleek, clean design with beautiful dancing flames
- Fully-loaded Deluxe model
- 70% turn-down rate
- · High definition Oak or Birch log set options
- 785 Sq. In. Viewing Area each side
- Up to 37,000 BTU Input
- Heats Up to 1,800 Sq. Ft.
- All Functions Are Controlled From the GreenSmart® Remote
- Ember-Glo<sup>™</sup> Halogen Under-lit Accent Lighting
- 110 V Power Required, Built-in Automatic Battery Backup also operation if power goes out
- 180 CFM Variable Speed Convection Fan

Options:

• Firebacks: Common Brick, Black Glass

#### **IN STOCK MARCH 15TH**

AS SHOWN IN BOOTH WITH OAK LOGS AND COMMON BRICK FIREBACK MSRP \$6,650



### ADDITIONAL FIREPLACE XTRORDINAIR® PROBUILDER CLEAN FACE MODELS

# 24 Clean Face

467 Sq. In. Viewing Area Up to 18,000 BTU Input Heats Up to 750 Sq. Ft. MV & GSB, and Deluxe Models

MV MSRP \$2,589 GSB MSRP \$2,740 DELUXE MSRP \$3,634 ALL MSRP PRICES IN USA DOLLARS

36 Clean Face



#### **IN STOCK**

785 Sq. In. Viewing Area Up to 25,000 BTU Input Heats Up to 1,150 Sq. Ft. MV, GSB & Deluxe Models

MV MSRP \$2,978 GSB MSRP \$3,140 DELUXE MSRP \$4,472 ALL MSRP PRICES IN USA DOLLARS



1,112 Sq. In. Viewing Area Up to 35,000 BTU Input Heats Up to 1,750 Sq. Ft

DELUXE MSRP \$5,094 ALL MSRP PRICES IN USA DOLLARS

# FIREPLACE XTRORDINAIR® PROBUILDER 42 LINEAR



Features

- · Best value-priced linear gas fireplace on the market
- Available in fully-loaded Deluxe and Basic models, offered with multiple price points
- Three lengths: 42", 54", and 72"
- · High definition transitional log set options
- Mid-Sized Linear Fireplaces
- 630 Sq. In. Viewing Area
- Up to 25,000 BTU Input
- Heats Up to 1,250 Sq. Ft.
- Choice of Medias: Black Glass, Platinum Glass, Bronze Glass, Cobalt Glass, Rock Embers
- GreenSmart® Remote Control (Option on GSB)
- 180 CFM variable speed convection fan (Option on GSB)
- Under-lit Accent Lights that illuminate the glass media bed (Option on GSB)

Options:

- Firebacks: Ledgestone , Black Glass
- Fyre-Art: Twigs & Stones, Tumbled Stones, Traditional Logs, Driftwood Logs, Birch Logs
- CoolSmart TV Wall Kit<sup>™</sup>

#### **IN STOCK**

AS SHOWN DELUXE MODEL WITH BLACK GLASS FIREBACK MSRP \$5,674



GSB MSRP \$4,602 DELUXE MSRP \$5,362

#### ADDITIONAL FIREPLACE XTRORDINAIR® PROBUILDER LINEAR FIREPLACE MODELS



810 Sq. In. Viewing Area Up to 33,000 BTU Input Heats Up to 1,650 Sq. Ft. GSB & Deluxe Models

GSB MSRP \$4,706 DELUXE MSRP \$5,466 ALL MSRP PRICES IN USA DOLLARS



1,080 Sq. In. Viewing Area Up to 45,000 BTU Input Heats Up to 2,250 Sq. Ft. GSB & Deluxe Models

GSB MSRP \$5,376 DELUXE MSRP \$6,132 ALL MSRP PRICES IN USA DOLLARS

# FIREPLACE XTRORDINAIR® 864 40K CLEAN FACE GAS FIREPLACE



This model is the "clean face" version of the 864 TV 40K, offering a look that resembles a traditional masonry fireplace and allows tile or other noncombustible finishes to be installed close to the glass.

Features:

- Incredibly realistic flames mimic a real wood burning fireplace
- · High definition, hand-crafted detailed log sets
- 1,800 square foot heating capacity
- 70% turn-down rate
- Ember-Glo<sup>™</sup> ember bed lighting, adjustable overhead Accent Lights
- Your choice of our beautiful 10-piece detailed Classic Oak or Birch log sets.
- GreenSmart® Remote Control
- 180 CFM convection fan.

Options:

- Beveled Tile Trim or 2" Trim Kit
- · Seven decorative firebacks
- Optional CoolSmart TV Wall™

#### **IN STOCK**

AS SHOWN WITH OAK LOGS AND HANDMADE BRICK FIREBACK MSRP \$6838



### ADDITIONAL FIREPLACE XTRORDINAIR® DELUXE GAS FIREPLACE MODELS



31,000 BTUs

40,000 BTUs

#### FIREPLACE XTRORDINAIR® 6015 DELUXE LINEAR GAS FIREPLACE



#### Features:

- Edge-to-edge bold flames with incredible presentation of fire
- Three lengths: 36", 44", 60"
- GreenSmart® Remote Control,
- Heavy duty and built to last with 12-gauge steel firebox construction
- · Dynamic under-lit accent lighting
- · High output fireplace provides serious heat
- 180 CFM convection fan.
- 751 Sq. In. Viewing Area
- Up to 56,000 BTU Input
- Heats Up to 2,800 Sq. Ft.
- 30,273 to 56,000 (NG) BTUs

#### Options:

- Five Fyre-Art<sup>™</sup> styles
- Decorative Trims
- · Black Painted, Black Glass, or Ledgestone firebacks
- CoolSmart<sup>™</sup> TV Wall Kit

#### IN STOCK

BASE UNIT, BLACK PAINTED FIREBACK, GLASS MEDIA MSRP \$6,850

AS SHOWN IN BOOTH WITH DRIFTWOOD LOGS AND LEDGESTONE FIREBACK



# ADDITIONAL FIREPLACE XTRORDINAIR® DELUXE LINEAR GAS FIREPLACE MODELS



**IN STOCK** 

Small 440 Sq. In. Viewing Area Up to 33,000 BTU Input Heats Up to 1,700 Sq. Ft. BASE UNIT, BLACK PAINTED, FIREBACK, GLASS MEDIA MSRP \$5,188



#### **IN STOCK**

Mid-sized 544 Sq. In. Viewing Area Up to 42,000 BTU Input Heats Up to 2,100 Sq. Ft. BASE UNIT, BLACK PAINTED, FIREBACK, GLASS MEDIA MSRP \$5,726

4415 See-Thru Deluxe



#### **IN STOCK**

Mid-sized, See-Thru 1,088 Sq. In. Viewing Area Up to 42,000 BTU Input Heats Up to 2,100 Sq. Ft. BASE UNIT, BLACK PAINTED, FIREBACK, GLASS MEDIA MSRP \$6,404







© T. I. 2023 - Mukilteo WA