# **Catalog and Price List**

Specification Drainage Products









Effective January 8, 2024

All prices supersede previous issues, are temporary and subject to change without notice.



# **Drainage Products Standards**













# American National Standards Institute (ANSI) American Society of Sanitary Engineering (ASSE) Plumbing & Drainage Institute (PDI) International Association of Plumbing and Mechanical Officials (IAPMO)

Product Group	ANSI	ASSE	PDI	IAPMO
Fixture Carriers	A112.6.1M-97			A112.6.1M-97
Floor Drains	A112.6.3-01			A112.6.3-01
Floor Sinks	A112.6.7-2001			A112.6.7-2001
Roof Drains	A112.6.4-2003			A112.6.4-2003
Wall Hydrants		1019-2004		1019-2004
Water Hammer Arrestors		1010-04	WH-201	1010-04
Cleanouts	A112-36.2M-91			A112-36.2M-91
Trap Seal Primers		1018-2001		1018-2001
Grease Interceptors	A112.14.3-2000		G-101	A112.14.3-2000
Solids Interceptors				IGC167-2011

Watts
Drainage Products Division
100 Watts Road
Spindale, NC. 28160
Fax: 828-248-3929

Call Toll-Free: 1-800-338-2581

## Floor & Area Drains......5-55, 59-68 Cleanouts ......153-179 Hydrants.....180-188 Parking Deck Drains .....56-58 Sanitary Floor Sinks......69-81 Specialties......189-198 Dead Level® Trench Drains.....82-96 Fixture Carriers......199-245 Green Roof Drains......97-106

**PL-WD Table of Contents** 

#### **Common Suffixes**

Roof Drains .....107-130

Interceptors ......131-152

	Numeric Suffix	<b>AS</b>		Alph	na Suffixes	
	rtamens samz			- Aibi		,
Code Des	cription Cod	e Description	Code	Description	Code	Description
-1 Nickel	Bronze -21	Secondary Strainer	-A	45 Degree Outlet	-K80	Aluminum Dome
-3 Stainle	ss Steel -28	All Type 304 Stainless Steel	-A	<b>Accutrol Flow Restrictor</b>	-K81	Bronze Dome
-4 Duc	tile Iron -33	Less Grate	-AL	Aluminum Cover	-K83	SS Screen Dome
-5 Sediment	Bucket -34	Closure Plug	-B	Sump Receiver	-L	Vandal Proof
-6 Vand	al Proof -38	Solids Retaining Baffle	-C	Membrane Clamp	-M1	Extended Nipple
-7 Trap Primer	Tapping -81	Bronze Dome	-CF	Carpet Clamping Flange	-M11	Tiling Frame
-8 Ball Float Backwat	er Valve -83	SS Screen	-D	Deck Clamp	-M20	Flush Valve Support
-9 Hinge	ed Grate -88	Wall Clamp	-DS	Dome Strainer	-M23	Right Side Inlet
-13 Gal	vanized -128	Grate w/Center Opening	-E	Extension	-M24	Left Side Inlet
-14 FI	at Grate -150	Half Grate	-F	Deck Flange	-M54	2" Escutcheons
-15 Strainer Ex	ctension -175	3/4 Grate	-F4-1	4" Round NB Funnel	-M55	4" Escutcheons
			-F4-5	0 4" Round Cast Iron	-M60	Flush Valve Support
			Funne	el	-0	Non-Standard Inlet/Outlet
		Outlet Description	-F6-1	6" Round NB Funnel	-Q	Special
	Cod	Description	-FC	Flange & Clamp	-R	External Water Dam
Note: All Drainage	products <sub>-P</sub>	Push-On	-G-1	4" x 9" Oval NB Funnel	-S0	Side Outlet
are supplied	-1 ()	-THD IPS Threaded	-G-50	4" x 9" Oval C.I. Funnel	-SS	Stainless Steel
(No Hub) con	-X	Inside Caulk	-GSS	SS Ballast Guard	-TG	Top Grate
standard unle	-60	PVC Socket	-HD	Heavy Duty	-US	<b>Buy American Compliant</b>
erwise indica	-61	ABS Socket	-HS	Hub & Spigot	-VB	Vacuum Breaker
			-K	Cylinder Lock	-W	4" Internal Water Dam
			-K	<b>Ductile Iron Dome</b>	-W2	2" Internal Water Dam
			-K13	Galvanized Dome	-Y	Fixed Top
	•		-K40	<b>Ductile Iron Low Dome</b>	'	

#### NOTICE

The information contained herein is not intended to replace the full product installation and safety information available or the experience of a trained product installer. You are required to thoroughly read all installation instructions and product safety information before beginning the installation of this product.

1



### **Terms & Conditions**

#### FREIGHT TERMS:

Shipments from the factory of less than \$5,000.00 net are F.O.B. factory. Factory shipments over \$5,000.00 net will be prepaid and allowed within the continental United States when made at the lowest motor carrier transportation rate.

#### **TERMS OF SALE:**

All sales are F.O.B. shipping point.

#### **PAYMENT TERMS:**

Invoices are due and payable 30 days from the date of invoice.

#### STOCKING WHOLESALER MINIMUM CHARGE:

A minimum billing charge of \$75.00 applies to shipments F.O.B. factory. Stocking Wholesaler Customers are encouraged to order sufficient material to avoid this charge which is necessitated by increased costs of processing small orders.

#### **SPECIAL PRODUCTS:**

Orders for special or modified products are non-cancelable and non-returnable. In the event that the customer cancels an order for such products, Watts shall charge the customer an amount equal to Watts' costs and expenses incurred in performing the purchase order prior to receipt of notice of cancellation.

#### LIMITED WARRANTY:

Watts Regulator Co. (the "Company") warrants each product to be free from defects in material and workmanship under normal usage for a period of one year from the date of original shipment. In the event of such defects within the warranty period, the Company will, at its option, replace or recondition the product without charge.

THE WARRANTY SET FORTH HEREIN IS GIVEN EXPRESSLY AND IS THE ONLY WARRANTY GIVEN BY THE COMPANY WITH RESPECT TO THE PRODUCT. THE COMPANY MAKES NO OTHER WARRANTIES, EXPRESS OR IMPLIED. THE COMPANY HEREBY SPECIFICALLY DISCLAIMS ALL OTHER WARRANTIES, EXPRESS OR IMPLIED, INCLUDING BUT NOT LIMITED TO THE IMPLIED WARRANTIES OF MERCHANTABILITY AND FITNESS FOR A PARTICULAR PURPOSE.

The remedy described in the first paragraph of this warranty shall constitute the sole and exclusive remedy for breach of warranty, and the Company shall not be responsible for any incidental, special or consequential damages, including without limitation, lost profits or the cost of repairing or replacing other property which is damaged if this product does not work properly, other costs resulting from labor charges, delays, vandalism, negligence, fouling caused by foreign material, damage from adverse water conditions, chemical, or any other circumstances over which the Company has no control. This warranty shall be invalidated by any abuse, misuse, misapplication, improper installation or improper maintenance or alteration of the product.

Some States do not allow limitations on how long an implied warranty lasts, and some States do not allow the exclusion or limitation of incidental or consequential damages. Therefore the above limitations may not apply to you. This Limited Warranty gives you specific legal rights, and you may have other rights that vary from State to State. You should consult applicable state laws to determine your rights. SO FAR AS IS CONSISTENT WITH APPLICABLE STATE LAW, ANY IMPLIED WARRANTIES THAT MAY NOT BE DISCLAIMED, INCLUDING THE IMPLIED WARRANTIES OF MERCHANTABILITY AND FITNESS FOR A PARTICULAR PURPOSE, ARE LIMITED IN DURATION TO ONE YEAR FROM THE DATE OF ORIGINAL SHIPMENT.

#### RETURNED GOODS RESTOCKING CHARGE:

No material shall be returned without authorization. When credit is issued it will be at the price charged, or prevailing price if lower, less handling charges based on costs of reconditioning, boxing, etc. However, a minimum 25% handling charge will apply. A minimum handling charge of \$35.00 is applied whenever the 25% handling deduction does not total \$35.00. Products which are obsolete or made to special order are not returnable.

#### NOTE:

Prices and terms are subject to change without notice and supersede all previous quotations. The right is reserved to change or modify product design or construction without prior notice and without incurring any obligation to make such changes and modifications on products previously or subsequently sold. All dimensions shown in this catalog are subject to manufacturing tolerances.

**WATTS Drainage** reserves the right to modify or change product design or construction without prior notice and without incurring any obligation to make similar changes and modifications to products previously or subsequently sold.

See your **WATTS Drainage** representative for any clarification.



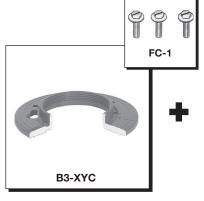
# Examples of WATTS Drainage Alpha/Numeric Suffix System

# Floor Drains With Adjustable Strainers


#### Components:



B3 Body, 3" Push-on connection standard with trap primer tapping.



Reversible clamp collar, attached with FC-1 hardware.



6" diameter nickel bronze strainer standard with vandal proof screws.

#### **Alpha/Numeric Description**

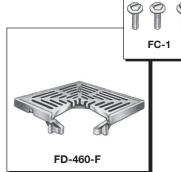
- Series Number . . . . . . FD-100 1.
- 2.
- Outlet Type . . . . . . . . Push-On Outlet Suffix "P" 3.
- 4. Strainer ..... - Type "A6" Strainer.
- Option . . . . . . Sediment Bucket Suffix "-5" 5.
- Option . . . . . Trap Primer Tapping Suffix "-7" 6.

### **Area Drains**

#### Components:



B2 Body, 4" Push-on Connection



Fixed top assembly with ductile iron grate, attached with FC-1 hardware.

- FD 464P

Alpha/Numeric Description

1.	Series Number FD-460-F
2.	Outlet Size 4" outlet
3.	Outlet Type Push-on

### **Examples of WATTS Drainage Alpha/Numeric Suffix System**

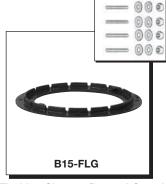
### **Roof Drains**

#### Components:

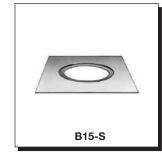




connection.



Flashing Clamp w/Integral Gravel stop, attached with FC-6 Hardware.



24" x 24" Sump Receiver



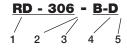
— 000 — 000

Underdeck Clamp with FC-7 hardware.



Poly dome standard

#### **Alpha/Numeric Description:**



1.	Series Number	 - RD-300

- 2. Outlet Size.....-6" Outlet
- 3. Outlet type ..... (Standard) No Hub
- 4. Option . . . . B Sump Receiver
- 5. Option . . . . . . . . . . . D Underdeck Clamp

# **Cleanout With Adjustable Top**

#### Components:



B4-34 Body 4" No Hub Connection



5" dia. heavy duty nickel bronze top, standard with vandal proof screws

CO - 204 - RX



Gas-tight gasketed brass cleanout plug

#### Alpha/Numeric Description

1.	Series Number	r	-CO-200

- 2. Outlet Size.....-4" Outlet
- 3. Outlet Type ..... (Standard) No Hub
  4. Top ..... -Type RX strainer

### **Table Of Contents**

- Pictorial Index
- Recommendations
- Floor Drain Selection Factors

**Materials** 

**Pipe Connections** 

**Load Ratings** 

**Grate Free Area** 

**Design Considerations** 

**Commonly Specified Options** 

• Typical Installations





FD-100-A Round Strainer



FD-100-B HD Round Strainer



**FD-190-PR**Pronto!® Cast Iron Adj. Floor
Drain w/Integrated Level



FD-190-PR-60 Pronto!® PVC Adj. Floor Drain w/Integrated Level



FD-100-AS Angle Strainer



FD-100-DD Hub Funnel



FD-100-EF Round Funnel



FD-100-EG Oval Funnel



FD-100-ER Extended Rim Strainer



**FD-100-FC**Surface Membrane Clamp



FD-100-H Elastomeric Flange



FD-100-K Dome Strainer



FD-100-L HD Square Strainer



FD-100-M Square Strainer



FD-100-RS
Rectangular Strainer



**FD-100-VD** Solid Hinged Cover





**FD-100-VS** Square Hinged Solid Cover



**FD-100-WD** Domed Standpipe



FD-200-A Round Strainer



FD-200-B HD Round Strainer



FD-290-PR
Pronto!® Cast Iron Adj. Floor
Drain w/Integrated Level



FD-290-PR-60 Pronto!® PVC Adj. Floor Drain w/Integraged Level



FD-200-AS Angle Strainer



FD-200-DD Hub Funnel



FD-200-EF Round Funnel



FD-200-EG Oval Funnel



FD-200-ER Extended Rim Strainer



**FD-200-FC**Surface Membrane Clamp



FD-200-H Elastomeric Tile Flange



**FD-200-K** Dome Strainer



**FD-200-L** HD Square Strainer



**FD-200-M** Square Strainer





FD-200-RS
Rectangular Strainer



FD-200-VD Solid Hinged Cover



**FD-200-VS**Square Hinged Solid Cover



**FD-200-WD**Domed Standpipe



**FD-230-A**Combination



FD-240 Prison Cell



**FD-300** 6-1/2" Adjustable Top



**FD-310** 6-1/2" Fixed Top



**FD-320** 8" Adjustable Top



**FD-320-SET** 8" Adjustable Top



FD-320-Y 8" Fixed Top



FD-320-Y-SET 8" Fixed Top



**FD-330** 8x8" Adjustable Top



FD-330-Y 8x8" Fixed Top



**FD-340** 12" Adjustable Top



**FD-340-SET** 12" Adjustable Top





FD-340-Y 12" Fixed Top



**FD-340-Y-SET** 12" Fixed Top



**FD-360** 15" Adjustable Top



FD-360-Y 15" Fixed Top



FD-370 Wood Deck Drain



**FD-380** Adjustable Wood Floors



**FD-390-E**General Purpose



FD-390-E-63 Fixed Wood Floors



**FD-410**Parking Area
Catch Basin



FD-430 Side Outlet



**FD-450** 15x15" Adjustable Top



**FD-450-F** 15x15" Fixed Top



**FD-460** 12x12" Adjustable Top



**FD-460-F** 12x12" Fixed Top



FD-490-F-4 Parking Structure



FD-490-F-80 Aluminum Parking Structure Heavy Duty





**FD-530** Parking Area Drain



**FD-600** Unfinished Area Isolation



**FD-620** Finished Area Isolation



FD-660 PVC 7" Fixed Top



FD-670 PVC 10" Fixed Top



FD-810 Iowa Garage Drain



FD-820 Flushing Rim



FD-830 Hopper Drain



**FD-850** Planting Area Drain with Dome Cap



FD-860 8" Planting Area



**FD-870** 12" Planting Area



**FD-880**Ground Water
Containment Drain



FD-890 Planter Drain with Removable Cover



**FD-900** 12" Precast Parking Deck



**FD-910** 15" Precast Parking Deck



**FD-920** 8" Precast Parking Deck





**FD-930** Sq. Precast Parking Deck



FD-1100-A Round SS Strainer



**FD-1100-A-LR**Floor Drain w/Ligature
Resistant Round Strainer



**FD-1100-B** HD Round SS Strainer



**FD-1100-ER** SS Extended Rim Strainer



FD-1100-L HD Square SS Strainer



**FD-1100-M** Square SS Strainer



**FD-1100-M-LR**Floor Drain w/Ligature
Resistant Square Strainer



FD-1160 Chemical Resistant



FD-1190-PR
Pronto!® Cast Iron Adj. Floor
Drain w/Integrated Level



FD-1190-PR-60 Pronto!® PVC Adj. Floor Drain w/Integrated Level



FD-1200-A Round SS Strainer



FD-1200-B HD Round SS Strainer



FD-1290-PR
Pronto!® Cast Iron Adj. Floor
Drain w/Integrated Level



**FD-1290-PR-60**Pronto!® PVC Adj. Floor
Drain w/Integrated Level



**FD-1200-ER** SS Extended Rim Strainer





FD-1200-L **HD Square SS Strainer** 



FD-1200-M Square SS Strainer



**TD-3**00 **Elevator Trench Drain** 



#### Recommendations

Application	Product
Basement Areas	FD-300, FD-310-Y, FD-320(-Y), FD-320(-Y)-SET
	FD-410, also see Dead Level®Catch Basins
Clinical & Surgical Areas	FD-1100(-28) Series, FD-820, also see BLÜCHER
Condensate & Drip Lines (indirect waste)	FD-100-DD, FD-100-EF, FD-100-EG, FD-200-DD, FD-200-EF, FD-200-EG
Rubberized Sheet Flooring	FD-100-FC, FD-200-FC
Rubberized Poured Flooring	
Floating Slabs	FD-600, FD-620
Food Preparation Areas	FD-1100 Series, also see Sanitary Floor Sinks
Garage & Service Bays	
Industrial & Warehouse Areas	FD-320(-Y), FD-330(-Y), FD-340(-Y), FD-460(-F)
Outdoor Parking Areas	,FD-530, also see Dead Level® Trench Drains
Planting Areas	FD-850, FD-860, FD-870, FD-880, see also Green Roof Drains
Parking Decks Poured	FD-490-F-4
Parking Decks Precast	FD-900, FD-910, FD-920, FD-930
Prison Cells	FD-240
Sanitary Manufacturing Areas	FD-1100, FD-1200 Series, also see BLÜCHER
Shower Areas	FD-100, FD-1100 Series
Stairwells	
Wood Floors	FD-380. FD-390-E-63

#### Floor Drain Selection Factors

#### **Materials**

#### **Cast Iron Epoxy Coated\***

Industrial grade cast iron, finished with Watts gray acid resistant coating.

Note: \*Watts Drainage standard epoxy coating is designed for interim protection of iron components during processing, shipping, and construction. It is not intended to protect surfaces subject to traffic, or environmental conditions. Exposed iron surfaces should be expected to show surface oxidation (rusting) after a short period of time.

Nickel Bronze alloy is homogenous, highly resistant to wear, and will not be discolored by weather or traffic. Appearance is silvery, and compliments most interior and exterior finishes.

#### **Stainless Steel**

In accordance with ASTM A-351-Grade CF8 (Type 304) standard specification. Highly durable and resistant to corrosion.

#### **Ductile Iron Epoxy Coated\***

Superior impact resistance and durability compared to standard cast iron. Watts supplies ductile iron drain grates standard, finished with gray acid resistant epoxy coating.

#### **PVC or ABS**

Most floor and area drains can be specified with optional PVC (-60) or ABS (-61) plastic bodies for direct sch. 40 solvent weld connection.

#### **Pipe Connections**

#### No Hub (Standard)

Butt connection using a no hub or neoprene coupling. Suitable for cast iron, plastic, and most other piping applications.

ASTM C-564 gasket connection, with pipe stop. Suitable for no hub or service weight cast iron, sch. 40 plastic, and steel pipe. Not recommended for above grade.

#### Inside Caulk (-X)

Used for lead and oakum joints, pipe is inserted through a caulk ring on the drain outlet.

#### PVC (-60) or ABS (-61) Socket

For direct solvent weld connection to sch. 40 plastic pipe.

#### Threaded (THD)

Female threaded outlet for connection to IPS threaded pipe.



#### Floor Drain Selection Factors

### **Load Ratings**

Load ratings are based upon maximum anticipated traffic, in accordance with American National Standards AMSE A112.21.1M. See specification pages for specific load rating data. Light Duty (LD) - safe live load under 2000 lbs.

**Medium Duty (MD)** - safe live load 2000-4999 lbs. Heavy Duty (HD) - safe live load 5000-7499 lbs. Extra Heavy Duty (XHD) - safe live load 7500-10,000 lbs. Special Duty - safe live load over 10,000 lbs.

#### **Grate Free Area**

Drains should be specified with sufficient grate free area and outlet size to pass anticipated flow. For standard indoor applications, the grate free area should equal 1-1/2 times the transverse area of the connecting pipe. In exterior areas, the grate free area should be twice the **Recommended Free Area** 

transverse area of the connecting pipe.

Pipe Size	Transverse Sq. In.	Interior Free Area Sq. In.	Exterior Free Area Sq. In.
2"	3.14	4.71	6.28
3"	7.06	10.59	14.12
4"	12.50	18.75	25.00
5"	19.60	29.40	39.20
6"	28.30	42.45	56.60
8"	50.25	75.38	100.50

#### **Design Considerations**

#### Finished / Unfinished Areas

Finished area top specifications should be nickel bronze, or optional stainless steel. Ductile iron is typically used in unfinished areas, where appearance is not a primary concern.

#### Fixed / Adjustable Tops

Adjustable top drains enable vertical adjustment of the strainer or top assembly, to more easily match the finished floor level.

#### **Heel Proof / ADA Grate Openings**

All standard floor and area drains are supplied with heel proof, ADA compliant 5/16" grate openings. Consult product specifications for parking area drain

#### Weep Holes / Double Drainage

All standard floor and area drains are designed with weep holes for "double drainage". Water seeping around the outside of the drain filters through the weepholes, and back into the drain sump. This protects the immediate area surrounding the drain from deterioration.

### **Commonly Specified Options**

#### -5 Sediment Bucket

Catches large debris at the drain, protects the p-trap from becoming clogged with accumulated debris.

#### -6 Vandal Proof

Grate secured with Allen Head screws. Security screws (Torx & Pin) may be specified for high security applications.

#### -7 Trap Primer Tapping

Plugged 1/2" threaded inlet on drain body, for connection to trap primer valve (see Watts #LFTP300-DR).

#### -8 Backwater Valve (2", 3", 4" Only)

Ball float backwater valve with no hub connections, attaches to drain outlet to prevent back-up damage in low pressure applications.

#### -9 Hinged Grate

Available on select square top drains, provides easy access to sediment buckets or drain lines requiring regular maintenance.

### -13 Galvanized

Standard zinc galvanizing, commonly specified above grade in highly corrosive coastal environments or industrial areas.

#### -15 Strainer Extension

For FD-100 & FD-200 Series floor drains, extends strainer to accommodate thick slabs and special applications.

### -21 Secondary Strainer

Fits in bottom of drain body, secondary protection against debris that bypasses sediment bucket.

#### -C Membrane Clamp

Specified in floors with a waterproofing membrane. On most Watts floor and area drains, the waterproofing membrane is clamped between the drain body and bolt-on collar, so a separate membrane clamp is not required.

#### -F4-50, -F4-1, -F6-1 Round Funnels

4" dia. cast iron or nickel bronze, 6" dia. nickel bronze round funnels to accept single condensate lines. Bolt supplied to attach funnel through underside of the grate.

#### -G-50, -G-1 Oval Funnels

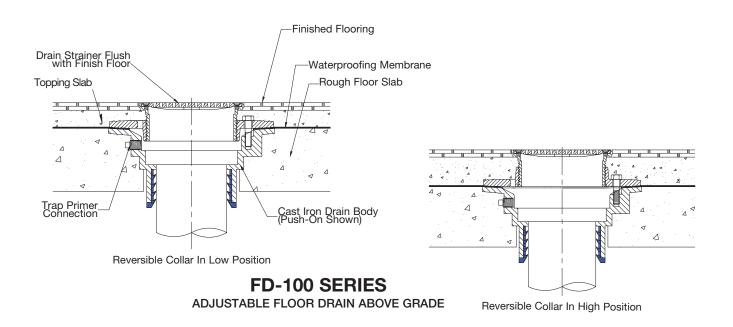
4"x9" cast iron or nickel bronze oval funnel, to accept multiple condensate lines. Bolt supplied to attach funnel through underside of the grate

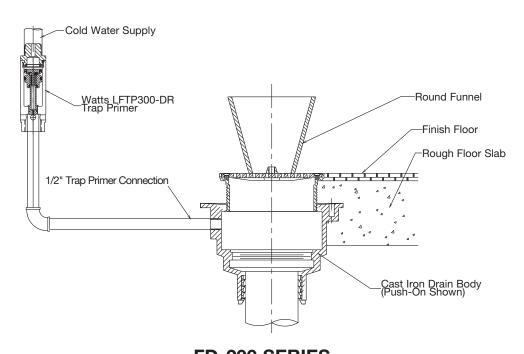
#### **-US Buy American Compliant**

Product will be supplied with minimum 51% domestic content, in compliance with FAR 52.225-9 Buy American Act



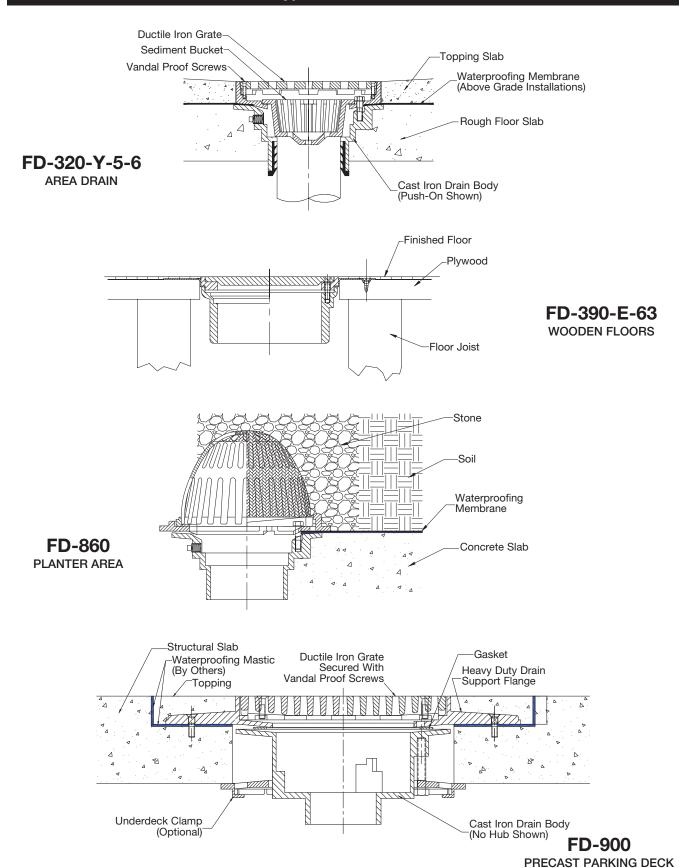
### **Typical Installations**





**FD-200 SERIES** ADJUSTABLE FLOOR DRAIN ON GRADE W/TRAP PRIMER

### **Typical Installations**





### FD-100-A Floor Drain with Round Strainer

Model Number	Weight (lbs.)	Str. Size	Pipe Size	Strainer	List Price
FD-102, 3, 4-A5	11	5"	2,3,4"	nickel bronze	\$642.00
FD-102, 3, 4-A6	12.5	6"	2,3,4"	nickel bronze	683.50
FD-102, 3, 4-A7	14	7"	2,3,4"	nickel bronze	789.50
FD-102, 3, 4-A8	16	8"	2,3,4"	nickel bronze	1,123.00
FD-102, 3, 4-A10	21	10"	2,3,4"	nickel bronze	2,381.00

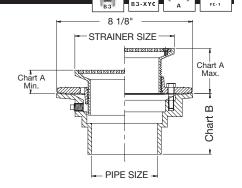




Chart A						
Strainer	Strainer Min.					
5"	13/16"	3 1/4"				
6"	7/8"	3 3/8"				
7"	11/16"	3 1/4"				
8"	7/8"	3 1/4"				
10"	1 1/4"	3 1/4"				

Chart B					
Pipe Size	No Hub	Push On	Female Thread	Inside Caulk	PVC/ ABS
2"	3 5/8"	4 1/4"	4 1/4"	4 1/2"	4"
3"	3 5/8"	4 1/4"	4 1/4"	4 1/2"	4"
4"	3 5/8"	4 1/4"	4 1/4"	4 1/2"	4"
6"	3 1/2"	-	-	-	-

### FD-100-B Floor Drain with Round Heavy Duty Strainer

Model Number	Wt., Lbs.	Str. Size	Pipe Size	Strainer	List Price
FD-102, 3, 4-B5-4	13	5"	2,3,4"	ductile iron	\$635.50
FD-102, 3, 4-B5	11	5"	2,3,4"	nickel bronze	920.00
FD-102, 3, 4-B6	12.5	6"	2,3,4"	nickel bronze	1,062.00
FD-102, 3, 4-B8	16	8"	2,3,4"	nickel bronze	1,409.00
FD-102, 3, 4-B10	21	10"	2,3,4"	nickel bronze	2,381.00

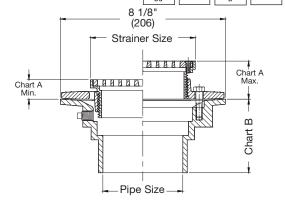




Chart A					
Strainer	Min.	Max.			
5"	13/16"	3 1/4"			
6"	7/8"	3 3/8"			
8"	7/8"	3 1/4"			
10"	1 1/4"	3 1/4"			

Chart B					
Pipe Size	No Hub	Push On	Female Thread	Inside Caulk	PVC/ ABS
2"	3 5/8"	4 1/4"	4 1/4"	4 1/2"	4"
3"	3 5/8"	4 1/4"	4 1/4"	4 1/2"	4"
4"	3 5/8"	4 1/4"	4 1/4"	4 1/2"	4"
6"	3 1/2"	-	-	-	-

Options 1	for FD-100 Series:				
Suffix	Description	List Price	Suffix	Description	List Price
None	No Hub Outlet	No Add	-15	Strainer Extension (DD-50)	\$189.00
P	Push-On Outlet	No Add	-60	PVC Body w/Socket Outlet (2,3,4" Only)	No Add
T	Threaded Outlet	\$108.00	-61	ABS Body w/Socket Outlet (2,3,4" Only)	No Add
Χ	Inside Caulk	No Add	-F4-50	4" Round Cast Iron Funnel	239.50
None	6" Outlet No Hub Only	161.00	-F4-1	4" Round Nickel Bronze Funnel	571.00
-5	Sediment Bucket	144.50	-F6-1	6" Round Nickel Bronze Funnel	834.50
-6	Vandal Proof	72.75	-G-50	4x9" Oval Cast Iron Funnel	564.50
-7	Trap Primer Tapping	No Add	-G-1	4x9" Oval Nickel Bronze Funnel	1,164.00
-8	Ball Float Backwater Valve (2,3,4" Only)	503.50	-S0	Side Outlet (2,3,4" Only)	292.00
-13	Galvanized Body	261.00			

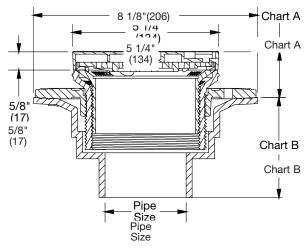


# **Adjustable Floor Drains**

### FD-190-PR

### Pronto!® Cast Iron Adjustable Floor Drain w/Integrated Level

Model Number	Weight Lbs.	Str. Size	Outlet Size	Strainer	List Price
FD-192, 3, 4-PR5	14	5"(127)	2, 3, 4"	nickel bronze	\$778.50
FD-192, 3, 4-PR6	16	6"(152)	2, 3, 4"	nickel bronze	923.50
FD-192, 3, 4-PR7	18	7"(178)	2, 3, 4"	nickel bronze	1,135.00
FD-192, 3, 4-PR8	21	8"(203)	2, 3, 4"	nickel bronze	1,404.00
FD-196-PR5 (NH Only)	14	5"(127)	6"(152)	nickel bronze	1,861.00
FD-196-PR6 (NH Only)	16	6"(152)	6"(152)	nickel bronze	1,861.00
FD-196-PR7 (NH Only)	18	7"(178)	6"(152)	nickel bronze	1,861.00
FD-196-PR8 (NH Only)	21	8"(203)	6"(152)	nickel bronze	1,995.00

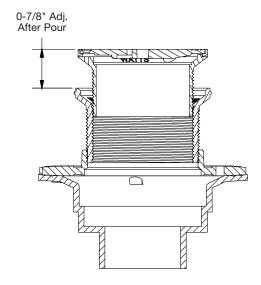




### PATENTED

#### **Chart A**

Strainer Size	Min.	Max.	Load Rating	Free Area Sq. In.
5"(127)	1 3/4"(83)	4 1/4"(108)	MD	6 1/16"(154)
6"(152)	1 3/4"(83)	4 1/4"(108)	LD	10 3/4"(273)
7"(178)	1 7/8"(54)	4 3/8"(111)	LD	13 1/4"(337)
8"(203)	2"(51)	4 1/2"(114)	MD	19"(483)



#### Chart B

Pipe	Std.	Р	T	Х	60
Size	No	Push	Female	Inside	PVC
	Hub	0n	Thread	Caulk	
2"(51)	3 5/8"(92)	4 1/4"(108)	4 1/4"(108)	4 1/2"(114)	4"(102)
3"(76)	3 5/8"(92)	4 1/4"(108)	4 1/4"(108)	4 1/2"(114)	4"(102)
4"(102)	3 5/8"(92)	4 1/4"(108)	4 1/4"(108)	4 1/2"(114)	4"(102)
6"(152)	3 1/2"(89)				

Options f	or FD-190-PR Series				
Suffix	Description	List Price	Suffix	Description	List Price
None	No Hub Outlet	No Add	-15	Strainer Extension (DD-50)	\$189.00
Р	Push-On Outlet	No Add	-F4-50	4" Round Cast Iron Funnel	239.50
T	Threaded Outlet	\$108.00	-F4-1	4" Round Nickel Bronze Funnel	571.00
Χ	Inside Caulk	No Add	-F6-1	6" Round Nickel Bronze Funnel	834.50
-7	Trap Primer Tapping	No Add	-G-50	4x9" Oval Cast Iron Funnel	564.50
-8	Ball Float Backwater Valve (2, 3, 4" Only)	503.50	-G-1	4x9" Oval Nickel Bronze Funnel	1,164.00
-13	Galvanized Body	261.00	-S0	Side Outlet (2, 3, 4" Only)	292.00



# **Adjustable Floor Drains**

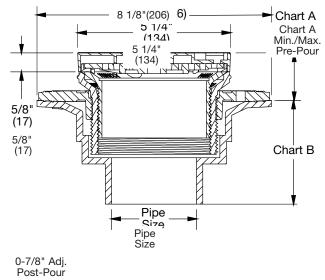
#### FD-190-PR-60

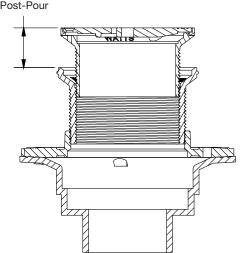
### Pronto!® PVC Adjustable Floor Drain w/Integrated Level

Model Number	Weight Lbs.	Str. Size	Outlet Size	Strainer	List Price
FD-192, 3, 4-PR5-60	5	5"(127)	2, 3, 4"	nickel bronze	\$430.50
FD-192, 3, 4-PR6-60	6	6"(152)	2, 3, 4"	nickel bronze	641.00
FD-192, 3, 4-PR7-60	7	7"(178)	2, 3, 4"	nickel bronze	723.00
FD-192, 3, 4-PR8-60	8	8"(203)	2, 3, 4"	nickel bronze	790.50



#### PATENTED





#### **Chart A**

Strainer Size	Min.	Max.	Load Rating	Free Area Sq. In.
5"(127)	2 1/2"(64)	4 1/4"(108)	MD	6 1/16"(154)
6"(152)	2 1/2"(64)	4 1/4"(108)	LD	10 3/4"(273)
7"(178)	2 5/8"(67)	4 3/8"(111)	LD	13 1/4"(337)
8"(203)	2 3/4"(70)	4 1/2"(114)	MD	19"(483)

#### **Chart B**

Pipe Size	60 PVC
2"(51)	4"(102)
3"(76)	4"(102)
4"(102)	4"(102)

Options fo	r FD-190-PR-60 Series:				
Suffix	Description	List Price	Suffix	Description	List Price
-7	Trap Primer Tapping	No Add	-15	Strainer Extension (DD-50)	\$189.00
-8	Ball Float Backwater Valve	\$503.50	-G-1	4x9"Oval Nickel Bronze Funnel	1,164.00
-61	ABS Body w/Socket Outlet	135.00			
-F4-50	4" Round Cast Iron Funnel	239.50			
-F4-1	4" Round Nickel Bronze Funnel	571.00			
-F6-1	6" Round Nickel Bronze Funnel	834.50			
-G-50	4x9" Oval Cast Iron Funnel	564.50			



### FD-100-AS Floor Drain with Angle Strainer

Model Number	Wt., Lbs.	Str. Size	Outlet Size	Strainer	List Price
FD-102, 3, 4-AS	15	5"x4"	2,3,4"	nickel bronze	\$2,606.00



8 1/8" ———
- 5"X 4 1/4" -
Chart A Min.  Chart A Max.  PiPE SIZE -

Chart B						
Pipe Size	No Hub	Push On	Female Thread	Inside Caulk	PVC/ ABS	
2"	3 5/8"	4 1/4"	4 1/4"	4 1/2"	4"	
3"	3 5/8"	4 1/4"	4 1/4"	4 1/2"	4"	
4"	3 5/8"	4 1/4"	4 1/4"	4 1/2"	4"	
6"	3 1/2"	-	-	-	-	

	Chart A				
M	Min. Max.				
13/	/16"	3 1/4"			

### FD-100-DD Floor Drain with Hub Funnel

Model Number	Weight (Lbs.)	Outlet Size	Strainer	List Price
FD-102, 3, 4-DD-50	7	2,3,4"	cast iron	\$605.00
FD-102, 3,4-DD-1	7	2,3,4"	nickel bronze	994.00



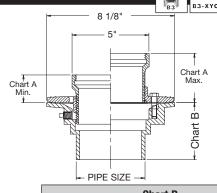


Chart B						
Pipe Size	No Hub	Push On	Female Thread	Inside Caulk	PVC/ ABS	
2"	3 5/8"	4 1/4"	4 1/4"	4 1/2"	4"	
3"	3 5/8"	4 1/4"	4 1/4"	4 1/2"	4"	
4"	3 5/8"	4 1/4"	4 1/4"	4 1/2"	4"	
6"	3 1/2"	-	-	-	-	

Chart A				
Min. Max.				
1"	2 3/4"			

Options for FD-100 Series:						
Suffix	Description	List Price	Suffix	Description	List Price	
None	No Hub Outlet	No Add	-15	Strainer Extension (DD-50)	\$189.00	
Р	Push-On Outlet	No Add	-60	PVC Body w/Socket Outlet (2,3,4" Only)	No Add	
T	Threaded Outlet	\$108.00	-61	ABS Body w/Socket Outlet (2,3,4" Only)	No Add	
Χ	Inside Caulk	No Add	-F4-50	4" Round Cast Iron Funnel	239.50	
None	6" Outlet No Hub Only	161.00	-F4-1	4" Round Nickel Bronze Funnel	571.00	
-5	Sediment Bucket	144.50	-F6-1	6" Round Nickel Bronze Funnel	834.50	
-6	Vandal Proof	72.75	-G-50	4x9" Oval Cast Iron Funnel	564.50	
-7	Trap Primer Tapping	No Add	-G-1	4x9" Oval Nickel Bronze Funnel	1,164.00	
-8	Ball Float Backwater Valve (2,3,4" Only)	503.50	-S0	Side Outlet (2,3,4" Only)	292.00	
-13	Galvanized Body	261.00				

### FD-100-EF Floor Drain with Round Funnel



Model Number	Weight (lbs.)	Str. Size	Outlet Size	Funnel	List Price
FD-102, 3, 4-EF-1	9	5"	2,3,4"	nickel bronze	\$1,213.00
FD-102, 3, 4-EF-50	10	5"	2,3,4"	cast iron	879.50



Chart A	PIPE SIZE	Chart A Max.
	Chart D	

Chart B						
Pipe Size	No Hub	Push On	Female Thread	Inside Caulk	PVC/ ABS	
2"	3 5/8"	4 1/4"	4 1/4"	4 1/2"	4"	
3"	3 5/8"	4 1/4"	4 1/4"	4 1/2"	4"	
4"	3 5/8"	4 1/4"	4 1/4"	4 1/2"	4"	
6"	3 1/2"	-	-	-	-	

Chart A					
Strainer Dia.	Min.	Max.			
5"	7/8"	3 1/4"			

### FD-100-EG Floor Drain with Oval Funnel





Chart A					
Strainer Dia.	Min.	Max.			
5"	7/8"	3 1/4"			

Chart B						
Pipe Size	No Hub	Push On	Female Thread	Inside Caulk	PVC/ ABS	
2"	3 5/8"	4 1/4"	4 1/4"	4 1/2"	4"	
3"	3 5/8"	4 1/4"	4 1/4"	4 1/2"	4"	
4"	3 5/8"	4 1/4"	4 1/4"	4 1/2"	4"	
6"	3 1/2"	-	-	-	-	

Options fo	or FD-100 Series:				
Suffix	Description	List Price	Suffix	Description	List Price
None	No Hub Outlet	No Add	-13	Galvanized Body	\$261.00
Р	Push-On Outlet	No Add	-15	Strainer Extension (DD-50)	210.00
T	Threaded Outlet	\$108.00	-60	PVC Body w/Socket Outlet (2, 3, 4" Only)	No Add
Х	Inside Caulk	No Add	-61	ABS Body w/Socket Outlet (2, 3, 4" Only)	No Add
None	6" Outlet No Hub Only	161.00	-F6-1	6" Round Nickel Bronze Funnel	834.50
-5	Sediment Bucket	144.50	-S0	Side Outlet (2, 3, 4" Only)	292.00
-6	Vandal Proof	72.75			
-7	Trap Primer Tapping	No Add			
-8	Ball Float Backwater Valve (2,3,4" Only)	503.50			



### FD-100-ER Floor Drain with Extended Rim Strainer

Model Number	Weight (lbs.)	Str. Size	Outlet Size	Strainer	List Price
FD-102, 3, 4-ER5	11	5"	2,3,4"	nickel bronze	\$1,385.00
FD-102, 3, 4-ER7	12	7"	2,3,4"	nickel bronze	1,489.00
FD-102, 3, 4-ER9	13	9"	2,3,4"	nickel bronze	2,088.00



Chart A				
Strainer Dia.	Min.	Max.		
5"	1 1/2"	4"		
7"	2 1/2"	4"		
9"	2 1/2"	4"		

	Chart B						
Pipe Size	No Hub	Push On	Female Thread	Inside Caulk	PVC/ ABS		
2"	3 5/8"	4 1/4"	4 1/4"	4 1/2"	4"		
3"	3 5/8"	4 1/4"	4 1/4"	4 1/2"	4"		
4"	3 5/8"	4 1/4"	4 1/4"	4 1/2"	4"		
6"	3 1/2"	-	-	-	-		

### FD-100-FC Floor Drain with Surface Membrane Clamp

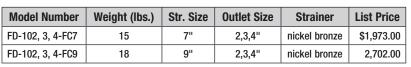
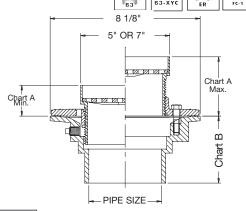




Chart A				
Strainer Dia.	Min.	Max.		
7"	2 1/4"	3 3/4"		
9"	2 1/4"	3 3/4"		

	Chart B						
Pipe Size	No Hub	Push On	Female Thread	Inside Caulk	PVC/ ABS		
2"	3 5/8"	4 1/4"	4 1/4"	4 1/2"	4"		
3"	3 5/8"	4 1/4"	4 1/4"	4 1/2"	4"		
4"	3 5/8"	4 1/4"	4 1/4"	4 1/2"	4"		
6"	3 1/2"	-	-	-	-		



7" OR 9"	
Chart A Max.  Chart A Max.	

Options f	or FD-100 Series:				
Suffix	Description	List Price	Suffix	Description	List Price
None	No Hub Outlet	No Add	-15	Strainer Extension (DD-50)	\$189.00
Р	Push-On Outlet	No Add	-60	PVC Body w/Socket Outlet (2,3,4" Only)	No Add
T	Threaded Outlet	\$108.00	-61	ABS Body w/Socket Outlet (2,3,4" Only)	No Add
Χ	Inside Caulk	No Add	-F4-50	4" Round Cast Iron Funnel	239.50
None	6" Outlet No Hub Only	161.00	-F4-1	4" Round Nickel Bronze Funnel	571.00
-5	Sediment Bucket	144.50	-F6-1	6" Round Nickel Bronze Funnel	834.50
-6	Vandal Proof	72.75	-G-50	4x9" Oval Cast Iron Funnel	564.50
-7	Trap Primer Tapping	No Add	-G-1	4x9" Oval Nickel Bronze Funnel	1,164.00
-8	Ball Float Backwater Valve (2,3,4" Only)	503.50	-S0	Side Outlet (2,3,4" Only)	292.00
-13	Galvanized Body	261.00		2	

### FD-100-H Floor Drain with Elastomeric Flange





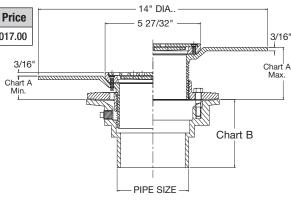


Chart A					
Strainer Dia.	Min.	Max.			
6"	7/8"	3 1/4"			

	Chart B						
Pipe Size	No Hub	Push On	Female Thread	Inside Caulk	PVC/ ABS		
2"	3 5/8"	4 1/4"	4 1/4"	4 1/2"	4"		
3"	3 5/8"	4 1/4"	4 1/4"	4 1/2"	4"		
4"	3 5/8"	4 1/4"	4 1/4"	4 1/2"	4"		
6"	3 1/2"	-	-	-	-		

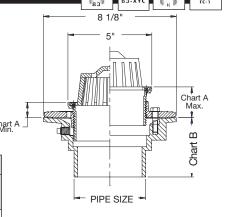
### FD-100-K Floor Drain with Dome Strainer

Model Number	Weight (lbs.)	Str. Size	Outlet Size	Strainer	List Price
FD-102, 3, 4-K	11	5" dome	2,3,4"	nickel bronze	\$906.50



Chart A				
Strainer Dia. Min. Max.				
5"	13/16"	3 1/4"		

Chart B						
Pipe Size	No Hub	Push On	Female Thread	Inside Caulk	PVC/ ABS	
2"	3 5/8"	4 1/4"	4 1/4"	4 1/2"	4"	
3"	3 5/8"	4 1/4"	4 1/4"	4 1/2"	4"	
4"	3 5/8"	4 1/4"	4 1/4"	4 1/2"	4"	
6"	3 1/2"	-	-	-	-	



Options f	or FD-100 Series:				
Suffix	Description	List Price	Suffix	Description	List Price
None	No Hub Outlet	No Add	-15	Strainer Extension (DD-50)	\$189.00
Р	Push-On Outlet	No Add	-60	PVC Body w/Socket Outlet (2,3,4" Only)	No Ado
T	Threaded Outlet	\$108.00	-61	ABS Body w/Socket Outlet (2,3,4" Only)	No Ado
Χ	Inside Caulk	No Add	-F4-50	4" Round Cast Iron Funnel	239.50
None	6" Outlet No Hub Only	161.00	-F4-1	4" Round Nickel Bronze Funnel	571.00
-5	Sediment Bucket	144.50	-F6-1	6" Round Nickel Bronze Funnel	834.50
-6	Vandal Proof	72.75	-G-50	4x9" Oval Cast Iron Funnel	564.50
-7	Trap Primer Tapping	No Add	-G-1	4x9" Oval Nickel Bronze Funnel	1,164.00
-8	Ball Float Backwater Valve (2,3,4" Only)	503.50	-S0	Side Outlet (2,3,4" Only)	292.00
-13	Galvanized Body	261.00			



### FD-100-L Floor Drain with Square Heavy Duty Strainer

Model Number	Weight (lbs.)	Str. Size	Outlet Size	Strainer	List Price
FD-102, 3, 4-L5	10	5"x5"	2, 3, 4"	nickel bronze	\$999.00
FD-102, 3, 4-L5-4	11	5"x5"	2, 3, 4"	ductile iron	673.50
FD-102, 3, 4-L6	14	6"x6"	2, 3, 4"	nickel bronze	1,174.00
FD-102, 3, 4-L6-9	14	6"x6"	2, 3, 4"	NB hinged	1,541.00
FD-102, 3, 4-L8	16	8"x8"	2, 3, 4"	nickel bronze	1,652.00
FD-102, 3, 4-L8-9	16	8"x8"	2, 3, 4"	NB hinged	2,020.00

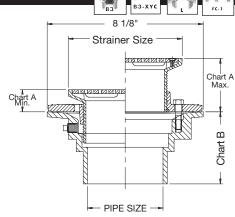




Chart A				
Strainer	Min.	Max.		
5"x5"	7/8"	3 1/4"		
6"x6"	1"	3 1/4"		
8"x8"	1 3/8"	3 5/8"		

Chart B						
Pipe Size	No Hub	Push On	Female Thread	Inside Caulk	PVC/ ABS	
2"	3 5/8"	4 1/4"	4 1/4"	4 1/2"	4"	
3"	3 5/8"	4 1/4"	4 1/4"	4 1/2"	4"	
4"	3 5/8"	4 1/4"	4 1/4"	4 1/2"	4"	
6"	3 1/2"	-	-	-	-	

### FD-100-M Floor Drain with Square Strainer

Model Number	Weight (lbs.)	Str. Size	Outlet Size	Strainer	List Price
FD-102, 3, 4-M5	10	5"x5"	2, 3, 4"	nickel bronze	\$858.00
FD-102, 3, 4-M6	14	6"x6"	2, 3, 4"	nickel bronze	955.00
FD-102, 3, 4-M6-9	14	6"x6"	2, 3, 4"	NB hinged	1,325.00
FD-102, 3, 4-M8	16	8"x8"	2, 3, 4"	nickel bronze	1,390.00
FD-102, 3, 4-M8-9	16	8"x8"	2, 3, 4"	NB hinged	1,756.00

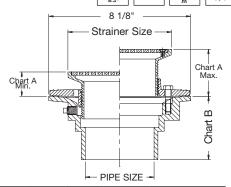




Chart A				
Strainer Min. Max.				
5"x5"	7/8"	3 1/4"		
6"x6"	1"	3 1/4"		
8"x8"	1 3/8"	3 5/8"		

Chart B							
Pipe Size	No Hub	Push On	Female Thread	Inside Caulk	PVC/ ABS		
2"	3 5/8"	4 1/4"	4 1/4"	4 1/2"	4"		
3"	3 5/8"	4 1/4"	4 1/4"	4 1/2"	4"		
4"	3 5/8"	4 1/4"	4 1/4"	4 1/2"	4"		
6"	3 1/2"	-	-	-	-		

Options f	Options for FD-100 Series:						
Suffix	Description	List Price	Suffix	Description	List Price		
None	No Hub Outlet	No Add	-15	Strainer Extension (DD-50)	\$189.00		
Р	Push-On Outlet	No Add	-60	PVC Body w/Socket Outlet (2,3,4" Only)	No Add		
T	Threaded Outlet	\$108.00	-61	ABS Body w/Socket Outlet (2,3,4" Only)	No Add		
Х	Inside Caulk	No Add	-F4-50	4" Round Cast Iron Funnel	239.50		
None	6" Outlet No Hub Only	161.00	-F4-1	4" Round Nickel Bronze Funnel	571.00		
-5	Sediment Bucket	144.50	-F6-1	6" Round Nickel Bronze Funnel	834.50		
-6	Vandal Proof	72.75	-G-50	4x9" Oval Cast Iron Funnel	564.50		
-7	Trap Primer Tapping	No Add	-G-1	4x9" Oval Nickel Bronze Funnel	1,164.00		
-8	Ball Float Backwater Valve (2,3,4" Only)	503.50	-S0	Side Outlet (2,3,4" Only)	292.00		
-13	Galvanized Body	261.00					

### FD-100-RS Floor Drain with Rectangular Strainer

Model Number	Weight (lbs.)	Str. Size	Outlet Size	Strainer	List Price
FD-102, 3, 4-RS48	12	4"x8"	2, 3, 4"	nickel bronze	\$1,409.00
FD-102, 3, 4-RS412	14	4"x12"	2, 3, 4"	nickel bronze	1,701.00
FD-102, 3, 4-RS517	24	5"x17"	2, 3, 4"	nickel bronze	2,034.00



Chart A				
Strainer Min. Max.				
4"x8"	1 1/2"	3 3/4"		
4"x12"	1 1/2"	3 3/4"		
5"x17"	2"	4 3/8"		

Min.

Chart B						
Pipe Size	No Hub	Push On	Female Thread	Inside Caulk	PVC/ ABS	
2"	3 5/8"	4 1/4"	4 1/4"	4 1/2"	4"	
3"	3 5/8"	4 1/4"	4 1/4"	4 1/2"	4"	
4"	3 5/8"	4 1/4"	4 1/4"	4 1/2"	4"	
6"	3 1/2"	-	-	-	-	

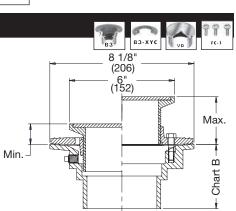
### FD-100-VD Floor Drain with Round Hinged Solid Cover

Model Number	Weight (lbs.)	Str. Size	Outlet Size	Strainer	List Price
FD-102, 3, 4-VD	15	6"	2,3,4"	nickel bronze	\$1,159.00



Chart A				
Strainer Min. Max.				
6"	13/16"	3 1/4"		

	Chart B						
Pipe Size	No Hub	Push On	Female Thread	Inside Caulk	PVC/ ABS		
2"	3 5/8"	4 1/4"	4 1/4"	4 1/2"	4"		
3"	3 5/8"	4 1/4"	4 1/4"	4 1/2"	4"		
4"	3 5/8"	4 1/4"	4 1/4"	4 1/2"	4"		
6"	3 1/2"	-	-	-	-		



Pipe Size -

Strainer Size

\_ Pipe Size \_

авиввивви

и и р и и и и и и и и и

Max.

-CHART

Options f	or FD-100 Series:				
Suffix	Description	List Price	Suffix	Description	List Price
None	No Hub Outlet	No Add	-15	Strainer Extension (DD-50)	\$189.00
Р	Push-On Outlet	No Add	-60	PVC Body w/Socket Outlet (2,3,4" Only)	No Add
T	Threaded Outlet	\$108.00	-61	ABS Body w/Socket Outlet (2,3,4" Only)	No Add
Χ	Inside Caulk	No Add	-F4-50	4" Round Cast Iron Funnel	239.50
None	6" Outlet No Hub Only	161.00	-F4-1	4" Round Nickel Bronze Funnel	571.00
-5	Sediment Bucket	144.50	-F6-1	6" Round Nickel Bronze Funnel	834.50
-6	Vandal Proof	72.75	-G-50	4x9" Oval Cast Iron Funnel	564.50
-7	Trap Primer Tapping	No Add	-G-1	4x9" Oval Nickel Bronze Funnel	1,164.00
-8	Ball Float Backwater Valve (2,3,4" Only)	503.50	-S0	Side Outlet (2,3,4" Only)	292.00
-13	Galvanized Body	261.00			



#### FD-100-VS Floor Drain with Square Hinged Solid Cover

Model Number	Weight (lbs.)	Str. Size	Outlet Size	Strainer	List Price
FD-102, 3, 4-VS	15	6"x6 Cover"	2, 3, 4"	nickel bronze	\$1,652.00



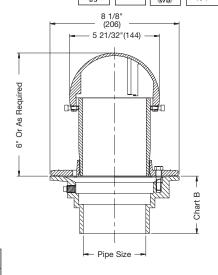
	Chart B						
Pipe Size	No Hub	Push On	Female Thread	Inside Caulk	PVC/ ABS		
2"	3 5/8"	4 1/4"	4 1/4"	4 1/2"	4"		
3"	3 5/8"	4 1/4"	4 1/4"	4 1/2"	4"		
4"	3 5/8"	4 1/4"	4 1/4"	4 1/2"	4"		
6"	3 1/2"	-	-	-	-		

#### FD-100-WD Floor Drain with Domed Standpipe

Model Number	Weight (lbs.)	Str. Size	Outlet Size	List Price
FD-102, 3, 4-WD	11	Domed Standpipe	2, 3, 4"	\$1,544.00



	Chart B						
Pipe Size	No Hub	Push On	Female Thread	Inside Caulk	PVC/ ABS		
2"	3 5/8"	4 1/4"	4 1/4"	4 1/2"	4"		
3"	3 5/8"	4 1/4"	4 1/4"	4 1/2"	4"		
4"	3 5/8"	4 1/4"	4 1/4"	4 1/2"	4"		
6"	3 1/2"	-	-	-	-		



8 1/8" (206) — 6" -(152)

- Pipe Size \_ 7" Dia. (178)

1 5/16"Min. (32)

3" Max.

options f	or FD-100 Series:				
Suffix	Description	List Price	Suffix	Description	List Price
None	No Hub Outlet	No Add	-15	Strainer Extension (DD-50)	\$189.00
Р	Push-On Outlet	No Add	-60	PVC Body w/Socket Outlet (2,3,4" Only)	No Add
T	Threaded Outlet	\$108.00	-61	ABS Body w/Socket Outlet (2,3,4" Only)	No Ado
Χ	Inside Caulk	No Add	-F4-50	4" Round Cast Iron Funnel	239.50
None	6" Outlet No Hub Only	161.00	-F4-1	4" Round Nickel Bronze Funnel	571.00
-5	Sediment Bucket	144.50	-F6-1	6" Round Nickel Bronze Funnel	834.50
-6	Vandal Proof	72.75	-G-50	4x9" Oval Cast Iron Funnel	564.50
-7	Trap Primer Tapping	No Add	-G-1	4x9" Oval Nickel Bronze Funnel	1,164.00
-8	Ball Float Backwater Valve (2,3,4" Only)	503.50	-S0	Side Outlet (2,3,4" Only)	292.00
-13	Galvanized Body	261.00			

### FD-200-A Floor Drain with Round Strainer

Model Number	Weight (lbs.)	Str. Size	Outlet Size	Strainer	List Price
FD-202, 3, 4-A5	8	5"	2, 3, 4"	nickel bronze	\$573.50
FD-202, 3, 4-A6	9.5	6"	2, 3, 4"	nickel bronze	703.00
FD-202, 3, 4-A7	12	7"	2, 3, 4"	nickel bronze	823.50
FD-202, 3, 4-A8	16	8"	2, 3, 4"	nickel bronze	1,246.00
FD-202, 3, 4-A10	20	10"	2, 3, 4"	nickel bronze	1,557.00

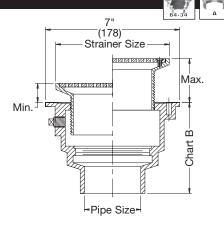




Chart A					
Strainer	Min.	Max.			
5"	7/16"	2 1/4"			
6"	5/8"	2 1/4"			
7"	11/16"	2 1/4"			
8"	3/4"	2 3/4			
10"	1"	2 1/4			

Chart B				
Pipe Size	No Hub	Push On	PVC/ ABS	
2"	4 3/4"	5 1/2"	4"	
3"	4 3/4"	5 1/2"	4"	
4"	4 3/4"	5 1/2"	4"	

### FD-200-B Floor Drain with Round Heavy Duty Strainer

Model Number	Weight (lbs.)	Str. Size	Outlet Size	Strainer	List Price
FD-202, 3, 4-B5-4	13	5"	2, 3, 4"	ductile iron	\$553.50
FD-202, 3, 4-B5	8	5"	2, 3, 4"	nickel bronze	708.50
FD-202, 3, 4-B6	9.5	6"	2, 3, 4"	nickel bronze	977.50
FD-202, 3, 4-B8	16	8"	2, 3, 4"	nickel bronze	1,325.00
FD-202, 3, 4-B10	20	10"	2, 3, 4"	nickel bronze	2,132.00

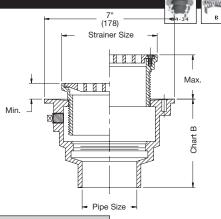




Chart A				
Strainer	Min.	Max.		
5"	1"	2 1/4"		
6"	1"	2 1/4"		
8"	1 7/16"	2 3/4		
10"	1"	2 1/4		

Chart B				
Pipe Size	No Hub	Push On	PVC/ ABS	
2"	4 3/4"	5 1/2"	4"	
3"	4 3/4"	5 1/2"	4"	
4"	4 3/4"	5 1/2"	4"	

Options for	or FD-200 Series:				
Suffix	Description	List Price	Suffix	Description	List Price
None	No Hub Outlet	No Add	-15	Strainer Extension (DD-50)	\$189.00
Р	Push-On Outlet	No Add	-60	PVC Body w/Socket Outlet	No Add
Χ	Inside Caulk	No Add	-61	ABS Body w/Socket Outlet	No Add
-5	Sediment Bucket	\$144.50	-F4-50	4" Round Cast Iron Funnel	239.50
-6	Vandal Proof	72.75	-F4-1	4" Round Nickel Bronze Funnel	571.00
-7	Trap Primer Tapping	No Add	-F6-1	6" Round Nickel Bronze Funnel	834.50
-8 -13	Ball Float Backwater Valve (2,3,4" Only) Galvanized Body	503.50 261.00	-G-50 -G-1	4x9" Oval Cast Iron Funnel 4x9" Oval Nickel Bronze Funnl	564.50 1,164.00



# **Adjustable Floor Drains**

### FD-290-PR

### Pronto!® Cast Iron Adjustable Floor Drain w/Integrated Level

Model Number	Weight Lbs.	Str. Size	Outlet Size	Strainer	List Price
FD-292, 3, 4-PR5	13	5"(127)	2, 3, 4"	nickel bronze	\$699.00
FD-292, 3, 4-PR6	15	6"(152)	2, 3, 4"	nickel bronze	843.00
FD-292, 3, 4-PR7	17	7"(178)	2, 3, 4"	nickel bronze	1,056.00
FD-292, 3, 4-PR8	20	8"(203)	2, 3, 4"	nickel bronze	1,323.00





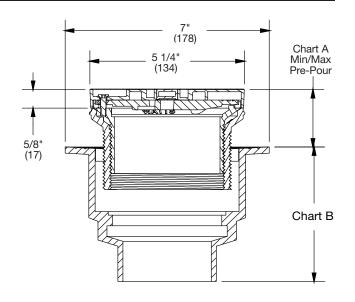


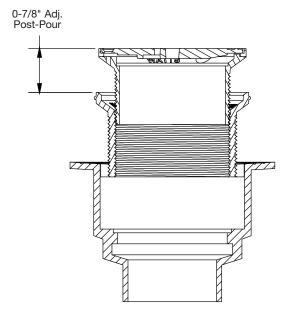
#### **Chart A**

Strainer Size	Min.	Max.	Load Rating	Free Area Sq. In
5"(127)	1 1/2"(38)	3 1/4"(83)	MD	6 1/16"(154)
6"(152)	1 1/2"(38)	3 1/4"(83)	LD	10 3/4"(273)
7"(178)	1 9/16"(40)	3 5/16"(84)	LD	13 1/4"(337)
8"(203)	1 11/16"(43)	3 7/16"(87)	MD	19"(483)

#### **Chart B**

Pipe Size	Std. No Hub	P Push On	60/61 PVC/ ABS
2"(51)	4 1/2"(114)	5 1/2"(140)	4"(102)
3"(76)	4 1/2"(114)	5 1/2"(140)	4"(102)
4"(102)	4 1/2"(114)	5 1/2"(140)	4"(102)





Options f	or FD-290-PR Series				
Suffix	Description	List Price	Suffix	Description	List Price
None	No Hub Outlet	No Add	-15	Strainer Extension (DD-50)	\$189.00
Р	Push-On Outlet	No Add	-F4-50	4" Round Cast Iron Funnel	239.50
T	Threaded Outlet	\$108.00	-F4-1	4" Round Nickel Bronze Funnel	571.00
Χ	Inside Caulk	No Add	-F6-1	6" Round Nickel Bronze Funnel	834.50
None	6" Outlet No Hub Only	161.00	-G-50	4x9" Oval Cast Iron Funnel	564.50
-7	Trap Primer Tapping	No Add	-G-1	4x9" Oval Nickel Bronze Funnel	1,164.00
-8	Ball Float Backwater Valve (2, 3, 4" Only)	503.50			
-13	Galvanized Body	261.00			



# **Adjustable Floor Drains**

### FD-290-PR-60 Pronto!® PVC Adjustable Floor Drain w/Integrated Level

Model Number	Weight Lbs.	Str. Size	Outlet Size	Strainer	List Price
FD-292, 3, 4-PR5-60	4	5"(127)	2, 3, 4"	nickel bronze	\$396.00
FD-292, 3, 4-PR6-60	5	6"(152)	2, 3, 4"	nickel bronze	574.50
FD-292, 3, 4-PR7-60	6	7"(178)	2, 3, 4"	nickel bronze	680.00
FD-292, 3, 4-PR8-60	7	8"(203)	2, 3, 4"	nickel bronze	737.00



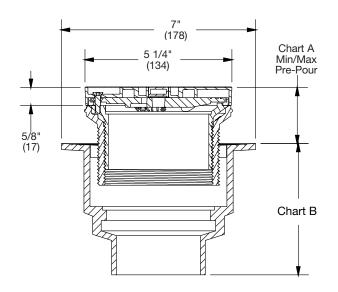
### PATENTED

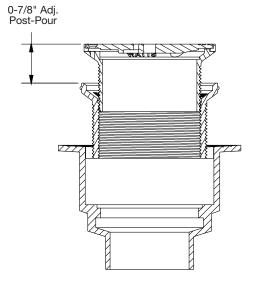


Strainer Size	Min.	Max.	Load Rating	Free Area Sq. In		
5"(127)	1 1/2"(38)	3 1/4"(83)	MD	6 1/16"(154)		
6"(152)	1 1/2"(38)	3 1/4"(83)	LD	10 3/4"(273)		
7"(178)	1 9/16"(40)	3 5/16"(84)	LD	13 1/4"(337)		
8"(203)	1 11/16"(43)	3 7/16"(87)	MD	19"(483)		



Pipe Size	60 PVC
2"(51)	4 1/2"(114)
3"(76)	4 1/2"(114)
4"(102)	4 1/2"(114)





Options for	FD-290-PR-60 Series				
Suffix	Description	List Price	Suffix	Description	List Price
-7	Trap Primer Tapping	No Add	-G-1	4x9" Oval Nickel Bronze Funnel	\$1,164.00
-8	Ball Float Backwater Valve	\$503.50			
-61	ABS Body w/Socket Outlet	135.00			
-F4-50	4" Round Cast Iron Funnel	239.50			
F4-1	4" Round Nickel Bronze Funnel	571.00			
-F6-1	6" Round Nickel Bronze Funnel	834.50			
-G-50	4x9" Oval Cast Iron Funnel	564.50			
-15	Strainer Extension (DD-50)	189.00			



### FD-200-AS Floor Drain with Angle Strainer

Model Number	Weight (lbs.)	Str. Size	Outlet Size	Strainer	List Price
FD-202, 3, 4-AS	8	5"x4"	2, 3, 4"	nickel bronze	\$2,522.00



Chart A				
Min.	Max			
13/16"	3 1/4"			

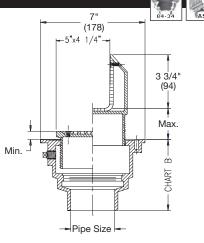


Chart B						
Pipe Size	Push On	PVC/ ABS				
2"	4 3/4"	5 1/2"	4"			
3"	4 3/4"	5 1/2"	4"			
4"	4 3/4"	5 1/2"	4"			

### FD-200-DD Floor Drain with Hub Funnel

Model Number	Weight (lbs.)	Str. Size	Outlet Size	Strainer	List Price
FD-202, 3, 4-DD-50	7	N/A	2, 3, 4"	cast iron	\$521.50
FD-202, 3, 4-DD-1	7	N/A	2, 3, 4"	nickel bronze	910.00



Chart A				
Min.	Max			
13/16"	3 1/4"			

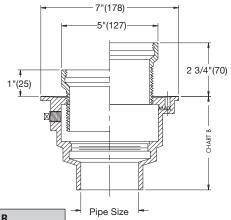


Chart B						
Pipe No Size Hub		Push On	PVC/ ABS			
2"	4 3/4"	5 1/2"	4"			
3"	4 3/4"	5 1/2"	4"			
4"	4 3/4"	5 1/2"	4"			

Options fo	Options for FD-200 Series:						
Suffix	Description	List Price	Suffix	Description	List Price		
None	No Hub Outlet	No Add	-15	Strainer Extension (DD-50)	\$189.00		
Р	Push-On Outlet	No Add	-60	PVC Body w/Socket Outlet	No Add		
Χ	Inside Caulk	No Add	-61	ABS Body w/Socket Outlet	No Add		
-5	Sediment Bucket	\$144.50	-F4-50	4" Round Cast Iron Funnel	239.50		
-6	Vandal Proof	72.75	-F4-1	4" Round Nickel Bronze Funnel	571.00		
-7	Trap Primer Tapping	No Add	-F6-1	6" Round Nickel Bronze Funnel	834.50		
-8 -13	Ball Float Backwater Valve (2,3,4" Only) Galvanized Body	503.50 261.00	-G-50 -G-1	4x9" Oval Cast Iron Funnel 4x9" Oval Nickel Bronze Funnl	564.50 1,164.00		

### FD-200-EF Floor Drain with Round Funnel

Model Number	Weight (lbs.)	Str. Size	Outlet Size	Funnel	List Price
FD-202, 3, 4-EF-1	9	5"	2, 3, 4"	nickel bronze	\$1,129.00
FD-202, 3, 4-EF-50	10	5"	2, 3, 4"	nickel bronze	796.00



					(102)
		•		Andan p	Max.
	Min	ı. J	- pandand		+
					CHART B
					J
			Pipe	 Size <del>←</del>	

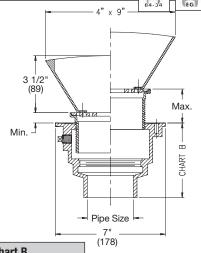
Chart A				
Strainer Dia.	Min.	Max.		
5"	7/16"	1 5/8"		

Chart B					
Pipe Size	No Hub	Push On	PVC/ ABS		
2"	4 3/4"	5 1/2"	4"		
3"	4 3/4"	5 1/2"	4"		
4"	4 3/4"	5 1/2"	4"		

### FD-200-EG Floor Drain with Oval Funnel

Model Number	Weight (lbs.)	Str. Size	Outlet Size	Funnel	List Price
FD-202, 3, 4-EG-1	10	5"	2, 3, 4"	nickel bronze	\$1,722.00
FD-202, 3, 4-EG-50	10	5"	2, 3, 4"	cast iron	1,124.00





7" (178) 4" (102)

			Siz
art A			2"
Min.	Max.		3"
7/16"	1 5/8"		4"
	Min.	Min. Max.	Min. Max.

Chart B					
Pipe Size	PVC/ ABS				
2"	4 3/4"	5 1/2"	4"		
3"	4 3/4"	5 1/2"	4"		
4"	4 3/4"	5 1/2"	4"		

Options for	or FD-200 Series:				
Suffix	Description	List Price	Suffix	Description	List Price
None	No Hub Outlet	No Add	-15	Strainer Extension (DD-50)	\$189.00
Р	Push-On Outlet	No Add	-60	PVC Body w/Socket Outlet	No Add
Х	Inside Caulk	No Add	-61	ABS Body w/Socket Outlet	No Add
-5	Sediment Bucket	\$144.50	-F6-1	6" Round Nickel Bronze Funnel	834.50
-6	Vandal Proof	72.75			
-7	Trap Primer Tapping	No Add			
-8 -13	Ball Float Backwater Valve (2,3,4" Only) Galvanized Body	503.50 261.00			



### FD-200-ER Floor Drain with Extended Rim Strainer

Model Number	Weight (lbs.)	Str. Size	Outlet Size	Strainer	List Price
FD-202, 3, 4-ER5	11	5"	2, 3, 4"	nickel bronze	\$1,301.00
FD-202, 3, 4-ER7	12	7"	2, 3, 4"	nickel bronze	1,405.00
FD-202, 3, 4, ER9	13	9"	2, 3, 4"	nickel bronze	1,791.00



	B4-34	ER
	5"(127) or 7"(178)	
J.		Max.
Min.		
		1
		œ.
		CHART B
		5
	- Pipe Size -	
	7"(178) —	

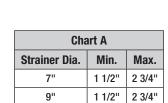
Chart A				
Strainer Dia. Min. Max.				
5"	1 3/4"	3"		
7"	1 3/4"	3"		
9"	1 3/4"	3"		

Chart B					
Pipe No Push PV Size Hub On Al					
2"	4 3/4"	5 1/2"	4"		
3"	4 3/4"	5 1/2"	4"		
4"	4 3/4"	5 1/2"	4"		

### FD-200-FC Floor Drain with Surface Membrane Clamp

Model Number	Weight (lbs.)	Str. Size	Outlet Size	Strainer	List Price
FD-202, 3, 4-FC7	15	7"	2, 3, 4"	nickel bronze	\$1,888.00
FD-202, 3, 4-FC9	16	9"	2, 3, 4"	nickel bronze	2,619.00





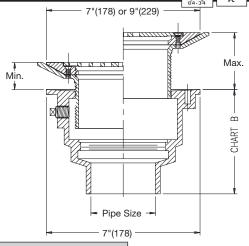


Chart B						
Pipe No Push PVC/ Size Hub On ABS						
2"	4 3/4"	5 1/2"	4"			
3"	4 3/4"	5 1/2"	4"			
4"	4 3/4"	5 1/2"	4"			

Options fo	Options for FD-200 Series:						
Suffix	Description	List Price	Suffix	Description	List Price		
None	No Hub Outlet	No Add	-15	Strainer Extension (DD-50)	\$189.00		
Р	Push-On Outlet	No Add	-60	PVC Body w/Socket Outlet	No Add		
Х	Inside Caulk	No Add	-61	ABS Body w/Socket Outlet	No Add		
-5	Sediment Bucket	\$144.50	-F4-50	4" Round Cast Iron Funnel	239.50		
-6	Vandal Proof	72.75	-F4-1	4" Round Nickel Bronze Funnel	571.00		
-7	Trap Primer Tapping	No Add	-F6-1	6" Round Nickel Bronze Funnel	834.50		
-8 -13	Ball Float Backwater Valve (2,3,4" Only) Galvanized Body	503.50 261.00	-G-50 -G-1	4x9" Oval Cast Iron Funnel 4x9" Oval Nickel Bronze Funnl	564.50 1,164.00		

### FD-200-H Floor Drain with Elastomeric Flange



Model Number	Weight (lbs.)	Str. Size	Outlet Size	Strainer	List Price
FD-202, 3, 4-H	15	6"	2, 3, 4"	nickel bronze	\$1,972.00



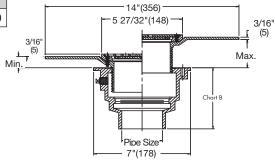


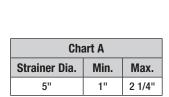
Chart A				
Strainer Dia.	Min.	Max.		
6"	1"	2 1/4"		

Chart B					
Pipe Size	No Hub	Push On	PVC/ ABS		
2"	4 3/4"	5 1/2"	4"		
3"	4 3/4"	5 1/2"	4"		
4"	4 3/4"	5 1/2"	4"		

### FD-200-K Floor Drain with Dome Strainer

Model Number	Weight (lbs.)	Str. Size	Outlet Size	Strainer	List Price
FD-202, 3, 4-K	11	5" dome	2, 3, 4"	nickel bronze	\$823.50





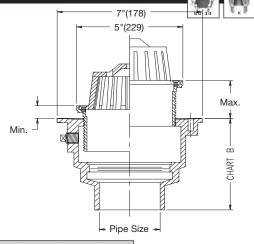


Chart B					
Pipe Size	No Hub	Push On	PVC/ ABS		
2" 4 3/4"		5 1/2"	4"		
3"	4 3/4"	5 1/2"	4"		
4"	4 3/4"	5 1/2"	4"		

Options for FD-200 Series:					
Suffix	Description	List Price	Suffix	Description	List Price
None	No Hub Outlet	No Add	-15	Strainer Extension (DD-50)	\$189.00
Р	Push-On Outlet	No Add	-60	PVC Body w/Socket Outlet	No Add
Χ	Inside Caulk	No Add	-61	ABS Body w/Socket Outlet	No Add
-5	Sediment Bucket	\$144.50	-F4-50	4" Round Cast Iron Funnel	239.50
-6	Vandal Proof	72.75	-F4-1	4" Round Nickel Bronze Funnel	571.00
-7	Trap Primer Tapping	No Add	-F6-1	6" Round Nickel Bronze Funnel	834.50
-8	Ball Float Backwater Valve (2,3,4" Only)	503.50	-G-50	4x9" Oval Cast Iron Funnel	564.50
-13	Galvanized Body	261.00	-G-1	4x9" Oval Nickel Bronze Funnl	1,164.00



### FD-200-L Floor Drain with Square Heavy Duty Strainer

Model Number	Weight (lbs.)	Str. Size	Outlet Size	Strainer	List Price
FD-202, 3, 4-L5	10	5" Sq.	2, 3, 4"	nickel bronze	\$915.50
FD-202, 3, 4-L5-4	11	5" Sq.	2, 3, 4"	ductile iron	591.50
FD-202, 3, 4-L6	14	6" Sq.	2, 3, 4"	nickel bronze	1,091.00
FD-202, 3, 4-L6-9	14	6" Sq.	2, 3, 4"	NB hinged	1,459.00
FD-202, 3, 4-L8	16	8" Sq.	2, 3, 4"	nickel bronze	1,568.00
FD-202, 3, 4-L8-9	16	8" Sq.	2, 3, 4"	NB hinged	1,936.00

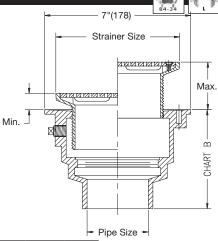




Chart A					
Strainer Dia. Min. Max					
5"x5"	1 1/2"	2 5/16"			
6"x6"	1 1/2"	2 5/16"			
8"x8"	1 1/2"	2 3/4"			

Chart B					
Pipe No Push PVC/ Size Hub On ABS					
2" 4 3/4"		5 1/2"	4"		
3"	4 3/4"	5 1/2"	4"		
4"	4 3/4"	5 1/2"	4"		

### FD-200-M Floor Drain with Square Strainer

Model Number	Weight (lbs.)	Str. Size	Outlet Size	Strainer	List Price
FD-202, 3, 4-M5	10	5" Sq.	2, 3, 4"	nickel bronze	\$858.00
FD-202, 3, 4-M6	14	6" Sq.	2, 3, 4"	nickel bronze	955.00
FD-202, 3, 4-M6-9	14	6" Sq.	2, 3, 4"	NB hinged	1,078.00
FD-202, 3, 4-M8	16	8" Sq.	2, 3, 4"	nickel bronze	1,390.00
FD-202, 3, 4-M8-9	16	8" Sq.	2, 3, 4"	NB hinged	1,756.00

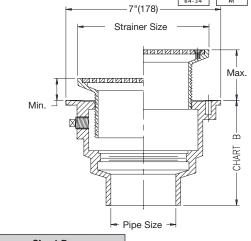




Chart A					
Strainer Dia. Min. Max.					
5"x5"	1 1/2"	2 5/16"			
6"x6"	1 1/2"	2 5/16"			
8"x8"	1 1/2"	2 3/4"			

Chart B					
Pipe Size	No Hub	Push On	PVC/ ABS		
2"	4 3/4"	5 1/2"	4"		
3"	4 3/4"	5 1/2"	4"		
4"	4 3/4"	5 1/2"	4"		

Options fo	Options for FD-200 Series:						
Suffix	Description	List Price	Suffix	Description	List Price		
None	No Hub Outlet	No Add	-15	Strainer Extension (DD-50)	\$189.00		
P	Push-On Outlet	No Add	-60	PVC Body w/Socket Outlet	No Add		
Χ	Inside Caulk	No Add	-61	ABS Body w/Socket Outlet	No Add		
-5	Sediment Bucket	\$144.50	-F4-50	4" Round Cast Iron Funnel	239.50		
-6	Vandal Proof	72.75	-F4-1	4" Round Nickel Bronze Funnel	634.00		
-7	Trap Primer Tapping	No Add	-F6-1	6" Round Nickel Bronze Funnel	834.50		
-8	Ball Float Backwater Valve (2,3,4" Only)	503.50	-G-50	4x9" Oval Cast Iron Funnel	564.50		
-13	Galvanized Body	261.00	-G-1	4x9" Oval Nickel Bronze Funnl	1,164.00		

#### **On-Grade Finished Area Floor Drains**

#### FD-200-RS Floor Drain with Rectangular Strainer



Model Number	Weight (lbs.)	Str. Size	Outlet Size	Strainer	List Price
FD-202, 3, 4-RS48	12	4"x8"	2, 3, 4"	nickel bronze	\$1,325.00
FD-202, 3, 4-RS412	14	4"x12"	2, 3, 4"	nickel bronze	1,618.00
FD-202, 3, 4-RS517	24	5"x17"	2, 3, 4"	nickel bronze	1,950.00

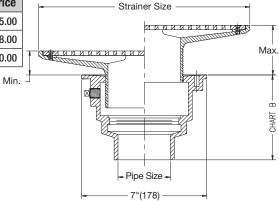




Chart A					
Strainer Min. Max.					
4"x8"	1 1/2"	2 3/4"			
4"x12"	1 1/2"	3"			
5"x17"	1 1/2"	3 1/2"			

Chart B					
Pipe No Pu Size Hub O			PVC/ ABS		
2"	4 3/4"	5 1/2"	4"		
3"	4 3/4"	5 1/2"	4"		
4"	4 3/4"	5 1/2"	4"		

#### FD-200-VD Floor Drain with Round Hinged Solid Cover





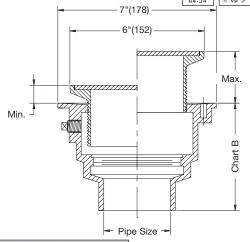


Chart B				
Pipe Size	No Hub	PVC/ ABS		
2"	4 3/4"	5 1/2"	4"	
3"	4 3/4"	5 1/2"	4"	
4"	4 3/4"	5 1/2"	4"	

Options fo	or FD-200 Series:				
Suffix	Description	List Price	Suffix	Description	List Price
None	No Hub Outlet	No Add	-15	Strainer Extension (DD-50)	\$189.00
Р	Push-On Outlet	No Add	-60	PVC Body w/Socket Outlet	No Add
Х	Inside Caulk	No Add	-61	ABS Body w/Socket Outlet	No Add
-5	Sediment Bucket	\$144.50	-F4-50	4" Round Cast Iron Funnel	239.50
-6	Vandal Proof	72.75	-F4-1	4" Round Nickel Bronze Funnel	634.00
-7	Trap Primer Tapping	No Add	-F6-1	6" Round Nickel Bronze Funnel	834.50
-8 -13	Ball Float Backwater Valve (2,3,4" Only) Galvanized Body	503.50 261.00	-G-50 -G-1	4x9" Oval Cast Iron Funnel 4x9" Oval Nickel Bronze Funnl	564.50 1,164.00



## **On-Grade Finished Area Floor Drains**

#### FD-200-VS Floor Drain with Square Hinged Solid Cover

Model Number	Weight (lbs.)	Str. Size	Outlet Size	Strainer	List Price
FD-202, 3, 4-VS	15	6"x6""	2. 3. 4"	nickel bronze	\$1.568.00



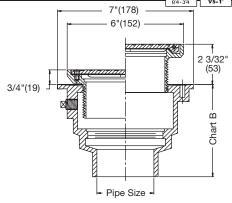


Chart B				
Pipe No Push PVC				
2"	4 3/4"	5 1/2"	4"	
3"	4 3/4"	5 1/2"	4"	
4"	4 3/4"	5 1/2"	4"	

## FD-200-WD Floor Drain with Domed Standpipe

Model Number	Weight (lbs.)	Strainer Type	Outlet Size	List Price
FD-202, 3, 4-WD	11	domed standpipe	2, 3, 4"	\$1,379.00



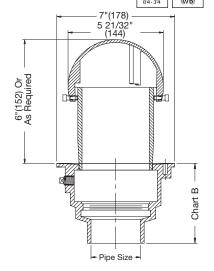


Chart B				
Pipe No Push PVC/ Size Hub On ABS				
2"	4 3/4"	5 1/2"	4"	
3"	4 3/4"	5 1/2"	4"	
4"	4 3/4"	5 1/2"	4"	

Options fo	or FD-200 Series:				
Suffix	Description	List Price	Suffix	Description	List Price
None	No Hub Outlet	No Add	-15	Strainer Extension (DD-50)	\$189.00
Р	Push-On Outlet	No Add	-60	PVC Body w/Socket Outlet	No Add
Х	Inside Caulk	No Add	-61	ABS Body w/Socket Outlet	No Add
-5	Sediment Bucket	\$144.50	-F4-50	4" Round Cast Iron Funnel	239.50
-6	Vandal Proof	72.75	-F4-1	4" Round Nickel Bronze Funnel	634.00
-7	Trap Primer Tapping	No Add	-F6-1	6" Round Nickel Bronze Funnel	834.50
-8 -13	Ball Float Backwater Valve (2,3,4" Only) Galvanized Body	503.50 261.00	-G-50 -G-1	4x9" Oval Cast Iron Funnel 4x9" Oval Nickel Bronze Funnl	564.50 1,164.00

# **On-Grade Finished Area Floor Drains**

#### FD-230-A

#### **Combined Floor Drain/Cleanout with Integral Trap**

Model Number	Weight (lbs.)	Str. Size	Outlet Size	Strainer	List Price
FD-232, 3, 4-A5	57	5"	2, 3, 4"	nickel bronze	\$2,367.00
FD-232, 3, 4-A6	58	6"	2, 3, 4"	nickel bronze	2,514.00
FD-232, 3, 4-A7	60	7"	2, 3, 4"	nickel bronze	2,646.00
FD-232, 3, 4-M5	60	5"	2, 3, 4"	nickel bronze	2,467.00
FD-232, 3, 4-M6	60	6"	2, 3, 4"	nickel bronze	2,408.00

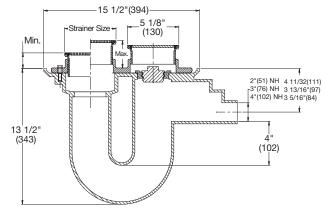




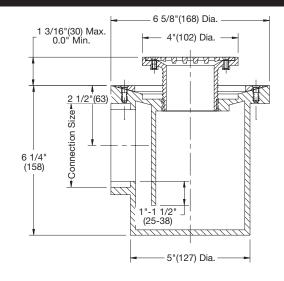
Chart A						
Str. Size	Min.	Max.				
5" Dia.	1 7/16"	2 1/4"				
6" Dia.	1 9/16"	2 3/8"				
7" Dia.	11/16"	3 1/4"				
5" Sq.	7/8"	3 1/4"				
6" Sq.	1"	3 1/4"				

#### **Options for FD-230 Series: List Price** Suffix Description **List Price** Suffix Description \$200.50 \$834.50 -7 **Trap Primer Tapping** -F6-1 6" Round Nickel Bronze Funnel -15 -F4-50 Strainer Extension (DD-50) 189.00 -G-50 4x9" Oval Cast Iron Funnel 564.50 4x9" Oval Nickel Bronze Funnl 4" Round Cast Iron`Funnel 239.50 -G-1 1,164.00 -F4-1 4" Round Nickel Bronze Funnel 571.00

#### FD-240 Prison Cell Floor Drain

Model Number	Weight (lbs.)	Str. Size	Outlet Size	Strainer	List Price
FD-242	15	4"	2"	nickel bronze	\$1,341.00
FD-243	14	4"	3"	nickel bronze	1,497.00





Options for FD-240 Series					
Suffix	Description	List Price			
-7	Trap Primer Tapping	\$201.00			
-CP	Chrome Plated Top	346.00			



#### FD-300 Area Drain with 7" Adjustable Top

Model Number	Weight (lbs.)	Grate Size	Outlet Size	Grate	List Price
FD-302, 3, 4	13	7"	2,3,4"	ductile iron	\$629.50
FD-302, 3, 4-1	18	7"	2,3,4"	nickel bronze	1,402.00



Options for FD-300 Series					
Suffix	Description	List Price			
-C	Membrane Clamp	\$194.00			

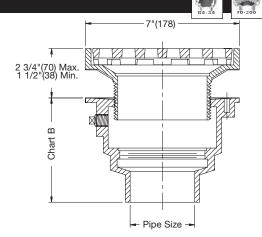
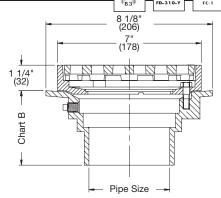


Chart B							
Pipe Size	No Hub	Push On	PVC/ ABS				
2"	4 3/4"	5 1/2"	4"				
3"	4 3/4"	5 1/2"	4"				
4"	4 3/4"	5 1/2"	4"				

#### FD-310 Area Drain with 7" Fixed Top

Model Number	Weight (lbs.)	Grate Size	Outlet Size	Grate	List Price
FD-312, 3, 4	13	7"	2,3,4"	ductile iron	\$583.50
FD-312, 3, 4-1	18	7"	2,3,4"	nickel bronze	1,398.00





	Cha				
Pipe Size	No Hub	Push On	Female Thread	Inside Caulk	PVC/ ABS
2"	3 5/8""	3 5/8""	4 1/4"	4 1/4"	2 3/4"
3"	3 5/8""	4"	4 1/4"	4 1/4"	3 5/8"
4"	3 5/8""	4"	4 1/4"	4 1/4"	3 7/8"
6"	3 1/2"	-	-	-	-

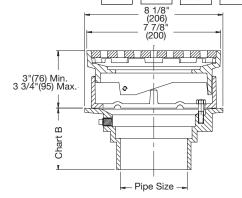
Options f	or FD-300, 310, 320, 330 Series:				
Suffix	Description	List Price	Suffix	Description	List Price
None P	No Hub Push-On	No Add No Add	-34 -60	Closure Plug PVC Body w/Socket Outlet (2,3,4" only)	\$162.00 No Add
T	Threaded Outlet	\$108.00	-61	ABS Body w/Socket Outlet (2,3,4" only)	No Add
X None	Inside Caulk Outlet 6" Outlet - No Hub Only	No Add 161.00	-F4-50 -F4-1	4" Round Cast Iron Funnel 4" Round Nickel Bronze Funnel	239.50 571.00
-5	Sediment Bucket	185.00	-F6-1	6" Round Nickel Bronze Funnel	834.50
-6	Vandal Proof	196.50	-G-50	4x9" Oval Cast Iron Funnel	564.50
-7	Trap Primer Tapping	No Add	-G-1	4x9" Oval Nickel Bronze Funnel	1,164.00
-8 -13	Ball Float Backwater Valve (2,3,4" Only) All Galvanized (unless other top specified)	503.50 567.50	-S0	Side Outlet (2, 3, 4" only)	292.00
-21	Secondary Strainer	90.50			

#### FD-320

#### Area Drain with 8" Adjustable Top

Model Number	Weight (lbs.)	Grate Size	Outlet Size	Grate	List Price
FD-322, 3, 4	19	8"	2, 3, 4"	ductile iron	\$949.50
FD-322, 3, 4-1	20	8"	2, 3, 4"	nickel bronze	1,670.00





	Ch				
Pipe Size	No Hub	Push On	Female Thread	Inside Caulk	PVC/ ABS
2"	3 5/8"	3 5/8"	4 1/4"	4 1/4"	2 3/4"
3"	3 5/8"	4"	4 1/4"	4 1/4"	3 5/8"
4"	3 5/8"	4"	4 1/4"	4 1/4	3 7/8"
6"	3 1/2"	-	-	-	-

#### **FD-320-SET**

#### Area Drain with 8" Adjustable Top, Grate Supported by Bucket

Model Number	Weight (lbs.)	Grate Size	Outlet Size	Grate	List Price
FD-322, 3, 4-Set	19	8"	2, 3, 4"	ductile iron	\$1,106.00
FD-322, 3, 4-Set-1	19	8"	2, 3, 4"	nickel bronze	2,576.00



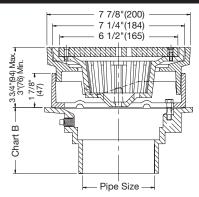


Chart B								
Pipe Size	No Hub	Push On	Female Thread	Inside Caulk	PVC/ ABS			
2"	3 5/8"	3 5/8"	4 1/4"	4 1/4"	2 3/4"			
3"	3 5/8"	4"	4 1/4"	4 1/4"	3 5/8"			
4"	3 5/8"	4"	4 1/4"	4 1/4	3 7/8"			
6"	3 1/2"	-	-	-	-			

Options for FD-300, 310, 320, 330 Series:					
Suffix	Description	List Price			
None	No Hub	No Add			

Suffix	Description	List Price	Suffix	Description	List Price
None	No Hub	No Add	-34	Closure Plug	\$162.00
P T	Push-On Threaded Outlet	No Add \$108.00	-60 -61	PVC Body w/Socket Outlet (2,3,4" only) ABS Body w/Socket Outlet (2,3,4" only)	No Add No Add
X None	Inside Caulk Outlet 6" Outlet - No Hub Only	No Add 161.00	-F4-50 -F4-1	4" Round Cast Iron Funnel 4" Round Nickel Bronze Funnel	239.50 571.00
-5	Sediment Bucket	185.00	-F6-1	6" Round Nickel Bronze Funnel	834.50
-6	Vandal Proof	196.50	-G-50	4x9" Oval Cast Iron Funnel	564.50
-7	Trap Primer Tapping	No Add	-G-1	4x9" Oval Nickel Bronze Funnel	1,164.00
-8 -13	Ball Float Backwater Valve (2,3,4" Only) All Galvanized (unless other top specified)	503.50 567.50	-\$0	Side Outlet (2, 3, 4" only)	292.00
-21	Secondary Strainer	90.50			



3"

3 5/8"

3 5/8"

3 1/2"

4"

#### FD-320-Y Area Drain with 8" Fixed Top

Model Number	Weight (lbs.)	Grate Size	Outlet Size	Grate	List Price
FD-322, 3, 4-Y	19	8"	2, 3, 4"	ductile iron	\$678.00
FD-322, 3, 4-Y-1	20	8"	2, 3, 4"	nickel bronze	1,465.00



	-	- Chart B		Pipe :	Size —	
		(	Chart B			
Pipe Size	No Hub	Push On	Female Thread	Inside Caulk	PVC/ ABS	
2"	3 5/8"	3 5/8"	4 1/4"	4 1/4"	2 3/4"	

4 1/4"

4 1/4"

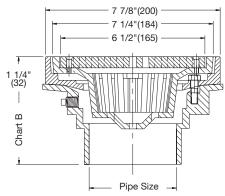
8"(203)

Options for FD-320-Y Series						
Suffix	Description	List Price				
-5SS	Type 304 Stainless Steel Sediment Bucket	\$459.00				
-28	All Type 304 Stainless Steel	1,305.00				

## FD-320-Y-SET Area Drain with 8" Fixed Top, Grate Supported by Bucket

Model Number	Weight (lbs.)	Grate Size	Outlet Size	Grate	List Price
FD-322, 3, 4-Y-SET	19	8"	2, 3, 4"	ductile iron	\$798.50
FD-322, 3, 4-Y-SET-1	19	8"	2, 3, 4"	nickel bronze	1,948.00





4 1/4"

4 1/4

3 5/8"

3 7/8"

	Ch				
Pipe Size	No Hub	Push On	Female Thread	Inside Caulk	PVC/ ABS
2"	3 5/8"	3 5/8"	4 1/4"	4 1/4"	2 3/4"
3"	3 5/8"	4"	4 1/4"	4 1/4"	3 5/8"
4"	3 5/8"	4"	4 1/4"	4 1/4	3 7/8"
6"	3 1/2"	-	-	-	-

Options fo	or FD-300, 310, 320, 330 Series:				
Suffix	Description	List Price	Suffix	Description	List Price
None	No Hub	No Add	-34	Closure Plug	\$162.00
P T	Push-On Threaded Outlet	No Add \$108.00	-60 -61	PVC Body w/Socket Outlet (2,3,4" only) ABS Body w/Socket Outlet (2,3,4" only)	No Add No Add
X None	Inside Caulk Outlet 6" Outlet - No Hub Only	No Add 161.00	-F4-50 -F4-1	4" Round Cast Iron Funnel 4" Round Nickel Bronze Funnel	239.50 571.00
-5	Sediment Bucket	185.00	-F6-1	6" Round Nickel Bronze Funnel	834.50
-6	Vandal Proof	196.50	-G-50	4x9" Oval Cast Iron Funnel	564.50
-7	Trap Primer Tapping	No Add	-G-1	4x9" Oval Nickel Bronze Funnel	1,164.00
-8 -13 -21	Ball Float Backwater Valve (2,3,4" Only) All Galvanized (unless other top specified) Secondary Strainer	503.50 567.50 90.50	-\$0	Side Outlet (2, 3, 4" only)	292.00

#### FD-330 Area Drain with 8" x 8" Adjustable Top

Model Number	Weight (lbs.)	Grate Size	Outlet Size	Grate	List Price
FD-332, 3, 4	22	8" Sq.	2, 3, 4"	ductile iron	\$1,385.00
FD-332, 3, 4-1	23	8" Sq.	2, 3, 4"	nickel bronze	2,329.00



Options for FD-330 Series				
Suffix	Description	List Price		
-9	Hinged Grate	\$346.00		

# 8"(203) Sq. 4"(102) Max. 3 1/4"(81) Min.

Chart B							
Pipe Size	No Pusi Hub On		Female Thread	Inside Caulk	PVC/ ABS		
2"	3 5/8"	3 5/8"	4 1/4"	4 1/4"	2 3/4"		
3"	3 5/8"	4"	4 1/4"	4 1/4"	3 5/8"		
4"	3 5/8"	4"	4 1/4"	4 1/4	3 7/8"		
6"	3 1/2"	-	-	-	-		

#### FD-330-Y Area Drain with 8" x 8" Fixed Top

Model Number	Weight (lbs.)	Grate Size	Outlet Size	Grate	List Price
FD-332, 3, 4-Y	22	8" Sq.	2, 3, 4"	ductile iron	\$1,107.00
FD-332, 3, 4-Y-1	23	8" Sq.	2, 3, 4"	nickel bronze	1,925.00



Options for FD-330-Y Series					
Suffix	Description	List Price			
-9	Hinged Grate	\$346.00			

	8"(203) Sq.						
1 1/4"(32)							
– Chart B							
_1	Pipe Size						

	Chart B								
Pipe Size	No Hub	Push On	Female Thread	Inside Caulk	PVC/ ABS				
2"	3 5/8"	3 5/8"	4 1/4"	4 1/4"	2 3/4"				
3"	3 5/8"	4"	4 1/4"	4 1/4"	3 5/8"				
4"	3 5/8"	4"	4 1/4"	4 1/4	3 7/8"				
6"	3 1/2"	-	-	-	-				

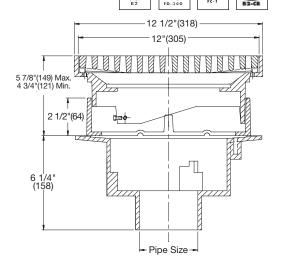
Options 1	for FD-300, 310, 320, 330 Series:				
Suffix	Description	List Price	Suffix	Description	List Price
None	No Hub	No Add	-34	Closure Plug	\$162.00
P T	Push-On Threaded Outlet	No Add \$108.00	-60 -61	PVC Body w/Socket Outlet (2,3,4" only) ABS Body w/Socket Outlet (2,3,4" only)	No Add No Add
X None	Inside Caulk Outlet 6" Outlet - No Hub Only	No Add 161.00	-F4-50 -F4-1	4" Round Cast Iron Funnel 4" Round Nickel Bronze Funnel	239.50 571.00
-5	Sediment Bucket	185.00	-F6-1	6" Round Nickel Bronze Funnel	834.50
-6	Vandal Proof	196.50	-G-50	4x9" Oval Cast Iron Funnel	564.50
-7	Trap Primer Tapping	No Add	-G-1	4x9" Oval Nickel Bronze Funnel	1,164.00
-8 -13	Ball Float Backwater Valve (2,3,4" Only) All Galvanized (unless other top specified)	503.50 567.50	-\$0	Side Outlet (2, 3, 4" only)	292.00
-21	Secondary Strainer	90.50			



#### FD-340 Area Drain with 12" Round Adjustable Top

Model Number	Weight (lbs.)	Grate Size	Outlet Size	Grate	List Price
FD-342,3,4,5,6,8	62	12"	2,3,4,5,6,8"	ductile iron	\$1,964.00
FD-342,3,4,5,6,8-1	62	12"	2,3,4,5,6,8"	nickel bronze	3,644.00

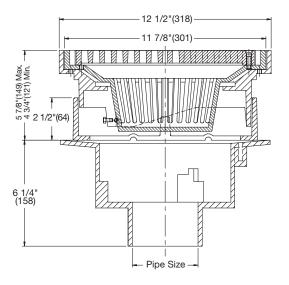




#### FD-340-SET Area Drain with 12" Round Adjustable Top, Grate Supported By Bucket

Model Number	Weight (lbs.)	Grate Size	Outlet Size	Grate	List Price
FD-342,3,4,5,6,8-SET	62	12"	2,3,4,5,6,8"	ductile iron	\$2,375.00
FD-342,3,4,5,6,8-1-SET	62	12"	2,3,4,5,6,8"	nickel bronze	3,375.00





Options	for FD-340, FD-340-SET Series:				
Suffix	Description	List Price	Suffix	Description	List Price
None	No Hub	No Add	-34	Closure Plug	\$162.00
P T	Push-On Outlet (2,3,4,6" only) Threaded Outlet (2,3,4,6" only)	No Add \$108.00	-60 -61	PVC Body w/Socket Outlet (2,3,4" only) ABS Body w/Socket Outlet (2,3,4" only)	No Add No Add
X -5	Inside Caulk Outlet (2,3,4,6" only) Sediment Bucket	No Add 342.50	-F4-50 -F4-1	4" Round Cast Iron Funnel 4" Round Nickel Bronze Funnel	239.50 571.00
-6	Vandal Proof	196.50	-F6-1	6" Round Nickel Bronze Funnel	834.50
-7	Trap Primer Tapping	201.00	-G-50	4x9" Oval Cast Iron Funnel	564.50
-8	Ball Float Backwater Valve (2,3,4" only)	503.50	-G-1	4x9" Oval Nickel Bronze Funnel	1,164.00
-13 -21	All Galvanized (unless other top specified) Secondary Strainer	1,077.00 90.50	-S0	Side Outlet (2, 3, 4" only)	449.00



#### FD-340-Y

#### Area Drain with 12" Round Fixed Top

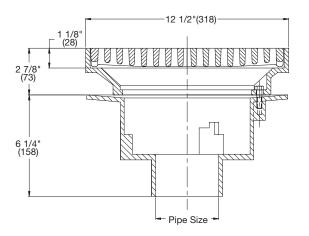






Model Number	Weight (lbs.)	Grate Size	Outlet Size	Grate	List Price
FD-342,3,4,5,6,8-Y	60	12"	2,3,4,5,6,8"	ductile iron	\$1,477.00
FD-342,3,4,5,6,8-Y-1	60	12"	2,3,4,5,6,8"	nickel bronze	2,916.00

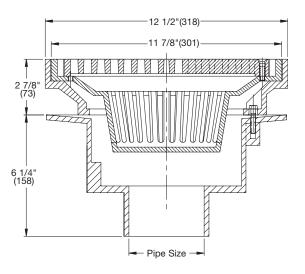




#### FD-340-Y-SET Area Drain with 12" Round Fixed Top Grate Supported By Bucket

Model Number	Weight (lbs.)	Grate Size	Outlet Size	Grate	List Price
FD-342,3,4,5,6,8-Y-SET	60	12"	2,3,4,5,6,8"	ductile iron	\$2,007.00
FD-342,3,4,5,6,8-Y-1-SET	60	12"	2,3,4,5,6,8"	nickel bronze	3,511.00





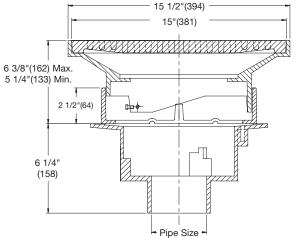
Options	for FD-340, FD-340-Y Series:				
Suffix	Description	List Price	Suffix	Description	List Price
None	No Hub	No Add	-34	Closure Plug	\$162.00
P T	Push-On Outlet (2,3,4,6" only) Threaded Outlet (2,3,4,6" only)	No Add \$108.00	-60 -61	PVC Body w/Socket Outlet (2,3,4" only) ABS Body w/Socket Outlet (2,3,4" only)	No Add No Add
X -5	Inside Caulk Outlet (2,3,4,6" only) Sediment Bucket	No Add 342.50	-F4-50 -F4-1	4" Round Cast Iron Funnel 4" Round Nickel Bronze Funnel	239.50 571.00
-6	Vandal Proof	196.50	-F6-1	6" Round Nickel Bronze Funnel	834.50
-7	Trap Primer Tapping	201.00	-G-50	4x9" Oval Cast Iron Funnel	564.50
-8	Ball Float Backwater Valve (2,3,4" only)	503.50	-G-1	4x9" Oval Nickel Bronze Funnel	1,164.00
-13 -21	All Galvanized (unless other top specified) Secondary Strainer	1,077.00 90.50	-\$0	Side Outlet (2, 3, 4" only)	449.00



#### FD-360 Area Drain with 15" Round Adjustable Top



Model Number	Weight (lbs.)	Grate Size	Outlet Size	Grate	List Price
FD-362,3,4,5,6,8	110	15"	2,3,4,5,6,8"	ductile iron	\$4,412.00
FD-362,3,4,5,6,8-1	110	15"	2,3,4,5,6,8"	nickel bronze	6,687.00





#### FD-360-Y Area Drain with 15" Round Fixed Top

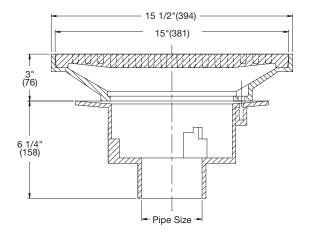






Model Number	Weight (lbs.)	Grate Size	Outlet Size	Grate	List Price
FD-362,3,4,5,6,8-Y	110	15"	2,3,4,5,6,8"	ductile iron	\$3,820.00
FD-362.3.4.5.6.8-Y-1	110	15"	2.3.4.5.6.8"	nickel bronze	5.922.00





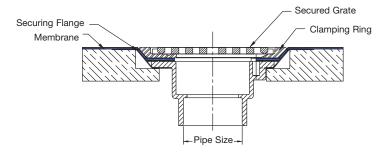
Options 1	for FD-360, FD-360-Y Series:				
Suffix	Description	List Price	Suffix	Description	List Price
None	No Hub	No Add	-34	Closure Plug	\$162.0
P T	Push-On (2,3,4,6" Only) Threaded Outlet (2,3,4,6" Only)	No Add \$108.00	-60 -61	PVC Body w/Socket Outlet (2,3,4,6" Only) ABS Body w/Socket Outlet (2,3,4" Only)	No Ado No Ado
X -5	Inside Caulk Outlet (2,3,4,6" Only) Sediment Bucket	No Add 342.50	-F4-50 -F4-1	4" Round Cast Iron Funnel 4" Round Nickel Bronze Funnel	239.50 571.0
-6	Vandal Proof	196.50	-F6-1	6" Round Nickel Bronze Funnel	834.5
-7	Trap Primer Tapping	201.00	-G-50	4x9" Oval Cast Iron Funnel	564.5
-8	Ball Float Backwater Valve (2,3,4" only)	503.50	-G-1	4x9" Oval Nickel Bronze Funnel	1,164.0
-13 -21	All Galvanized (unless other top specified) Secondary Strainer	2,617.00 90.50	-S0	Side Outlet (2, 3, 4" Only)	449.00

# **Specialty Drains**

#### FD-370 Wood Deck Drain w/Surface Membrane Clamp

Model	Weight	Grate	Outlet	Grate	List
Number	(lbs.)	Size	Size		Price
FD-372	4	5"	2" ABS	aluminum	\$546.50





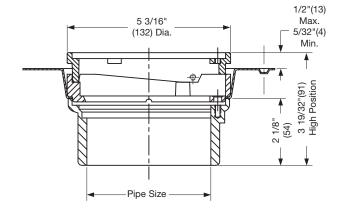
**Typical Installation** 

Options for FD-370 Series:					
Suffix	Description	List Price			
-6	Vandal Proof	\$67.50			

#### FD-380 Adjustable Wood Floor Drain

Model Number	Weight (lbs.)	Grate Size	Outlet Size	Grate	List Price
FD-382,3,4	7	5"	2,3,4"	nickel bronze	\$816.50

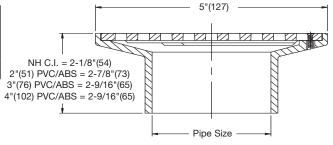




#### FD-390-E General Purpose Floor Drain

Model Number	Weight (lbs.)	Grate Size	Outlet Size	Grate	List Price
FD-392,3,4-E	5	5"	2,3,4"	ductile iron	\$251.50
FD-392,3,4-E-1	5	5"	2,3,4"	nickel bronze	310.50





Options f	Options for FD-380 Series:							
Suffix	Description	List Price	Suffix	Description	List Price			
None	No Hub	No Add	-F4-1	4" Round Bronze Funnel	\$571.00			
-6	Vandal Proof	\$72.75	-F6-1	6" Round Nickel Bronze Funnel	834.50			
-60	PVC Body w/Socket Outlet (2,3,4,6" Only)	No Add	G-50	4x9"0val Cast Iron Funnel	564.50			
-61	ABS Body w/Socket Outlet	No Add	G-1	4x9" Oval Nickel Bronze Funnel	1,164.00			
-E	5/16 Stackable Strainer Extension	110.50						
-F4-50	4" Round Cast Iron Funnel	292.00						

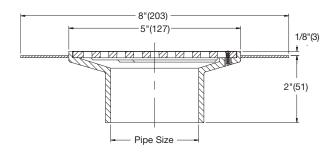


# **Specialty Drains**

#### FD-390-E-63 Floor Drain for Wooden Floors

Model Number	Weight (lbs.)	Grate Size	Outlet Size	Grate	List Price
FD-392,3,4-E-63	7	5"	2,3,4"	nickel bronze	\$593.00



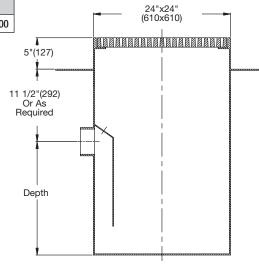


Options for FD-390-E, FD-390-E-63 Series						
Suffix	Description	List Price	Suffix	Description	List Price	
-None	No Hub	No Add	-F4-1	4" Round Nickel Bronze Funnel	\$571.00	
-6	Vandal Proof	\$72.75	-F6-1	6" Round Nickel Bronze Funnel	834.50	
-60	PVC Body w/Socket Outlet	No Add	-G-50	4x9" Oval Cast Iron Funnel	564.50	
-61 -F4-50	ABS Body w/Socket Outlet 4" Round Cast Iron Funnel	No Add 239 50	-G-1	4X9" Oval Nickel Bronze Funnel	1,164.00	

#### FD-410 Large Capacity Bottom Outlet Offset Parking Area Drain

Model Number	Weight (lbs.)	Grate Size	Outlet Size	Grate	List Price
FD-413,4,6 (A,B,C,D,E)	800	20x20 1/2"	3,4,6"	cast iron	\$13,243.00





Options for FD-410 Series				
Suffix	Description	List Price		
-6	Vandal Proof	\$249.50		
-Q	Special Dimension	P.O.A.		
-SI	Side Inlet Connection	825.50		
-ST	Solid Top	No Add		
-T	Threaded Outlet	355.50		

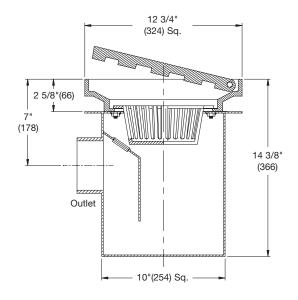


#### FD-430

#### **Side Outlet Area Drain with Hinged Grate**

Model Number	Weight (lbs.)	Grate Size	Outlet Size	Grate	List Price
FD-432,3,4	63	12 1/2" Sq.	2,3,4"	ductile iron	\$2,917.00
FD-432,3,4-1	63	12 1/2" Sq.	2,3,4"	nickel bronze	4,366.00





Options for FD-430 Series					
Suffix	Description	List Price			
-6	Vandal Proof	\$196.50			
-T	Threaded Outlet	355.50			

#### FD-450

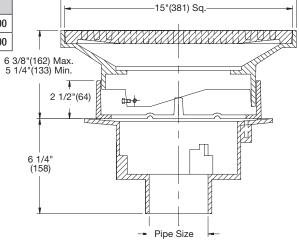
#### Area Drain with 15" x 15" Adjustable Top



- 15 5/8"(397) Sq. -

Model Number	Weight (lbs.)	Grate Size	Outlet Size	Grate	List Price
FD-452,3,4,5,6,8	120	15"(381) Sq.	2,3,4,5,6,8"	ductile iron	\$3,847.00
ED_452 3 4 5 6 8-1	120	15 1/2"/30A) Sa	234568"	nickel bronze	6 160 00





Options	Options for FD-450, FD-450-F Series:								
Suffix	Description	List Price	Suffix	Description	List Price				
None	No Hub	No Add	-34	Closure Plug	\$162.00				
P T	Push-On (2,3,4,6" Only) Threaded Outlet (2,3,4,6" Only)	No Add \$108.00	-60 -61	PVC Body w/Socket Outlet (2,3,4,6" Only) ABS Body w/Socket Outlet (2,3,4" Only)	No Add No Add				
X -5	Inside Caulk Outlet (2,3,4,6" Only) Sediment Bucket	No Add 342.50	-F4-50 -F4-1	4" Round Cast Iron Funnel 4" Round Nickel Bronze Funnel	239.50 571.00				
-6	Vandal Proof	196.50	-F6-1	6" Round Nickel Bronze Funnel	834.50				
-7	Trap Primer Tapping	201.00	-G-50	4x9" Oval Cast Iron Funnel	564.50				
-8	Ball Float Backwater Valve (2,3,4" only)	503.50	-G-1	4x9" Oval Nickel Bronze Funnel	1,164.00				
-9	Hinged Grate	365.00	-S0	Side Outlet	449.00				
-13 -21	All Galvanized (unless other top specified) Secondary Strainer	2,617.00 90.50							



#### FD-450-F Area Drain with 15" x 15" Fixed Top



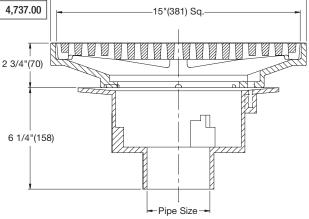
15 5/8"(397) Sq.





Model Number	Weight (lbs.)	Grate Size	Outlet Size	Grate	List Price
FD-452,3,4,5,6,8-F	120	15"(381) Sq.	2,3,4,5,6,8"	ductile iron	\$3,285.00
FD-452,3,4,5,6,8-1-F	120	15 1/2"(394) Sq.	2,3,4,5,6,8"	nickel bronze	4,737.00





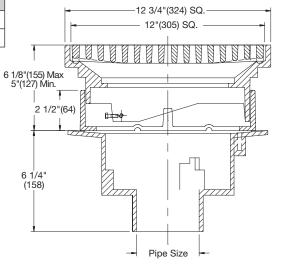
#### Area Drain with 12" Square Adjustable Top FD-460





Model Number	Weight (lbs.)	Grate Size	Outlet Size	Grate	List Price
FD-462,3,4,5,6,8	70	12"(305)	2,3,4,5,6,8"	ductile iron	\$2,547.00
FD-462,3,4,5,6,8-1	70	12 1/2"(318).	2,3,4,5,6,8"	nickel bronze	4,398.00





Options 1	for FD-450, FD-450-F Series:				
Suffix	Description	List Price	Suffix	Description	List Price
None	No Hub	No Add	-34	Closure Plug	\$162.00
P T	Push-On (2,3,4,6" Only) Threaded Outlet (2,3,4,6" Only)	No Add \$108.00	-60 -61	PVC Body w/Socket Outlet (2,3,4,6" Only) ABS Body w/Socket Outlet (2,3,4" Only)	No Add No Add
X -5	Inside Caulk Outlet (2,3,4,6" Only) Sediment Bucket	No Add 342.50	-F4-50 -F4-1	4" Round Cast Iron Funnel 4" Round Nickel Bronze Funnel	239.50 571.00
-6	Vandal Proof	196.50	-F6-1	6" Round Nickel Bronze Funnel	834.50
-7	Trap Primer Tapping	201.00	-G-50	4x9" Oval Cast Iron Funnel	564.50
-8	Ball Float Backwater Valve (2,3,4" only)	503.50	-G-1	4x9" Oval Nickel Bronze Funnel	1,164.00
-9	Hinged Grate	365.00	-S0	Side Outlet	449.00
-13 -21	All Galvanized (unless other top specified) Secondary Strainer	2,617.00 90.50			

#### FD-460-F

#### Area Drain with 12" Square Fixed Top

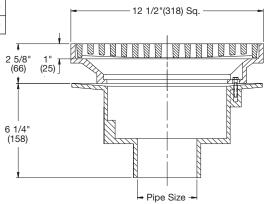






Model Number	Weight (lbs.)	Grate Size	Outlet Size	Grate	List Price
FD-462,3,4,5,6,8-F	85	12"(305) Sq.	2,3,4,5,6,8"	ductile iron	\$1,988.00
FD-462,3,4,5,6,8-F-1	85	12 1/2"(318) Sq.	2,3,4,5,6,8"	nickel bronze	3,702.00



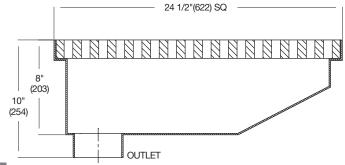


)ptions 1	for FD-460, 460-F Series:				
Suffix	Description	List Price	Suffix	Description	List Price
None	No Hub	No Add	-34	Closure Plug	\$162.0
P T	Push-On (2,3,4,6" Only) Threaded Outlet (2,3,4,6" Only)	No Add \$108.00	-60 -61	PVC Body w/Socket Outlet (2,3,4,6" Only) ABS Body w/Socket Outlet (2,3,4" Only)	No Ad No Ad
X -5	Inside Caulk Outlet (2,3,4,6" Only) Sediment Bucket	No Add 342.50	-F4-50 -F4-1	4" Round Cast Iron Funnel 4" Round Nickel Bronze Funnel	239.5 571.0
-6	Vandal Proof	196.50	-F6-1	6" Round Nickel Bronze Funnel	834.5
-7	Trap Primer Tapping	201.00	-G-50	4x9" Oval Cast Iron Funnel	564.5
-8	Ball Float Backwater Valve (2,3,4" only)	503.50	-G-1	4x9" Oval Nickel Bronze Funnel	1,164.0
-9	Hinged Grate	365.00	-S0	Side Outlet (2,3,4" Only)	449.0
-13 -21	All Galvanized (unless other top specified) Secondary Strainer	1,184.00 90.50		, , , , , , , , , , , , , , , , , , ,	

#### FD-530 Large Capacity Bottom Outlet Offset Parking Area Drain

Model Number	Weight (lbs.)	Grate Size	Outlet Size	Grate	List Price
FD-533,4,6,8	400	24" Sq.	3,4,6,8" NH	ductile iron	\$15,021.00





Options for FD-530 Series							
Suffix	Description	List Price					
-5	Sediment Bucket	\$1,139.00					
-6	Vandal Proof Grate	610.00					
-38	Solids Retaining Baffle	774.00					
-C	Membrane Clamp	1,460.00					
-T	Threaded Outlet	355.50					



## **Isolation Drains**

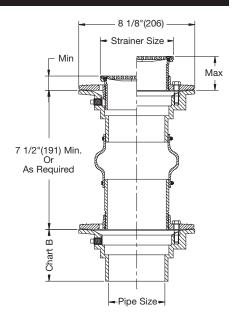
#### FD-600 Isolation Floor Drain

Model Number	Weight (lbs.)	Strainer Size	Pipe Size	Strainer	List Price
FD-602, 3, 4-A5	17	5"	2,3,4"	nickel bronze	\$1,766.00
FD-602, 3, 4-A6	17.5	6"	2,3,4"	nickel bronze	1,909.00
FD-602, 3, 4-A8	23	8"	2,3,4"	nickel bronze	2,259.00



Chart A						
Str. Dia.	Min.	Max.				
5"	13/16"	3 1/4"				
6"	7/8"	3 3/8"				
8""	7/8"	3 3/4"				

Chart B									
Pipe Size	No Hub	Push On	Female Thread	Inside Caulk	PVC/ ABS				
2"	3 5/8"	3 5/8"	4 1/4"	4 1/4"	3 3/4"				
3"	3 5/8"	4"	4 1/4"	4 1/4"	3 5/8"				
4"	3 5/8"	4"	4 1/4"	4 1/4"	3 7/8"				



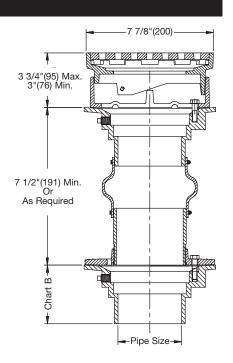
See FD-100 Options on page 17.

#### FD-620 Isolation Area Drain

Model Number	Weight (lbs.)	Str. Size	Pipe Size	Strainer	List Price
FD-622, 3, 4	25	8"	2, 3, 4"	ductile iron	\$2,247.00
FD-622, 3, 4-1	25	8"	2, 3, 4"	nickel bronze	2,967.00



Chart B							
Pipe Size	No Hub	Push On	Female Thread	Inside Caulk	PVC/ ABS		
2"	3 5/8"	3 5/8"	4 1/4"	4 1/4"	3 3/4"		
3"	3 5/8"	4"	4 1/4"	4 1/4"	3 5/8"		
4"	3 5/8"	4"	4 1/4"	4 1/4"	3 7/8"		



See FD-320 Options on page 40.

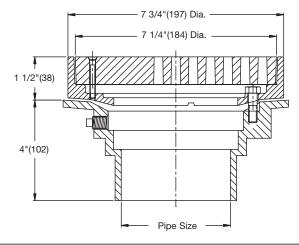


#### FD-660

#### **PVC Area Drain with 7" Fixed Top**

Model Number	Weight (lbs.)	Str. Size	Pipe Size	Strainer	List Price
FD-662, 3, 4	7	7"	2,3,4"	PVC	\$680.50





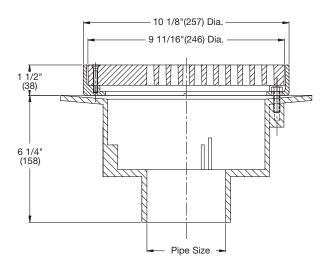
Opti	ons for FD-660 Series:				
Suffix	Description	List Price	Suffix	Description	List Price
-5	Sediment Bucket	\$185.00	-F4-50	4" Round CI Funnel	\$239.50
-6 -7	Vandal Proof Trap Primer Tapping	No Add No Add	-F4-1 -F6-1	4" Round NB Funnel 6" Round NB Funnel	571.00 834.50
-34 -61 -150	Closure Plug ABS Body w/Socket Outlet (2, 3, 4" only) 1/2 Grate	162.00 No Add No Add	-G-50 -G-1	4x9" Oval CI Funnel 4x9" Oval NB Funnel	564.50 1,164.00

#### FD-670

## PVC Area Drain with 10" Fixed Top

Model Number	Weight (lbs.)	Str. Size	Pipe Size	Strainer	List Price
FD-672, 3, 4	8	10"	2,3,4"	PVC	\$1,135.00





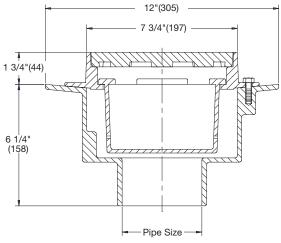
Opti	ons for FD- 670 Series:				
Suffix	Description	List Price	Suffix	Description	List Price
-5	Sediment Bucket	\$275.50	-F4-50	4" Round CI Funel	\$239.50
-6	Vandal Proof	No Add	-F4-1	4" Round NB Funel	571.00
-26	Sand Bucket	275.50	-F6-1	6" Round NB Funnel	834.50
-34	Closure Plug	162.00	-G-50	4x9" Oval Cast Iron Funnel	564.50
-61	ABS Body w/Socket Outlet (2, 3, 4" Only)	No Add	-G-1	4x9" Oval NB Funnel	1,164.00
-150	1/2 Grate	No Add			



#### FD-810 Iowa Garage Drain

Model Number	Weight (lbs.)	Str. Size	Pipe Size	Strainer	List Price
FD-812, 3, 4, 5, 6, 8	14	8"	2, 3, 4, 5, 6, 8"	ductile iron	\$1,620.00
FD-812, 3, 4, 5, 6, 8-1	15	8"	2, 3, 4, 5, 6, 8"	nickel bronze	2,340.00



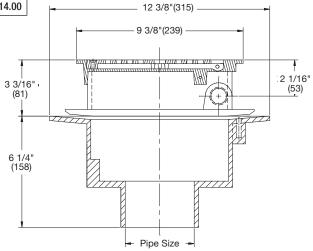


Options for FD-810 Series						
Suffix	Description	List Price				
None	No Hub	No Add				
Р	Push-On Outlet (2,3,4,6" only)	No Add.				
T	Threaded Outlet (2,3,4,6" only)	\$108.00				
Х	Inside Caulk Outlet (2,3,4,6" only)X	No Add				
-6	Vandal Proof	196.50				
-7	Trap Primer Tapping	201.00				
-60	PVC Body w/Socket Outlet (2,3,4,6" only)	No Add				
-61	ABS Body w/Socket Outlet (2,3,4" only)	No Add				

#### FD-820 Flushing Rim Floor Drain

Model Number	Weight (lbs.)	Str. Size	Pipe Size	Strainer	List Price
FD-822, 3, 4	30	9 1/2"	2, 3, 4"	nickel bronze	\$3,414.00





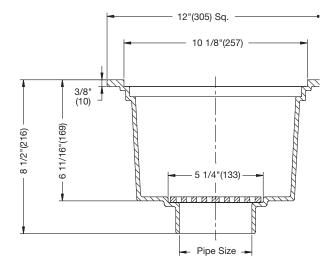
Options for FD-820 Series					
Suffix	Description	List Price			
None	No Hub	No Add			
Р	Push-On Outlet (2,3,4,6" only)	No Add.			
T	Threaded Outlet (2,3,4,6" only)	\$108.00			
Х	Inside Caulk Outlet (2,3,4,6" only)	No Add			
-5 -6	Sediment Bucket	342.50			
-6	Vandal Proof	196.50			



#### FD-830 Hopper Drain

Model Number	Weight (lbs.)	Str. Size	Pipe Size	Material	List Price
FD-832, 3, 4	27	5 1/4"	2,3,4"	cast iron	\$1,072.00





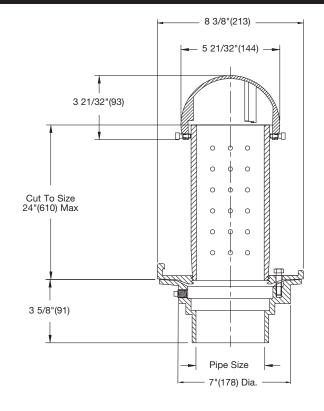
Opti	ons for FD-830 Serie	es
Suffix	Description	List Price
-1	Nickel Bronze Top	\$532.00
-5	Sediment Bucket	319.50
-7 -TG	Trap Primer Tapping Top Grate - Ductile Iron	201.00 260.00

#### FD-850 Planting Area Drain with Dome Cap

Model Number	Weight (lbs.)	Str. Type	Pipe Size	List Price
FD-852, 3, 4	11	Domed Standpipe	2,3,4"	\$1,686.00



Options for FD-850 Series						
Suffix	Description	List Price				
Р	Push On	No Add				
-13	All Galvanized (unless other top specifed)	\$522.00				
-60	PVC Body w/Socket Outlet	No Add				
-61	ABS Body w/Socket Outlet	No Add				
-B	Sump Receiver	342.50				
-D	Underdeck Clamp	199.00				
-F	Deck Flange/Adj. Extension	666.50				
-S0	Side Outlet	292.00				
-T	Threaded Outlet	108.00				





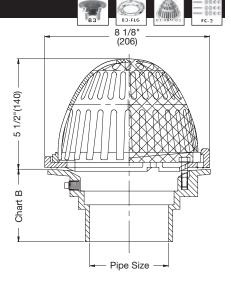
#### FD-860

#### Planting Area Drain with Screened Dome

Model Number	Weight (lbs.)	Str. Size	Pipe Size	Strainer	List Price
FD-862, 3, 4	25	8 1/2" Dome	2,3,4"	alum. w/SS mesh	\$1,242.00



	Chart B								
	Pipe Size	No Hub	Push On	Female Thread	Inside Caulk	PVC/ ABS			
	2"	3 5/8"	3 5/8"	4 1/4"	4 1/4"	2 3/4"			
	3"	3 5/8"	4"	4 1/4"	4 1/4"	3 5/8"			
	4"	3 5/8"	4"	4 1/4"	4 1/4	3 7/8"			
ĺ	6"	3 1/2"	-	-	-	-			



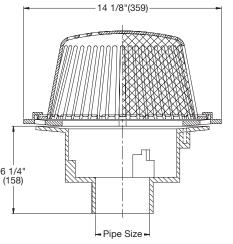
#### FD-870

#### Large Planting Area Drain with Screened Dome



Model Number	Weight (lbs.)	Str. Size	Pipe Size	Dome	List Price
FD-872, 3, 4, 6	50	8 1/2" Dome	2,3,4"	alum. w/SS mesh	\$1,455.00





Option	Options for FD-860/870 Series:								
Suffix	Description	List Price	Suffix	Description	List Price				
None	No Hub	No Add	-13	Galvanized Body and Clamp	\$522.00				
Р	Push-On Outlet	No Add	-60	PVC Body w/Socket Outlet (2,3,4,6" only)	No Add				
T	Threaded Outlet	\$108.00	-61	ABS Body w/Socket Outlet (2,3,4" only)	No Add				
Χ	Inside Caulk Outlet	No Add	-81	Bronze Dome	976.50				
-6	Vandal Proof Dome	153.00	-S0	Side Outlet	449.00				

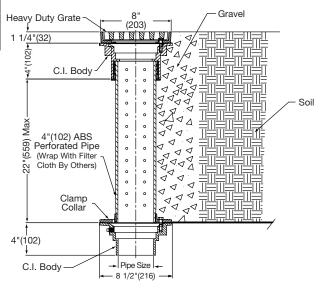


#### FD-880

#### **Ground Water Containment Drain**

Model Number	Weight (lbs.)	Str. Size	Pipe Size	Strainer	List Price
FD-882, 3, 4,	34	8"	2,3,4"	ductile iron	\$2,007.00
FD-882, 3, 4-1	34	8"	2, 3, 4"	nickel bronze	2,727.00





Options	Options for FD-880 Series:								
Suffix	Description	List Price	Suffix	Description	List Price				
None	No Hub	No Add	-6	Vandal Proof	\$196.50				
Р	Push-On Outlet	No Add	-7	Trap Primer Tapping	No Add				
T	Threaded Outlet	\$108.00	-21	Secondary Strainer	90.50				
Χ	Inside Caulk Outlet	No Add	-S0	Side Outlet (2,3,4" only)	292.00				
-5	Sediment Bucket	185 00		* * * * * * * * * * * * * * * * * * * *					

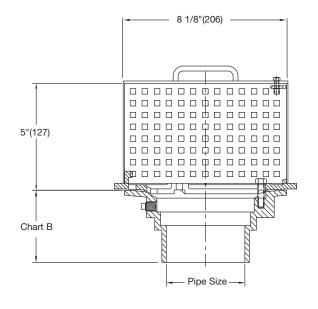
#### FD-890

#### **Planter Drain with Removable Cover**

Model Number	Weight (lbs.)	Pipe Size	Cover	List Price
FD-892, 3, 4,	14	2,3,4"	Stainless Steel	\$1,870.00



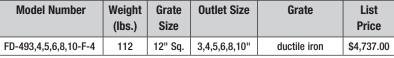
Options for FD-890 Series						
Suffix	Description	List Price				
None	No Hub Outlet	No Add				
Р	Push-On Outlet	No Add				
T	Threaded Outlet	\$108.00				
Χ	Inside Caulk	No Add				
-13	Galvanized Body and Clamp	262.00				
-S0	Side Outlet	292.00				





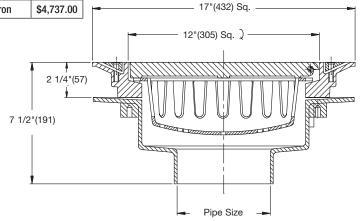
# **Parking Deck Drains**

#### FD-490-F-4 Parking Structure Drain with Heavy Duty Grate and Bucket





Option for FD-490 Series:						
Suffix	Description	List Price				
Р	Push On	No Add				
Χ	Inside Caulk	No Add				
-6 -13	Vandal Proof Galvanized	\$196.50 1,347.00				

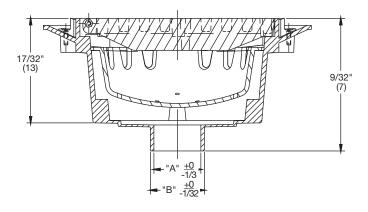


#### FD-490-F-80 Aluminum Parking Structure Drain with Heavy Duty Grate and Bucket

Model Number	Weight (lbs.)	Grate Size	Outlet Size	Grate	List Price
FD-493, 4, 6, 8,-F-80	112	12" Sq.	3,4,6,8,"	aluminum	\$4,834.00



Optio	es:	
Suffix	Description	List Price
-6 -13	Vandal Proof Galvanized	\$196.50 1,347.00



# **Parking Deck Drains**

#### FD-900

#### **Parking Deck Drain for Precast Slabs**

Model Number	Weight (lbs.)	Cover Size	Pipe Size	Grate	List Price
FD-902, 3, 4, 5, 6, 8	62	12"	2, 3, 4, 5, 6, 8"	ductile iron	\$3,111.00



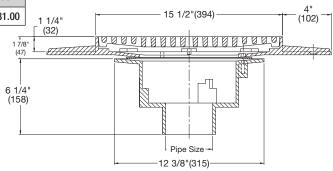
1 3/8" (35) 1 7/8"(47)		4"(102)
6 1/4" (158)		l
	12 3/8"(315)	

Opt	Options for FD-900/910 Series:							
Suffix	Description	List Price						
None	No Hub	No Add						
Р	Push-On Outlet (2, 3, 4, 6" only)	No Add						
T	Threaded Outlet (2, 3, 4, 6" only)	\$108.00						
Х	Inside Caulk Outlet (2, 3, 4, 6" only)	No Add						
-5	Sediment Bucket	252.00						
-6	Vandal Proof	196.50						
-13	Galvanized	1,347.00						
D	Underdeck Clamp	321.50						

#### FD-910 Parking Deck Drain For Precast Slabs

Model Number	Weight (lbs.)	Cover Size	Pipe Size	Grate	List Price
FD-912, 3, 4, 5, 6, 8	76	15"	2, 3, 4, 5, 6, 8,"	ductile iron	\$3,881.00





Opt	Options for FD-900/910 Series:							
Suffix	List Price							
None	No Hub	No Add						
Р	Push-On Outlet (2, 3, 4, 6" only)	No Add						
T	Threaded Outlet (2, 3, 4, 6" only)	\$108.00						
Χ	Inside Caulk Outlet (2, 3, 4, 6" only)	No Add						
-5	Sediment Bucket	252.00						
-6	Vandal Proof	196.50						
-13	Galvanized	1,347.00						
D	Underdeck Clamp	321.50						



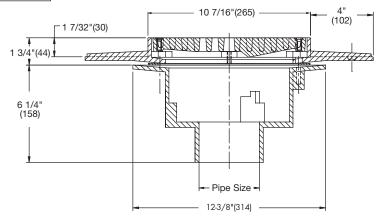
# **Parking Deck Drains**

#### FD-920

#### **Parking Deck Drain For Precast Slabs**

Model Number	Weight (lbs.)	Cover Size	Pipe Size	Grate	List Price
FD-922, 3, 4, 5, 6, 8	48	10"	2, 3, 4, 5, 6, 8,"	ductile iron	\$1,497.00



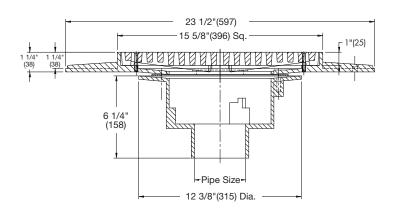


#### FD-930

#### **Parking Deck Drain For Precast Slabs**

Model Number	Weight (lbs.)	Cover Size	Pipe Size	Grate	List Price
FD-932, 3, 4, 5, 6, 8	85	15" Sq.	2, 3, 4, 5, 6, 8,"	ductile iron	\$4,079.00





Opt	Options for FD-930 Series:						
Suffix	Description	List Price					
None	No Hub	No Add					
Р	Push-On Outlet (2, 3, 4, 6" only)	No Add					
T	Threaded Outlet (2, 3, 4, 6" only)	\$108.00					
Χ	Inside Caulk Outlet (2, 3, 4, 6" only)	No Add					
-5	Sediment Bucket	252.00					
-6	Vandal Proof	196.50					
-13	Galvanized	1,347.00					
D	Underdeck Clamp	321.50					



#### Floor Drains with Stainless Steel Strainers

#### FD-1100-A

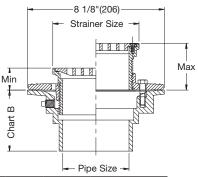
#### Floor Drain with Round Stainless Steel Strainer



Model Number	Weight (lbs.)	Str. Size	Pipe Size	Strainer	List Price
FD-1102,3,4-A5	11	5"	2,3,4"	stainless steel	\$954.00
FD-1102,3,4-A6	12.5	6"	2,3,4"	stainless steel	1,153.00
FD-1102,3,4-A8	16	8"	2,3,4"	stainless steel	1,581.00



Chart A					
Strainer	Min.	Max.			
5"	13/16"	3 1/4"			
6"	7/8"	3 3/8"			
8"	7/8"	3 1/4"			

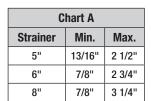


	Ch				
Pipe Size	-		Female Thread	Inside Caulk	PVC/ ABS
2"	3 5/8"	4 1/4"	4 1/4"	4 1/2"	4"
3"	3 5/8"	4 1/4"	4 1/4"	4 1/2"	4"
4"	3 5/8"	4 1/4"	4 1/4"	4 1/2"	4"
6"	3 1/2"	-	-	-	-

#### FD-1100-A-LR Floor Drain with Ligature Resistant Round Strainer

Model Number	Weight (lbs.)	Str. Size	Pipe Size	Strainer	List Price
FD-1102, 3, 4-A5-LR	11	5"	2,3,4"	stainless steel	\$1,047.00
FD-1102, 3, 4-A6-LR	12.5	6"	2,3,4"	stainless steel	1,089.00
FD-1102, 3, 4-A8-LR	16	8"	2,3,4"	stainless steel	1,690.00





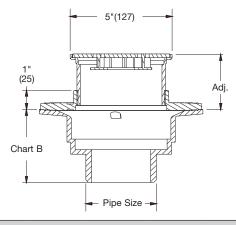


	Chart B								
Pipe Size	No Hub	Push On	Female Thread	Inside Caulk	PVC/ ABS				
2"(51)	3 5/8"(92)	4 1/4"(108)	4 1/4"(108)	4 1/2"(114)	4"(102)				
3"(76)	3 5/8"(92)	4 1/4"(108)	4 1/4"(108)	4 1/2"(114)	4"(102)				
4"(102)	3 5/8"(92)	4 1/4"(108)	4 1/4"(108)	4 1/2"(114)	4"(102)				
6"(152)	3 1/2"(89)	-	-	-	-				

#### Options for FD-1100-A / FD-1100-A-LR Series: Suffix **List Price** Suffix Description **List Price** Description No Hub Outlet No Add -60 PVC Body w/Socket Outlet (2,3,4" only) No Add None ABS Body w/Socket Outlet (2,3,4" only) Push-On Outlet No Add P No Add -61 Т Threaded Outlet \$108.00 -F4-3 4" Round SS Funnel (FD-1100-A Only) \$730.00 4" Round Cast Iron Funnel (FD-1100-A Only) Inside Caulk -F4-50 239.50 Χ No Add 6" Outlet No Hub Only None 161.000 -F4-1 4" Round Nickel Bronze Funnel (FD-1100-A Only) 571.00 -5 -6 -7 Sediment Bucket 144.50 -F6-1 6" Round Nickel Bronze Funnel (FD-1100-A Only) 834.50 72.75 -G-50 4x9" Oval Cast Iron Funnel (FD-1100-A Only) 564.50 Vandal Proof **Trap Primer Tapping** No Add -G-1 4x9" Oval Nickel Bronze Funnel (FD-1100-A Only) 1,164.00 Ball Float Backwater Valve (2,3,4" only) -8 503.50 -S0 Side Outlet (2,3,4" only) 292.00 -13 Galvanized Body 258.50 Strainer Extension (DD-50) 189.00 304 SS Body and Collar (No Hub Only) 1,215.00



#### FD-1100-B

#### Floor Drain with Heavy Duty Round Stainless Steel Strainer

Model Number	Weight (lbs.)	Str. Size	Pipe Size	Strainer	List Price
FD-1102,3,4-B5	11	5"	2,3,4"	stainless steel	\$1,083.00
FD-1102,3,4-B6	12.5	6"	2,3,4"	stainless steel	1,286.00
FD-1102,3,4-B8	16	8"	2,3,4"	stainless steel	1,581.00

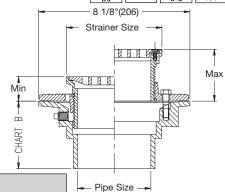




Chart A						
Strainer Min. Max.						
5"	13/16"	2 1/2"				
6"	7/8"	2 3/4"				
8"	7/8"	3 1/4"				

	Chart B							
Pipe Size	No Hub	Push On	Female Thread	Inside Caulk	PVC/ ABS			
2"	3 5/8"	3 5/8"	4 1/4"	4 1/4"	2 3/4"			
3"	3 5/8"	4"	4 1/4"	4 1/4"	3 5/8"			
4"	3 5/8"	4"	4 1/4"	4 1/4"	3 7/8"			
6"	3 1/2"	-	-	-	-			

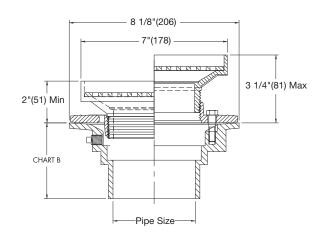
#### FD-1100-ER

#### Floor Drain with Stainless Steel Extended Rim Strainer

Model Number	Weight (lbs.)	Str. Size	Pipe Size	Strainer	List Price
FD-1102,3,4-ER7	11	7"	2,3,4"	stainless steel	\$1,710.00



Pipe No Size Hub		Push On	PVC/ ABS
2"	4 3/4"	5 1/2"	4"
3"	4 3/4"	5 1/2"	4"
4"	4 3/4"	5 1/2"	4"



Optio	Options for FD-1100 Series:							
Suffix	Description	List Price	Suffix	Description	List Price			
None	No Hub Outlet	No Add	-60	PVC Body w/Socket Outlet (2,3,4" only)	No Add			
P T	Push-On Outlet Threaded Outlet	No Add \$108.00	-61 -F4-3	ABS Body w/Socket Outlet (2,3,4" only) 4" Round SS Funnel	No Add \$730.00			
X None -5	Inside Caulk 6" Outlet No Hub Only Sediment Bucket	No Add 161.00 144.50	-F4-50 -F4-1 -F6-1	4" Round Cast Iron Funnel 4" Round Nickel Bronze Funnel 6" Round Nickel Bronze Funnel	239.50 571.00 834.50			
-6 -7 -8	Vandal Proof Trap Primer Tapping Ball Float Backwater Valve (2,3,4" only)	72.75 No Add 503.50	-G-50 -G-1 -S0	4x9" Oval Cast Iron Funnel 4x9" Oval Nickel Bronze Funnel Side Outlet (2,3,4" only)	564.50 1,164.00 292.00			
-13 -15 -28	Galvanized Body Strainer Extension (DD-50) 304 SS Body and Collar (No Hub Only)	258.50 189.00 1.215.00	33	5.00 5000 (2 <sub>3</sub> 0 <sub>3</sub> 7 6111)	232.00			



#### FD-1100-L

#### Floor Drain with Heavy Duty Square Stainless Steel Strainer



Model Number	Weight (lbs.)	Str. Size	Pipe Size	Strainer	List Price
FD-1102,3,4-L5	10	5"x5"	2,3,4"	stainless steel	\$1,164.00
FD-1102,3,4-L6	14	6"x6"	2,3,4"	stainless steel	1,411.00
FD-1102,3,4-L8	16	8"x8"	2,3,4"	stainless steel	1,806.00

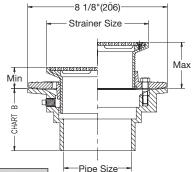




Chart A						
Strainer Min. M						
5"x5"	7/8"	3 1/4"				
6"x6"	1"	3 1/4"				
8"x8"	1 3/8"	3 5/8"				

Chart B								
Pipe Size	No Hub	Push On	Female Thread	Inside Caulk	PVC/ ABS			
2"	3 5/8"	3 5/8"	4 1/4"	4 1/4"	2 3/4"			
3"	3 5/8"	4"	4 1/4"	4 1/4"	3 5/8"			
4"	3 5/8"	4"	4 1/4"	4 1/4"	3 7/8"			
6"	3 1/2"	-	-	-	-			

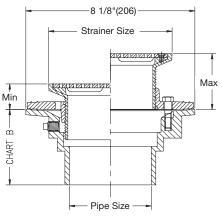
#### FD-1100-M

#### Floor Drain with Square Stainless Steel Strainer



Model Number	Weight (lbs.)	Str. Size	Pipe Size	Strainer	List Price
FD-1102,3,4-M5	11	5"x5"	2,3,4"	stainless steel	\$1,053.00
FD-1102,3,4-M6	12.5	6"x6"	2,3,4"	stainless steel	1,411.00
FD-1102,3,4-M8	16	8"x8"	2,3,4"	stainless steel	1,583.00





Options for FD-1100 Series:							
Suffix	Description	List Price	Suffix	Description	List Price		
None P T	No Hub Outlet Push-On Outlet Threaded Outlet	No Add No Add \$108.00	-60 -61 -F4-3	PVC Body w/Socket Outlet (2,3,4" only) ABS Body w/Socket Outlet (2,3,4" only) 4" Round SS Funnel	No Add No Add \$730.00		
X None -5 -6 -7 -8 -13 -15	Inside Caulk 6" Outlet No Hub Only Sediment Bucket Vandal Proof Trap Primer Tapping Ball Float Backwater Valve (2,3,4" only) Galvanized Body Strainer Extension (DD-50) 304 SS Body and Collar (No Hub Only)	No Add 161.00 144.50 72.75 No Add 503.50 258.50 189.00 1,215.00	-F4-50 -F4-1 -F6-1 -G-50 -G-1 -S0	4" Round Cast Iron Funnel 4" Round Nickel Bronze Funnel 6" Round Nickel Bronze Funnel 4x9" Oval Cast Iron Funnel 4x9" Oval Nickel Bronze Funnel Side Outlet (2,3,4" only)	239.50 571.00 834.50 564.50 1,164.00 292.00		



#### FD-1100-M-LR Floor Drain with Ligature Resistant Square Strainer

Model Number	Weight (lbs.)	Str. Size	Pipe Size	Strainer	List Price
FD-1102, 3, 4-M5-LR	11	5"	2,3,4"	stainless steel	\$1,263.00
FD-1102, 3, 4-M6-LR	12.5	6"	2,3,4"	stainless steel	1,360.00
FD-1102, 3, 4-M8-LR	16	8"	2,3,4"	stainless steel	1,957.00



Chart A					
Strainer	Min.	Max.			
5"	13/16"	2 1/2"			
6"	7/8"	2 3/4"			
8"	1 3/8"	3 5/8"			

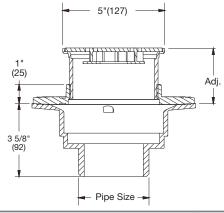


	Chart B							
Pipe Size	No Hub	Push On	Female Thread	Inside Caulk	PVC/ ABS			
2"(51)	3 5/8"(92)	4 1/4"(108)	4 1/4"(108)	4 1/2"(114)	4"(102)			
3"(76)	3 5/8"(92)	4 1/4"(108)	4 1/4"(108)	4 1/2"(114)	4"(102)			
4"(102)	3 5/8"(92)	4 1/4"(108)	4 1/4"(108)	4 1/2"(114)	4"(102)			
6"(152)	3 1/2"(89)	-	-	-	-			

#### **Options for FD-1100-M-LR Series: Suffix List Price** Suffix Description **List Price** Description PVC Body w/Socket Outlet (2,3,4" only) No Add No Hub Outlet -60 None No Add P T Push-On Outlet ABS Body w/Socket Outlet (2,3,4" only) No Add -61 No Add -F4-3 **Threaded Outlet** \$108.00 4" Round SS Funnel \$730.00 -F4-50 4" Round Cast Iron Funnel 239.50 χ Inside Caulk No Add -F4-1 -F6-1 -G-50 4" Round Nickel Bronze Funnel 6" Outlet No Hub Only None 161.00 571.00 Sediment Bucket Vandal Proof 144.50 72.75 834.50 564.50 1,164.00 6" Round Nickel Bronze Funnel 4x9" Oval Cast Iron Funnel -6 No Add 503.50 Trap Primer Tapping Ball Float Backwater Valve (2,3,4" only) 4x9" Oval Nickel Bronze Funnel -7 -G-1 -8 -S0 Side Outlet (2,3,4" only) 292.00 -13 Galvanized Body 258.50 Strainer Extension (DD-50) 304 SS Body and Collar (No Hub Only)

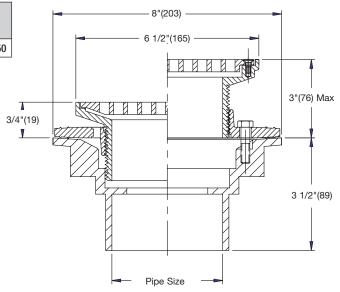
189.00 1,215.00

#### FD-1160 **Chemical Resistant Floor Drain**

Model Number	Weight (lbs.)	Str. Size	Pipe Size	Strainer	List Price
FD-1162.3.4	6	6 1/2"	2.3.4"	PVC	\$593.50



Options for FD-1160 Series:						
Suffix	Description	List Price				
-5	Sediment Bucket	\$144.50				
-6	Vandal Proof	72.75				
-7	Trap Primer Tapping	No Add				
-F4-1	4" Round Nickel Bronze Funnel	571.00				
-F6-1	6" Round Nickel Bronze Funnel	834.50				
-G-1	4x9" Oval Nickel Bronze Funnel	1,164.00				

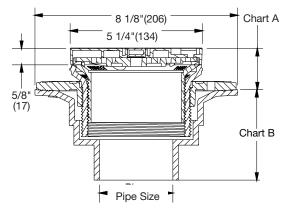




-15

#### FD-1190-PR Pronto!® Cast Iron Adjustable Floor Drain w/Integrated Level

Model Number	Weight Lbs.	Str. Size	Outlet Size	Strainer	List Price
FD-1192, 3, 4-PR5	14	5"(127)	2, 3, 4"	stainless steel	\$1,067.00
FD-1192, 3, 4-PR6	16	6"(152)	2, 3, 4"	stainless steel	1,164.00
FD-1192, 3, 4-PR7	18	7"(178)	2, 3, 4"	stainless steel	1,413.00
FD-1192, 3, 4-PR8	21	8"(203)	2, 3, 4"	stainless steel	1,999.00
FD-1196-PR5	14	5"(127)	6"	stainless steel	2,035.00
FD-1196-PR6	16	6"(152)	6"	stainless steel	2,035.00
FD-1196-PR7	18	7"(178)	6"	stainless steel	2,168.00
FD-1196-PR8	21	8"(203)	6"	stainless steel	2,168.00





#### Chart A

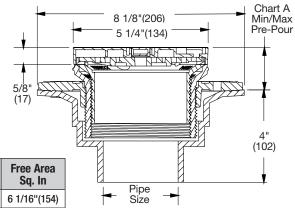
Str. Size	Min.	Max.	Load Rating	Free Area Sq. In
5"(127)	1 3/4"(44)	4 1/4"(108)	MD	6 1/16"(154)
6"(152)	1 3/4"(44)	4 1/4"(108)	LD	10 3/4"(273)
7"(178)	1 7/8"(48)	4 3/8"(111)	LD	13 1/4"(337)
8"(203)	2"(51)	4 1/2"(114)	MD	19"(483)

#### **Chart B**

Pipe Size	Std. No Hub	P Push On	T Female Thread	X Inside Caulk	60 PVC
2"(51)	3 5/8"(92)	4 1/4"(108)	4 1/4"(108)	4 1/2"(114)	4"(102)
3"(76)	3 5/8"(92)	4 1/4"(108)	4 1/4"(108)	4 1/2"(114)	4"(102)
4"(102)	3 5/8"(92)	4 1/4"(108)	4 1/4"(108)	4 1/2"(114)	4"(102)
6"(152)	3 1/2"(89)				

#### FD-1190-PR-60 Pronto® PVC Adjustable Floor Drain w/Integrated Level

Model Number	Weight Lbs.	Str. Size	Outlet Size	Strainer	List Price
FD-1192, 3, 4-PR5-60	5	5"(127)	2, 3, 4"	stainless steel	\$718.50
FD-1192, 3, 4-PR6-60	6	6"(152)	2, 3, 4"	stainless steel	865.00
FD-1192, 3, 4-PR7-60	7	7"(178)	2, 3, 4"	stainless steel	1,215.00
FD-1192, 3, 4-PR8-60	8	8"(203)	2, 3, 4"	stainless steel	1,867.00





^	L	_			
ι.	п	и	п	_	

Strainer Size	Min.	Max.	Load Rating	Free Area Sq. In
5"(127)	2 1/2"(64)	4 1/4"(108)	MD	6 1/16"(154)
6"(152)	2 1/2"(64)	4 1/4"(108)	LD	10 3/4"(273)
7"(178)	2 5/8"(67)	4 3/8"(111)	LD	13 1/4"(337)
8"(203)	2 3/4"(70)	4 1/2"(114)	MD	19"(483)

Option	Options for FD-1190-PR/FD-1190-PR-60 Series:					
Suffix	Description	List Price	Suffix	Description	List Price	
None	No Hub Outlet (FD-1190-PR 2, 3, 4" Only)	No Add	-15	Strainer Extension (DD-50)	\$162.00	
None	No Hub Outlet (FD-1190-PR 6"Only)	\$137.50	-61	ABS Body w/Socket Outlet (FD-1190-PR Only)	115.00	
Р	Push-On Outlet (FD-1190-PR Only)	No Add	-F4-50	4" Round Cast Iron Funnel	205.00	
T	Threaded Outlet (FD-1190-PR Only)	92.00	-F4-1	4" Round Nickel Bronze Funnel	489.00	
Χ	Inside Caulk (FD-1190-PR Only)	No Add	-F6-1	6" Round Nickel Bronze Funnel	715.50	
-7	Trap Primer Tapping	No Add	-G-50	4" x 9" Oval Cast Iron Funnel	484.00	
-8	Ball Float Backwater Valve (2, 3, 4" Only)	431.50	-G-1	4" x 9 Oval Nickel Bronze Funnel	997.50	
-13	Galvanized Body (FD-1190-PR Only)	224.00	-S0	Side Outlet (FD-1190-PR 2, 3, 4" Only)	250.00	



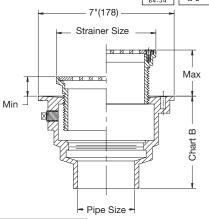
#### **On-Grade Floor Drains with Stainless Steel Strainers**

#### FD-1200-A Floor Drain with Heavy Duty Round Stainless Steel Strainer

Model Number	Weight (lbs.)	Str. Size	Pipe Size	Strainer	List Price
FD-1202,3,4-A5	8	5"	2,3,4"	stainless steel	\$784.00
FD-1202,3,4-A6	9.5	6"	2,3,4"	stainless steel	885.00
FD-1202,3,4-A8	16	8"	2,3,4"	stainless steel	1,538.00



Chart A				
Str. Dia.	Min.	Max.		
5"	7/16"	2 1/4"		
6"	5/8"	2 1/4"		
8"	3/4"	2 3/4"		



Pipe Size	No Hub	Push On	PVC/ ABS
2"	4 3/4"	5 1/2"	4"
3"	4 3/4"	5 1/2"	4"
4"	4 3/4"	5 1/2"	4"

#### FD-1200-B Floor Drain with Heavy Duty Round Stainless Steel Strainer

Model Number	Weight (lbs.)	Str. Size	Pipe Size	Strainer	List Price
FD-1202,3,4-B5	11	5"	2,3,4"	stainless steel	\$997.50
FD-1202,3,4-B6	12.5	6"	2,3,4"	stainless steel	1,141.00
FD-1202,3,4-B8	16	8"	2,3,4"	stainless steel	2,038.00



Chart A				
Str. Dia.	Min.	Max.		
5"	7/16"	2 1/4"		
6"	5/8"	2 1/4"		
8"	3/4"	2 3/4"		

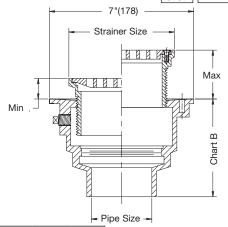


Chart B					
Pipe Size	No Hub	Push On	PVC/ ABS		
2"	4 3/4"	5 1/2"	4"		
3"	4 3/4"	5 1/2"	4"		
4"	4 3/4"	5 1/2"	4"		

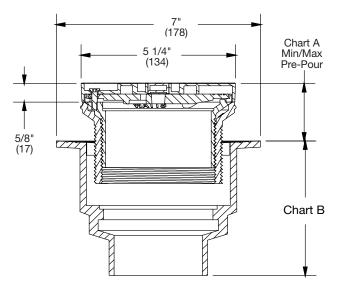
Options for	or FD-1200 Series:				
Suffix	Description	List Price	Suffix	Description	List Price
None	No Hub	No Add	-28	304SS Body & Collar w/BW Connection (No Hub Only)	\$1,215.00
Р	Push-On Outlet	No Add	-60	PVC Body w/Socket Outlet	No Add
Х	Inside Caulk	No Add	-61	ABS Body w/Socket Outlet	No Add
-5	Sediment Bucket	\$144.50	-F4-3	4" Round SS Funnel	730.00
-6	Vandal Proof	72.75	-F4-50	4" Round Cast Iron FUnnel	239.50
-7	Trap Primer Tapping	No Add	-F4-1	4" Round Nickel Bronze Funnel	571.00
-8 -13 -15	Ball Float Backwater Valve (2,3,4" Only) Galvanized Body Strainer Extension (DD-50)	503.50 261.00 189.00	-F6-1 -G-50 -G-1	6" Round Nickel Bronze Funnel 4x9" Oval Cast Iron Funnel 4x9" Oval Nickel Bronze Funnel	834.50 564.50 1,164.00

#### FD-1100-L

#### Floor Drain with Heavy Duty Square Stainless Steel Strainer

Model Number	Weight Lbs.	Str. Size	Outlet Size	Strainer	List Price
FD-1292, 3, 4-PR5	13	5"(127)	2, 3, 4"	stainless steel	\$929.00
FD-1292, 3, 4-PR6	15	6"(152)	2, 3, 4"	stainless steel	1,046.00
FD-1292, 3, 4-PR7	17	7"(178)	2, 3, 4"	stainless steel	1,388.00
FD-1292, 3, 4-PR8	20	8"(203)	2, 3, 4"	stainless steel	1,973.00



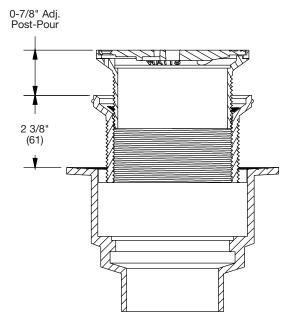


#### **Chart A**

Strainer Size	Min.	Max.	Load Rating	Free Area Sq. In			
5"(127)	1 1/2"(38)	3 1/4"(83)	MD	6 1/16"(154)			
6"(152)	1 1/2"(38)	3 1/4"(83)	LD	10 3/4"(273)			
7"(178)	1 9/16"(40)	3 5/16"(84)	LD	13 1/4"(337)			
8"(203)	1 11/16"(43)	3 7/16"(87)	MD	19"(483)			



Pipe Size	Std. No Hub	P Push On	60/61 PVC/ ABS
2"(51)	4 1/2"(114)	5 1/2"(140)	4"(102)
3"(76)	4 1/2"(114)	5 1/2"(140)	4"(102)
4"(102)	4 3/4"(121)	5 1/2"(140)	4"(102)



Options f	or FD-1290-PR Series				
Suffix	Description	List Price	Suffix	Description	List Price
None	No Hub Outlet	No Add	-15	Strainer Extension (DD-50)	\$189.00
Р	Push-On Outlet	No Add	-F4-50	4" Round Cast Iron Funnel	239.50
T	Threaded Outlet	\$108.00	-F4-1	4" Round Nickel Bronze Funnel	571.00
Χ	Inside Caulk	No Add	-F6-1	6" Round Nickel Bronze Funnel	834.50
None	6" Outlet No Hub Only	161.00	-G-50	4x9" Oval Cast Iron Funnel	564.50
-7	Trap Primer Tapping	No Add	-G-1	4x9" Oval Nickel Bronze Funnel	1,164.00
-8	Ball Float Backwater Valve (2, 3, 4" Only)	503.50			
-13	Galvanized Body	261.00			



#### FD-1290-PR-60 Pronto!® PVC Adjustable Floor Drain w/Integrated Level

Model Number	Weight Lbs.	Str. Size	Outlet Size	Strainer	List Price
FD-1292, 3, 4-PR5-60	4	5"(127)	2, 3, 4"	stainless steel	\$690.50
FD-1292, 3, 4-PR6-60	5	6"(152)	2, 3, 4"	stainless steel	838.00
FD-1292, 3, 4-PR7-60	6	7"(178)	2, 3, 4"	stainless steel	1,188.00
FD-1292, 3, 4-PR8-60	7	8"(203)	2, 3, 4"	stainless steel	1,840.00



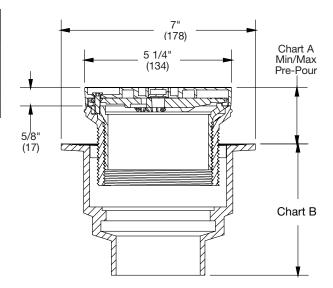
#### PATENTED

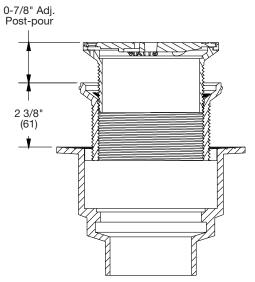
#### Chart A

Strainer Size	Min.	Max.	Load Rating	Free Area Sq. In
5"(127)	1 1/2"(38)	3 1/4"(83)	MD	6 1/16"(154)
6"(152)	1 1/2"(38)	3 1/4"(83)	LD	10 3/4"(273)
7"(178)	1 9/16"(40)	3 5/16"(84)	LD	13 1/4"(337)
8"(203)	1 11/16"(43)	3 7/16"(87)	MD	19"(483)

#### **Chart B**

Pipe Size	60 PVC
2"(51)	4 1/2"(114)
3"(76)	4 1/2"(114)
4"(102)	4 1/2"(114)





Options for	FD-1290-PR-60 Series				
Suffix	Description	List Price	Suffix	Description	List Price
-7	Trap Primer Tapping	No Add	-G-1	4x9" Oval Nickel Bronze Funnel	\$1,107.00
-8	Ball Float Backwater Valve	\$503.50			
-61	ABS Body w/Socket Outlet	135.00			
-F4-50	4" Round Cast Iron Funnel	239.50			
F4-1	4" Round Nickel Bronze Funnel	571.00			
-F6-1	6" Round Nickel Bronze Funnel	834.50			
-G-50	4x9" Oval Cast Iron Funnel	564.50			
-15	Strainer Extension (DD-50)	189.00			

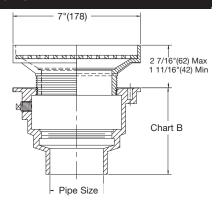
#### **On-Grade Floor Drains with Stainless Steel Strainers**

#### FD-1200-ER Floor Drain with Stainless Steel Extended Rim Strainer

Model Number	Weight (lbs.)	Str. Size	Pipe Size	Strainer	List Price
FD-1202,3,4-ER7	11	7"	2,3,4"	stainless steel	\$1,624.00



Pipe Size	No Hub	Push On	PVC/ ABS
2"	4 3/4"	5 1/2"	4"
3"	4 3/4"	5 1/2"	4"
4"	4 3/4"	5 1/2"	4"



7"(178) Strainer Size

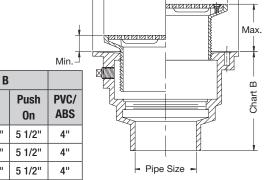
#### FD-1200-L Floor Drain with Heavy Duty Square Stainless Steel Strainer

Model Number	Weight (lbs.)	Str. Size	Pipe Size	Strainer	List Price
FD-1202,3,4-L5	10	5x5""	2,3,4"	stainless steel	\$1,079.00
FD-1202,3,4-L6	14	6x6"	2,3,4"	stainless steel	1,346.00
FD-1202,3,4-L8	16	8x8"	2,3,4"	stainless steel	1,722.00



Chart A						
Strainer	Min.	Max.				
5"x5"	1 1/2"	2 5/16"				
6"x6"	1 1/2"	2 5/16"				
8"x8"	3/4"	2 3/4"				

			Min. <sup>⊥</sup>			
	Chart B					
Pipe Size	No Hub	Push On	PVC/ ABS			
2"	4 3/4"	5 1/2"	4"			
3"	4 3/4"	5 1/2"	4"			
4"	4 3/4"	5 1/2"	4"			



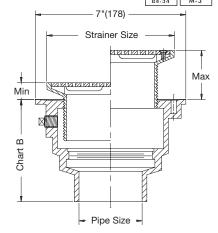
#### FD-1200-M Floor Drain with Square Stainless Steel Strainer

Model Number	Weight (lbs.)	Str. Size	Pipe Size	Strainer	List Price
FD-1202,3,4-M5	10	5"x5"	2,3,4"	stainless steel	\$986.50
FD-1202,3,4-M6	12.5	6"x6"	2,3,4"	stainless steel	1,346.00
FD-1202,3,4-M8	16	8"x8"	2,3,4"	stainless steel	1,570.00



Chart A					
Strainer	Min.	Max.			
5"x5"	1 1/2"	2 5/16"			
6"x6"	1 1/2"	2 5/16"			
8"x8"	1 1/2"	2 3/4"			

Pipe Size	No Hub	Push On	PVC/ ABS
2"	4 3/4"	5 1/2"	4"
3"	4 3/4"	5 1/2"	4"
4"	4 3/4"	5 1/2"	4"



Options for FD-1200 Series:								
Suffix	Description	List Price	Suffix	Description	List Price			
None	No Hub	No Add	-28	304SS Body & Collar w/BW Connection (No Hub only)	\$1,215.00			
Р	Push-On Outlet	No Add	-60	PVC Body w/Socket Outlet	No Add			
Χ	Inside Caulk	No Add	-61	ABS Body w/Socket Outlet	No Add			
-5	Sediment Bucket	\$144.50	-F4-3	4" Round SS Funnel	730.00			
-6	Vandal Proof	72.75	-F4-50	4" Round Cast Iron FUnnel	239.50			
-7	Trap Primer Tapping	No Add	-F4-1	4" Round Nickel Bronze Funnel	571.00			
-8	Ball Float Backwater Valve (2,3,4" Only)	503.50	-F6-1	6" Round Nickel Bronze Funnel	834.50			
-13	Galvanized Body	261.00	-G-50	4x9" Oval Cast Iron Funnel	564.50			
-15	Strainer Extension (DD-50)	189.00	-G-1	4x9" Oval Nickel Bronze Funnel	1.164.00			

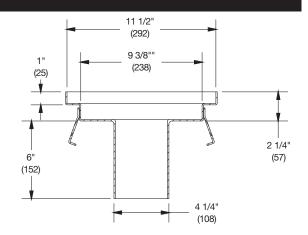


# **Channel Drains/Accessories**

#### TD-300

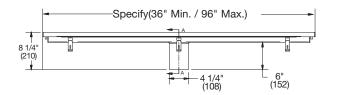
#### **Elevator Channel Drain**

Model Number	Size	EDP Number	Grate	List Price
TD-324	24"	8189398	stainless steel	\$6,719.00
*TD-336	36"	8189211	stainless steel	10,078.00
*TD-342	42"	8189377	stainless steel	11,752.00
*TD-348	48"	8189779	stainless steel	13,262.00
*TD-360	60"	8189780	stainless steel	14,602.00
*TD-396	96"	8189375	stainless steel	26,865.00
Special Order: Ad	\$3,072.00			





Options for TD-300:				
Suffix	Description	List Price		
-06	6"(152) No Hub Outlet	\$533.50		

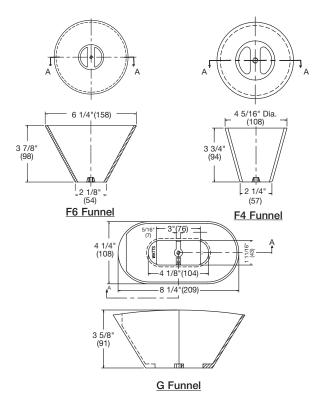


#### **FD-Funnels**

#### **Bolt-On Funnels**

Model Number	EDP#	Size	Material	List Price
F4-50	8135668	4" Round	cast iron	\$239.50
F4-1	8135666	4" Round	nickel bronze	571.50
F4-3	8187293	4" Round	stainless steel	731.00
F6-1	8135671	6" Round	nickel bronze	834.50
G-50	8141444	4x9" Oval	cast iron	565.50
G-1	8141441	4x9" Oval	nickel bronze	1,164.00
G-3	8141443	4x9" Oval	stainless steel	1,455.00







# **Sanitary Floor Sinks**

#### **Table Of Contents**

- Pictorial Index
- Recommendations
- Floor Sink Selection Factors

**Materials** 

**Pipe Connections** 

**Load Ratings** 

**Design Considerations** 

**Commonly Specified Options** 

**Option Configurations** 

• Typical Installations



# **Sanitary Floor Sinks**

#### **Pictorial Index**



**FS-700** 8" Round x 3" Deep



**FS-710** 8" Square x 6" Deep



FS-720 8" Round x 6" Deep



**FS-730** 12" Square x 6" Deep



**FS-740** 12" Square x 8" Deep



FS-750 12" Square x 10" Deep



FS-760 12" Round x 8" Deep



FS-770 4"X8" Rectangular X 4" Deep



FS-780 Stainless Steel 12" Square x 6" Deep



**FS-790** Stainless Steel 12" Square x 8" Deep



FS-800 Can Wash Sink



FS-850 16" Square x 12" Deep



**FS-900** 12"x 24"x17" Deep



#### Recommendations

Watts Sanitary Floor Sinks are recommended for indirect waste reception, generally in food handling or preparation areas. Sanitary floor sinks are constructed of porcelain enamel coated cast iron, or type 304 stainless steel. The smooth interior and rounded corners eliminate areas where pockets of waste and bacteria might otherwise accumulate.

### Floor Sink Selection Factors

### **Materials**

#### Porcelain enamel coated cast iron

White, glasslike inorganic coating common in sanitary plumbing applications. Corrosion proof and easy to clean, in compliance with strict sanitation standards. Stainless steel

14 ga. in accordance with ASTM-351-Grade CF8 (Type 304) standard specification. Highly durable and resistant to corrosion.

#### **PVC**

Standard sch. 40 PVC, corrosion resistant, for direct solvent weld connection.

### **Pipe Connections**

#### No hub (standard)

Butt connection using a no hub or neoprene coupling. Suitable for cast iron, plastic, and most other piping applications.

ASTM C-564 gasket connection, with pipe stop. Suitable for no hub or service weight cast iron, sch. 40 plastic, and steel pipe. Not recommended for above grade.

#### Inside caulk

Used for lead and oakum joints, pipe is inserted through a caulk ring on the drain outlet.

### Load Ratings

Floor sinks are not designed for traffic, and generally should not be specified in areas where traffic may occur. Please consult Watts technical support before specifying Sanitary Floor Sinks in an area subject to foot or other traffic.

### **Design Considerations**

#### Porcelain grating

Porcelain floor sink grates are specifically designed to maximize flow through the grate.

Note: Porcelain grating is slippery and unstable, and cannot accept any foot or other traffic.

#### Above grade installation

Above grade floor sinks must be specified with a flange (option -F) to prevent water from seeping around the sink, and leaking through the floor. If the floor is properly waterproofed with a membrane, option -FC (flange and clamp) should be specified.



### Floor Sink Selection Factors

### **Commonly Specified Options**

#### -F Flange with Weepholes

Anchors the sink in above grade applications. Water seeping around the outside of the sink will stop at the flange, and return to the sink through the weepholes.

#### -FC Flange with Weepholes and Flashing Clamp

Flange and flashing clamp secure a waterproofing membrane in above grade applications.

### -1 Nickel Bronze Rim & Grate

Finished area top assembly for porcelain enamel coated sinks.

#### -3 Stainless Steel Rim & Grate

Finished area top assembly for porcelain enamel coated sinks.

#### -5 Sediment Bucket

Catches debris at the drain to prevent it from collecting and blocking the p-trap.

#### -6 Vandal Proof

Grate secured with Allen Head screws. Security screws (Torx and Pin, Allen and Pin) may be specified for high security applications.

#### -7 Trap Primer Tapping

Plugged 1/2" threaded inlet on drain body, for connection to trap primer valve (see Watts #LFTP300-DR).

#### -9 Hinged Grate

Available on square top floor sinks with optional nickel bronze (-1) or stainless steel (-3) top assemblies. Provides easy access to sediment buckets and drain lines requiring regular maintenance.

### -21 Secondary Strainer

Fits in bottom of drain body, secondary protection against debris that bypasses sediment bucket.

#### -33 Less Grate

Grate removed for indirect waste reception.

#### -128 Grate with 2-1/2" Center Opening

For indirect waste line.

#### -150 1/2 Grate

Commonly specified under refrigeration cases. Receives indirect waste from back side, while grate covers exposed area.

#### -175 3/4 Grate

For indirect waste line.

#### -F4-1, -F6-1 Round Funnels

4" or 6" dia. nickel bronze round funnels to accept single condensate lines. Bolt supplied to attach funnel through underside of grate.

#### -G-1 Oval Funnel

4"x9" nickel bronze oval funnel, to accept multiple condensate lines. Bolt supplied to attach funnel through underside of grate.

#### **-US Buy American Compliant**

Product will be supplied with minimum 51% domestic content, in compliance with FAR 52.225-9 Buy American Act.

### **Option Configurations**



-5 Sediment Bucket



-175 3/4 Grate



-33 Less Grate



-F4-1 NB Round Funnel



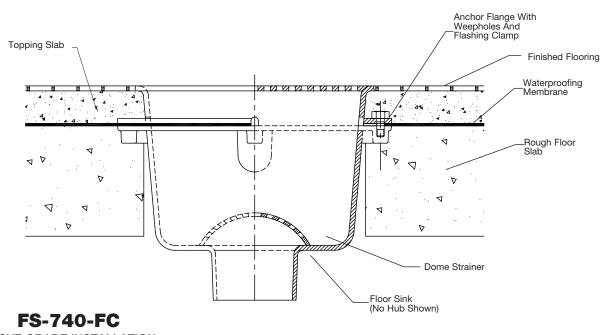
-150 1/2 Grate



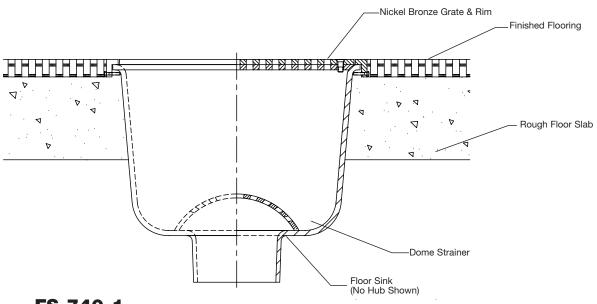
-G-1 NB Oval Funnel



### **Typical Installations**



ABOVE GRADE INSTALLATION



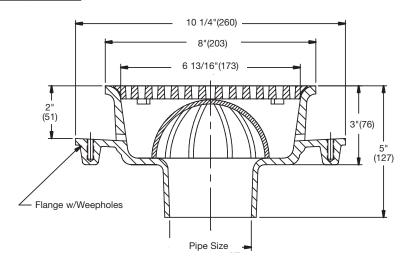
FS-740-1 ON GRADE INSTALLATION

## FS-700

# 8" Round x 3" Deep Sanitary Floor Sink

Model Number	Weight (lbs.)	Top Size	Outlet Size	Тор	List Price
FS-702, 3, 4	14	8" Round	2,3,4"	porcelain	\$1,831.00
FS-702, 3, 4-1	20	8" Round	2,3,4"	nickel bronze	2,405.00





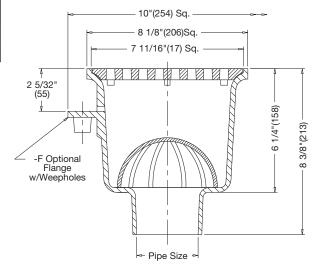
Suffix	Description	List Price	Suffix	Description	List Pric
None	No Hub	No Add	-150	1/2 Grate	No Ad
Р	Push-On Outlet	No Add	-175	3/4 Grate	No Ad
FC	Flange w/Weepholes & Flashing Clamp	\$249.50	-F4-1	4" Round Nickel Bronze Funnel	\$571.0
-5	Sediment Bucket	297.00	-F6-1	6" Round Nickel Bronze Funnel	834.5
-6	Vandal Proof (-1 Ony)	102.50	-G-1	4x9" Oval Nickel Bronze Funnel	1,164.0
-7	Trap Primer Tapping	256.50			
-9	Hinged Grate (FS-710-1, -3 Only)	469.00			
-21 -33	Secondary Strainer Less Grate	90.50 -346.00			



## FS-710 8" Square x 6" Deep Sanitary Floor Sink

Model Number	Weight (lbs.)	Top Size	Outlet Size	Тор	List Price
FS-712, 3, 4	20	8" Sq.	2,3,4"	porcelain	\$2,097.00
FS-712, 3, 4-1	20	8" Sq.	2,3,4"	nickel bronze	2,672.00

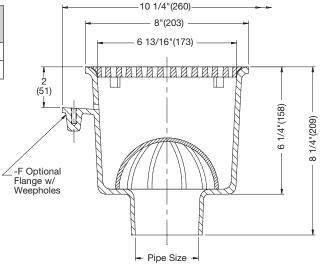




# FS-720 8" Round x 6" Deep Sanitary Floor Sink

Model Number	Weight (lbs.)	Top Size	Outlet Size	Тор	List Price
FS-722, 3, 4	16	8" Round	2,3,4"	porcelain	\$1,925.00
FS-722, 3, 4-1	16	8" Round	2,3,4"	nickel bronze	2,499.00





Options '	for FS-710/720 Series				
Suffix	Description	List Price	Suffix	Description	List Price
None	No Hub	No Add	-21	Secondary Strainer	\$90.50
P	Push-On Outlet	No Add	-33	Less Grate	-346.00
Χ	Inside Caulk Outlet	No Add	-150	1/2 Grate	No Add
-F	Flange w/Weepholes	\$247.00	-175	3/4 Grate	No Add
-FC	Flange w/Weepholes & Flashing Clamp	496.00	-F4-1	4" Round Nickel Bronze Funnel	571.00
-3	Stainless Steel (Rim & Grate) (FS-710 Only)	787.00	-F6-1	6" Round Nickel Bronze Funnel	834.50
-5	Sediment Bucket	296.50	-G-1	4x9" Oval Nickel Bronze Funnel	1,164.00
-6	Vandal Proof (-1,-3 Only)	102.50			
-7	Trap Primer Tapping	256.50			
-9	Hinged Grate (FS-710-1, -3 Only)	469.00			

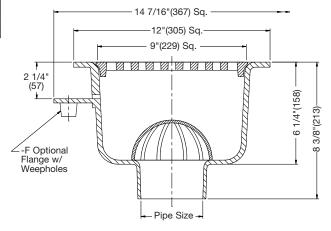


### FS-730

## 12" Square x 6" Deep Sanitary Floor Sink

Model Number	Weight (lbs.)	Top Size	Outlet Size	Тор	List Price
FS-732, 3, 4	32	12" Sq.	2,3,4"	porcelain	\$2,820.00
FS-732, 3, 4-1	32	12" Sq.	2,3,4"	nickel bronze	3,820.00



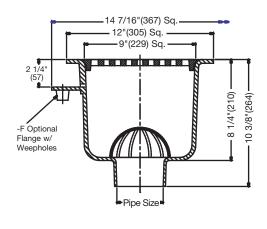


### FS-740

### 12" Square x 8" Deep Sanitary Floor Sink

Model Number	Weight (lbs.)	Top Size	Outlet Size	Тор	List Price
FS-742, 3, 4	34	12" Sq.	2,3,4"	porcelain	\$2,968.00
FS-742, 3, 4-1	34	12" Sq.	2,3,4"	nickel bronze	3,969.00





Options f	Options for FS-730 / FS-740 / FS-750 Series								
Suffix	Description	List Price	Suffix	Description	List Price				
None	No Hub	No Add	-9	Hinged Grate (-1, -3 Only)	\$469.00				
Р	Push-On Outlet	No Add	-21	Secondary Strainer	90.50				
Χ	Inside Caulk Outlet	No Add	-33	Less Grate	-346.00				
-F	Flange w/Weepholes	\$516.50	-128	Grate with 2 1/2" Center Opening	239.50				
-FC	Flange w/Weepholes & Flashing Clamp	774.00	-150	1/2 Grate	No Add				
-3	Stainless Steel (Rim & Grate)	1,198.00	-175	3/4 Grate	No Add				
-5	Sediment Bucket	425.50	-F4-1	4" Round Nickel Bronze Funnel	571.00				
-6	Vandal Proof (-1,-3 Only)	102.50	-F6-1	6" Round Nickel Bronze Funnel	834.50				
-7	Trap Primer Tapping	256.50	-G-1	4x9" Oval Nickel Bronze Funnel	1,164.00				

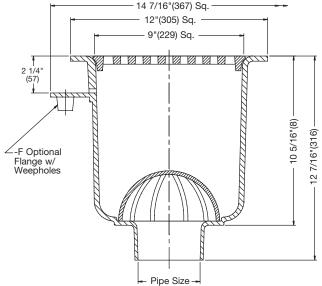


### FS-750

## 12" Square x 10" Deep Sanitary Floor Sink

Model Number	Weight (lbs.)	Top Size	Outlet Size	Тор	List Price
FS-752, 3, 4	36	12" Sq.	2,3,4"	porcelain	\$3,123.00
FS-752, 3, 4-1	36	12" Sq.	2,3,4"	nickel bronze	4,126.00





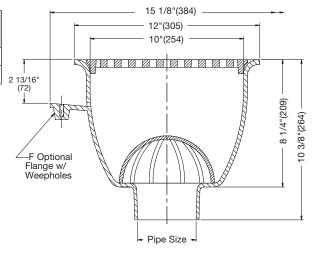
Options See Pg. 76

### FS-760

### 12" Round x 8" Deep Sanitary Floor Sink

Model Number	Weight (lbs.)	Top Size	Outlet Size	Тор	List Price
FS-762, 3, 4	32	12" Round	2,3,4"	porcelain	\$2,056.00
FS-762, 3, 4-1	32	12" Round	2,3,4"	nickel bronze	\$3,024.00





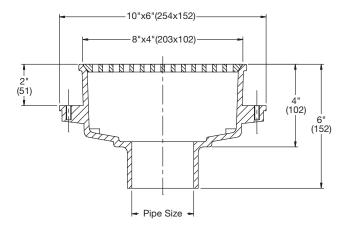
Options f	Options for FS-760 Series:								
Suffix	Description	List Price	Suffix	Description	List Price				
None	No Hub	No Add	-21	Secondary Strainer	\$90.50				
Р	Push-On Outlet	No Add	-33	Less Grate	-346.00				
-F	Flange w/Weepholes	\$516.50	-150	1/2 Grate	No Add				
-FC	Flange w/Weepholes & Flashing Clamp	774.00	-175	3/4 Grate	No Add				
-5	Sediment Bucket	425.50	-F4-1	4" Round Nickel Bronze Funnel	571.00				
-6	Vandal Proof (-1,-3 Only)	102.50	-F6-1	6" Round Nickel Bronze Funnel	834.50				
-7	Trap Primer Tapping	256.50	-G-1	4x9" Oval Nickel Bronze Funnel	1,164.00				



### FS-770 8" x 4" x4" Deep Sanitary Floor Sink

Model Number	Weight (lbs.)	Top Size	Outlet Size	Тор	List Price
FS-772, 3,	16	4"x8"	2,3"	porcelain	\$2,097.00
FS-772, 3-1	16	4"x8"	2,3"	nickel bronze	2,601.00



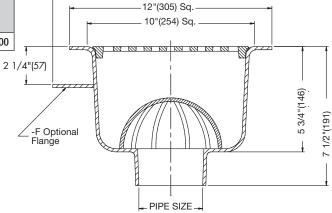


Options for	Options for FS-770 Series:								
Suffix	Description	List Price	Suffix	Description	List Price				
None	No Hub	No Add	-33	Less Grate	\$-346.00				
Р	Push-On Outlet	No Add	-150	1/2 Grate	No Add				
-FC	Flashing Clamp	\$244.50	F4-1	4" Round Nickel Bronze Funnel	571.00				
-5	Sediment Bucket	297.00	-F6-1	6" Round Nickel Bronze Funnel	834.50				
-6	Vandal Proof (-1, Only)	102.50	-G-1	4x9" Oval Nickel Bronze Funnel	1,164.00				
-7	Trap Primer Tapping	256.50							

## FS-780 12" Square x 6" Deep Sanitary Floor Sink

Model Number	Weight (lbs.)	Top Size	Outlet Size	Тор	List Price
FS-782, 3, 4	16	12" Sa.	2.3.4"	stainless steel	\$4.964.00





14"(356) Sq.

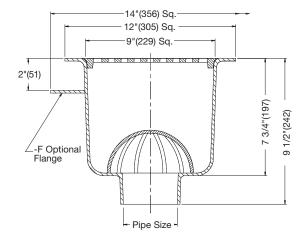
Options for	Options for FS-780 Series:							
Suffix	Description	List Price	Suffix	Description	List Price			
None	No Hub	No Add	-33	Less Grate	\$-1,502.00			
Р	Push-On Outlet	No Add	-150	1/2 Grate	No Add			
-F	Flange w/Weepholes	\$730.00	-175	3/4 Grate	No Add			
-FC	Flange w/Weepholes & Flashing Clamp	1,372.00	-F4-1	4" Round Nickel Bronze Funnel	571.00			
-5	Sediment Bucket	551.50	-F6-1	6" Round Nickel Bronze Funnel	834.50			
-6	Vandal Proof	850.50	-G-1	4x9" Oval Nickel Bronze Funnel	1,164.00			
-21	Secondary Strainer	90.50						

### FS-790

## 12" Square x 8" Deep Stainless Steel Sanitary Floor Sink

Model Number	Weight (lbs.)	Top Size	Outlet Size	Тор	List Price
FS-792, 3, 4	18	12" Sq.	2,3,4"	stainless steel	\$5,191.00





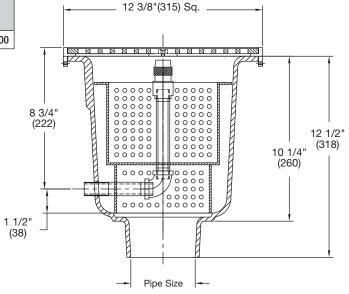
### FS-800

### **Sanitary Can Wash**

Model Number	Weight (lbs.)	Top Size	Outlet Size	Тор	List Price
FS-804	39	12" Sq.	4"	nickel bronze	\$5,661.00

# **Options for FS-800 Series**

Suffix	Description	List Price
-6	Vandal Proof	\$92.75



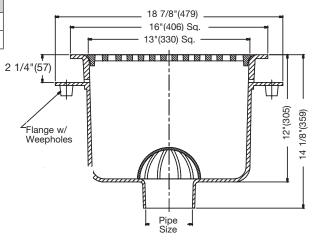
Options f	Options for FS-780 and FS-790 Series:						
Suffix	Description	List Price	Suffix	Description	List Price		
None	No Hub	No Add	-33	Less Grate	\$-1,502.00		
Р	Push-On Outlet	No Add	-150	1/2 Grate	No Add		
-F	Flange w/Weepholes	\$730.00	-175	3/4 Grate	No Add		
-FC	Flange w/Weepholes & Flashing Clamp	1,372.00	-F4-1	4" Round Nickel Bronze Funnel	571.00		
-5	Sediment Bucket	551.50	-F6-1	6" Round Nickel Bronze Funnel	834.50		
-6	Vandal Proof	850.50	-G-1	4x9" Oval Nickel Bronze Funnel	1,164.00		
-21	Secondary Strainer	90.50					



# FS-850 16" Square x 12" Deep Sanitary Floor Sink

Model Number	Weight (lbs.)	Top Size	Outlet Size	Тор	List Price
FS-854,6	150	16" Sq.	4,6"	porcelain	\$6,243.00
FS-854,6-1	150	16" Sq.	4,6"	nickel bronze	7,864.00





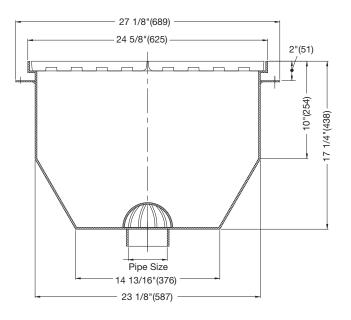
Options for I	Options for FS-850 Series									
Suffix	Description	List Price	Suffix	Description	List Price					
-FC	Flashing Clamp	\$751.50	-150	1/2 Grate	No Add					
-5	Sediment Bucket	1,103.00	-175	3/4 Grate	No Add					
-6	Vandal Proof (-1 Only)	102.50	-F4-1	4" Round NB Funnel	\$571.00					
-7	Trap Primer Tapping	256.50	-F6-1	6" Round NB Funnel	834.50					
-9	Hinged Grate	469.00	-G-1	4x9" Oval NB Funnel	1,164.00					
-33	Less Grate	-1,096.00								

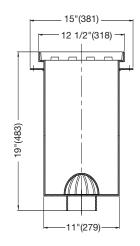
# **Sanitary Floor Receptor**

# FS-900 12" x 24" x 17" Deep Floor Receptor

Model Number	Weight (lbs.)	Top Size	Outlet Size	Тор	List Price
FS-902,3,4,6	82	12"x24"	2,3,4,6"	ductile iron	\$12,642.00
FS-902,3,4,6-1	82	12"x24"	2,3,4,6"	nickel bronze	16,179.00







Options for I	FS-900 Series				
Suffix	Description	List Price	Suffix	Description	List Price
None	No Hub	No Add	-150	1/2 Grate	No Add
P	Push-On Outlet	No Add	-175	3/4 Grate	No Add
-FC	Flashing Clamp	\$751.50	-F4-1	4" Round Nickel Bronze Funnel	\$571.00
-5	SS Sediment Bucket	2,504.00	-F6-1	6" Round Nickel Bronze Funnel	834.50
-6	Vandal Proof	102.50	-G-1	4x9" Oval Nickel Bronze Funnel	1,164.00
-33	Less Grate	-2.816.00			

# **Table Of Contents**

- Pictorial Index
- Dead Level® Features
- Design Considerations
- Gratings
- Load Classifications
- Configure & Order Dead Level
- Typical Configurations





### **Pictorial Index**



Dead Level® BK 6" Wide SS Grating w/ **Ductile Iron Frame** 



Dead Level® D 6" Wide Pre-Sloped w/Ductile Iron Frame



Dead Level® P 6" Wide Pre-Sloped w/Polypropylene Frame



**Dead Level® DX** 12" Wide Pre-Sloped w/Ductile Iron Frame



Dead Level® S 6" Wide Deck Channel For Cast in Place



Dead Level® Z 6" Wide Flanged Deck **Channel For Precast** 



Dead Level® DL-GF 6" Wide Grating w/Ductile Iron Frame



Dead Level® DLP-GF 6" Wide Grating w/Polypropylene Frame



Dead Level® DX-GF 12" Wide Grating w/Ductile Iron Frame



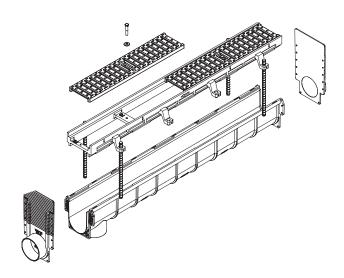
**Dead Level®Catch Basin** 6"x24"x24" & 24"x24"x24" **Catch Basins** 



## Dead Level® Features

Uniquely engineered,

Dead Level® installs and
performs like no other
trench drain system



#### **Applications**

Recommended for surface drainage in indoor or outdoor applications.

#### **Superior materials**

Chemical resistant, UV stabilized injection molded polypropylene channels. Standard ductile iron frames for heavy traffic, or durable polypropylene frames for moderate traffic.

#### Stability & structural strength

Channels lock longitudinally outside of the structural frame, and cannot pinch or fold in with the concrete pour. Concentrated and dynamic loads transfer directly from the frame to the slab, protecting channels from stress and loading failure.

#### Frame anchored design

Support anchors tie directly to the structural frame, not the channels. Straight, level installations are easily accomplished, with less risk of channel floating.

#### **Solid connections**

Flanged channel, end cap, and frame connections create proper joints and alignment. Pre-molded no hub outlets guarantee a solid connection to discharge piping.

#### Short & corner/tee sections

1' straight and combination corner/tee sections add flexibility on uneven runs, while eliminating difficult field cutting operations.

#### **Maximum flow**

.7% sloped channels, with radiused bottom and smooth interior generate maximum hydraulic flow.

### **Gratings for diverse commercial applications**

Ductile iron, stainless steel, galvanized, polypropylene, fiberglass, and bronze gratings available to meet DIN 19580 Load Classifications A through F. Check product specifications for heel proof and ADA requirements.

#### **Shipped with construction covers**

Time-saving construction covers protect the grating, and keep channels free of debris during construction.

### **Design Considerations**

#### Traffic

Vehicular or equipment traffic requires higher load classifications, depending upon the specific type of loading. In general, non-pneumatic wheels and high velocity traffic create the heaviest loads. Trench drains subject to pedestrian traffic may require heel proof or ADA compliant grating. Polypropylene grating should be specified in areas with barefoot traffic, particularly around swimming pools, where chlorine can attack stainless steel grating.

#### Flow & Outlets

Specific flow calculations are typically used for outdoor trench drain. Indoors, flushing is usually of primary concern, particularly in sanitary environments. Pre-sloped trench drain is designed to be self-flushing, although minimal flows or long travel to an outlet will reduce flushing action. A general recommendation is minimum one outlet every 80' outdoors, every 100' indoors.

### **Catch Basins**

Catch basins should be used as a point to trap debris, transition flow from the trench drain to discharge piping, or as a junction box receiving multiple runs.

#### Cosmetics

Any cast iron or ductile iron surface should be expected to show rust, even with an applied coating. Metal grating specified in a high visibility area should be galvanized or stainless steel. Optional galvanized or stainless steel frame guards are specified to match the frame to the grating, and maintain a uniform appearance.

\* See Watts Dead Level® Trench Drains catalogue for complete information.



### Grating



**Ductile Iron** 

8187063 DLG-DI12 12" 8187307 DLG-DI 24"



Galvanized Steel Slotted

8187346 DLG-GS12 12" 8187309 DLG-GS 48" 8187366 DLG-GS24 24" 8188706 DLG-GS36 36"



**Galvanized Steel Perforated** 

8187347 DLG-GP12 12" 8187312 DLG-GP 48" 8187358 DLG-GP24 24" 8188705 DLG-GP36 36"



Stainless Steel Slotted

8187348 DLG-SS12 12" 8187308 DLG-SS 48" 8187368 DLG-SS24 24"



Stainless Steel Perforated

8187349 DLG-SP12 12" 8189435 DLG-SP40 40" 8187369 DLG-SP24 24" 8188707 DLG-SP36 36"



Polypropylene Composite

8187370 DLG-PP12 12" 8187030 DLG-PP 24"



**Decorative Bronze** 

8187425 DLG-BR 24"

8188708 DLG-SS36 36"



Galvanized Ductile Iron

8187989 DLG-GDI12 12"



**Ductile Iron ADA** 

8187611 DLG-DI12-ADA 8187430 DLG-DI-ADA

12" 24"



Solid Cast Iron


8185967 DLG-SCI 24"



Stainless Steel Brickslot


8189419 DLG-BK12 12" 8189003 DLG-BK24 24" 8189004 DLG-BK 48"

## Grating



Reinforced Galvanized Steel Slotted

8187350 DLG-RGS12 12" 8188720 DLG-RGS36 36" 8187367 DLG-RGS24 24" 8187314 DLG-RGS 48"




Reinforced Galvanized Steel Perforated

8187351 DLG-RGP12 12" 8188722 DLG-RGP36 36" 8187406 DLG-RGP24 24" 8187316 DLG-RGP 48"



Reinforced Stainless Steel Slotted

8187352 DLG-RSS12 12" 8188721 DLG-RSS36 36" 8187377 DLG-RSS24 24" 8187315 DLG-RSS 48"



Reinforced Stainless Steel Perforated

8187353 DLG-RSP12 12" 8188723 DLG-RSP36 36" 8187382 DLG-RSP24 24" 8187317 DLG-RSP 48"



### **Load Classifications**

# DIN 19580 / EN 1433 Load Classifications

#### Description **Load Class**



A Pedestrian areas, pavements, bicycle lanes, square, yard improvements, individual construction.



**B** Individual construction, private garages, gardens and parks, artificial landscape, private car parks.



c Pedestrian areas, waysides, parking areas, garages, car service stations, territory improvements.

### **Load Class**

### Description



**D** Fuel filling stations, car washes, industrial areas, transport terminals, roads and automobile enterprises.



E Airports, highways, industrial companies, ports, fuel filling stations, transport terminals and storage



Airport runways, industrial areas, transport terminals, structures with extreme loads on the road surface.

Grating	Grating	Std.	DIN	ANSI	H-20	ADA	Heel	Open
Suffix	Desc.	Length	Class	Class	Compliant	Compliant	Proof	Area
BR	Decorative Bronze	24"	В	MD	N	Υ	Υ	30%
DI	Ductile Iron	24"	C*	HD*	N	N	N	30%
DI-ADA	Ductile Iron ADA	24"	C*	HD*	N	Υ	Υ	25%
GDI	Galvanized Ductile Iron	24"	C*	HD*	N	N	N	30%
PP	Polypropylene	24"	С	MD	N	Υ	Υ	15%
GP	Galvanized Perforated	48"	Α	LD	N	Υ	Υ	15%
GS	Galvanized Slotted	48"	Α	LD	N	Υ	N	12%
RGP	Reinforced Galvanized Perforated	48"	C*	HD*	N	Υ	Υ	15%
RGS	Reinforced Galvanized Slotted	48"	C*	HD*	N	Υ	Υ	30%
SP	Stainless Steel Perforated	48"	Α	LD	N	Υ	Υ	15%
SS	Stainless Steel Slotted	48"	Α	LD	N	Υ	Υ	12%
RSP	Reinforced Stainless Steel Perforated	48"	C*	HD*	N	Υ	Υ	15%
RSS	Reinforced Stainless Steel Slotted	48"	C*	HD*	N	Υ	Υ	30%
SCI	Solid Cast Iron	24"	C*	HD*	N	Υ	Υ	0%

<sup>\*</sup>Load Class E / ANSI Class XHD with Frame Guards

### Dead Level D, S, Z - Ductile Iron Frame 6" Wide

BR	Decorative Bronze	24"	В	MD	N	Υ	Υ	30%
DI	Ductile Iron	24"	F	SD	Υ	N	N	30%
DI-ADA	Ductile Iron ADA	24"	F	SD	Y	Υ	Υ	25%
GDI	Galvanized Ductile Iron	24"	F	SD	Υ	N	N	30%
PP	Polypropylene	24"	С	MD	N	Υ	Υ	15%
GP	Galvanized Perforated	48"	Α	LD	N	Υ	Υ	15%
GS	Galvanized Slotted	48"	Α	LD	N	Υ	N	12%
RGP	Reinforced Galvanized Perforated	48"	E	XHD	Υ	Υ	Υ	15%
RGS	Reinforced Galvanized Slotted	48"	E	XHD	Y	Υ	Υ	30%
SP	Stainless Steel Perforated	48"	Α	LD	N	Υ	Υ	15%
SS	Stainless Steel Slotted	48"	Α	LD	N	Υ	Υ	12%
RSP	Reinforced Stainless Steel Perforated	48"	E	SD	Υ	Υ	Υ	15%
RSS	Reinforced Stainless Steel Slotted	48"	E	SD	Υ	Υ	Υ	30%
SCI	Solid Cast Iron	24"	F	SD	Υ	Υ	Υ	0%



## **Load Classifications**

# DIN 19580 / EN 1433 Load Classifications

### Load Class Description



A Pedestrian areas, pavements, bicycle lanes, square, yard improvements, individual construction.



**B** Individual construction, private garages, gardens and parks, artificial landscape, private car parks.



C Pedestrian areas, waysides, parking areas, garages, car service stations, territory improvements.

### Load Class Description



D Fuel filling stations, car washes, industrial areas, transport terminals, roads and automobile enterprises.



E Airports, highways, industrial companies, ports, fuel filling stations, transport terminals and storage terminals.



**F** Airport runways, industrial areas, transport terminals, structures with extreme loads on the road surface.

### Dead Level DX - Ductile Iron Frame 12" Wide

Grating	Grating	Std.	DIN	ANSI	H-20	ADA	Heel	Open
Suffix	Desc.	Length	Class	Class	Compliant	Compliant	Proof	Area
DI	Ductile Iron	24"	F	SD	Υ	N	N	40%
DI-ADA	Ductile Iron ADA	24"	F	SD	Υ	Υ	Υ	30%
GDI	Galvanized Ductile Iron	24"	F	SD	Υ	N	N	40%
RGP	Reinforced Galvanized Perforated	24"	E	XHD	Υ	Υ	Υ	15%
RGS	Reinforced Galvanized Slotted	24"	E	XHD	Υ	Υ	Υ	30%
RSP	Reinforced Stainless Steel Perforated	24"	E	SD	Υ	Υ	Υ	15%
RSS	Reinforced Stainless Steel Slotted	24"	E	SD	Υ	Υ	Υ	30%
SDI	Solid Ductile Iron	24"	F	SD	Υ	Υ	Υ	0%

### **Catch Basins**

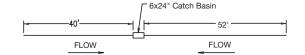
Grating	Grating	Std.	DIN	ANSI	H-20	ADA	Heel	Open
Suffix	Desc.	Length	Class	Class	Compliant	Compliant	Proof	Area
6x24x24	See Dead Level P or Dead Level D - Same as Trench Drain Grating							
24x24x24	Ductile Iron	24"	F	SD	Y	Υ	Υ	40%
24x24x24	Stainless Steel	24"	F	SD	Υ	Υ	Υ	30%



# How to Configure & Order Dead Level® Trench System

### 1. Sketch General Layout

For each separate trench configuration show length(s), position of outlet(s), direction of flow(s), and position of catch basins (if required).



### 2. Specify Frame

### **Ordering Code**

Ductile Iron	D or DX
Polypropylene	Р

### 3. Specify Length in Feet

(Do not Include Catch Basins)

Numeric

### 4. Specify Outlet

Straight Run End Outlet	EO
Straight Run Center Outlet	CO
Other Configuration	XO

### 5. Specify Grating

Ductile Iron	DI
ADA Ductile Iron	DI-ADA
Galvanized Ductile Iron	GDI
Galvanized Steel Slotted	GS
Galvanized Steel Perforated	GP
Stainless Steel Slotted	SS
Stainless Steel Perforated	SP
Reinforced Galvanized Steel Slotted	RGS
Reinforced Galvanized Steel Perforated	RGP
Reinforced Stainless Steel Slotted	RSS
Reinforced Stainless Steel Perforated	RSP
Polypropylene	PP

### 6. Specify Catch Basin

(If Required)	6x24x24" Catch Basin	B6
	24x24x24" Catch Basin	B24

### 7. Specify Frame Guards

(If Required)	Galvanized Steel	FG
	Stainless Steel	FS

### 8a. Configure Straight Run (EO or CO)

EX. P22-E0-RSS-B6-FS

P = Polypropylene Frame 22 = Trench Length in Feet

EO = End Outlet

RSS = Reinforced Stainless Steel Slotted Grates

B6 = 6x24x24" Catch Basin FS = Stainless Steel Frame Guard

# FLOW

6"x24" Catch Basin

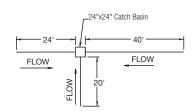
### 8b. Configure Special Run (XO)

EX. D84-X0-DI-B24

D = Ductile Iron Frame 84 = Trench Length in Feet

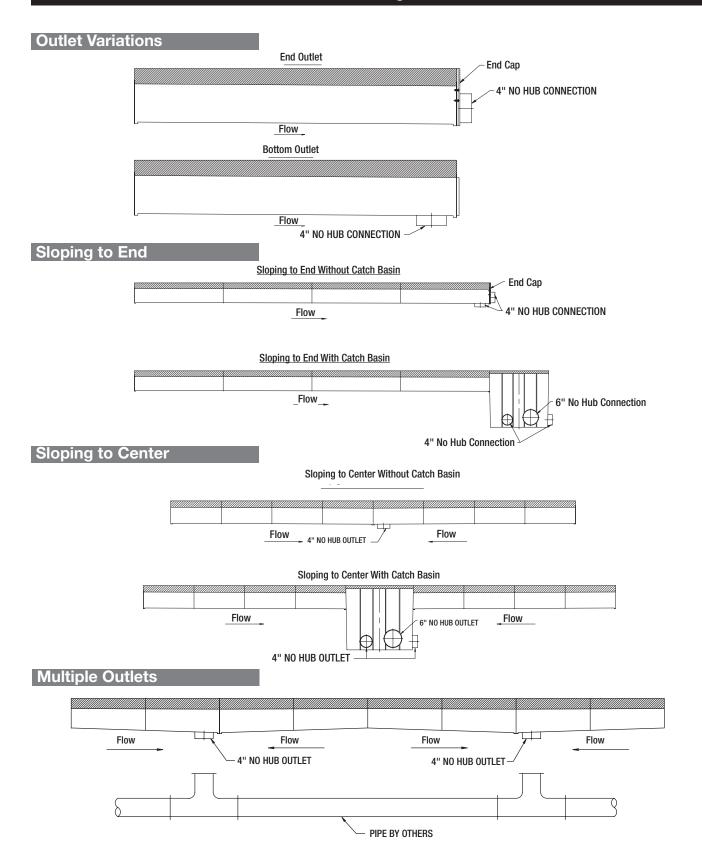
XO = Other Configuration (Provide Sketch or Describe)

DI = Ductile Iron Grates B24 = 24x24x24" Catch Basin



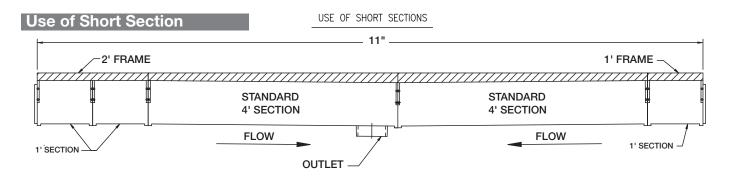


# **Standard Configurations**

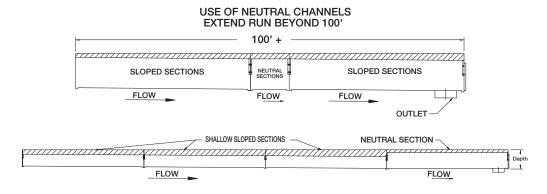


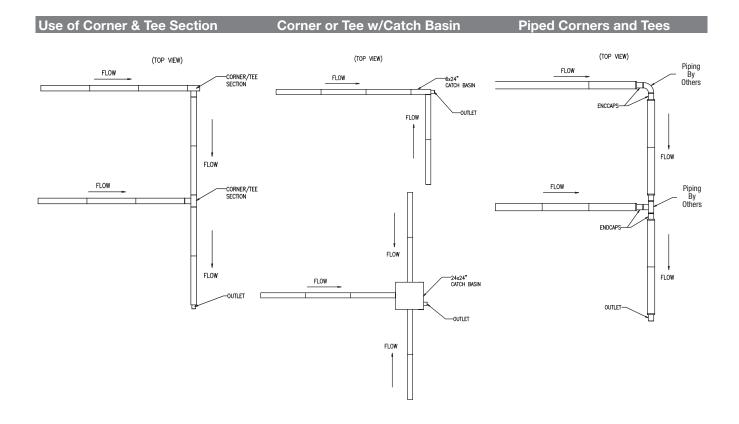


## **Special Configurations**

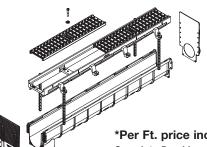


### **Use of Neutral Channels**





# Dead Level® 6" Wide Pre-Sloped Trench Drain





\*Per Ft. price includes:

Complete Dead Level® System with Channels, Frames, Grates, Lockdowns, Frame Connectors, End Caps, Construction Covers, 10 Channel Clips per run and Hardware as Required. (Additional Channel Clips may be ordered. See pricing below)

System Pricing			
Dead Level D w/Ductile Iron Frame	List Price		
Grating Type	Per Ft.*		
BK - Brickslot	\$1,158.00		
BK-AC12 Brickslot Access Cover	2,181.00		
BR - Decorative Bronze	1,160.00		
DI - Ductile Iron	850.50		
DI-ADA - ADA Ductile Iron	906.50		
GDI - Galvanized Ductile Iron	1,006.00		
GS - Galvanized Slotted	738.00		
GP - Galvanized Perforated	738.00		
FG - Fiberglass Grate	850.50		
SS - Stainless Slotted	1,092.00		
SP - Stainless Perforated	1,092.00		
RGS - HD Galvanized Slotted	867.50		
RGP - HD Galvanized Perforated	867.50		
RSS - HD Stainless Slotted	1,217.00		
RSP - HD Stainless Perforated	1,217.00		
PP - Polypropylene	738.00		
SCI - Solid Cast Iron	935.50		
LG - Less Grate	616.50		

System Pricing				
Dead Level P w/Polypropylene Frame	List Price			
Grating Type	Per Ft.*			
BK - Brickslot	\$1,036.00			
BK-AC12 Brickslot Access Cover	2,062.00			
BR - Decorative Bronze	1,013.00			
DI - Ductile Iron	702.50			
DI-ADA - ADA Ductile Iron	761.00			
GDI - Galvanized Ductile Iron	859.50			
GS - Galvanized Slotted	593.00			
GP - Galvanized Perforated	593.00			
FG - Fiberglass Grate	702.50			
SS - Stainless Slotted	946.00			
SP - Stainless Perforated	946.00			
RGS - HD Galvanized Slotted	722.00			
RGP - HD Galvanized Perforated	722.00			
RSS - HD Stainless Slotted	1,071.00			
RSP - HD Stainless Perforated	1,071.00			
PP - Polypropylene	593.00			
SCI - Solid Cast Iron	790.00			
LG - Less Grate	803.50			

Channel Clips	List Price
Order #	Each
8189227	\$10.25



Catch Basins	Description	List Price Per Ft.
CB-624D	6x24x24 Catch Basin w/DI Frame	\$2,183.00
CB-624P	6x24x24 Catch Basin w/PP Frame	2,183.00
CB-624D-T	6x24x24 Catch Basin w/DI Frame, Trash Basket	2,350.00
CB-624P-T	6x24x24 Catch Basin w/PP Frame, Trash Basket	2,350.00
CB-2424	24x24x24 Catch Basin w.DI Grate	5,997.00
CB-2424T	24x24x24 Catch Basin w/DI Grate, Trash Basket	7,197.00
CB-2424-RGS	24x24x24 Catch Basin w/Galv. Grate	11,883.00
CB-2424T-RGS	24x24x24 Catch Basin w/Galv. Grate, Trash Basket	13,085.00
CB-2424-SS	24x24x24 Catch Basin w/SS Grate	12,654.00
CB-2424T-SS	24x24x24 Catch Basin w/SS Grate, Trash Basket	14,609.00



Frame Guards	EDP	Description	List Price Per Ft.
FG-BR	8187426	Decorative Bronze	\$392.50
FG-GV	8187100	Galvanized Steel	107.00
FG-SS	8187101	Stainless Steel	318.00





# Dead Level® DX 12" Wide Pre-Sloped Trench Drain



\*Per Ft. price includes:

 $\label{lem:complete} \textbf{Complete Dead Level} \textbf{@ System with Channels, Frames, Grates, Lockdowns, Frame Connectors, End Caps, Construction Covers, and Hardware as Required.}$ 

System Pricing	
Dead Level DX w/Ductile Iron Frame Grating Type	List Price Per Ft.*
DI - Ductile Iron	\$1,841.00
DI-ADA - ADA Ductile Iron	1,962.00
GDI - Galvanized Ductile Iron	2,181.00
RGP - HD Galvanized Perforated	1,921.00
RGS - HD Galvanized Slotted	1,921.00
RSP - HD Stainless Perforated	2,643.00
RSS - HD Stainless Slotted	2,643.00
SDI - Solid Ductile Iron	2,050.00
LG - Less Grate	1,268.00



Catch Basins	Description	List Price Per Ft.
CB-2424	24x24x24 Catch Basin w/DI Grate	\$5,997.00
CB-2424T	24x24x24 Catch Basin w/DI Grate, Trash Basket	7.197.00
CB-2424-RGS	24x24x24 Catch Basin w/Galvanized Grate	11,883.00
CB-2424T-RGS	24x24x24 Catch Basin w/Galvanized Grate, Trash Basket	13,085.00
CB-2424-SS	24x24x24 Catch Basin w/SS Grate	12,654.00
CB-2424T-SS	24x24x24 Catch Basin w/SS Grate, Trash Basket	14,609.00



Frame Guards	EDP	Description	List Price Per Ft.	
-FGX-GV	8187690	Galvanized Steel	\$107.00	
-FGX-SS	8187691	Stainless Steel	318.00	




# **Dead Level® Deck Channels**

# Dead Level® S

# 6" Wide Deck Channel For Cast in Place

System Pricing	
Grating Type	List Price Per Ft.*
BK - Brickslot	\$1,158.00
BK-AC12 Brickslot Access Cover	2,181.00
BR - Decorative Bronze	1,160.00
DI - Ductile Iron	850.50
DI-ADA Ductile Iron ADA	908.50
GDI Galvanized Ductile Iron	1,006.00
GP Galvanized Perforated	738.00
GS Galvanized Slotted	738.00
FG Fiberglass Grate	850.50
SP Stainless Steel Perforated	1,092.00
SS Stainless Steel Slotted	1,092.00
RGP Reinforced Galvanized Perforated	870.00
RGS Reinforced Galvanized Slotted	870.00
RSP Reinforced Stainless Steel Perforated	1,217.00
RSS Reinforced Stainless Steel Slotted	1,217.00
PP Polypropylene	738.00
SCI Solid Cast Iron	935.50
LG Less Grate	616.50



Frame Guards	EDP	Description	List Price Per Ft.
FG-BR	8187426	Decorative Bronze	\$392.50
FG-GV	8187100	Galvanized Steel	107.00
FG-SS	8187101	Stainless Steel	318.00

# Dead Level® Z

# 6" Wide Flanged Deck Channel For Precast

System Pricing	
Grating Type	List Price Per Ft.*
DI - Ductile Iron	\$850.50
DI-ADA Ductile Iron ADA	908.50
GDI Galvanized Ductile Iron	1,006.00
RGP HD Galvanized Perforated	870.00
RGS HD Galvanized Slotted	870.00
RSP HD Stainless Perforated	1,217.00
RSS HD Stainless Slotted	1,217.00

Frame Guards	EDP	Description	List Price Per Ft.
FG-BR	8187426	Decorative Bronze	\$392.50
FG-GV	8187100	Galvanized Steel	107.00
FG-SS	8187101	Stainless Steel	318.00



Complete Dead Level® System with Channels, Frames, Grates, Lockdowns, Frame Connectors, End Caps, Construction Covers, and Hardware as Required.

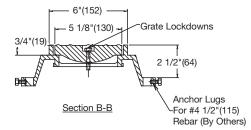


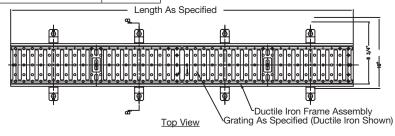
# Dead Level® 6" Wide Grate & Frame

### **DL-GF**

### 6" Wide Ductile Iron Trench Frame & Grating

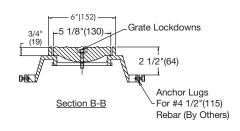
Model Number	Weight (lbs.)	Frame	Grating	List Price Per Ft.
DL-GF-BR	14 lbs./ft.	ductile iron	decorative bronze	\$911.00
DL-GF-DI	16 lbs./ft.	ductile iron	ductile iron	600.50
DL-GF-DI-ADA	16 lbs./ft.	ductile iron	ductile iron ADA	659.50
DL-GF-GDI	16 lbs./ft.	ductile iron	galvanized ductile iron	757.00
DL-GF-GP	11 lbs./ft.	ductile iron	galvanized perforated	492.50
DL-GF-GS	11 lbs./ft.	ductile iron	galvanized slotted	492.50
DL-GF-RGP	12 lbs./ft.	ductile iron	reinforced galvanized perforated	621.50
DL-GF-RGS	12 lbs./ft.	ductile iron	reinforced galvanized slotted	621.50
DL-GF-SP	11 lbs./ft.	ductile iron	stainless steel perforated	845.00
DL-GF-SS	11 lbs./ft.	ductile iron	stainless steel slotted	845.00
DL-GF-RSP	12 lbs./ft.	ductile iron	reinforced stainless steel perforated	970.00
DL-GF-RSS	12 lbs./ft.	ductile iron	reinforced stainless steel slotted	970.00
DL-GF-SCI	17 lbs./ft.	ductile iron	solid cast iron	689.00



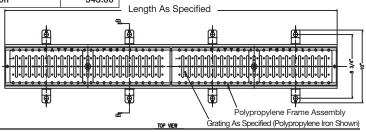


# DLP-GF 6" Wide Polypropylene Trench Frame & Grating

Model Number	Weight (lbs.)	Frame	Grating	List Price Per Ft.
DLP-GF-BR	6 lbs./ft.	polypropylene	decorative bronze	\$766.50
DLP-GF-DI	8 lbs./ft.	polypropylene	ductile iron	458.00
DLP-GF-DI-ADA	8 lbs./ft.	polypropylene	ductile iron ADA	514.00
DLP-GF-GDI	8 lbs./ft.	polypropylene	galvanized ductile iron	613.00
DLP-GF-GP	3 lbs./ft.	polypropylene	galvanized perforated	348.00
DLP-GF-GS	3 lbs./ft.	polypropylene	galvanized slotted	348.00
DLP-GF-PP	3 lbs./ft.	polypropylene	polypropylene	348.00
DLP-GF-RGP	4 lbs./ft.	polypropylene	reinforced galvanized perforated	476.50
DLP-GF-RGS	4 lbs./ft.	polypropylene	reinforced galvanized slotted	586.50
DLP-GF-SP	3 lbs./ft.	polypropylene	stainless steel perforated	700.00
DLP-GF-SS	3 lbs./ft.	polypropylene	stainless steel slotted	700.00
DLP-GF-RSP	4 lbs./ft.	polypropylene	reinforced stainless steel perforated	824.50
DLP-GF-RSS	4 lbs./ft.	polypropylene	reinforced stainless steel slotted	824.50
DLP-GF-SCI	9 lbs./ft.	polypropylene	solid cast iron	543.00



Frame Guards	EDP	Description	List Price Per Ft.
FG-BR	8187426	Decorative Bronze	\$392.50
FG-GV	8187100	Galvanized Steel	107.00
FG-SS	8187101	Stainless Steel	318.00

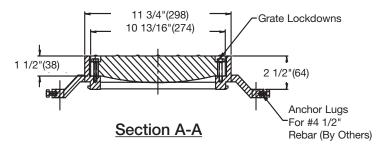


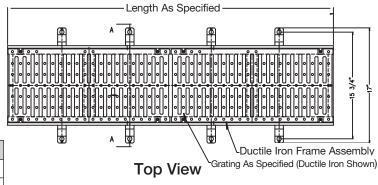


# Dead Level® 12" Wide Grate & Frame

# DX-GF 12" Wide Ductile Iron Trench Frame & Grating

Model Number	Weight (lbs.)	Frame	Grating	List Price Per Ft.
DX-GF-DI	32 lbs./ft.	ductile iron	ductile iron	\$1,175.00
DX-GF-DI-ADA	32 lbs./ft.	ductile iron	ductile iron ADA	1,296.00
DX-GF-GDI	32 lbs./ft.	ductile iron	galvanized ductile iron	1,517.00
DX-GF-RGP	22 lbs./ft.	ductile iron	reinforced galvanized perforated	1,253.00
DX-GF-RGS	22 lbs./ft.	ductile iron	reinforced galvanized slotted	1,253.00
DX-GF-RSP	22 lbs./ft.	ductile iron	reinforced stainless steel perforated	1,978.00
DX-GF-RSS	22 lbs./ft.	ductile iron	reinforced stainless steel slotted	1,978.00
DX-GF-SCI	33 lbs./ft.	ductile iron	solid ductile iron	1,385.00





Frame Guards	EDP	Description	List Price Per Ft.
FG-BR	8187426	Decorative Bronze	\$392.50
FG-GV	8187100	Galvanized Steel	107.00
FG-SS	8187101	Stainless Steel	318.00

# **Table Of Contents**

- Pictorial Index
- Recommendations
- Green Roof Drainage Placement & Sizing **Materials Pipe Connections Commonly Specified Options Typical Installations**



### **Pictorial Index**



GRD-610 Green Roof Large Planter Drain



GRD-610-W Green Roof Large Planter Overflow Drain



**GRD-620** Green Roof Plaza Area Drain



**GRD-630**Green Roof Intensive
Area Drain



**GRD-640**Green Roof Metered
Overflow Drain



GRD-650 Green Roof Multi-Level Planter Drain



GRD-670 Green Roof Drain w/Auxiliary Inlet



GRD-680
Green Roof Planter Drain
with Traffic Grate



GRD-690 Green Roof Shallow Planter Drain



Level Planter Drain



### Recommendations

Application	Product
Extensive Area Primary	GRD-650, GRD-610
Intensive Area Primary	
Maintenance Walkway	GRD-680
Multi-Level	GRD-650, GRD-730
Overflow	GRD-610-W, GRD-640
Planting Area Primary	GRD-610, GRD-670
Plaza Area	

### **Green Roof Drainage**

Drainage is a critical aspect of green roof design and construction. Excessive accumulation of water in planting mediums can add considerable weight to a roof structure, creating a potentially hazardous condition.

Extensive green roof systems are comprised of grasses and vegetation requiring minimum or no maintenance. These systems typically have a soil depth of approx. 6", and an overall build-up of 12" or less above the structural roof.

Intensive green roof systems generally have a much deeper soil depth, and can incorporate bushes, trees, shrubs, and other decorative plants. Extensive green roof systems are designed to be regularly visited and maintained. Properly designed drainage is critical to ensure efficient water removal, and keep vegetation from interfering with drains.

### **Placement & Sizing**

Refer to standard Roof Drain Placement & Sizing on p.100.

#### **Materials**

### Cast iron epoxy coated\*

Industrial grade cast iron, finished with Watts gray acid resistant epoxy coating.

Note: \* Watts Drainage standard epoxy coating is designed for interim protection of iron components during processing, shipping, and construction. It is not intended to protect surfaces subject to traffic, or environmental conditions. Exposed iron surfaces should be expected to show surface oxidation (rusting) after a short period of time.

#### **Domes**

Standard non-rusting aluminum, covered with type 304 stainless steel mesh.

#### **Perforated ABS**

Standard 4" sch. 40 pipe size with 1/2" dia. perforations.

### **Perforated stainless steel**

20 gauge, 3/8" dia. perforations, in accordance with ASTM-351-Grade CF8 (Type 304) standard specification.

### **Pipe Connections**

### No hub (standard)

Butt connection using a no hub or neoprene coupling. Suitable for cast iron, plastic, and most other piping applications.

ASTM C-564 gasket connection, with pipe stop. Suitable for no hub service weight cast iron, sch. 40 plastic, and steel pipe. Not recommended for above grade.

#### Inside caulk (-X)

Used for lead and oakum joints, pipe is inserted through a caulk ring on the drain outlet.

### PVC (-60) or ABS (-61) socket

For direct solvent weld connection to sch. 40 plastic pipe.

#### Threaded (-THD)

Female threaded outlet for connection to IPS threaded pipe.



### **Green Roof Drainage**

### **Commonly Specified Options**

#### -13 Galvanized body and flashing clamp

Standard zinc galvanizing, typically specified in coastal environments.

#### -B Sump Receiver

Receives roof drain flange for installation flush with the roof deck, eliminating stress on the roofing membrane, and potential puddling around the drain.

#### -D Underdeck Clamp

Install on the underside of the roof deck, securely fastens the roof drain to the deck.

#### -F Deck Flange / Adjustable Extension

10 ga. zinc plated steel flange creates a structurally sound mounting surface over the roof penetration, and enables the drain to be elevated to the insulation height. *Note: a separate sump receiver is not required when a drain is specified with -F Deck Flange / Adjustable Extension.* 

#### -L Vandal Proof Dome

Dome secured with Allen head bolts.

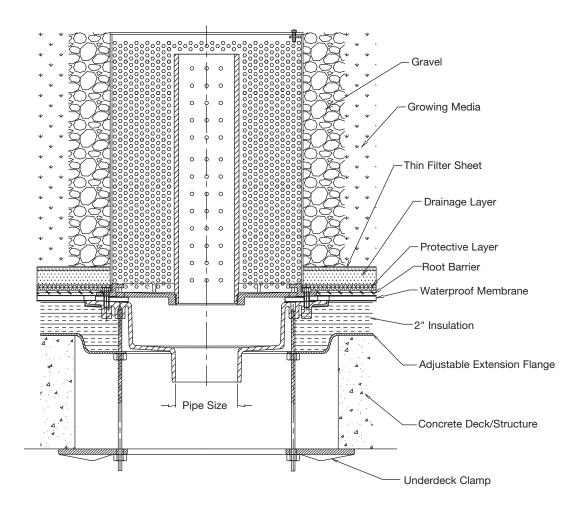
#### **-US Buy American Compliant**

Product will be supplied with minimum 51% domestic content, in compliance with FAR 52.225-9 Buy American Act.

### Typical Installations

### **GRD-630**

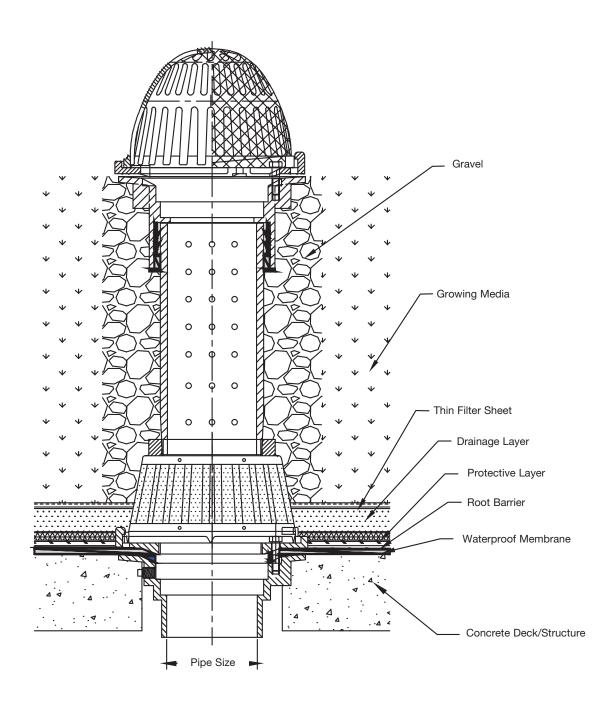
**INTENSIVE AREA** 





## **Typical Installations**

**GRD-650** MULTI-LEVEL PLANTING AREA



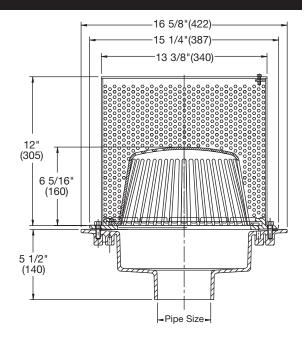
### **GRD-610**

## **Green Roof Large Planter Drain**

Model Number	Outlet Size	WT., Ibs.	List Price
GRD-612, 3, 4, 5, 6, 8, 10	2,3,4,5,6,8,10"	32	\$3,165.00



Opt	ions for GRD-610			
Suffix	Description	List Price		
-13 -B -D -F	Galvanized Body & Clamp Sump Receiver Underdeck Clamp Deck Flange/Adj. Extension	\$1,276.00 359.00 321.50 879.00		



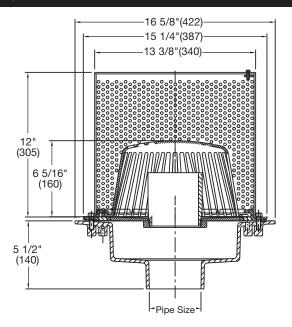
## **GRD-610-W**

## **Green Roof Large Planter Overflow Drain**

Model Number	Outlet Size	WT., lbs.	List Price
GRD-612, 3, 4, 5, 6, 8, 10-W	2,3,4,5,6,8,10"	37	\$3,668.00



Options for GRD-610-W			
Suffix	Description	List Price	
-13 -B -D -F -W2	Galvanized Body & Clamp Sump Receiver Underdeck Clamp Deck Flange/Adj. Extension 2" Internal Standpipe	\$1,276.00 359.00 321.50 879.00 No Add	

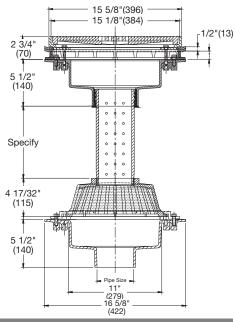




# GRD-620 Green Roof Plaza Area Drain

Model Number	Outlet Size	Grate	WT., Ibs.	List Price
GRD-622, 3, 4, 5, 6, 8, 10	2,3,4,5,6,8,10"	nickel bronze	130	\$5,623.00



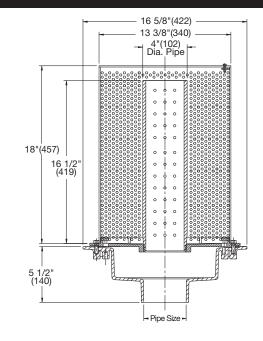


Options for GRD-620					
Suffix	Description	List Price	Suffix	Description	List Price
-5	Sediment Budket	\$342.50	-B	Sump Receiver	\$359.00
-6	Vandal Proof	196.50	-D	Underdeck Clamp	321.50
-13	Galvanized Body & Clamp	2,550.00	-F	Deck Flange/Adj. Extension	879.00

### GRD-630 Green Roof Intensive Area Drain

Model Number	Outlet Size	WT., Ibs.	List Price
GRD-632, 3, 4, 5, 6, 8, 10	2,3,4,5,6,8,10"	34	\$3,799.00





Options for GRD-630		
Description	List Price	
Galvanized Body & Clamp	\$1,276.00	
Sump Receiver	359.00	
Underdeck Clamp	321.50	
Deck Flange/Adj. Extension	879.00	
	<b>Description</b> Galvanized Body & Clamp  Sump Receiver  Underdeck Clamp	

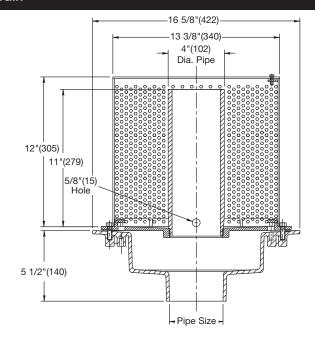


### **GRD-640**

## **Green Roof Metered Overflow Drain**

Model Number	Outlet Size	WT., Ibs.	List Price
GRD-642, 3, 4, 5, 6, 8, 10	2,3,4,5,6,8,10"	37	\$2,985.00





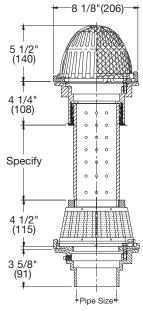
Options for GRD-640			
Suffix	Description	List Price	
-13	Galvanized Body & Clamp	\$1,276.00	
-B	Sump Receiver	359.00	
-D	Underdeck Clamp	321.50	
-F	Deck Flange/Adi. Extension	879.00	

### **GRD-650**

### **Green Roof Multi-Level Planter Drain**

Model Number	Outlet Size	WT., Ibs.	List Price
GRD-652, 3, 4	2,3,4,"	29	\$2,851.00





Options for GRD-650					
Suffix	Description	List Price	Suffix	Description	List Price
-5	Sediment Bucket	\$185.00	-D	Underdeck Clamp	\$199.00
-6	Vandal Proof	196.50	-F	Deck Flange/Adj. Extension	666.50
-13	Galvanized Body & Clamp	526.50	-S0	Side Outlet	292.00
-B	Sump Receiver	342.50			

### **GRD-670**

# Green Roof Drain w/Auxiliary Inlet

Model Number	Outlet Size	WT., Ibs.	List Price
GRD-672, 3, 4, 5, 6, 8, 10	2,3,4,5,6,8,10"	38	\$4,979.00



	13 3/8	8"(340)———	
		_	
12"(305)			4"(102) NH + 
5 1/2"(140)	11"(	Size- (279)	

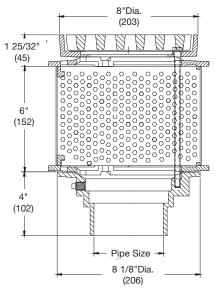
Options for GRD-670			
Suffix	Description	List Price	
-13	Galvanized Body & Clamp	\$1,276.00	
-B	Sump Receiver	359.00	
-D	Underdeck Clamp	321.50	
-F	Deck Flange/Adj. Extension	879.00	
-0	Additional Inlet(s)	342.50 ea.	

### **GRD-680**

### **Green Roof Planter Drain w/ Traffic Grate**

Model	Outlet	Grate	WT.,	List
Number	Size		Ibs.	Price
GRD-682, 3, 4,	2,3,4,"	ductile iron	22	\$2,718.00





Options for GRD-680					
Suffix	Description	List Price	Suffix	Description	List Price
-1	All Nickel Bronze Top	\$819.00	-D	Underdeck Clamp	\$199.00
-6	Vandal Proof	196.50	-F	Deck Flange/Adj. Extension	666.50
-13	Galvanized Body & Clamp	526.50	-S0	Side Outlet	292.00
-R	Sump Receiver	342 50			

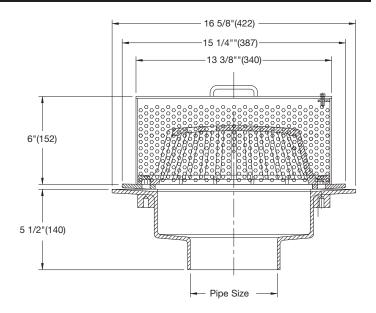


### **GRD-690**

### **Green Roof Shallow Planter Drain**

Model Number	Outlet Size	WT., lbs.	List Price
GRD-692, 3, 4, 5, 6, 8, 10	2,3,4,5,6,8,10"	34	\$3,321.00





Opti	ons for GRD-690	
Suffix	Description	List Price
-13	Galvanized Body & Clamp	\$1,276.00
-B	Sump Receiver	359.00
-D	Underdeck Clamp	321.50
-F	Deck Flange/Adj. Extension	879.00

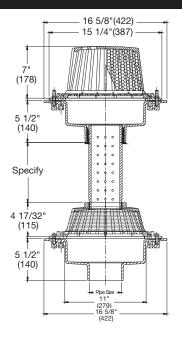
### **GRD-730**

## **Green Roof Large Multi-Level Planter Drain**

Model Number	Outlet Size	WT., Ibs.	List Price
GRD-732, 3, 4, 5, 6, 8, 10	2,3,4,5,6,8,10"	74	\$3,716.00



Opt	ions for GRD-730	
Suffix	Description	List Price
-5	Sediment Bucket	\$342.50
-6	Vandal Proof	196.50
-13	Galvanized Body & Clamp	2,550.00
-B	Sump Receiver	359.00
-D -F	Underdeck Clamp	321.50
-F	Deck Flange/Adj. Extension	879.00





# **Table Of Contents**

- Pictorial Index
- Product Recommendations
- Roof Drain Selection Factors

**Placement** 

**Sizing** 

**Materials** 

**Pipe Connections** 

**Commonly Specified Options** 

• Typical Installations



## **Pictorial Index**



RD-100 Roof Drain



RD-100-85 IRMA Roof Drain



RD-100-CP Roof Drain with 12" x 12" Promenade Top



RD-100-CP-85 IRMA Roof Drain w/12"x12" Promenade Top



RD-100-F Roof Drain w/Deck Flange/Adj. Extension



RD-100-R Roof Drain with 2 in. External Water Dam



**RD-100-SO**Roof Drain with Side Outlet



RD-100-W Roof Drain with 4" Internal Standpipe



RD-200 Small Area Roof Drain



RD-200-CP Small Area Roof Drain with Promenade Top



RD-200-CP-85 IRMA Roof Drain with 8 in. Promenade Top



RD-200-R Small Area Roof Drain with 2 in. External Water Dam



**RD-200-SO**Side Outlet Roof Drain



RD-200-W Small Area Roof Drain with 4" Internal Standpipe



RD-230 Side Outlet Balcony Drain



RD-240 Bottom Outlet Balcony Drain



# Pictorial Index



RD-250 One-Piece Combination Roof Drain



RD-260 Combination Roof Drain & Secondary Overflow



RD-270 Scupper Drain with Angle Grate



RD-280 Flanged Cast Iron Roof Drain



RD-280-SO Flanged Cast Iron Roof Drain with Side Outlet



RD-290 Scupper Drain w/Flat Grate



**RD-300** High Volume Roof Drain



RD-300-AC Adj. Ext. Compression Seal Roof Drain



RD-300-AE Adj. Ext. Threaded Seal Roof Drain



RD-300-85 High Volume IRMA Roof Drain



RD-300-CP15
Roof Drain with 15 x15 in.
Promenade Top



RD-300-CP15-85 IRMA Roof Drain w/15"x15" Promenade Top



**RD-300-F** High Volume Roof Drain w/ Deck Flange/Adj. Extension



RD-300-R High Volume Roof Drain w/ 2 in. External Water Dam



**RD-300-W** High Volume Roof Drain w/4 in. Internal Standpipe



RD-400 12 in. Dia. Deck Receptor Drain



## **Pictorial Index**



RD-410 8 in. Dia. Deck Receptor Drain



RD-500 Super Flow Roof Drain



RD-680-VC Cast Iron Vent Cap



RD-700 Dual Outlet Roof Drain/ Overflow



RD-700-CT
Dual Outlet Roof Drain/
Overflow



**RD-800**Dual Outlet Large Capacity
Roof Drain/Overflow



RD-800-CT
Dual Outlet Large Capacity
Roof Drain/Overflow



RD-900 Neoprene Expansion Coupling



RD-940 Downspout Nozzle

**Application** 



RD-950 Stainless Steel Downspout Cover



RD-970/RD-980 Downspout Boots

# Recommendations

**Product** 

RD-270, RD-290

Balcony or Canopy	RD-230, RD-240
Combination Primary/Overflow	RD-700
Deck Receptor	RD-400, RD-410
Downspout Nozzle/Cover	RD-940, RD-950
Downspout Boot	RD-970 / RD-980
IRMA	RD-300-85
Primary Roof Drain	RD-300, RD-300-F
Primary Roof Overflow	RD-300-R, RD-300-W
Promenade Area	RD-100-CP, RD-300-CP15
Promenade Area IRMA	RD-100-CP-85, RD-300-CP15-85



Scupper or Parapet

## **Roof Drain Selection Factors**

# Sizing

- 1.) Calculate roof area (sq. ft.) to be drained.
- 2.) Determine the maximum hourly rainfall rate for your area. This information is available from your local weather bureau or code authority.
- 3.) Select leader (drain pipe) size. In general, increasing leader size will decrease the number of drains required.
- 4.) Reference leader size with hourly rainfall rate, to determine the roof area drained by each leader (Chart B).
- 5.) Divide roof area (1.) by area per leader (4.) to determine the number of drains required

#### **Chart A**

Leader Pipe Size Inches	Maximum Allowable Horizontal Projected Roof Areas Square Feet at Various Rainfall Rates					Areas
mones	1 in./hr.	2 in./hr.	3 in./hr.	4 in/hr.	5 in./hr.	6 in./hr.
2	2176	1088	725	544	435	363
3	6440	3220	2147	1610	1288	1073
4	13840	6920	4613	3460	2768	2307
5	25120	12560	8373	6280	5024	4187
6	40800	20400	13600	10200	8160	6800
8	88000	44000	29333	22000	17600	14667

Chart A is based on Table 11-1 from the Uniform Plumbing Code (UPC) - 2006 Edition

Chart B

Allowable Flow (GPM) for Vertical Leaders and Horizontal Storm Drains <sup>2</sup>					
Pipe Size	Vertical	Horizonta	Horizontal Storm Drain / Slope		
Inches	Leader	1/8"/ft.	1/4"/ft.	1/2"/ft.	
2	23	10	15	20	
3	67	34	48	68	
4	144	78	110	156	
5	261	139	196	278	
6	424	222	314	445	
8	913	478	677	956	
10	=	860	1214	1721	
12	-	1384	1953	2768	
15	=	2473	3491	4946	

Chart B is based on Table 11-2 from the Uniform Plumbing Code (UPC) - 2006 Edition

### **Roof Drain Selection Factors**

### **Materials**

#### Cast iron epoxy coated\*

Industrial grade cast iron, finished with Watts gray acid resistant epoxy coating.

NOTE: Watts drainage standard epoxy coating is designed for interim protection of iron components during processing, shipping, and construction. It is not intended to protect surfaces subject to traffic, or environmental conditions. Exposed iron surfaces should be expected to show surface oxidation (rusting) after a short period of time.

#### **PVC or ABS**

Select roof drains can be specified with optional PVC (-60) or ABS (-61) plastic bodies for direct sch. 40 solvent weld connection.

#### Poly domes

UV stabilized high density polyethylene, high resistance to breakage and weathering.

#### **Pipe Connections**

#### No Hub (standard)

Butt connection using a no hub or neoprene coupling. Suitable for cast iron, plastic, and most other piping applications.

#### Push-on (-P)

ASTM C-564 gasket connection, with pipe stop. Suitable for no hub or service weight cast iron, sch. 40 plastic, and steel pipe. Not recommended for above grade.

#### Inside Caulk (-X)

Used for lead and oakum joints, pipe is inserted through a caulk ring on the drain outlet.

#### PVC (-60) or ABS (-61) socket

For direct solvent weld connection to sch. 40 plastic pipe.

#### Threaded (-THD)

Female threaded outlet for connection to IPS threaded pipe.

## **Commonly Specified Options**

#### -13 Galvanized body and flashing clamp

Standard zinc galvanizing, typically specified in coastal environments.

#### -85 4" High Perforated SS Extension

For IRMA roof applications, allows drainage through insulation area.

# -B Sump Receiver

Receives roof drain flange for installation flush with the roof deck, eliminating stress on the roofing membrane, and potential puddling around the drain.

#### -D Underdeck Clamp

Install on the underside of the roof deck, securely fastens the roof drain to the deck.

#### -F Deck Flange / Adjustable Extension

10 ga. zinc plated steel flange creates a structurally sound mounting surface over the roof penetration, and enables drain to be elevated to insulation height. *Note: a separate sump receiver is not required when the drain is specified with a -F Deck Flange / Adjustable Extension.* 

#### -GSS Stainless Steel Ballast Guard

4" high perforated stainless steel, protects drain area and dome in ballasted roof areas.

#### -K Ductile Iron Dome

Superior impact resistance compared to standard cast iron. Finished with standard grey epoxy coating.

#### -K13 Galvanized Ductile Iron Dome

Hot-dipped galvanized, superior impact resistance. Typically specified in coastal environments.

#### -K40 Ductile Iron Low Dome

Low profile, superior impact resistance compared to standard cast iron. Finished with standard grey epoxy coating.

#### -K80 Aluminum Dome

Corrosion resistant, finished with standard grey epoxy coating.

#### -K83 Stainless Steel Mesh Covered Aluminum Dome

Corrosion resistant, mesh prevents small debris from entering the drain.

#### -L Vandal Proof Dome

Dome secured with Allen head bolts.

#### -R 2" High External Water Dam

For emergency roof overflow drains, restricts drainage on roof surface below 2".

#### **-US Buy American Compliant**

Product will be supplied with minimum 51% domestic content, in compliance with FAR 52.225-9 Buy American Act.

#### -W 4" High Internal Water Dam

For emergency roof overflow drains, restricts drainage on roof surface below 4".



# **Typical Installations** Membrane **RD-100-B-D** Insulation **TAPERED INSULATION** Sump Receiver Deck Underdeck Clamp No Hub Body Dome Flashing Clamp B15 Body Membrane RD-300-D-F **DRAIN ELEVATED TO** 2" Insulation **INSULATION HEIGHT** Deck Flange Metal Deck ·No Ḧub Body Underdeck Clamp Overflow Standpipe **RD-100-D-W** Membrane **INTERNAL OVERFLOW** Deck Underdeck Clamp No Hub Body Nickel Bronze Heel-Proof Grate Prom Deck Grout RD-300-CP-15 Membrane PROMENADE AREA Deck UNDERDECK CLAMP No Hub Body Parapet Wall **RD-270** Membrane **SCUPPER OR PARAPET** Deck

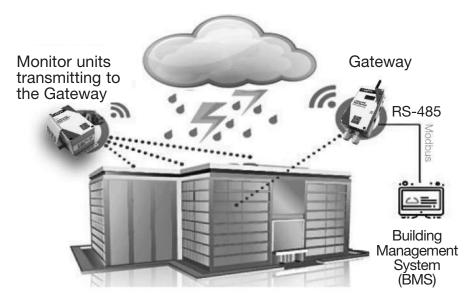


# **Connected Roof System**


Model	EDP#	List Price
CRS-Gateway	8200875	\$1,431.00
CRS-Monitor	8200874	712.00
CRS-External Antenna for Gateway	8200873	56.50







Gateway Specifications				
Power Supply				
Voltage	5V DC 1A			
Nominal power	0.5W			
Electrical protection class	Class 3			
Wireless				
Frequency	915 MHz			
Antenna connector	SMA			
Signal range	Up to 4921ft(1500m) in free line of sight			
User Input				
Push Button	1			
Display				
Туре	0.96" OLED			
Size	128*64 dot			
SD Card				
Type, Size	MicroSDHC Class 4 or higher, 4GB			
Relay				
Туре	1RT NO/NC			
Load Limit	230VAC 5A			
Connection	3 pin screw terminals (Max. 1/2" <sup>2(</sup> 1.5mm <sup>2)</sup> )			
MODBUS				
Physical Layer	RS485			
Baud Rate	Up to 115200 Bauds			
Connection	3 pin screw terminals (Max 1.5mm²)			
Termination	Yes, ON/OFF jumper configuration			
Enclosure				
Size	4 3/4" x 2 1/2" x 1 1/2"(120 x 65 x 40mm)			
Environmental				
Working Temperature	-10°C - 55°C / 14°F - 131°F			
Storage Temperature	-30°C - 80°C / -22°F - 176°F			
Humidity	Below 80% non-condensing			



# **Monitor Specifications**

Lithium battery LS 14500 3.6V (internal) AA				
Up to 10 Years				
Stainless A2				
IP68				
Anti-UV PC				
4 3/4" x 2 1/2" x 2 3/8"(120 x 65 x 60mm)				
-35°C - 85°C / -31°F - 185°F				
-35°C - 85°C / -31°F - 185°F				



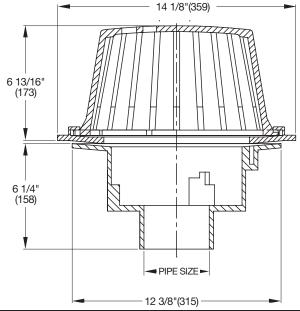
# RD-100 Roof Drain



Model Number	Outlet Size	WT., Ibs.	List Price
RD-102, 3, 4	2,3,4,"	26	\$943.50
RD-105, 6	5, 6	26	1,347.00



Note: Poly Dome Standard



## **RD-100-F**

# **Roof Drain with Adjustable Extension Flange**



Model Number	Outlet Size	WT., lbs.	List Price
RD-102, 3, 4-F	2,3,4,"	40	\$1,824.00
RD-105, 6-F	5, 6	40	2,226.00



Note: Poly Dome Standard

	14 1/8"(359)	
6 1/4" (158)	6 13/16" (173) Pipe Size 12 3/8"(315) 23"(584) SQ	1-1/16"

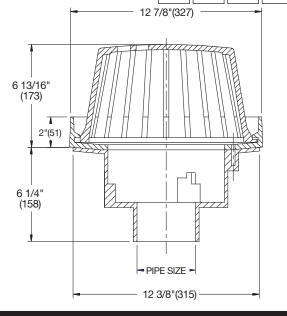
Opti	ons for RD-100 Series:				
Suffix	Description	List Price	Suffix	Description	List Price
None	No Hub	No Add	-GSS	Stainless Steel Ballast Guard	\$834.50
P T	Push-On Outlet Threaded Outlet	No Add \$108.00	-K -K13	Ductile Iron Dome Galvanized Dome	281.50 758.50
X -60	Inside Caulk Outlet PVC Body w/Socket Outlet (2,3,4,6" only)	No Add No Add	-K40 -K80	Ductile Iron Low Dome (4" high) Aluminum Dome	281.50 327.00
-61 -13	ABS Body w/Socket Outlet (2,3,4" only) Galvanized Body & Flashing Clamp	No Add 1,276.00	-K81 -K83	Rough Bronze Dome SS Mesh Covered Aluminum Dome	1,103.00 994.00
-85	4" SS Perforated Extension	834.50	-L	Vandal Proof Dome	166.00
-A -B	Accutrol Flow Restrictor Sump Receiver	1,568.00 359.00	-R -S0	2" External Water Dam Side Outlet (2,3,4" only)	308.50 449.00
-D	Underdeck Clamp	321.50	-V	Fixed Extension	879.00
-F	Deck Flange/Adj. Extension	879.00	-W	Adjustable Internal Water Dam	564.50

# RD-100-R Overflow Roof Drain with 2" External Water Dam

Model Number	Outlet Size	WT., Ibs.	List Price
RD-102, 3, 4-R	2, 3, 4,"	27	\$1,251.00
RD-105, 6-R	5, 6	27	1,653.00



Note: Poly-Dome Standard



#### **RD-100-W**

## **Overflow Roof Drain with Internal Standpipe**



Outlet Size	Outlet Size	WT., lbs.	List Price
RD-102, 3, 4-W	2, 3, 4"	32	\$1,508.00
RD-105, 6-W	5, 6"	32	1,910.00



6 13/16" (173) 6 1/4" (158) - PIPE SIZE - 12 3/8"(315)

14 1/8"(359)

Note: Poly Dome Standard

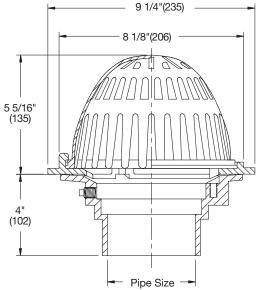
Opti	ons for RD-100 Series:				
Suffix	Description	List Price	Suffix	Description	List Price
None	No Hub	No Add	-GSS	Stainless Steel Ballast Guard	\$834.50
P T	Push-On Outlet Threaded Outlet	No Add \$108.00	-K -K13	Ductile Iron Dome Galvanized Dome	281.50 758.50
X -60	Inside Caulk Outlet PVC Body w/Socket Outlet (2,3,4,6" only)	No Add No Add	-K40 -K80	Ductile Iron Low Dome (4" high) Aluminum Dome	281.50 327.00
-61 -13	ABS Body w/Socket Outlet (2,3,4" only) Galvanized Body & Flashing Clamp	No Add 1,276.00	-K81 -K83	Rough Bronze Dome SS Mesh Covered Aluminum Dome	1,103.00 994.00
-85	4" SS Perforated Extension	834.50	-L	Vandal Proof Dome	166.00
-A -B	Accutrol Flow Restrictor Sump Receiver	1,568.00 359.00	-R -S0	2" External Water Dam Side Outlet (2,3,4" only)	308.50 449.00
-D	Underdeck Clamp	321.50	-V	Fixed Extension	879.00
F	Deck Flange/Adj. Extension	879.00	-W	Adjustable Internal Water Dam	564.50

## RD-200 Small Area Roof Drain



Model Number	Outlet Size	WT.,	List
		lbs.	Price
RD-202, 3, 4	2, 3, 4, "	15	\$655.50

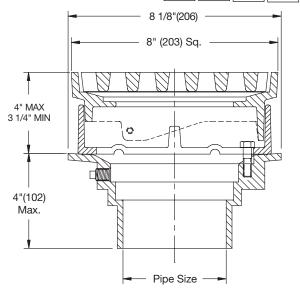




# RD-200-CP Roof Drain with 8" x 8" Promenade Top

Model Number	Outlet Size	WT., Ibs.	Grate	List Price
RD-202, 3, 4-CP	2,3,4,"	22	ductile iron	\$1,096.00
RD-202, 3, 4-CP-1	2,3,4"	22	nickel bronze	2,358.00





Options for RD-200 Series:							
Suffix	Description	List Price	Suffix	Description	List Price		
None	No Hub	No Add	-K	Ductile Iron Dome	\$117.00		
-5	Sediment Bucket	\$144.50	-K13	Galvanized Dome	318.50		
-6	Vandal Proof Top (RD-200-CP)	196.00	-K80	Aluminum Dome	240.50		
-9	Hinged Grate	346.00	-K81	Rough Bronze Dome	452.00		
-13	Galvanized	262.00	-K83	SS Mesh Covered Aluminum Dome	593.00		
-60	PVC Body w/Socket Outlet (2,3,4,6" Only)	No Add	-L	Vandal Proof Dome	153.00		
-61	ABS Body w/Socket Outlet (2,3,4" Only)	No Add	-P	Push-On Outlet	No Add		
-85	4" SS Perforated Extension	582.00	-R	2"External Water Dam	256.50		
-B	Sump Receiver	342.50	-S0	Side Outlet	293.00		
-D	Underdeck Clamp	199.00	-T	Threaded Outlet	108.00		
-F	Deck Flange/Adj. Extension	666.50	W	Adjustable Internal Water Dam	494.50		
-GSS	Staineless Steel Ballast Guard	615.50	-X	Inside Caulik Outlet	No Add		



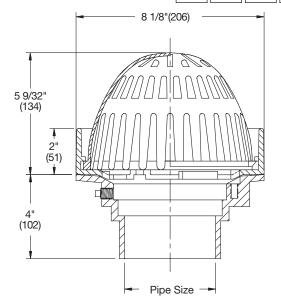
### RD-200-R

## Overflow Roof Drain with 2" External Water Dam



Model Number	Outlet Size	WT., lbs.	List Price
RD-202, 3, 4-R	2, 3, 4"	25	\$909.00





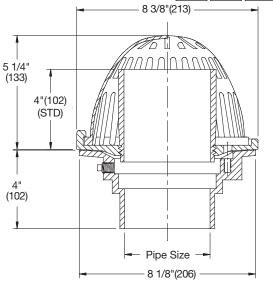
## **RD-200-W**

## **Overflow Roof Drain with Internal Standpipe**



Model Number	Outlet Size	WT., lbs.	List Price
RD-202, 3, 4-W	2, 3, 4"	25	\$1.146.00





Options for RD-200 Series:						
Suffix	Description	List Price	Suffix	Description	List Price	
None	No Hub	No Add	-K	Ductile Iron Dome	\$117.00	
-5	Sediment Bucket	\$144.50	-K13	Galvanized Dome	318.50	
-6	Vandal Proof Top (RD-200-CP)	196.00	-K80	Aluminum Dome	240.50	
-9	Hinged Grate	346.00	-K81	Rough Bronze Dome	452.00	
-13	Galvanized	262.00	-K83	SS Mesh Covered Aluminum Dome	593.00	
-60	PVC Body w/Socket Outlet (2,3,4,6" Only)	No Add	-L	Vandal Proof Dome	153.00	
-61	ABS Body w/Socket Outlet (2,3,4" Only)	No Add	-P	Push-On Outlet	No Add	
-85	4" SS Perforated Extension	582.00	-R	2"External Water Dam	256.50	
-B	Sump Receiver	342.50	-S0	Side Outlet	293.00	
-D	Underdeck Clamp	199.00	-T	Threaded Outlet	108.00	
-F	Deck Flange/Adj. Extension	666.50	W	Adjustable Internal Water Dam	494.50	
-GSS	Staineless Steel Ballast Guard	615.50	-X	Inside Caulik Outlet	No Add	

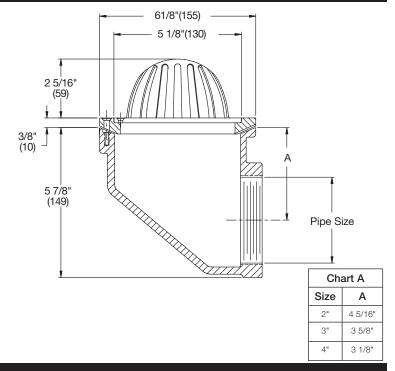
# **Balcony Drains**

## **RD-230**

# **Side Outlet Balcony Drain**

Model Number	Outlet Size	WT., lbs.	List Price
RD-232, 3, 4	2, 3, 4"	10	\$986.50





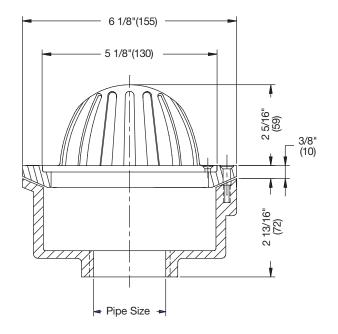
## **RD-240**

# **Bottom Outlet Balcony Drain**

Model Number	Outlet Size	WT., Ibs.	List Price
RD-242, 3, 4	2, 3, 4"	7	\$825.50



Options for RD-230/240 Series:				
Suffix	Description	List Price		
-6	Vandal Proof	\$75.50		
-13 -14 -83	Galvnized Body & Flashing Clamp Flat Grate SS Mesh Covered Dome	210.50 No Add 313.00		



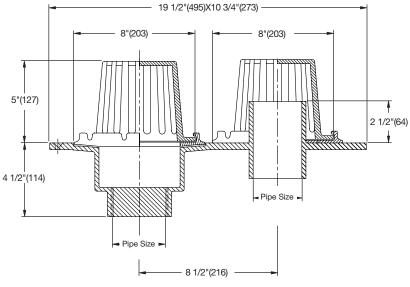
# **Combination Roof Drains**

### **RD-250**

## Flanged Cast Iron Roof Drain/Overflow System

Model Number	Outlet Size	WT., lbs.	List Price
RD-252, 3, 4	2, 3, 4"	28	\$1,128.00





# Options for RD-250 Series: Suffix Description List Price

Vandal Proof

### **RD-260**

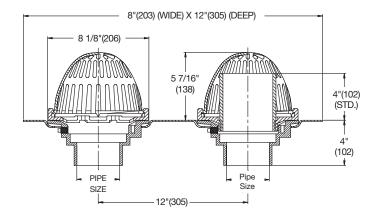
-L

## Roof Drain/Overflow System

No Add

Model Number	Outlet Size	WT., lbs.	List Price
RD-262, 3, 4	2, 3, 4"	36	\$1,533.00





Optio	Options for RD-260 Series:							
Suffix	Description	List Price	Suffix	Description	List Price			
None	No Hub	No Add	-GSS	Stainless Steel Ballast Guard	\$1,109.00			
P T	Push-On Outlet Threaded Outlet	No Add \$214.50	-K -K13	Ductile Iron Dome Galvanized Dome	209.00 635.00			
X -60 -61	Inside Caulk Outlet PVC Body w/Socket Outlet ABS Body w/Socket Outlet	No Add No Add No Add	-K80 -K83 -L	Aluminum Dome SS Mesh Covered Dome Vandal Proof Dome	480.00 1,186.00 307.00			
-13 -D	Galvanized Body & Flashing Clamp Underdeck Clamp	526.50 394.00	-R	2" External Water Dam	No Add			

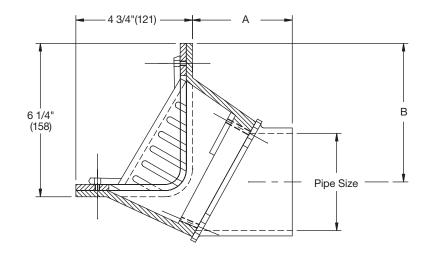
# **Scupper Drains**

## **RD-270**

# **Scupper Drain with Angle Grate**

Model Number	Outlet Size	WT., Ibs.	List Price
RD-272, 3, 4	2, 3, 4"	20	\$944.50
RD-276	6"	22	1,600.00





RD-270	NH		TH	lD
	Α	В	Α	В
2"	5-1/8"	6-1/2"	2-3/4"	6"
3"	4-1/2"	5-3/4"	2-3/4"	5-3/8"
4"	4"	5-1/8"	2-3/4"	4-7/8"

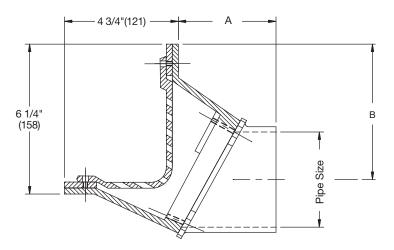
### **RD-290**

# **Scupper Drain with Flat Grate**

Model Number	Outlet Size	WT., Ibs.	List Price
RD-292, 3, 4	2,3,4,"	24	\$894.00
RD-296	6"	26	1,679.00



Options for RD-270 /290 Series:					
Suffix	Description	List Price			
-A	45 Degree Outlet (NH Only)	No Add			
-T	Threaded Outlet (2,3,4" Only)	No Add			
-1	Nickel Bronze Grate & Frame	\$1,347.00			
-6	Vandal Proof Grate	75.50			
-13	Galvanized	319.50			



RD-290	NH		Th	łD
	Α	В	Α	В
2"	5-1/8"	6-1/2"	2-3/4"	6"
3"	4-1/2"	5-3/4"	2-3/4"	5-3/8"
4"	4"	5-1/8"	2-3/4"	4-7/8"



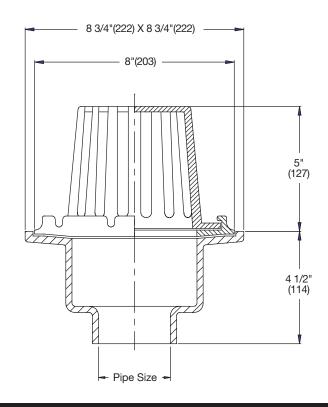
# **Small Area Roof Drains**

## **RD-280**

## Flanged Cast Iron Roof Drain

Model Number	Outlet Size	WT., Ibs.	List Price
RD-283, 4	3, 4"	16	\$655.50



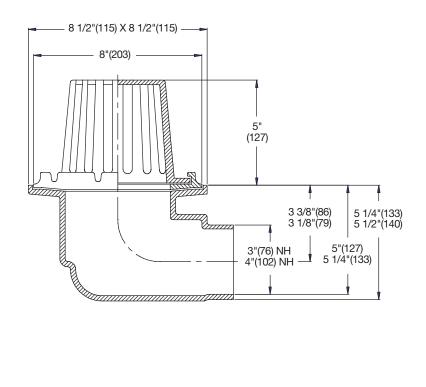


#### **RD-280-SO**

## Flanged Cast Iron Roof Drain with Side Outlet

Model Number	Outlet Size	WT., lbs.	List Price
RD-283, 4-S0	3, 4"	17	\$774.00





### Options for RD-280 /280-SO Series:

Suffix	Description	List Price
-L	Vandal Proof Dome	No Add
-R	2" External Water Dam	\$233.00

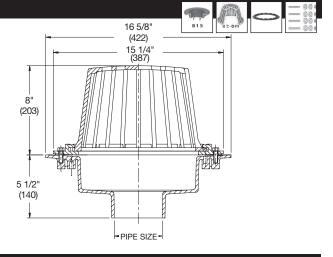


# **High Volume Roof Drains**

## RD-300 High Volume Roof Drain

Model Number	Outlet Size	WT., Ibs.	List Price
RD-302, 3, 4	2, 3, 4"	30	\$943.50
RD-305, 6	5, 6"	30	1,347.00
RD-308, 10	8, 10"	30	1,751.00



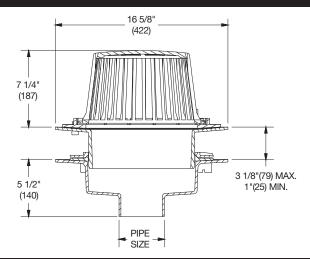


## **RD-300-AC**

### Adjustable Extension Compression Seal Roof Drain

Model Number	Outlet Size	WT., Ibs.	List Price
RD-302, 3, 4-AC	2, 3, 4"	63	\$1,822.00
RD-305, 6-AC	5, 6,"	63	2,226.00
RD-308, 10-AC	8, 10"	63	2,629.00



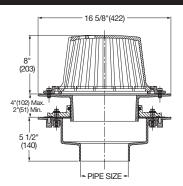


## **RD-300-AE**

## **Adjustable Extension Threaded Seal Roof Drain**

Model Number	Outlet Size	WT., Ibs.	List Price
RD-302, 3, 4-AE	2, 3, 4"	63	\$2,240.00
RD-305, 6-AE	5, 6,"	63	2,276.00
RD-308, 10-AE	8, 10"	63	2,629.00





Optio	ons for RD-300 Series:				
Suffix	Description	List Price	Suffix	Description	List Price
-P -X	Push On Available on 3,4, & 6" Outlets Only Inside Caulk	No Add No Add	-K13 -K40	Galvanized Dome Ductile Iron Low Dome (4" High)	\$758.50 281.50
-13 -85 -B -D	Galvanized Body & Clamp 4" SS Perforated Extension Sump Receiver Underdeck Clamp	\$1,276.00 834.50 359.00 321.50	-K80 -K81 -K83 -L	Aluminum Dome Rough Bronze Dome SS Mesh Covered Aluminum Dome Vandal Proof Dome	327.00 1,103.00 994.00 166.00
-F -GSS -K	Deck Flange/Adj. Extension Stainless Steel Ballast Guard Ductile Iron Dome	879.00 834.50 281.50	-R -W	2" External Water Dam 4" Internal Water Dam	308.50 564.50



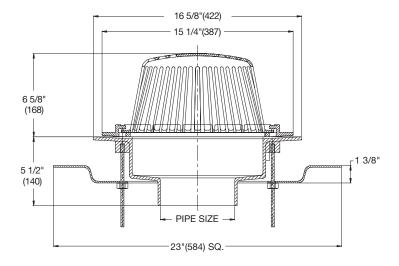
# **High Volume Roof Drains**

## **RD-300-F**

## **Roof Drain with Adjustable Extension Flange**

Model Number	Outlet Size	WT., Ibs.	List Price
RD-302, 3, 4-F	2, 3, 4,"	45	\$1,824.00
RD-305, 6-F	5, 6"	45	2,226.00
RD-308, 10-F	8, 10"	45	2,629.00





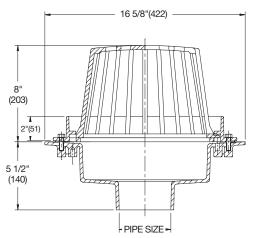
### RD-300-R

### Overflow Roof Drain with 2" External Water Dam



Model Number	Outlet Size	WT., Ibs.	List Price
RD-302, 3, 4-R	2, 3, 4"	32	\$1,251.00
RD-305, 6-R	5, 6"	32	1,653.00
RD-308, 10-R	8, 10"	32	2,058.00





## **RD-300-W**

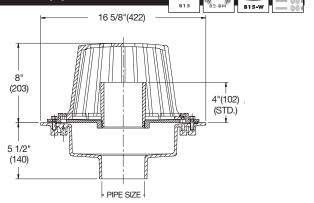
### Overflow Roof Drain with 2" Internal Standpipe

Model Number	Outlet Size	WT., Lbs.	List Price
RD-302, 3, 4-W	2, 3, 4"	37	\$1,508.00
RD-305, 6-W	5, 6"	37	1,910.00
RD-308, 10-W	8, 10"	37	2,313.00



**Options for RD-300 Series:** 

(For Options see page 123.)



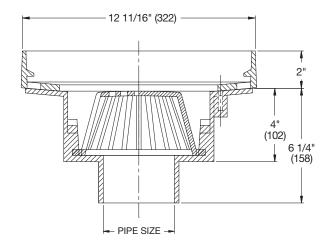


# **Deck Receptor Drain**

# RD-400 12" Diameter Deck Receptor Drain

Model Number	Outlet Size	WT.,Lbs.	List Price
RD-402, 3, 4, 5, 6	2, 3, 4, 5, 6"	28	\$959.50



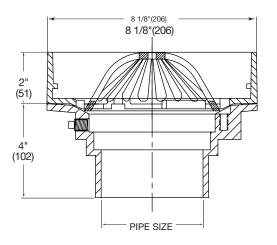


Options	Options for RD-400 Series:						
Suffix	Description	List Price	Suffix	Description	List Price		
None	No Hub	No Add	-B	Sump Receiver	\$359.00		
-P	Push-On Outlet	No Add	-D	Underdeck Clamp	321.50		
-T	Threaded Outlet	\$108.00	-F	Deck Flange/Adj. Extension	879.00		
-X	Inside Caulk Outlet	No Add	-L	Vandal Proof Dome	166.00		
-13	Galvanized	553.50					

# RD-410 8" Diameter Deck Receptor Drain

Model Number	Outlet Size	WT., Lbs.	List Price
RD-412,3,4	2,3,4"	15	\$790.50





Optio	Options for RD-410 Series:						
Suffix	Description	List Price	Suffix	Description	List Price		
None P	No Hub Push-On Outlet	No Add No Add	-B -D	Sump Receiver Underdeck Clamp	\$342.50 199.00		
T X -13	Threaded Outlet Inside Caulk Outlet Galvanized Body & Flashing Clamp	\$108.00 No Add 262.00	-F -L -S0	Deck Flange/Adj. Extension Vandal Proof Side Outlet	666.50 153.00 292.00		



# **Specialty Roof Drains**

#### **Super Flow Roof Drain RD-500**

Model Number	Outlet Size	WT., lbs.	List Price
RD-510, 12	10", 12"	52	\$2,866.00



tions for RD-500 Series:

19"(483) DIA.	
15 1/2"(394) DIA.	
	5" (127)
	7 1/2" (191)
	<u> </u>
PIPE SIZE	
20"(508) DIA. —	

#### Op Suffix **List Price** Description **Underdeck Clamp** \$321.50 -D -F Deck Flange/Adj. Extension 879.00 Vandal Proof Dome -L 166.00 -R 2" External Water Dam 308.50 -W 2" Internal Water Dam 564.50

### **RD-700**

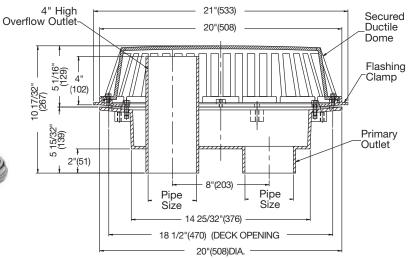
### **Dual Outlet Roof Drain/Overflow**

Model Number	Outlet Size	WT., lbs.	List Price
RD-703, 4	3,4"	49	\$2,894.00
RD-705, 6	5,6"	49	3,468.00





Options for RD-700 Series:			
Suffix	Description	List Price	
-CT -D	Overflow Through Dome Underdeck Clamp	No Add \$329.50	
-F	Deck Flange/Adj. Extension	590.00	
-GSS	4" High SS Gravel Guard	1,179.00	
-K80	Aluminum Dome	No Add	
-K83	SS Mesh Covered Dome	693.00	
-L	Vandal Proof Dome	157.00	
-W2	2" High Overflow	No Add	







#### **RD-800**

### **Dual Outlet Large Capacity Roof Drain/Overflow**

Model Number	Outlet Size	WT., Ibs.	List Price
RD-808	8"	115	\$4,259.00
RD-810	10"	115	4,577.00



8"(203) Ove	erflow — 32 1/2"(824) — <b>3</b>	_
Specify	32"(813)	5"(128)
10" (252)		8" (203)
	Pipe Size Size	Glamp
	13 1/2" (343) 28 5/8" (727) Primary	Clamp \
	Primary Outlet	7





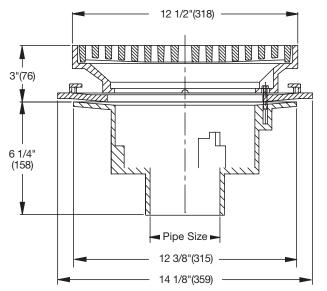
#### **RD-100-CP**

#### Roof Drain with 12"x12" Promenade Top



Model Number	Outlet Size	WT., Ibs.	Grate	List Price
RD-102, 3, 4-CP,	2, 3, 4"	80	ductile iron	\$1,632.00
RD-102, 3, 4-CP-1	2, 3, 4"	80	nickel bronze	2,918.00
RD-105, 6-CP	5, 6"	80	ductile iron	1,762.00
RD-105, 6-CP-1	5, 6"	80	nickel bronze	2,953.00





#### Options for RD-100-CP/RD-300-CP15 Series: Description **List Price List Price Suffix Suffix** Description None No Hub No Add -85 4" SS Perforated Extension \$834.50 -B -D -E Push-On Available on 3,4 & 6" Only No Add Sump Receiver 357.50 Threaded Outlet (RD-100-CP only) Inside Caulk Outlet (RD-100-CP only) T \$108.00 Underdeck Clamp 320.50 No Add 1" Stackable Clamp 108.00 -6 -9 Deck Flange/Adj. Extension Side Outlet (RD-100-CP 2, 3, 4" only) Vandal Proof 196.50 -F 879.00 Hinged Grate 303.00 449.00 1,276.00 Galvanized



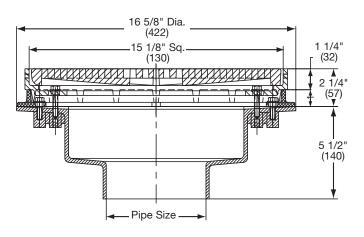
# **Vent Cap/Expansion Coupling**

## RD-300-CP15

# Roof Drain with 15"x15" Promenade Top

Model Number	Outlet Size	WT., lbs.	Grate	List Price
RD-302, 3, 4-CP15,	2, 3, 4"	110	ductile iron	\$1,600.00
RD-302, 3, 4-CP15-1	2, 3, 4"	110	nickel bronze	4,222.00
RD-305, 6,8-CP15	5, 6, 8"	110	ductile iron	1,986.00
RD-305, 6,8-CP15-1	5, 6, 8"	110	nickel bronze	4,333.00





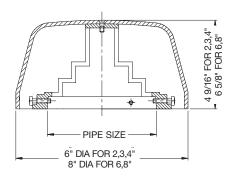
### **RD-680-VC**

### **Vent Cap**

Model Number	Outlet Size	WT., lbs.	List Price
RD-682, 3, 4-VC	2, 3, 4"	7	\$629.00
RD-686-VC	6"	15	895.00
RD-688-VC	8"	15	1,026.00



Option	s for RD-680-VC Se	eries:
Suffix	Description	List Price
-13	Galvanized	\$224.50



## **RD-900**

## **Neoprene Expansion Coupling**

Model Number	Outlet Size	WT., Ibs.	List Price
RD-902	2"	1	\$399.00
RD-903	3"	1	490.00
RD-904	4"	2	567.00

Chart A		
Pipe Size Height		
2"	7-1/8"	
3"	8-1/8"	
4"	8-5/8"	





# **Downspout Nozzles**

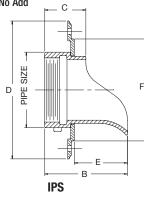
## RD-940

# **Downspout Nozzle**

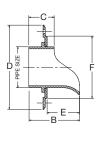
Model Number	Outlet Size	WT., Ibs.	List Price
RD-942, 3, 4	2, 3, 4"	12	\$1,445.00
RD-945, 6	5, 6"	18	2,591.00
RD-948	8"	22	3,539.00
RD-9410-NH	10"	25	4,617.00
RD-9412-NH	12"	29	5,715.00

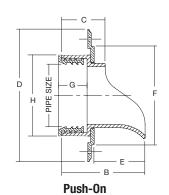
# **Options for RD-940 Series:**

Suffix	Description	List Price
-83	SS Bird Screen	\$733.00
-NH	No Hub	No Add
-P	Push-On Connection	No Add
	(3,4,6,8" Only)	









N	0	-	Н	Ш	b
	v			ч	N

IPS Threaded Connection						
Model	Pipe Size	В	C	D	E	F
RD-942	2"(51)	5-1/4"(133)	2-1/4"(57)	6-3/4"	3-1/2"(89)	4-3/4"(121)
RD-943	3"(76)	5-1/4"(133)	2-1/2"(63)	8-1/4"(210)	3-1/2"(89)	6-3/8"(162)
RD-944	4"(102)	5-1/4"(133)	2-3/4"(70)	9-1/8"(232)	3-1/2"(89)	7"(178)
RD-946	6"(152)	5-1/4"(133)	2-3/4"(70)	11-3/8"(289)	3-1/2"(89)	9"(229)
RD-948	8"(200)	6"(152)	3"(76)	13-3/8"(340)	4"(102)	10-3/4"(273)

	No Hub Connection						
Model	Pipe Size	В	C	D	E	F	
RD-942-NH	2"(51)	5-1/4"(133)	2-1/4"(57)	6-3/4"(171)	3-1/2"(89)	4-3/4"(121)	
RD-943-NH	3"(76)	5-1/4"(133)	2-1/2"(63)	8-1/4"(210)	3-1/2"(89)	6-3/8"(162)	
RD-944-NH	4"(102)	5-1/4"(133)	2-3/4"(70)	9-1/8"(232)	3-1/2"(89)	7"(178)	
RD-945-NH	5"(130)	5-1/4"(133)	3"(76)	9-1/4"(235)	3-3/8"(86)	7-1/4"(184)	
RD-946-NH	6"(152)	5-1/4"(133)	2-3/4"(70)	11-3/8"(289)	3-1/2"(89)	9"(229)	
RD-948-NH	8"(200)	6"(152)	3"(76)	13-3/8"(340)	4"(102)	10-3/4"(273)	
RD-9410-NH	10"(250)	5-3/4"(146)	3"(76)	15-1/4"(387)	3-3/4"(95)	13-1/16"(332)	
RD-9412-NH	12"(305)	6"(152)	3-1/4"(83)	17-1/4"(438)	3-3/4"(95)	15-1/16"(383)	

Push-On Connection								
Model	Pipe Size	В	C	D	E	F	G	Н
RD-943P	3"(76)	5-3/4"(146)	3"(76)	8-1/4"(210)	3-1/2"(89)	6"(152)	1-3/4"(44)	4-3/4"(121)
RD-944P	4"(102)	5-3/4"(146)	3"(676	9-1/8"(232)	3-1/2"(89)	6-3/4"(171)	1-3/4"(44)	5-1/2"(140)
RD-946P	6"(152)	6"(152)	3-3/4"(95)	11-3/8"(289)	3-1/2"(89)	8-3/4"(222)	2"(51)	7-3/4"(197)
RD-948P	8"(200)	7"(178)	4"(102)	13-3/8"(340)	4"(102)	10-3/4"(273)	2-1/2"(63)	10"(254)



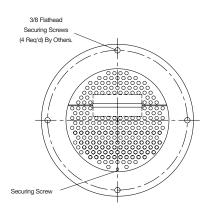
# **Downspout Nozzles**

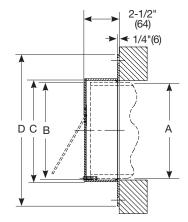
### RD-950

## **Stainless Steel Downspout Cover**

Model Number	Outlet Size	WT., lbs.	List Price
RD-953,4	3, 4"	8	\$3,878.00
RD-956	6"	9	4,097.00
RD-958	8"	10	4,291.00
RD-9510	10"	12	4,540.00
RD-9512	12"	14	4,540.00







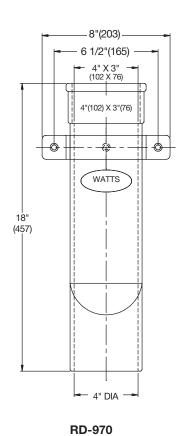
Options	£		OFO	Carriage
	I I ( 0 ) all	15100		Series
Optiono			000	COLICCI

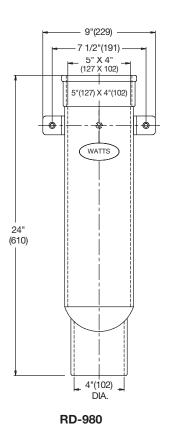
Suffix	Description	List Price
-6	Vandal Proof	204.50

## RD-970/980 Downspout Boot

Model Number	Outlet Size	WT., lbs.	List Price
RD-970	4" x 3"	20	\$1,099.00
RD-980	5" x 4"	30	1,753.00









### **Table Of Contents**

- Pictorial Index
- Recommendations
- Grease Interceptors

**Design & Operation** 

**Materials** 

**Pipe Connections** 

**Standard Configurations** 

Sizing

**Commonly Specified Options** 

**Installation Considerations** 

Maintenance & Cleaning

**Typical Installations** 

Oil Interceptors

**Design & Operation** 

**Materials** 

**Pipe Connections** 

Sizing

**Commonly Specified Options** 

**Installation Considerations** 

Maintenance & Cleaning

**Typical Installations** 

Sediment Interceptors

**Design & Operation** 

**Materials** 

**Pipe Connections** 

Sizing

**Commonly Specified Options** 

**Installation Considerations** 

Maintenance & Cleaning

**Typical Installations** 



### **Pictorial Index**



WD SERIES
PDI Certified Grease
Interceptor



WD-L SERIES
PDI Certified Low Rough-in
Grease Interceptor



GI-K SERIES Large Capacity Grease Interceptor



WD-A SERIES Semi-Automatic Draw-Off Grease Interceptor



**WD-LA SERIES** Low Rough-in Semi-Automatic Grease Interceptor



WD-H SERIES Grease Interceptor with Access Housing



WD-AH SERIES Semi-Automatic Grease Interceptor w/Housing



OI SERIES Oil Interceptor



OI-K SERIES Large Capacity Oil Interceptor



OI-ST SERIES
Oil Interceptor with Integral
Storage Tank



**SI-742** Hair, Plaster & Sediment Interceptor



SI-740-L Sediment & Hair Interceptor



SI-750 Cast Iron Hair Interceptor



SI-750-TO Chrome Plated Hair Interceptor



SI-762
Bottom Access Hair, Plaster
& Sediment Interceptor




**\$I-770**Solids Interceptor



# **Pictorial Index**



LI-800-SERIES Lint Interceptor



**LI-LT Series** Stainless Steel Lint Trough



**SA-SERIES** Heavy Duty Sand & Sediment Interceptor



ST-SERIES Sand Trap

#### Recommendations

Application	Product
Art rooms, dental labs, metal recovery Cooking, food prep	SI-742, SI-742-I, SI-762 WD Series, GI-K Series,
Commercial laundry, washing machines	LI-800 Series WD Series, GI-K Series
Dish cleaning sinks, dishwashers Elevator pits, oil spill areas	OI Series, OI-K Series
Hair wash sinks Sand & sediment run-off	SI-750, SI-750-TO SA Series, ST Series
Vehicle maintenance areas	OI Series, OI-K Series

## **Grease Interceptors**

## **Design & Operation**

Watts hydro-mechanical grease interceptors are designed to remove fats, oils, and grease from waste water. Grease interceptors prevent greasy substances from entering plumbing systems, septic fields, and waste water treatment facilities, where they are difficult to process, and create environmental problems. Commonly specified in commercial kitchen and food processing areas, properly specified and maintained interceptors keep drainage systems free of problematic grease accumulations.

Grease interceptors will separate all lighter-than-water substances, collecting them inside the interceptor, above the static water line. Design criteria is regulated by plumbing code, and generally follows or references criteria set forth by The Plumbing & Drainage Institute (PDI), which tests and certifies standard capacity interceptors. The accepted industry and PDI Standard (PDI-G101) is for interceptors to maintain 90% separation efficiency, up to their rated grease retention capacity (in. lbs.).

The interception process is accomplished by slowing incoming effluent with a flow restrictor (supplied with the interceptor), and directing it through baffling. The slowing and baffling processes enable greasy substances to accumulate on top of the static water line, and treated water to exit into the drainage system, through a trap leg on the outlet side of the interceptor.

#### **Materials**

#### **Acid Resistant Epoxy Coated Steel (standard)**

Interceptor bodies are 11 ga. cold rolled steel, with an oven cured, acid resistant baked grey epoxy coating, inside and out. Standard cover is epoxy coated 1/4" skid-proof checker plate steel, gasketed, and secured with hex head center bolt(s).

#### Stainless Steel (-SS)

11 gauge, in accordance with ASTM-351-Grade CF8 (Type 304) standard specification. Highly durable and resistant to corrosion.



## **Grease Interceptors**

## **Pipe Connections**

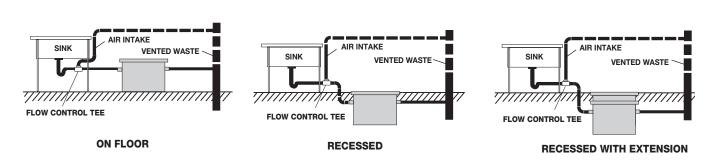
#### No hub (standard)

Butt connection using a no hub or neoprene coupling. Suitable for cast iron, plastic, and most other piping applications.

#### Threaded (-THD)

Female threaded outlet for connection to IPS threaded pipe.

## **Standard Configurations**



### Sizing

Grease interceptors are sized according to the rate of incoming flow, in gallons per minute (GPM). Associated with the incoming flow rate is an interceptor's capacity. The rated capacity, in lbs., is listed at twice the flow rate, in GPM. For example, a 10 GPM interceptor has a rated capacity of 20 lbs.

#### **General Procedure:**

#### To Determine the Flow Rate of Each Sink:

- **1.** Calculate the capacity of the sink in cubic inches:
  - \_\_\_\_\_(LENGTH) x \_\_\_\_\_(WIDTH) x \_\_\_\_\_ x (DEPTH) = \_\_\_\_CU. IN.
- 2. Convert the capacity from cubic inches to gallons per minute (GPM): \_\_\_\_\_CU.IN ÷ 231 = \_\_\_\_\_GPM.
- 3. Adjust for displacement: \_\_\_\_\_GPM x 0.75 = \_\_\_\_\_GPM.
- 4. Result is the flow rate required to drain the sink in one minute.\*

\*Note: If drain down time is not critical, an interceptor with a lesser flow rate, up to half the calculated flow rate may be specified.

Example:

Three compartment pot sink, each compartment 12" x 12" x 15"

- 1.  $12" \times 12" \times 15" = 2160 \text{ cu. in. } \times 3 \text{ comp.} = 6480 \text{ cu. in.}$
- 2.  $6480 \text{ cu. in.} \div 231 = 28 \text{ GPM.}$
- 3. 28 GPM x 0.75 = 21 GPM.

A 20 GPM interceptor would permit the sink to drain in slightly more than one minute.

\*Discharge from spray hoods is determined by the flow rate of the hood.

#### **Sizing For Multiple Fixtures:**

- 1. Determine the flow rate for each fixture to be serviced by the interceptor.
- 2. Add together 100% of the largest flow rate, 50% of the second largest, and 25% of all others.
- 3. Result is the recommended flow rate of the interceptor.

#### Example:

Fixture A: 35 GPM Flow Rate
 Fixture B: 26 GPM Flow Rate
 Fixture C: 18 GPM Flow Rate
 Fixture D: 12 GPM Flow Rate
 35 GPM (A) x 100% = 35 GPM

26 GPM (B) x 50% = 13 GPM 30 GPM (C + D) x 25% = 7.5 GPM

Total Flow Rate = 55.5 GPM

A 50 GPM interceptor is recommended for this installation.



## **Grease Interceptors**

# **Commonly Specified Options**

#### -B Sediment Bucket

Epoxy coated steel, located inside the interceptor on the inlet side. Collects large food or other particles.

Note: To the extent possible, solids should be collected prior to the interceptor, or at the fixture. Large particles approaching the interceptor can clog the flow restrictor, slowing drainage, and causing back-up difficulties. See Watts SI-770 Solids Interceptor.

#### -E Extension

Bolt-on extension, increases the invert dimension to accommodate below grade piping. Extensions can be installed after an interceptor is piped in.

#### -FC Flange & Clamp Device

Specified for above grade installations to secure a waterproofing membrane.

#### -HD Heavy Duty Traffic Cover

Rated 10.000 lbs. maximum safe live load.

Note: A minimum 3" extension is required with the -HD option.

#### -O Inlet and Outlet other than Standard Size

Flow is regulated by the flow restrictor, so mis-matched piping/interceptor connection sizes generally do not affect performance. Piping that does not match the interceptor connection size is typically accommodated with transition couplings or bushings.

#### **-US Buy American Compliant**

Product will be supplied with minimum 51% domestic content, in compliance with FAR 52.225-9 Buy American Act.

### **Installation Considerations**

- a) Grease interceptors should be located as near as possible to the fixture(s) being served. Long piping runs between a fixture and the interceptor will accumulate grease, causing drainage and clogging problems.
- b) Grease interceptors may be floor mounted, under or beside the sink, or recessed in the floor to allow passage of foot traffic, or connect to below grade piping.
- c) Grease interceptors may be installed outside, making sure all piping is below the frost line (see Options Extension).
- d) WD Series PDI Certified interceptors are supplied with an external flow restrictor, which must be installed between the last fixture serviced and the interceptor inlet. Other models may be supplied with internal flow control plates, located just inside the interceptor inlet. Check local plumbing codes for specific flow control requirements.
- e) Venting is recommended on both the inlet and outlet side of the interceptor, or as governed by local code. Units supplied with external flow controls are vented from the connection on the top of the flow control tee. Interceptor lids are gasketed, but venting is necessary to prevent odors from escaping through the lid.
- f) Grease interceptors do not replace fixture "traps". Fixtures must be trapped separately to prevent odors from the interceptor returning through the fixture drain.

# **Maintenance & Cleaning**

The capacity of the interceptor (lbs.), and the amount of incoming grease determine cleaning frequency. The amount of accumulated grease must be kept below the rated capacity of the interceptor to maintain proper separation efficiency.

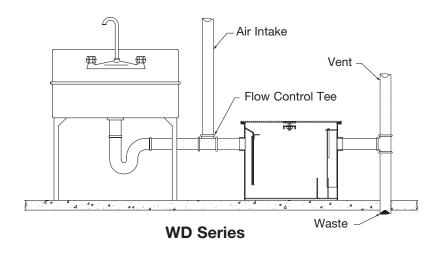
Manual operation grease interceptors are cleaned by removing the cover (secured with hex bolts), and scooping out grease accumulated at the top of the interceptor. Grease can be removed manually, or pumped by outside service. Check local ordinances for proper grease disposal.

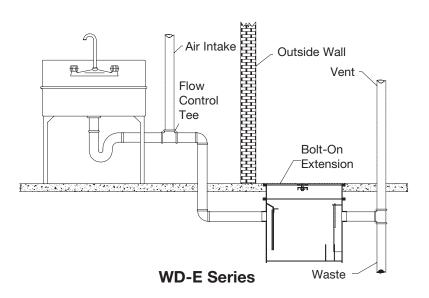
Semi-automatic interceptors are cleaned as follows:

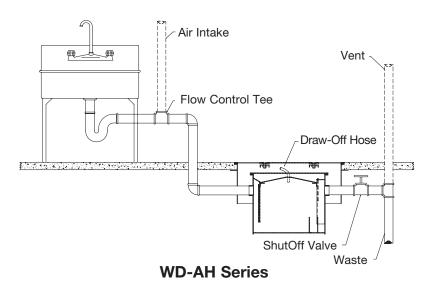
- 1) With the outlet valve open, run a full stream of hot water (140 degrees min.) through the interceptor for at least 2 minutes.
- 2) Allow unit to cool for approx. 3 minutes.
- 3) Close the valve on the outlet side of the interceptor.
- 4) Remove cap from top of interceptor and attach draw-off hose. Position hose to drain into waste receptacle.
- 5) Run hot water through the interceptor at a rate of 1.5-2.5 GPM.
- 6) The interceptor will fill, then force liquefied grease out through the top draw-off hose.
- 7) When clear water begins to discharge, the interceptor is clean.
- 8) Disconnect draw-off hose, and replace pipe cap.
- 9) Reopen valve on outlet. Interceptor is now ready for normal use.



# **Typical Grease Interceptor Installations**









#### Oil Interceptors

## **Design & Operation**

Watts oil interceptors are designed to separate oily waste from interior drainage systems, or exterior run-off areas. Commonly specified in service stations, vehicle maintenance facilities, and parking areas, oil interceptors prevent environmentally damaging and potentially dangerous oily substances from entering septic fields, run-off areas, and waste water treatment facilities.

Similar to grease interceptors in operation, oil interceptors accumulate lighter-than-water oily waste inside the interceptor, above the static water line. Typically oil is drained automatically from the interceptor through a draw-off valve, and gravity fed to an approved underground oil storage tank (by others), for storage and eventual removal.

#### **Materials**

#### **Acid Resistant Epoxy Coated Steel (standard)**

Interceptor bodies are 11 ga. cold rolled steel, with an oven cured, acid resistant baked grey epoxy coating, inside and out. Standard cover is epoxy coated 1/4" skid-proof checker plate steel, gasketed, and secured with hex head center bolt(s).

#### Stainless Steel (-SS)

11 gauge, in accordance with ASTM-351-Grade CF8 (Type 304) standard specification. Highly durable and resistant to corrosion.

#### **Pipe Connections**

#### No Hub (standard)

Butt connection using a no hub or neoprene coupling. Suitable for cast iron, plastic, and most other piping applications.

#### Threaded (-THD)

Female threaded outlet for connection to IPS threaded pipe.

## Sizing

Oil interceptors are sized according to the incoming rate of flow, in gallons per minute (GPM).

For most indoor applications, the flow rate can be calculated by adding maximum discharge rates of all potential water sources. For example, a standard 3/4" hose connection will discharge approx. 10 GPM. A service garage with three hose connections would have a maximum potential flow rate of 10 GPM x 3 = 30 GPM.

For outdoor applications involving rainwater run-off, flow rate should be derived from local rainfall tables, and the slope characteristics of the area to be drained.

# **Commonly Specified Options**

#### -B Sediment Bucket

Epoxy coated steel, located inside the interceptor on the inlet side. Collects large food or other particles.

<u>Note:</u> To the extent possible, solids should be collected prior to the interceptor, or at the fixture. Large particles approaching the interceptor can clog the flow restrictor, slowing drainage, and causing back-up difficulties. See Watts SI-770 Solids Interceptor.

#### -E Extension

Bolt-on extension, increases the invert dimension to accommodate below grade piping. Extensions can be installed after an interceptor is piped in.

#### -FC Flange & Clamp Device

Specified for above grade installations to secure a waterproofing membrane.

#### -HD Heavy Duty Traffic Cover

Rated 10,000 lbs. maximum safe live load.

Note: A minimum 3" extension is required with -HD option.

#### -O Inlet and Outlet other than Standard Size

Flow is regulated by the flow restrictor, so mismatched piping/interceptor connection sizes generally do not affect performance. Piping that does not match the interceptor connection size is typically accommodated with transition couplings or bushings.

#### **-US Buy American Compliant**

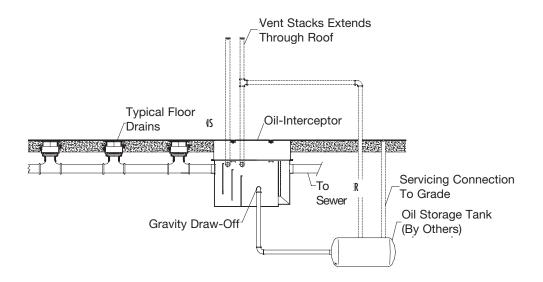
Product will be supplied with minimum 51% domestic content, in compliance with FAR 52.225-9 Buy American Act.



## **Oil Interceptors**


### **Installation Considerations**

- a) Oil interceptors may be floor mounted, but are typically recessed to connect to below grade piping from floor drains or trench drains.
- b) Check local ordinances for proper storage of accumulated oil. Typically provisions must be made to connect the oil interceptor to an approved underground oil storage tank (by others). Where conditions and codes permit, the oil interceptor may be housed inside a pit, and drained with a manual valve (by others) attached to the draw-off connection.
- c) Oil interceptors may be installed outside, making sure all piping is below the frost line (see Options Extension).
- d) Vent lines must be attached to the dual no hub vent connections on the side of the interceptor. The lines should be terminated outside the building, 12" apart in elevation, to allow circulation and venting of heavier-than-air fumes. Inlet piping should also be vented through the roof, or as governed by local code.



## **Maintenance & Cleaning**

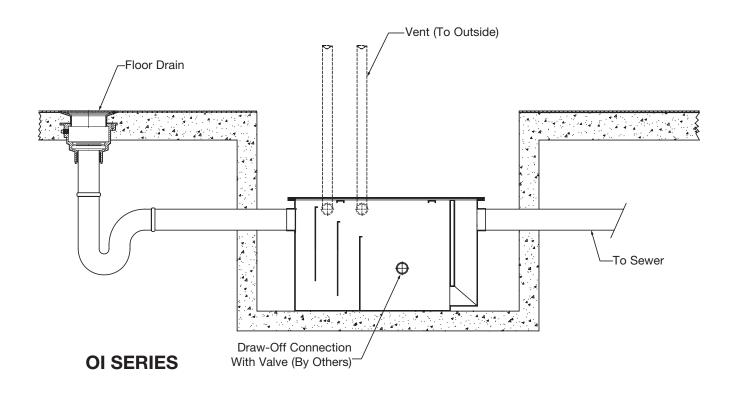
Oil interceptors are not designed to store oil for an extended period of time. Oil should be drawn off or drained into an approved oil storage tank, which would be serviced as required. If a manual valve is used, accumulated oil should be drained on a regular basis, depending upon the amount of incoming effluent. The oil interceptor lid should be removed periodically, and a visual inspection made, for sludge or other accumulations.

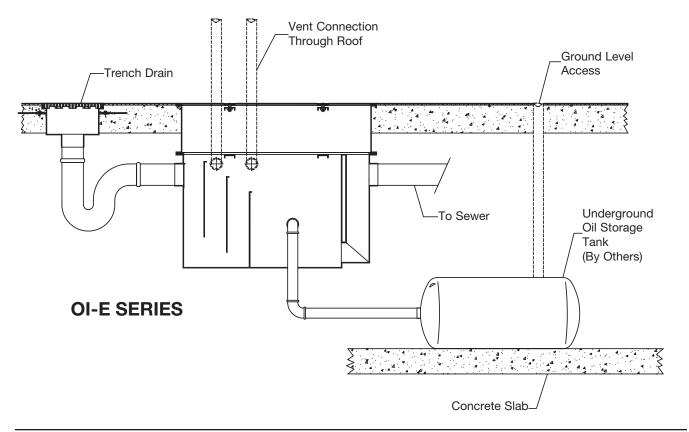


\*\*Note: Watts Oil Interceptors supplied standard with draw-off connection on right side and vent connections on left (when facing inlet).



# **Typical Oil Interceptor Installations**







## **Sediment Interceptors**

## **Design & Operation**

Watts sediment interceptors are designed to separate heavier-than water sediment, or floating debris, such as hair or lint, from plumbing waste systems. Sediment interceptors trap debris with a combination of screening, and gravity separation for heavier solids and sediments. Debris accumulates inside the interceptor, and is periodically removed.

#### **Materials**

#### **Acid Resistant Epoxy Coated Steel (standard)**

Interceptor bodies are 11 ga. cold rolled steel, with an oven cured, acid resistant baked grey epoxy coating, inside and out. Standard cover is epoxy coated 1/4" skid-proof checker plate steel, gasketed, and secured with hex head center bolt(s).

#### Stainless Steel (-SS)

11 gauge, in accordance with ASTM-351-Grade CF8 (Type 304) standard specification. Highly durable and resistant to corrosion.

## **Pipe Connections**

#### No Hub (standard)

Butt connection using a no hub or neoprene coupling. Suitable for cast iron, plastic, and most other piping applications.

#### Threaded (-THD)

Female threaded outlet for connection to IPS threaded pipe.

#### Sizing

Sediment interceptors are sized either by rate of flow, or anticipated amount of debris. See specification pages for specific flow rates and sizing.

## **Commonly Specified Options**

#### -E Extension

Bolt-on extension, increases the invert dimension to accommodate below grade piping. Extensions can be installed after an interceptor is piped in.

#### -FC Flange & Clamp Device

Specified for above grade installations to secure a waterproofing membrane.

#### -HD Heavy Duty Traffic Cover

Rated 10,000 lbs. maximum safe live load.

Note: A minimum 3" extension is required with -HD option.

#### -O Inlet and Outlet other than Standard Size

Flow is regulated by the flow restrictor, so mismatched piping/interceptor connection sizes generally do not affect performance. Piping that does not match the interceptor connection size is typically accommodated with transition couplings or bushings.

#### **-US Buy American Compliant**

Product will be supplied with minimum 51% domestic content, in compliance with FAR 52.225-9 Buy American Act.

#### -X Cover for Recessed Installation

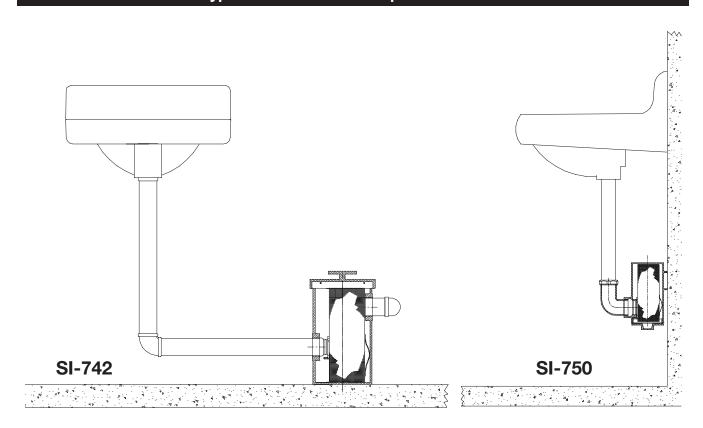
Allows smaller floor mounted interceptors to be recessed in the floor.

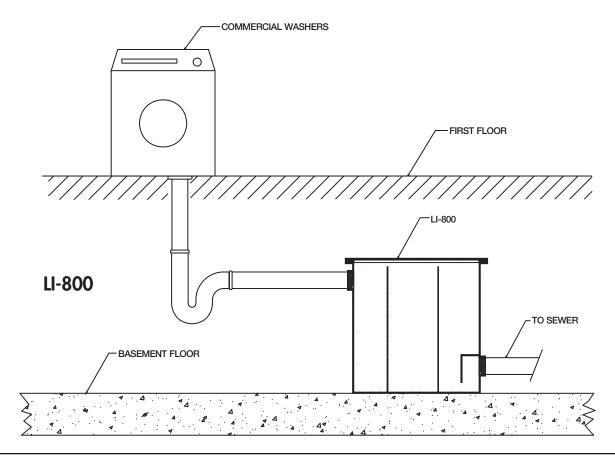
## **Maintenance & Cleaning**

Sediment interceptors must be routinely inspected and cleaned, in order to prevent clogging, and maintain operating efficiency. Maintenance frequency is dependent upon the specific application, and amount of incoming debris.



# **Typical Sediment Interceptor Installations**



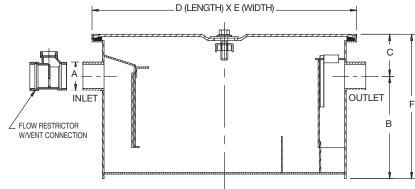




## **WD Series**

## **PDI Certified Grease Interceptor**











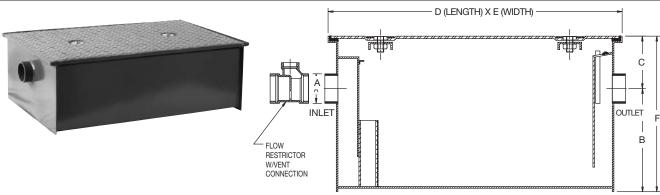


Interceptor Model Number	EDP#	List Price A.R.E.	-HD 10,000 Lbs. (Traffic Cover) Add	Flow Rate GPM	Grease Capacity Lbs.	A Inlet & Outlet	B Base to Center	C Top to Center	D Length	E Width	F Height	Weight Lbs.
WD-4	8150959	\$2,916.00	\$7,052.00	04	08	2"	7-3/4"	3-1/4"	16"	10"	11"	37.48
WD-7	8150960	4,051.00	7,458.00	07	14	2"	8-1/2"	3-1/2"	18"	13"	12"	54.01
WD-10	8150961	4,758.00	8,287.00	10	20	2"	8-1/2"	3-1/2"	21-3/4"	14"	12"	63.93
WD-15	8150962	7,052.00	9,160.00	15	30	2"	10-1/2"	3-1/2"	22"	15"	14"	74.07
WD-20	8150963	8,625.00	9,593.00	20	40	3"	11-1/2"	3-1/2"	24"	15-3/4"	15"	83.77
WD-25	8150964	9,692.00	10,127.00	25	50	3"	12"	4-1/2"	26"	16-1/2"	16-1/2"	95.90
WD-35	8150965	11,975.00	13,938.00	35	70	3"	14"	5"	30"	18"	19"	123.46
WD-50	8150966	15,856.00	15,292.00	50	100	4"	16"	5-1/2"	32"	22"	21-1/2"	160.94

<sup>\*-</sup>HD Option Requires Minimum 3" Extension

### **WD-L Series**

### PDI Certified Low-Rough-In Grease Interceptor



Interceptor Model Number	EDP#	List Price A.R.E.	Flow Rate GPM	Grease Capacity Lbs.	A Inlet & Outlet	B Base to Center	C Top to Center	D Length	E Width	F Height	Weight Lbs.
WD-20-L	8151237	\$11,627.00	20	40	3"	7-3/4"	4"	35"	23"	12"	62.10
WD-35-L	8151746	14,969.00	35	70	4"	7"	4-1/2"	41"	33"	12"	93.70
WD-50-L	8100892	25,358.00	50	100	4"	8-1/2"	5-1/2"	55"	33"	14"	130.70

#### \*Note: WD-50-L Not PDI Certified

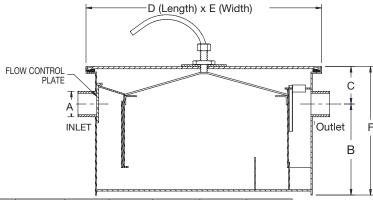
Optio	ns for WD & WD-L Series:				
Suffix	Description	List Price	Suffix	Description	List Price
-AL -B -E	Aluminum Cover Sediment Bucket Extension Up to 12" Extension over 12" add per inch	\$2,114.00 2,439.00 5,285.00 372.50	-0 -SS -THD	Inlet & Outlet other than Standard Size All Stainless Steel Threaded Connection	\$813.00 P.O.A. No Add
-FC	Flange & Clamp Device	1,990.00			



## **WD-A Series**

## **Semi-Automatic Draw-Off Grease Interceptor**



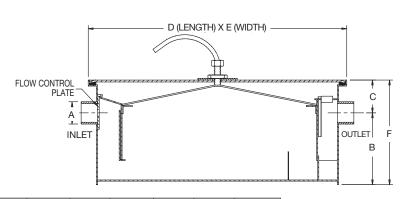


Interceptor Model Number	EDP#	List Price A.R.E.	Flow Rate GPM	Grease Capacity	A Inlet & Outlet	B Base to Center	C Top to Center	D Length	E Width	F Height	Weight Lbs.
WD-7-A	8185874	\$10,351.00	7	14	2"	8-1/2"	3-1/2"	18"	13"	12"	59.01
WD-10-A	8186041	12,242.00	10	20	2"	8-1/2"	3-1/2"	21-3/4"	14"	12"	68.93
WD-15-A	8185878	13,043.00	15	30	2"	10-1/2"	3-1/2"	22"	15"	14"	79.07
WD-20-A	8185818	16,767.00	20	40	3"	11-1/2"	3-1/2"	24"	15-3/4"	15"	88.77
WD-25-A	8185821	19,451.00	25	50	3"	12"	4-1/2"	26"	16-1/2"	16-1/2"	100.90
WD-35-A	8185828	19,953.00	35	70	3"	14"	5"	30"	18"	19"	128.46
WD-50-A	8186078	22,779.00	50	100	4"	16"	5-1/2"	32"	22"	21-1/2"	165.94
WD-75-A	8186016	27,099.00	75	150	4"	18-1/2"	5-1/2"	36"	24"	24"	N/A

## **WD-LA Series**

## Low Rough-In Semi-Automatic Draw-Off Grease Interceptor





Interceptor Model Number	EDP#	List Price A.R.E.	Flow Rate GPM	Grease Capacity Lbs.	A Inlet & Outlet	B Base to Center	C Top to Center	D Length	E Width	F Height	Weight Lbs.
WD-20-LA	8186042	\$19,342.00	20	40	3"	7-3/4"	4"	35"	23"	12"	67.10
WD-25-LA	8188164	20,709.00	25	50	3"	7-1/2"	4-1/2"	38"	28"	12"	N/A
WD-35-LA	8186006	27,264.00	35	70	4"	7"	4-1/2"	41"	33"	12"	98.70

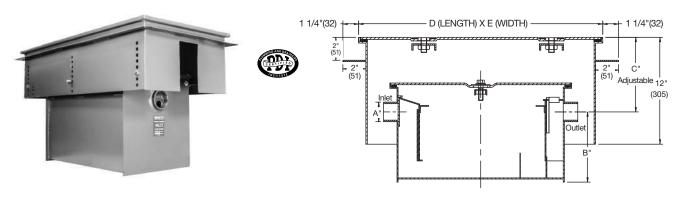
## Options for WD-A, WD-LA, WD-AH, WD-H Series:

Suffix	Description	List Price
-0	Inlet & Outlet other than Standared	\$813.00
-SS	All Stainless Steel	P.O.A.



### WD-H

### **Grease Interceptor with Access Housing**

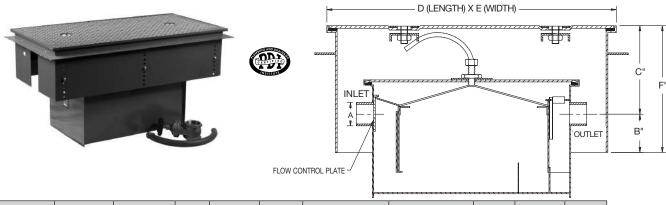


Interceptor Model Number	EDP#	List Price A.R.E.	Flow Rate GPM	Grease Capacity	A Inlet & Outlet	Base Min	B to Center Max.	Top to Min.	C Center Max.	D Length	E Width	F Height
WD-7-H	8187953	\$11,718.00	7	14	2"	٧	5-1/2"	5-1/4"	13-1/4"	35"	18-1/2"	12"
WD-10-H	8188389	12,745.00	10	20	2"	Α	5-1/2"	5-1/4"	13-1/4"	39"	19-1/2"	12"
WD-15-H	8187586	15,607.00	15	30	2"	R	5-1/2"	5-1/4"	13-1/4"	39"	20-1/2"	12"
WD-20-H	8185840	17,733.00	20	40	3"	I	5-1/2"	5-1/4"	13-1/4"	41"	21-1/2"	12"
WD-25-H	8185816	19,034.00	25	50	3"	Α	4-1/2"	6-1/4"	14-1/4"	43"	22"	12"
WD-35-H	8186158	21,731.00	35	70	3"	В	4"	6-3/4"	14-3/4"	47"	23-1/2"	12"
WD-50-H	8185902	30,070.00	50	100	4"	L	3-1/2"	7-1/4"	15-1/4"	49"	27-1/2"	12"
WD-75-H	8188724	38,723.00	75	150	4"	E	3-1/2"	7-3/4"	15-3/4"	53"	29-1/2"	12"

(Housing dimensions only; for Interceptor only dimensions, see WD-A Series)

### WD-AH Series

### Semi-Automatic Draw-Off Grease Interceptor with Access Housing



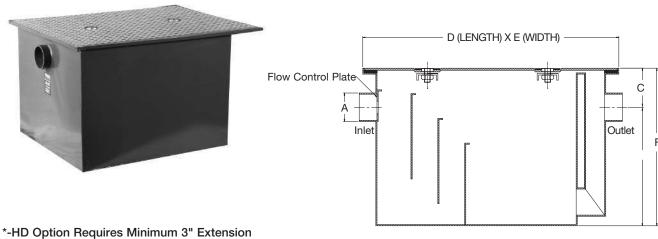
Interceptor Model Number	EDP#	List Price A.R.E.	Flow Rate GPM	Grease Capacity Lbs.	A Inlet & Outlet	Base Min	B to Center Max.	Top to	C Center Max.	D Length	E Width	F Height
Nullibel		A.n.E.	UPIVI	LUS.	Outlet	IVIIII	IVIAX.	IVIIII.	IVIAX.	Lengui	wiutii	neigiii
WD-7-AH	8186150	\$18,675.00	7	14	2"	V	5-1/2"	5-1/4"	13-1/4"	35"	18-1/2"	12"
WD-10-AH	8186167	21,906.00	10	20	2"	Α	5-1/2"	5-1/4"	13-1/4"	39"	19-1/2"	12"
WD-15-AH	8186613	23,785.00	15	30	2"	R	5-1/2"	5-1/4"	13-1/4"	39"	20-1/2"	12"
WD-20-AH	8186017	27,685.00	20	40	3"	1	5-1/2"	5-1/4"	13-1/4"	41"	21-1/2"	12"
WD-25-AH	8186040	30,566.00	25	50	3"	Α	4-1/2"	6-1/4"	14-1/4"	43"	22"	12"
WD-35-AH	8185887	31,839.00	35	70	3"	В	4"	6-3/4"	14-3/4"	47"	23-1/2"	12"
WD-50-AH	8185851	34,775.00	50	100	4"	L	3-1/2"	7-1/4"	15-1/4"	49"	27-1/2"	12"
WD-75-AH	8186085	41,672.00	75	150	4"	E	3-1/2"	7-3/4"	15-3/4"	53"	29-1/2"	12"

(Housing dimensions only; for Interceptor only dimensions, see WD-A Series)



#### **Large Capacity Grease Interceptor GI-K SERIES**

Interceptor Model Number	EDP#	List Price	-HD 10,000 lbs. (Traffic Cover)* Add	Flow Rate GPM	Grease Capacity Lbs.	A Inlet & Outlet	B Base to Center	C Top to Center	D Length	E Width	F Height	Weight Lbs.
GI-75-K	8142012	\$31,952.00	\$10,152.00	75	150	4"	18-1/2"	4-1/2"	39-3/4"	30-3/4"	23"	264.55
GI-100-K	8141970	35,952.00	13,971.00	100	200	4"	28-1/2"	4-1/2"	39-3/4"	30-3/4"	33"	317.46
GI-150-K	8141976	39,933.00	17,935.00	150	300	4"	38-1/2"	4-1/2"	39-3./4"	30-3/4"	43"	401.24
GI-200-K	8141981	42,281.00	20,457.00	200	400	4"	36-1/2"	6-1/2"	52"	34"	43"	493.83
GI-250-K	8185196	67,422.00	28,238.00	250	500	4"	39-1/2"	6-1/2"	52"	34"	46"	639.33
GI-300-K	8185587	79,294.00	36,171.00	300	600	6"	38"	10"	76"	48"	48"	848.77
GI-400-K	8186246	97,022.00	49,119.00	400	800	6"	42"	10"	83"	55"	52"	959.00
GI-500-K	8185903	115,098.00	60,147.00	500	1000	6"	53"	10"	91"	60"	63"	1289.69



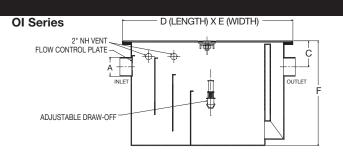
Opti	ons for GI-K Series:				
Suffix	Description	List Price	Suffix	Description	List Price
AL B E -FC	Aluminum Cover Sediment Bucket Extension Up to 12" Extension Over 12", add per inch Flange & Clamp Device (on extension only)	\$10,461.00 4,432.00 7,047.00 602.00 5,639.00	-0 -SS -THD	Inlet & Outlet Other Than Standard Size All Stainless Steel Threaded Connections	\$813.00 P.O.A. No Add



## **Oil Interceptors**

#### OI & OI-K Series **Oil Interceptors**

Interceptor Model Number	EDP#	Flow Rate GPM	List Price	-HD 10,000 (Traffic Cover)* Add
0I-10	8143676	10	\$6,489.00	\$6,891.00
0I-15	8143678	15	8,900.00	7,412.00
01-20	8143680	20	9,437.00	7,847.00
01-25	8143681	25	11,681.00	8,285.00
01-35	8141999	35	14,202.00	9,160.00
01-50	8143684	50	21,159.00	9,593.00

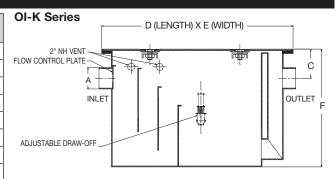


OI Series		Dimensional Data									
Interceptor Model Number	Flow Rate GPM	A	C	D Length	E Width	F Height	G	Н	J	K	
0I-10	10	3"	4"	22-1/4"	16-3/4"	11-1/2"	3-1/2"	11-1/2"	5"	4"	
0I-15	15	3"	4"	22-1/4"	16-3/4"	14-1/2"	5-1/2"	11-1/2"	5"	4"	
01-20	20	3"	4"	27-1/4"	19-1/4"	16-1/2"	6-1/2"	14-1/4"	6"	5"	
0I-25	25	3"	4"	27-1/4"	19-1/4"	18-1/4"	9-1/2"	14-1/4"	6"	5"	
01-35	35	4"	4"	33-3/4"	20-3/4"	18"	9-1/2"	18-1/2"	7"	6"	
01-50	50	4"	4"	33-3/4"	20-3/4"	21-1/2"	13"	18-1/2"	7"	6"	

Option	ns for OI Series:				
Suffix	Description	List Price	Suffix	Description	List Price
B E	Sediment Bucket Extension Up to 12" Extension Over 12", add per inch	\$2,439.00 5,285.00 372.50	-0 -SS -THD	Inlet & Outlet Other Than Standard Size All Stainless Steel Threaded Connections	\$813.00 P.O.A. No Add
_EC	Flance & Clamp Dovice	1 964 00			

#### **OI-K Series Dimensional Data**

Interceptor Model Number	EDP#	Flow Rate GPM	List Price	-HD 10,000 (Traffic Cover)* Add
0I-75-K	8143685	75	\$33,083.00	\$10,127.00
0I-100-K	8143677	100	44,388.00	13,936.00
0I-150-K	8185201	150	51,997.00	17,899.00
0I-200-K	8185203	200	62,752.00	20,412.00
0I-250-K	8185180	250	72,675.00	28,174.00
0I-300-K	8186165	300	82,286.00	36,170.00
0I-400-K	8186735	400	108,813.00	49,118.00
0I-500-K	8186543	500	137,248.00	60,011.00



Interceptor Model Number	Flow Rate GPM	Α	С	D Length	E Width	F Height	G	Н	J	К
0I-75-K	75	4"	4-1/2"	39-3/4"	30-3/4"	23"	9 1/2"(241)	21-3/4"	8"	7"
0I-100-K	100	4"	4-1/2"	39-3/4"	30-3/4"	33"	19 1/2"(495)	21-3/4"	8"	7"
0I-150-K	150	4"	4-1/2"	39-3/4"	30-3/4"	43"	29 1/2"(749)	21-3/4"	8"	7"
0I-200-K	200	4"	6-1/2"	52"	34"	43"	18 1/2"(470)	41"	8"	7"
0I-250-K	250	4"	6-1/2"	52"	34"	46"	30 1/2"(775)	45"	8"	7"
0I-300-K	300	6"	10"	76"	48"	48"	28"(711)	48"	12"	10"
0I-400-K	400	6"	10"	83"	55"	52"	32"(813)	52"	12"	10"
0I-500-K	500	6"	10"	91"	60"	63"	43"(1092)	63"	12"	10"

\*-HD Option Requires Minimum 3" Extension

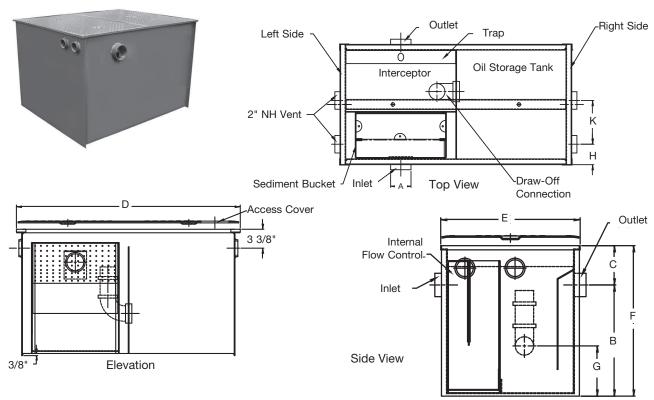
Option	ns for OI-K Series:				
Suffix	Description	List Price	Suffix	Description	List Price
B E FC	Sediment Bucket Extension Up to 12" Extension Over 12", add per inch Flange & Clamp Device	\$4,432.00 7,047.00 602.00 5,639.00	-SS -THD	Inlet & Outlet Other Than Standard Size All Stainless Steel Threaded Connections	\$813.00 P.O.A. No Add



## **Oil Interceptors**

## **OI-ST Series**

## Oil Interceptor w/Integral Storage Tank



Inter- ceptor Model Number	EDP#	List Price	-HD 10,000 Lbs. (Traffic Cover)* Add	Flow Rate GPM	Combined Volume Gal.	A Inlet & Outlet	B Base To Center	C Top To Center	D Length	E Width	F Height	G	Н	K	J
0I-10-ST	8188471	\$9,722.00	\$10,989.00	10	15	2"	8-1/2"	6"	24"	18"	14-1/2"	3"	4-1/2"	5-1/2"	6"
0I-15-ST	8189085	13,344.00	11,672.00	15	22	2"	12-1/2"	6"	33-3/4"	20-7/8"	18-1/2"	5	4-1/2"	7-1/2"	9"
0I-20-ST	8188641	16,130.00	12,361.00	20	32	3"	14-1/2"	6"	39-3/4"	20-7/8"	20-1/2"	6"	4-1/2"	7-1/2"	10-1/2"
0I-25-ST	8188760	17,514.00	12,410.00	25	35	3"	16-1/2"	6"	39-3/4"	20-7/8"	22-1/2"	7"	4-1/2"	7-1/2"	10-1/2"
0I-35-ST	8188636	21,280.00	13,734.00	35	65	4"	14-1/2"	6"	49-3/4"	32-7/8"	20-1/2"	6"	12"	6"	13"
0I-50-ST	8188581	21,600.00	14,434.00	50	78	4"	18-1/2"	6"	49-3/4"	32-7/8"	24-1/2"	8"	12"	6"	13"
0I-75-ST	8188538	49,626.00	15,175.00	75	214	4"	26-1/2"	6"	49-3/4"	40-7/8"	32-1/2"	16"	12"	12"	13"
0I-100-ST	8188967	53,833.00	20,917.00	100	303	4"	26-1/2"	9-1/2"	90"	58"	36"	20-1/2"	15"	20-1/2"	22-1/2"
0I-150-ST	8189060	66,617.00	26,854.00	150	358	4"	30"	14"	76"	66"	44"	24"	17"	24"	19"
0I-200-ST	8188535	94,102.00	30,669.00	200	453	4"	30-1/2"	17-1/2"	90"	73-1/4"	48"	24-1/2"	18"	25"	22-1/2"
0I-250-ST	8188916	109,009.00	42,238.00	250	590	4"	35-1/2"	15-1/2"	90"	73-1/4"	51"	29-1/2"	18"	25"	22-1/2"
0I-300-ST	8188812	123,512.00	54,254.00	300	816	6"	36-1/2"	15-1/2"	86"	94-7/8"	52"	29-1/2"	23-1/2"	33"	21-1/2"
0I-350-ST	-	144,729.00	62,495.00	350	1068	6"	43-1/2"	16-1/2"	94"	100-7/8"	60"	36-1/2"	24"	35"	23-1/2"
0I-400-ST	8189086	169,551.00	75,322.00	400	1111	6"	43"	17"	91"	107-7/8"	60"	36"	26"	38"	22-3/4"
0I-500-ST	8189024	182,593.00	89,667.00	500	1242	6"	46"	20"	83"	118-7/8"	66"	39"	30"	42"	20-3/4"

<sup>\*-</sup>HD Option Requires Minimum 3" Extension

Optio	Options for OI-ST Series:								
Suffix	Description	List Price	Suffix	Description	List Price				
E E FC	Extension Up to 12" Extension over 12", add per inch Flange & Clamp Device	\$8,770.00 602.00 5,639.00	-0 -SS -THD	Inlet & Outlet Other Than Standard Size All Stainless Steel Threaded Connections	\$813.00 P.O.A. No Add				



## **Hair, Sediment & Solids Interceptors**

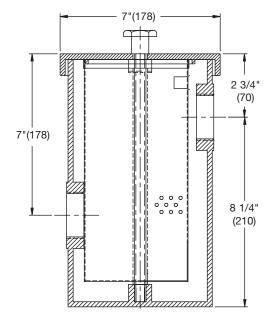
## SI-742

## Hair, Plaster, & Sediment Interceptor

Model Number	EDP#	Description	List Price
SI-742	8135382	cast aluminum	\$1,647.00
SI-742-SS	8145690	stainless steel	8,270.00



Opti	Options for SI-742 Series:								
Suffix	Suffix Description L								
-X	Cover for Recessed Installation	\$635.00							





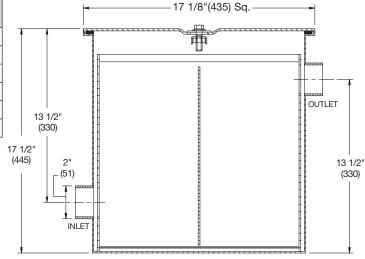
## SI-740-L

### **Large Capacity Sediment Interceptor**

Model Number	EDP#	Outlet	Description	List Price
SI-742-L	8187634	2"	Epoxy Coated Steel	\$5,755.00
SI-743-L	8145692	3"	Epoxy Coated Steel	6,568.00
SI-744-L	8185845	4"	Epoxy Coated Steel	6,568.00
SI-742-L-SS	8151783	2"	Stainless Steel	10,553.00
SI-743-L-SS	8185458	3"	Stainless Steel	11,362.00
SI-744-L-SS	8190282	4"	Stainless Steel	11,362.00



Optio	ns for SI-740-L:	
Suffix	Description	List Price
-E	Extension Up To 12"	\$5,285.00
	Each Additional Inch	372.50

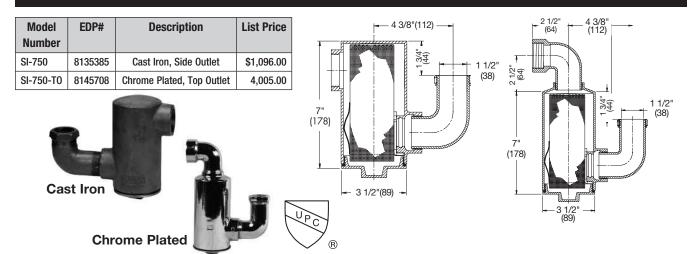






## **Hair, Sediment & Solids Interceptors**

## SI-750 & SI-750-TO Hair Interceptor



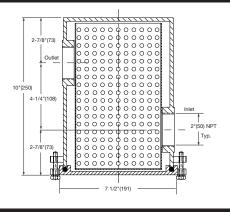
#### SI-762

### Bottom Access Hair, Plaster, & Sediment Intercetor

Model Number	EDP#	Description	Weight Lbs.	List Price
SI-762	8186577	Epoxy Coated Steel	22	\$1,647.00







### SI-770

#### **Solids Interceptor**

Interceptor Model	EDP#	List Price	Inlet/ Outlet	Flow Rate	Solids Cap.				Wt. Lbs.
Number			Size	GPM	Cubic Ft.	C	D/E	G	
SI-770-100	8188175	\$3,245.00	2	4	0.20	10"	7-1/4"	11-3/4"	13.87
SI-770-200	8188611	3,301.00	2	7	0.29	11-1/8"	8-1/8"	13-3/4"	16.75
SI-770-300	8188329	3,419.00	2	10	0.33	11-3/4"	8-1/4	15-7/8"	18.98
SI-770-400	8157664	3,659.00	3	15	0.38	13-3/8"	9-3/8"	18-5/8"	23.89
SI-770-500	8188612	3,875.00	3	20	0.66	15"	11-3/4"	19-1/8"	26.34
SI-770-600	8188613	4,181.00	3	25	0.79	17"	12-1/2"	21-3/4"	32.19
SI-770-700	8188614	4,436.00	3	35	1.17	18-3/4"	14-1/4"	24-3/8"	36.59
SI-770-800	8188350	4,757.00	4	50	1.35	21-1/8"	16"	24-3/8"	39.89
SI-770-900	8188658	5,142.00	4	75	1.61	22-3/4"	18-1/2"	24-3/8"	39.00
SI-770-1000	8188659	15,930.00	4	100	1.80	27"	23"	24-3/8"	42.00

	11 7/8"(301)
Inlet	Outlet
D"	E"
_	- 10 3/8"(264) -
	$\phi$

## Options for SI-770

Suffix	Description	List Price
-E	Extension Up to 12"	\$5,285.00
	Extension Over 12", add per inch	372.50
-0	Inlet & Outlet Other Than Standard Size	813.00
-SS	All Stainless Steel	P.O.A.
-THD	Threaded Connections	No Add



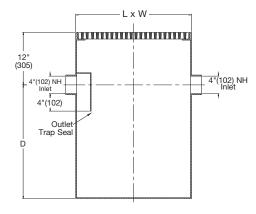




## **Lint & Sand Interceptors**

## ST Series Sand Trap

Interceptor Model	EDP#	List Price	Flow Rate	Inlet & Outlet	L	W	D	Capa- city	No. of
Number		11100	11000	Outdot	Length	Width		Gal.	Grates
ST-20	8188646	\$15,998.00	20	4"	24"	24"	26"	60	1
ST-50	8188674	27,135.00	50	4"	48"	24"	26"	120	2
ST-150	8189182	81,994.00	150	4"	48"	48"	38"	360	4
ST-250	8189183	85,330.00	250	6"	72"	48"	39	540	6
ST-500	8189184	104,986.00	500	6"	120"	48"	51"	1200	10







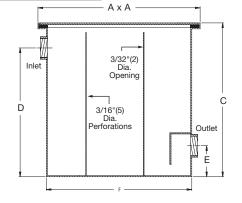
Option	Options for ST Series:								
Suffix	Description	List Price	Suffix	Description	List Price				
-E	Extension Up to 12" Each Additional Inch	\$8,806.00 602.00	-THD -Q	Threaded Connections Special (Describe)	No Add P.O.A.				
-0 -ST	Inlet & Outlet Non-Standard	813.00 1 959 00							

## LI-800 Lint Interceptor

Model Number	EDP#	List Price	Size/No. of Machines	Inlet / Outlet Size	Flow Rate GPM	Approx. Weight/ Lbs.	A	С	D	E	F
LI-803	8185896	\$12,799.00	3	2"	30	93	17"	16-1/2"	13-1/2"	3-1/4"	15-1/4"
LI-807	8145748	14,893.00	7	3"	70	155	25"	20"	16-1/2"	3-1/4"	23-1/4"
LI-810	8145747	17,521.00	10	4"	100	271	33"	28"	20-1/8"	4"	31-1/4"
LI-820	8150855	21,275.00	20	4"	200	404	40	35"	27-1/8"	4"	38-1/4"
LI-830	8145749	24,642.00	30	6"	300	654	45"	40"	28-1/8"	5"	43-1/4"
LI-840	8185181	28,104.00	40	6"	400	723	48"	43"	31-1/8"	5"	46-1/4"
LI-850	8185210	31,548.00	50	6"	500	911	52"	47"	35-1/8"	5#	50-1/4"



Options for LI-800							
Suffix	Description	List Price					
-E	Extension Up to 12"	\$3,003.00					
	Each Additional Inch	372.50					
-HD	10,000 Traffic Cover*	P.O.A.					
-0	Inlet & Outlet other than Standard	813.00					
-SS	All Stainless Steel	P.O.A.					







## **Lint & Sand Interceptors**

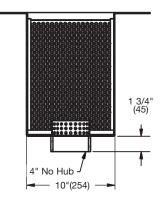
## **LI-LT Series**


## **Stainless Steel Lint Trough**

Model Number	EDP #	Length	List Price
LI-12-LT	8189161	12'	\$35,991.00
LI-8-LT	8189776	8'	29,129.00
LI-4-LT	8189401	4'	22,267.00

Note: Custom lengths available at \$5,558.00 per foot. (Call for Availability)







Options for Li-Li						
Suffix	Description	List Price				
-4	4' Base Option	\$22,267.00				

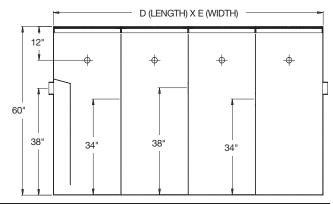
## **SA-Series**

## **Heavy Duty Sand & Sediment Interceptor**

Model Number	EDP#	GPM	Wt., Lbs.	Cu. Ft.	Length	Width	Height	List Price	-HD 10,000 (Add) (Traffic Cover)
SA-310	8186454	300	1600	43	60"	36"	60"	\$47,544.00	\$9,538.00
SA-410	8187188	400	1750	54	72"	36"	60"	73,221.00	12,537.00
SA-510	8154227	500	2100	72	96"	36"	60"	98,064.00	18,260.00
SA-610	8153021	600	2500	81	108"	36"	60"	100,357.00	20,628.00
SA-710	8187789	700	2700	90	120"	36"	60"	109,518.00	22,750.00
SA-810	8190286	800	3000	108	144"	36"	60"	112,860.00	23,580.00
SA-1010	-	1000	3640	135	180"	36"	60"	134,341.00	25,226.00

## \*-HD Option Requires Minimum 4" Extension

Options for SA-Series						
Suffix	Description	List Price				
-E	Extension Up to 12"	\$8,770.00				
	Each Additiona Inch	602.00				
-FC	Flange & Clamp Device	5,639.00				
-0	Inlet & Outlet other than Standard	813.00				





## **Table Of Contents**

- Pictorial Index
- Product Recommendations
- Cleanout Selection Factors

**Materials** 

**Pipe Connections** 

**Load Ratings** 

**Design Considerations** 

**Commonly Specified Options** 

**Typical Installations** 



## **Pictorial Index**



**CO-190-PR**Pronto; Cast Iron Adj. Floor
Cleanout w/Integrated Level



CO-190-PR-60 Pronto; PVC Adj. Floor Cleanout w/Integrated Level



**CO-200-H** Elastomeric Flange



CO-200-R Round NB Top



CO-200-RC Carpet Marker



**CO-200-RFC7**Surface Membrane Clamp



CO-200-RX HD Round NB Top



CO-200-RX-4 HD Round DI Top



CO-200-S Square NB Top



**CO-200-SX** HD Square NB Top



CO-200-SX-4 HD Square DI Top



CO-200-T Round w/Tile Recess



**CO-200-TS**Square w/Tile Recess



**CO-200-U** Round w/Terrazzo Recess



**CO-200-US** Square w/Terrazzo Recess



**CO-260** 8" dia. HD Top



## **Pictorial Index**



**CO-270** 7" Dia. Non-Adjustable Top



CO-300-MF **HD Access Housing** 



CO-300-R **Round Access Cover** 



CO-300-S **Square Access Cover** 



**CO-380** Cleanout Ferrule



CO-380-RD Wall Cleanout Ferrule with **Stainless Steel Cover** 



CO-390-E **General Purpose** 



**CO-410** Floor Access Housing



CO-440-RD Wall Cleanout w/Poly Plug



CO-450-RD CI Wall Cleanout



CO-460 Stack Cleanout



CO-460-RD Stack Cleanout w/SS cover



CO-480-RD SS Cover & Screw



CO-590 **Brass Plug** 



CO-590-RD Wall Cleanout with **Brass Plug** 



CO-600-R **Isolation Cleanout** 



## Pictorial Index



**CO-1190-PR**Pronto; Cast Iron Adj. Floor
Cleanout w/Integrated Level



CO-1190-PR-60 Pronto; PVC Adj. Floor Cleanout w/Integrated Level



CO-1200-R HD Round SS Top



CO-1200-RX
XHD Round SS Top



CO-1200-S HD Square SS Top



CO-1200-SX XHD Square SS Top

### Recommendations

#### **Application Product** Basement areas CO-200-RX-4, CO-390-E Clinical & surgical areas CO-1200-R-28, CO-1200-S-28 Floor access covers CO-300-R, CO-300-S, CO-410 Food preparation areas CO-1200-R, CO-1200-S Garage and service bays CO-260, CO-270 Industrial and warehouse areas CO-200-RX, CO-200-RX-4, CO-200-SX, CO-200-SX-4 Interior carpeted areas CO-200-RC, CO-200-CF Interior finished areas CO-200-R, CO-200-S Maintenance & boiler rooms CO-200-RX-4, CO-380 Outdoor parking areas CO-300-MF Outdoor walkways CO-200-RX, CO-200-SX Rubberized poured flooring CO-200-H Rubberized sheet flooring CO-200-RFC7 Sanitary manufacturing areas CO-1200-RX-28, CO-1200-SX-28 Stack bases CO-460, CO-460-RD Stairwells CO-200-RX-4, CO-390-E Terrazzo floors (recessed cover) CO-200-U, CO-200-US Tile floors (recessed cover) CO-200-T, CO-200-TS Wall access covers CO-480-RD Wall stubouts CO-440-RD, CO-450-RD, CO-590-RD



### **Cleanout Selection Factors**

### Materials

#### Cast iron epoxy coated\*

Industrial grade cast iron, finished with Watts gray acid resistant epoxy coating.

NOTE: Watts Drainage standard epoxy coating is designed for interim protection of iron components during processing, shipping, and construction. It is not intended to protect surfaces subject to traffic, or environmental conditions. Exposed iron surfaces should be expected to show surface oxidation (rusting) after a short period of time.

#### **Nickel bronze**

Nickel bronze alloy is homogenous, highly resistant to wear, and will not be discolored by weather or traffic. Appearance is silvery, and compliments most interior and exterior finishes.

#### Stainless steel

In accordance with ASTM A-351-Grade CF8 (Type 304) standard specification. Highly durable and resistant to corrosion.

#### **Ductile iron epoxy coated\***

Superior impact resistance and durability compared to standard cast iron. Watts supplies ductile iron drain grates standard, finished with gray acid resistant epoxy coating.

#### **PVC or ABS**

Most floor and area drains can be specified with optional PVC (-60) or ABS (-61) plastic bodies for direct sch. 40 solvent weld connection.

#### Pipe Connections

#### No hub (standard)

Butt connection using a no hub or neoprene coupling. Suitable for cast iron, plastic, and most other piping applications.

#### Push-on (-P)

ASTM C-564 gasket connection, with pipe stop. Suitable for no hub or service weight cast iron, sch. 40 plastic, and steel pipe. Not recommended for above grade.

#### Inside caulk (-X)

Used for lead and oakum joints, pipe is inserted through a caulk ring on the drain outlet.

#### PVC (-60) or ABS (-61) socket

For direct solvent weld connection to sch. 40 plastic pipe.

#### Threaded (-THD)

Female threaded outlet for connection to IPS threaded pipe.

### Load Ratings

Load ratings are based upon maximum anticipated traffic, in accordance with American National Standards AMSE A112.21.1M. See specification pages for specific load rating data.

Light Duty (LD) - Safe live load under 2000 obs.

Medium Duty (MD) - Safe live load 2000-4999 lbs.

Heavy Duty (HD) - Safe live load 5000-7499 lbs.

Extra Heavy Duty (XHD) - Safe live load 7500-10,000 lbs.

Special Duty (SD) - Safe live load over 10,000 lbs.

### **Design Considerations**

#### **Cleanout Plugs**

Straight thread ANSI gasketed brass plugs are standard in all metal cleanouts. PVC/ABS cleanouts are supplied with a two-piece gasket seal poly plug. All Watts cleanout plugs are gastight, water tight, removable, and hold test.

#### Finished/Unfinished Areas

Finished area top specifications should be nickel bronze, or optional stainless steel. Ductile iron is typically used in unfinished areas, where appearance is not a primary concern.

#### Fixed/Adjustable Tops

Adjustable top drains enable vertical adjustment of the top assembly, to more easily match the finished floor level.

#### **Commonly Specified Options**

#### -6 Vandal Proof

Grate secured with Allen Head screws. Security screws (Torx & Pin, Allen and Pin) may be specified for high security applications.

#### -13 Galvanized

Standard zinc galvanizing, commonly specified above grade in highly corrosive coastal environments or industrial areas.

#### -C Membrane Clamp

Specified in floors with a waterproofing membrane, generally in above grade applications.

#### -CF Carpet Clamping Flange

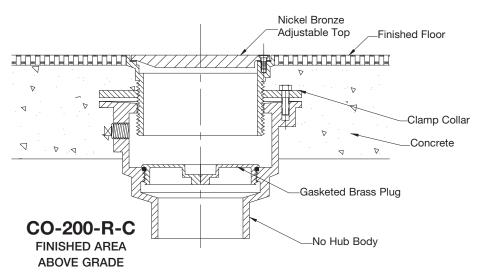
For CO-200-R, securely clamps carpeting to the cleanout cover.

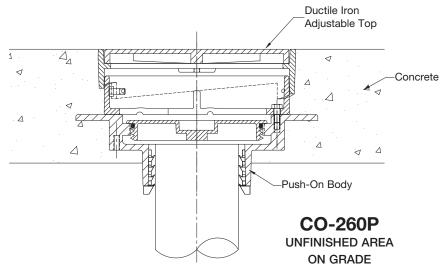
#### **-US Buy American Compliant**

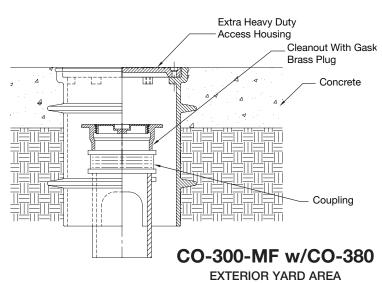
Product will be supplied with minimum 51% domestic content, in compliance with FAR 52.225-9 Buy American Act.



## **Typical Installations**

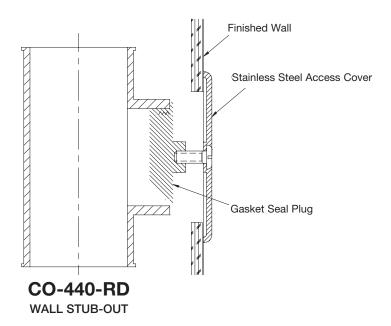


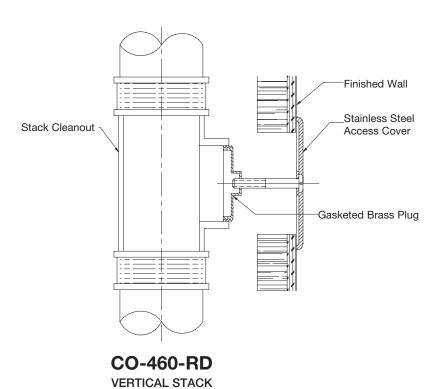






## **Typical Installations**

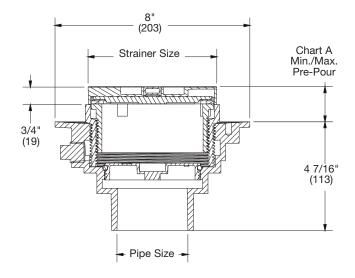




## CO-190-PR

## Pronto!® Cast Iron Floor Cleanout with Integrated Level

Model Number	Wt., Lbs.	Pipe Size	Cover Size	Cover	List Price
CO-192-PR5	14	2"(51)	5"(127)	nickel bronze	\$1,234.00
CO-192-PR6	16	2"(51)	6"(152)	nickel bronze	1,268.00
CO-193-PR5	14	3"(76)	5"(127)	nickel bronze	1,268.00
CO-193-PR6	16	3"(76)	6"(152)	nickel bronze	1,333.00
CO-194-PR5	14	4"(102)	5"(127)	nickel bronze	1,402.00
CO-194-PR6	16	4"(102)	6"(152)	nickel bronze	1,467.00
CO-192P-PR5	13	2"(51)	5"(127)	nickel bronze	1,234.00
CO-192P-PR6	15	2"(51)	6"(152)	nickel bronze	1,268.00
CO-193P-PR5	13	3"(76)	5"(127)	nickel bronze	1,268.00
CO-193P-PR6	15	3"(76)	6"(152)	nickel bronze	1,333.00
CO-194P-PR5	13	4"(102)	5"(127)	nickel bronze	1,402.00
CO-194P-PR6	15	4"(102)	6"(152)	nickel bronze	1,467.00





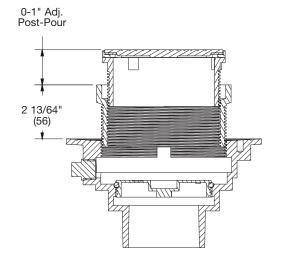


Patent No. USD897503 and Patents Pending

Chart A							
Cover Size	Min.	Max.	Load Rating				
5"(127)	1 7/16"(37)	2 15/16"(75)	MD				
6"(152)	1 7/16"(37)	2 15/16"(75)	LD				

Chart B					
Pipe Size	Std. No Hub	P Push On			
2"(51)	4 7/16"(113)	4 7/8"(124)			
3"(76)	4 7/16"(113)	4 7/8"(124)			
4"(102)	4 7/16"(113)	4 7/8"(124)			

Options	for CO-190-PR:	
Suffix	Description	List Price
-C	SS Membrane Clamp	\$278.50

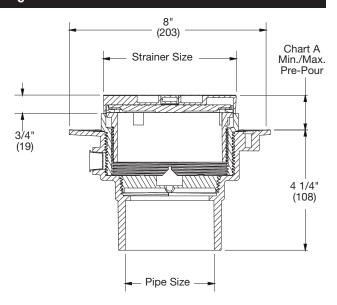




## CO-190-PR-60

## Pronto!® PVC Floor Cleanout with Integrated Level

Model Number	Wt., Lbs.	Pipe Size	Cover Size	Cover	List Price
CO-192-PR5-60	5	2"(51)	5"(127)	nickel bronze	\$834.50
CO-192-PR6-60	6	2"(51)	6"(152)	nickel bronze	866.00
CO-193-PR5-60	5	3"(76)	5"(127)	nickel bronze	867.00
CO-193-PR6-60	6	3"(76)	6"(152)	nickel bronze	933.50
CO-194-PR5-60	5	4"(102)	5"(127)	nickel bronze	1,000.00
CO-194-PR6-60	6	4"(102)	6"(152)	nickel bronze	1,067.00
CO-192N-PR5-60	4	2"(51)	5"(127)	nickel bronze	834.00
CO-192N-PR6-60	5	2"(51)	6"(152)	nickel bronze	866.00
CO-193N-PR5-60	4	3"(76)	5"(127)	nickel bronze	866.00
CO-193N-PR6-60	5	3"(76)	6"(152)	nickel bronze	933.50
CO-194N-PR5-60	4	4"(102)	5"(127)	nickel bronze	1,000.00
CO-194N-PR6-60	5	4"(102)	6"(152)	nickel bronze	1,067.00





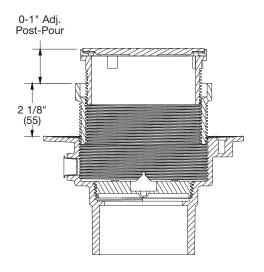


Patent No. USD897503 and Patents Pending

Chart A					
Cover Size	Min.	Max.	Load Rating		
5"(127)	1 7/16"(37)	2 15/16"(75)	MD		
6"(152)	1 7/16"(37)	2 15/16"(75)	LD		

Chart B					
Pipe Size	No Hub				
2"(51)	4 1/4"(108)	4 3/4"(121)			
3"(76)	4 1/4"(108)	4 3/4"(121)			
4"(102)	4 1/4"(108)	4 3/4"(121)			

Options	for CO-190-PR-60:	
Suffix	Description	List Price
-C	SS Membrane Clamp	\$278.50



## CO-200-R

## Floor Cleanout with Round Top



Model Number	Wt., Lbs.	Pipe Size	Cover	List Price
CO-202-R	11	2"	nickel bronze	\$834.50
CO-203-R	11	3"	nickel bronze	881.50
CO-204-R	11	4"	nickel bronze	1,176.00



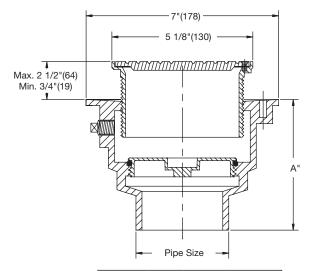


Chart A						
Pipe Size	NH	Push-On	PVC/ABS			
2"	4-3/4"	5-1/2"	4"			
3"	4-3/4"	5-1/2"	4"			
4"	4-3/4"	5-1/2"	4"			

### CO-200-RC

## Floor Cleanout with Round Top, Carpet Marker



Model Number	Wt., Lbs.	Pipe Size	Cover	List Price
CO-202-RC	11	2"	nickel bronze	\$935.50
CO-203-RC	11	3"	nickel bronze	984.00
CO-204-RC	11	4"	nickel bronze	1,280.00



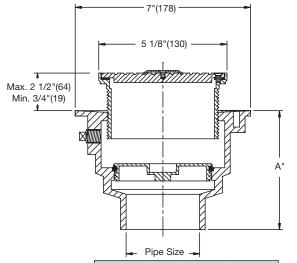


Chart A						
Pipe Size	Pipe Size NH Push-On					
2"	4-3/4"	5-1/2"	4"			
3"	4-3/4"	5-1/2"	4"			
4"	4-3/4"	5-1/2"	4"			

Options	s for CO-200:				
Suffix	Description	List Price	Suffix	Description	List Price
None	No Hub Outlet	No Add	-6	Vandal Proof	\$129.00
Р	Push-On Outlet	No Add	-13	Galvanized Body	293.00
-X	Inside Caulk	No Add	-60	PVC Body w/Poly Plug	No Add
-C	Membrane Clamp	\$143.50	-61	ABS Body w/Poly Plug	No Add
-CF	Carpet Clamping Flange	380.50			



## CO-200-RFC7 Floor Cleanout with Surface Membrane Clamp

Model Number	Wt., Lbs.	Pipe Size	Cover	List Price
CO-202-RFC7	13	2"	nickel bronze	\$2,247.00
CO-203-RFC7	13	3"	nickel bronze	2,295.00
CO-204-RFC7	13	4"	nickel bronze	2,591.00



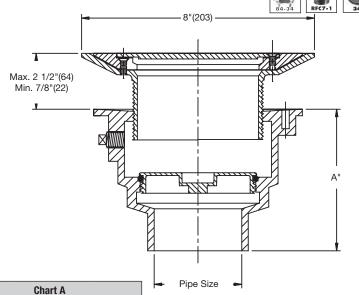


Chart A							
Pipe Size	Push-On	PVC/ABS					
2"	4-3/4"	5-1/2"	4"				
3"	4-3/4"	5-1/2"	4"				
4"	4-3/4"	5-1/2"	4"				

## CO-200-RX Floor Cleanout with Heavy Duty Round Top

Model Number	Wt., Lbs.	Pipe Size	Cover	List Price
CO-202-RX	12	2"	nickel bronze	\$1,038.00
CO-203-RX	12	3"	nickel bronze	1,089.00
CO-204-RX	12	4"	nickel bronze	1,381.00



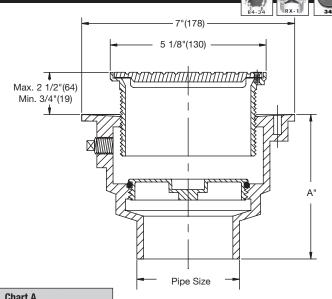


Chart A							
Pipe Size	PVC/ABS						
2"	4-3/4"	5-1/2"	4"				
3"	4-3/4"	5-1/2"	4"				
4"	4-3/4"	5-1/2"	4"				

Options	s for CO-200-RFC7/RX:				
Suffix	Description	List Price	Suffix	Description	List Price
None P -X -C	No Hub Outlet Push-On Outlet Inside Caulk Membrane Clamp	No Add No Add No Add \$157.00	-6 -13 -60 -61	Vandal Proof Galvanized Body PVC Body w/Poly Plug ABS Body w/Poly Plug	\$142.00 293.00 No Add No Add



## CO-200-RX-4 Floor Cleanout with Ductile Iron Top

Model Number	Wt., Lbs.	Pipe Size	Cover	List Price
CO-202-RX-4	12	2"	ductile iron	\$562.00
CO-203-RX-4	12	3"	ductile iron	651.00
CO-204-RX-4	12	4"	ductile iron	796.00



Options for CO-200-RX-4:				
Suffix	Description	List Price		
-13	All Galvanized	\$325.50		

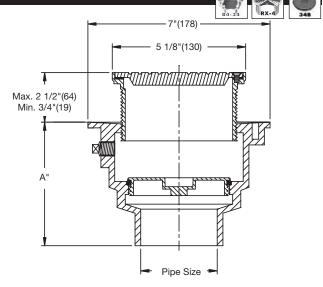
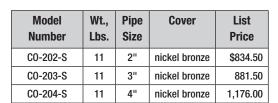


Chart A							
Pipe Size	PVC/ABS						
2"	4-3/4"	5-1/2"	4"				
3"	4-3/4"	5-1/2"	4"				
4"	4-3/4"	5-1/2"	4"				

## CO-200-S Floor Cleanout with Square Top

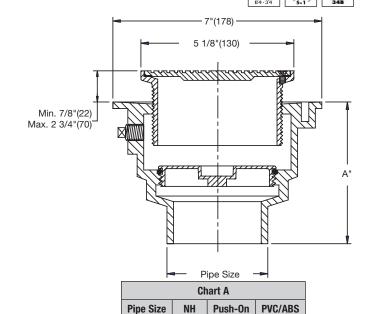




Push-On Outlet

Inside Caulk

Membrane Clamp



4-3/4"

Galvanized Body PVC Body w/Poly Plug ABS Body w/Poly Plug

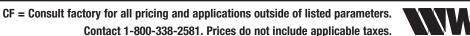
5-1/2"

								_
				3"	4-3/4"	5-1/2"	4"	
				4"	4-3/4"	5-1/2"	4"	]
Options f	for CO-200-RX-4/S:							
Suffix	Description	List Price	Suffix	Des	cription			List Price
None	No Hub Outlet	No Add	-6	Van	dal Proof	:		\$129.00

No Add

No Add

\$143.50



-13 -60



293.00

No Add

No Add

-X -C

## CO-200-SX

## Floor Cleanout with Heavy Duty Square Top



Model Number	Wt., Lbs.	Pipe Size	Cover	List Price
CO-202-SX	12	2"	nickel bronze	\$1,038.00
CO-203-SX	12	3"	nickel bronze	1,089.00
C0-204-SX	12	4"	nickel bronze	1,381.00



	7"(178) 5 1/8"(130)	
Max. 2 1/2"(64) Min. 7/8"(22)		
		 A" 
	Pipe Size	

## **Options for CO-200-SX**

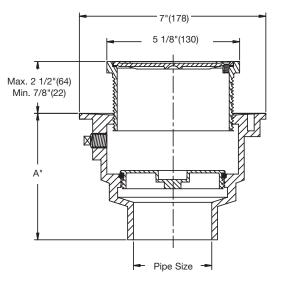
Suffix	Description	List Price
-4	Ductile Iron Top	\$-323.00

#### CO-200-T Floor Cleanout with Round Top, Tile Recess



Model Number	Wt., Lbs.	Pipe Size	Cover	List Price
CO-202-T	11	2"	nickel bronze	\$834.50
CO-203-T	11	3"	nickel bronze	881.50
CO-204-T	11	4"	nickel bronze	1,176.00





Options	for CO-200-SX/T:				
Suffix	Description	List Price	Suffix	Description	List Price
None P -X -C	No Hub Outlet Push-On Outlet Inside Caulk Membrane Clamp	No Add No Add No Add \$143.50	-6 -13 -60 -61	Vandal Proof Galvanized Body PVC Body w/Poly Plug ABS Body w/Poly Plug	\$129.00 293.00 No Add No Add

### CO-200-TS

## Floor Cleanout with Square Top, Tile Recess



Model	Wt.,	Pipe	Cover	List
Number	Lbs.	Size		Price
CO-202-TS	11	2"	nickel bronze	\$834.50
CO-203-TS	11	3"	nickel bronze	881.50
C0-204-TS	11	4"	nickel bronze	1,176.00



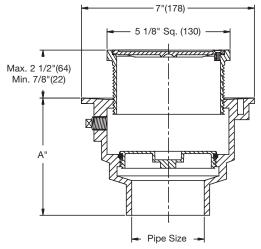
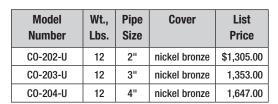


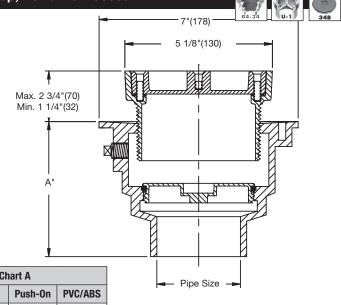
Chart A					
Pipe Size	NH	Push-On	PVC/ABS		
2"	4-3/4"	5-1/2"	4"		
3"	4-3/4"	5-1/2"	4"		
4"	4-3/4"	5-1/2"	4"		

#### CO-200-U

## Floor Cleanout with Round Top, Terrazzo Recess







Glidit A						
Pipe Size	NH	Push-On	PVC/ABS			
2"	4-3/4"	5-1/2"	4"			
3"	4-3/4"	5-1/2"	4"			
4"	4-3/4"	5-1/2"	4"			

Options	s for CO-200-TS/U:				
Suffix	Description	List Price	Suffix	Description	List Price
None P -X -C	No Hub Outlet Push-On Outlet Inside Caulk Membrane Clamp	No Add No Add No Add \$143.50	-6 -13 -60 -61	Vandal Proof Galvanized Body PVC Body w/Poly Plug ABS Body w/Poly Plug	\$129.00 293.00 No Add No Add

## CO-200-US

## Floor Cleanout with Square Top, Terrazzo Recess



Model Number	Wt., Lbs.	Pipe Size	Cover	List Price
CO-202-US	12	2"	nickel bronze	\$1,305.00
CO-203-US	12	3"	nickel bronze	1,353.00
CO-204-US	12	4"	nickel bronze	1,647.00



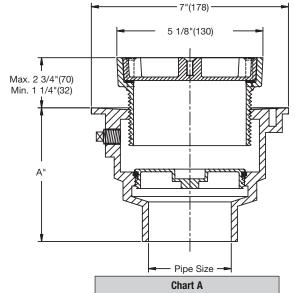


Chart A					
Pipe Size	NH	Push-On	PVC/ABS		
2"	4-3/4"	5-1/2"	4"		
3"	4-3/4"	5-1/2"	4"		
4"	4-3/4"	5-1/2"	4"		

### CO-200-H

### Floor Cleanout with Elastomeric Flange

Model Number	Wt., Lbs.	Pipe Size	Cover	List Price
CO-202-H	11	2"	nickel bronze	\$1,837.00
CO-203-H	11	3"	nickel bronze	1,885.00
CO-204-H	11	4"	nickel bronze	2,178.00



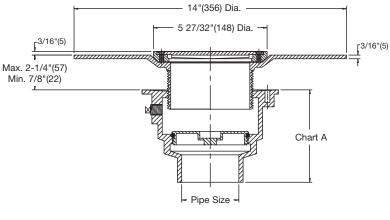


Chart A						
Pipe Size	PVC/ABS					
2"	4-3/4"	5-1/2"	4"			
3"	4-3/4"	5-1/2"	4"			
4"	4-3/4"	5-1/2"	4"			


Options	s for CO-200-US/H:				
Suffix	Description	List Price	Suffix	Description	List Price
None P -X -C	No Hub Outlet Push-On Outlet Inside Caulk Membrane Clamp	No Add No Add No Add \$143.50	-6 -13 -60 -61	Vandal Proof Galvanized Body PVC Body w/Poly Plug ABS Body w/Poly Plug	\$129.00 293.00 No Add No Add



## CO-260

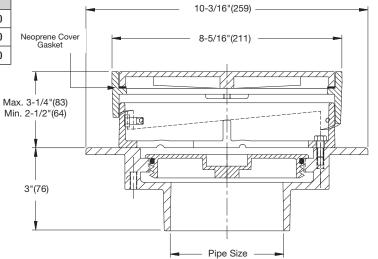
## Floor Cleanout with 8" Round Adjustable Top

Model Number	Wt., Lbs.	Pipe Size	Cover	List Price
CO-263, 4, 6, 8	20	3, 4, 6, 8"	ductile iron	1,614.00
CO-263, 4, 6, 8-1	20	3, 4, 6, 8"	nickel bronze	1,916.00
C0-263, 4, 6, 8-S-1	20	3, 4, 6, 8"	sq. nickel bronze	1,916.00





Options for CO-260					
Suffix	Description	List Price			
-None	No Hub Outlet	No Add			
Р	Push-On Outlet	No Add			
-X	Inside Caulik (6" only)	No Add			
-3	Round Stainless Steel	\$787.00			
-6	Vandal Proof	129.00			
-13	All Galvanized	656.50			

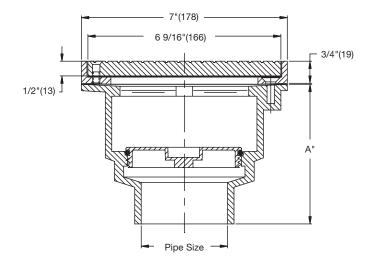


## CO-270

## Floor Cleanout with Fixed Top

Model Number	Wt., Lbs.	Pipe Size	Cover	List Price
CO-272, 3, 4	12	2, 3, 4"	ductile iron	605.00
CO-272, 3, 4-1	12	2, 3, 4"	nickel bronze	858.00





Options for CO-270					
Suffix	Description	List Price			
-None	No Hub Outlet	No Add			
Р	Push-On Outlet	No Add			
-X	Inside Caulik (6" only)	No Add			
-6	Vandal Proof	\$129.00			
-13	All Galvanized	359.00			

Chart A					
Pipe Size	ipe Size NH Pus		PVC/ABS		
2"	4-3/4"	5-1/2"	4"		
3"	4-3/4"	5-1/2"	4"		
4"	4-3/4"	5-1/2"	4"		



## **Access Housings**

## CO-300-MF Extra Heavy Duty Access Housing

Model Number	EDP#	Wt., Lbs.	Cover	List Price
CO-302-MF	8134049	35	ductile iron	\$1,856.00

Note: Use CO-380 cleanout if required.



-	11"(279)				
	8 3/4"(222)		7		
				1	1
		l		3"(76)	
			111111111111111111111111111111111111111	1	
				5 1/2" (140)	11.5/01
					11 5/8" (295)
		)			
			<u> </u>		

Options for CO-300-MF					
Suffix	Description	List Price			
-6	Vandal Proof	\$129.00			
-13	All Galvanized	1,033.00			

## CO-600-R Isolation Cleanout

Model Number	Wt., Lbs.	Pipe Size	Cover	List Price
CO-602-R	25	2"(51)	nickel bronze	\$2,334.00
CO-603-R	25	3"(76)	nickel bronze	2,334.00
CO-604-R	26	4"(102)	nickel bronze	2,334.00
CO-606-R	28	6"(152)	nickel bronze	2,499.00



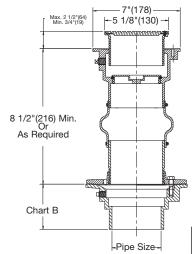


Chart A					
Pipe Size	NH	Push-On	PVC/ABS		
2"	4-3/4"	5-1/2"	4"		
3"	4-3/4"	5-1/2"	4"		
4"	4-3/4"	5-1/2"	4"		

Options for CO-600						
Suffix	Description	List Price	Suffix	Description	List Price	
None	No Hub Outlet	No Add	-6	Vandal Proof	\$117.00	
Р	Push-On Outlet	No Add	-13	Galvanized Body	532.00	
-X	Inside Caulk	No Add	-60	PVC Body w/Poly Plug	No Add	
-C	Membrane Clamp	\$143.50	-61	ABS Body w/Poly Plug	No Add	
-CF	Carpet Clamping Flange	380.50				

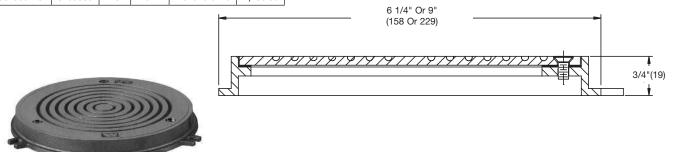


## **Access Covers**

### CO-300-R

## **Round Serrated Access Cover**

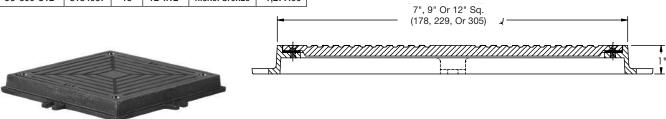
Model Number	EDP#	Wt., Lbs.	Pipe Size	Cover	List Price
CO-300-R6	8134055	5	6-1/4"	nickel bronze	\$467.50
CO-300-R9	8100586	10	9"	nickel bronze	1,180.00



# Options for CO-300-R Series: Suffix Description List Price -6 Vandal Proof \$129.00

## CO-300-S Square Serrated Access Cover

Model Number	EDP#	Wt., Lbs.	Pipe Size	Cover	List Price
CO-300-S7	8134075	5	7"x7"	nickel bronze	\$806.50
CO-300-S8-9	8188398	9	8"x8"	nickel bronze	1,107.00
CO-300-S9	8134081	10	9"x9"	nickel bronze	1,184.00
CO-300-S12	8134067	13	12"x12"	nickel bronze	1,277.00



Options for CO-300-S Series:					
Suffix	Description	List Price			
-6	Vandal Proof	\$129.00			



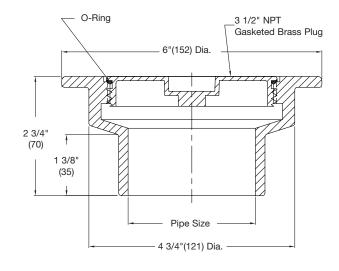
## **General Purpose Floor Cleanouts**

### CO-380

## **Cleanout Ferrule with Brass Plug**

Model Number	EDP#	Wt., Lbs.	Pipe Size	List Price
CO-382	8185255	2	2"	\$130.50
CO-383	8185014	4	3"	199.00
CO-384	8185015	5	4"	275.50
CO-386	8185016	8	6"	562.00



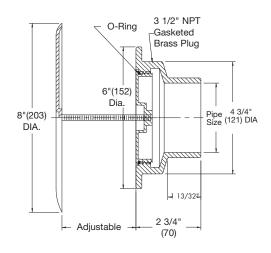


### CO-380-RD

## Wall Cleanout Ferrule with Stainless Steel Cover

Model Number	EDP#	Wt., Lbs.	Pipe Size	Cover Size	List Price
CO-382-RD	8186182	3	2"	8"	\$310.50
CO-383-RD	8186180	5	3"	8"	382.00
CO-384-RD	8186181	6	4"	8"	459.00
CO-386-RD	8186183	9	6"	8"	1,018.00





## **General Purpose Floor Cleanouts**

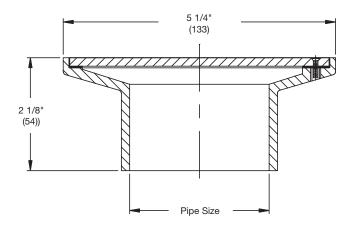
## CO-390-E

## General Purpose Floor Cleanout

Model Number	EDP#	Wt., Lbs.	Pipe Size	Cover	List Price
CO-392, 3, 4-E	8133715	4	2, 3, 4"	ductile iron	\$285.50
CO-392, 3, 4-E-1	8133713	4	2, 3, 4"	nickel bronze	378.00



Options for CO-390-E:					
Suffix	Description	List Price			
-6	Vandal Proof	\$129.00			
-60	PVC Body w/Socket Outlet	No Add			
-61	ABS Body w/Socket Outlet	No Add			



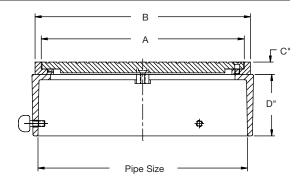
## CO-410

## **Floor Access Housing**

Model Number	EDP#	Wt., Lbs.	Pipe Size	Cover	List Price
CO-413, 4	8152171	5	3, 4"	ductile iron	\$565.50
CO-413, 4-1	8152170	5	3, 4"	nickel bronze	745.50
CO-416	8152175	9	6"	ductile iron	776.00
CO-416-1	8152174	9	6"	nickel bronze	994.00



Options for CO-410:				
Suffix	Description	List Price		
-6	Vandal Proof	\$129.00		



Dimensions in Inches							
Model Number	Pipe Size	A	В	C	D		
CO-413	3	5	5-1/4	3/8	2-5/8		
CO-414	4	7	7-1/4	1/2	2-3/4		
CO-416	6	8-3/4	9	1/2	3		

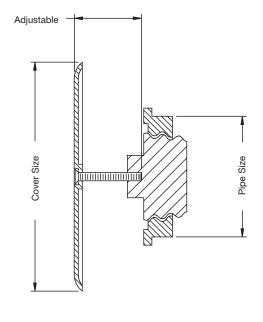


## **Wall Cleanouts**

#### Poly Wall Cleanout with Stainless Steel Cover CO-440-RD Series

Model Number	EDP#	Wt., Lbs.	Pipe Size	Cover Size	List Price
CO-441.5-RD	8185247	2	1-1/2"	5"	\$247.00
CO-442-RD	8185248	2	2"	5"	260.50
CO-443-RD	8185249	2	3"	7"	318.00
CO-444-RD	8185262	2	4"	7"	420.50





### CO-450-RD

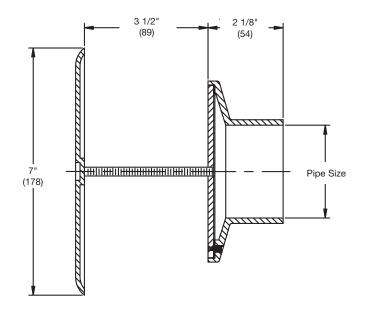
## **Line Cleanout with Stainless Steel Cover**

Model Number	EDP#	Wt., Lbs.	Pipe Size	List Price
CO-452-RD	8185219	5	2"	\$318.00
CO-453-RD	8185220	5	3"	391.50
CO-454-RD	8185221	5	4"	462.00





Opti	Options for CO-450-RD					
Suffix	Description	List Price				
-60	PVC Body w/Socket Outlet	No Add				
-61	ABS Body w/Socket Outlet	No Add				



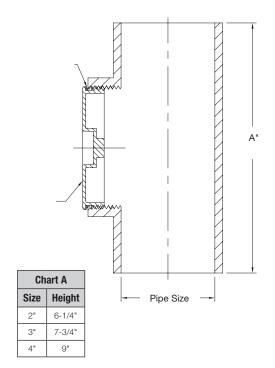
## **Wall Cleanouts**

## CO-460

## Stack Cleanout with Brass Plug

Model Number	EDP#	Wt., Lbs.	Pipe Size	List Price
CO-462	8134183	8	2"	\$305.50
CO-463	8134190	15	3"	380.00
CO-464	8134196	17	4"	589.50





### CO-460-RD

## Stack Cleanout with Brass Plug & Stainless Steel Cover

Model Number	EDP#	Wt., Lbs.	Pipe Size	Cover	List Price
CO-462-RD	8185222	9	2"	stainless steel	\$487.00
CO-463-RD	8134193	16	3"	stainless steel	557.50
CO-464-RD	8134199	18	4"	stainless steel	816.50



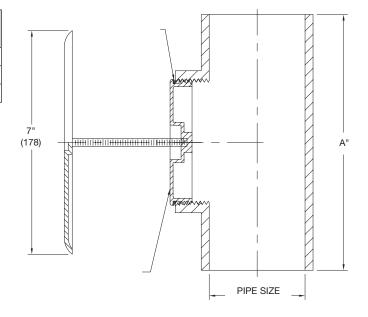


Chart A		
Size Height		
2"	6-1/4"	
3"	7-3/4"	
4"	9"	

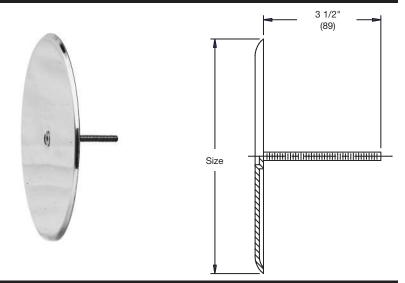


## **Wall Cleanouts**

## CO-480-RD

## **Stainless Steel Access Cover with Screw**

Model Number	EDP#	Wt., Lbs.	Pipe Size	List Price
CO-480-RD5	8134232	1	5"	\$180.00
CO-480-RD6	8134234	1	6"	180.00
CO-480-RD7	8134236	1	7"	228.00
CO-480-RD8	8134238	1	8"	401.50
CO-480-RD10	8134228	1	10"	634.00

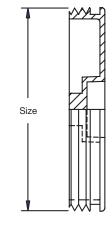


### CO-590

## **Brass Cleanout Plug**

Model Number	EDP#	Wt., Lbs.	Size	List Price
CO-591.5	8185019	1/2	1-1/2"	\$62.25
CO-592	8134262	3/4	2"	74.00
CO-593	8134269	1	3"	130.50
CO-594	8134279	1-1/2	4"	224.50
CO-595	8134284	1-1/2	5"	347.50
CO-596	8185020	3	6"	467.50



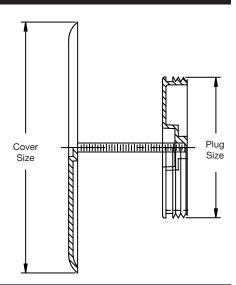


### CO-590-RD

## Wall Cleanout with Brass Plug, Stainless Steel Cover

Model Number	EDP#	Wt., Lbs.	Pipe Size	Cover Size	List Price
CO-591.5-RD	8185225	1	1-1/2"	5"	\$247.00
CO-592-RD	8134264	1-1/4	2"	5"	252.00
CO-593-RD	8134270	1-1/2	3"	7"	310.50
CO-594-RD	8134280	2	4"	7"	410.50
CO-595-RD	8185229	2	5"	8"	572.50
CO-596-Rd	8185230	3-1/2	6"	8"	881.50





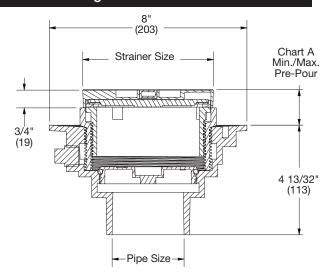


## **Stainless Steel Top Floor Cleanouts**

## CO-1190-PR

## Pronto!® Cast Iron Adjustable Cleanout with Integrated Level

Model Number	Wt., Lbs.	Pipe Size	Cover Size	Cover	List Price
CO-1192-PR5	14	2"(51)	5"(127)	stainless steel	\$1,502.00
CO-1192-PR6	16	2"(51)	6"(152)	stainless steel	1,534.00
CO-1193-PR5	14	3"(76)	5"(127)	stainless steel	1,534.00
CO-1193-PR6	16	3"(76)	6"(152)	stainless steel	1,601.00
CO-1194-PR5	14	4"(102)	5"(127)	stainless steel	1,668.00
CO-1194-PR6	16	4"(102)	6"(152)	stainless steel	1,732.00
CO-1192P-PR5	13	2"(51)	5"(127)	stainless steel	1,502.00
CO-1192P-PR6	15	2"(51)	6"(152)	stainless steel	1,534.00
CO-1193P-PR5	13	3"(76)	5"(127)	stainles steel	1,534.00
CO-1193P-PR6	15	3"(76)	6"(152)	stainless steel	1,601.00
CO-1194P-PR5	13	4"(102)	5"(127)	stainless steel	1,668.00
CO-1194P-PR6	15	4"(102)	6"(152)	stainless steel	1,732.00



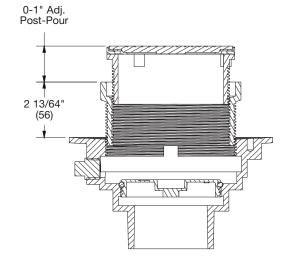


PATENTED

Patent No. USD897503 and Patents Pending

Chart A					
Cover Size	Min.	Max.	Load Rating		
5"(127)	1 7/16"(37)	2 15/16"(75)	MD		
6"(152)	1 7/16"(37)	2 15/16"(75)	LD		

Chart B					
Pipe Size	Std. No Hub	P Push On			
2"(51)	4 7/16"(113)	4 7/8"(124)			
3"(76)	4 7/16"(113)	4 7/8"(124)			
4"(102)	4 7/16"(113)	4 7/8"(124)			



Options for CO-1190-PR:				
Suffix	Description	List Price		
-C	SS Membrane Clamp	\$311.50		

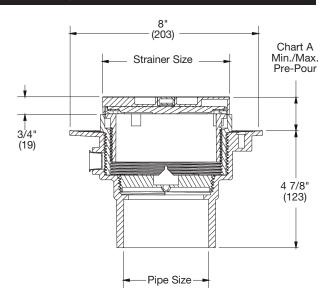


## **Stainless Steel Top Floor Cleanouts**

### CO-1190-PR-60

## Pronto!® PVC Adjustable Cleanout with Integrated Level

Model Number	Wt., Lbs.	Pipe Size	Cover Size	Cover	List Price
CO-1192-PR5-60	5	2"(51)	5"(127)	stainless steel	\$1,101.00
CO-1192-PR6-60	6	2"(51)	6"(152)	stainless steel	1,134.00
CO-1193-PR5-60	5	3"(76)	5"(127)	stainless steel	1,134.00
CO-1193-PR6-60	6	3"(76)	6"(152)	stainless steel	1,201.00
CO-1194-PR5-60	5	4"(102)	5"(127)	stainless steel	1,333.00
CO-1194-PR6-60	6	4"(102)	6"(152)	stainless steel	1,333.00
CO-1192N-PR5-60	4	2"(51)	5"(127)	stainless steel	1,101.00
CO-1192N-PR6-60	5	2"(51)	6"(152)	stainless steel	1,134.00
CO-1193N-PR5-60	4	3"(76)	5"(127)	stainless steel	1,134.00
CO-1193N-PR6-60	5	3"(76)	6"(152)	stainless steel	1,201.00
CO-1194N-PR5-60	4	4"(102)	5"(127)	stainless steel	1,333.00
CO-1194N-PR6-60	5	4"(102)	6"(152)	stainless steel	1,396.00





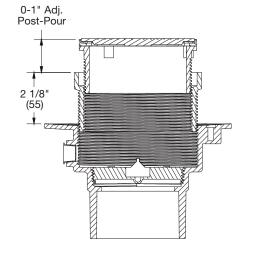
PATENTED

Patent No. USD897503 and Patents Pending

	Ch	art A	
Cover Size	Min.	Max.	Load Rating
5"(127)	1 7/16"(37)	2 15/16"(75)	MD
6"(152)	1 7/16"(37)	2 15/16"(75)	LD

Chart B					
Pipe Size	Std. 60 PVC	No Hub			
2"(51)	4 1/4"(108)	4 3/4"(121)			
3"(76)	4 1/4"(108)	4 3/4"(121)			
4"(102)	4 1/4"(108)	4 3/4"(121)			

Options for CO-1190-PR-60:							
Suffix	Description	List Price					
-C	SS Membrane Clamp	\$311.50					

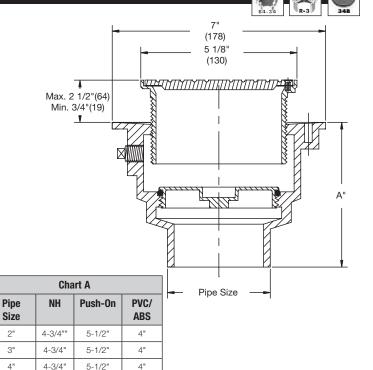


## **Stainless Steel Top Floor Cleanouts**

## CO-1200-R Floor Cleanout with Round Stainless Steel Top

Model Number	Wt., Lbs.	Pipe Size	Cover	List Price	
CO-1202-R	11	2"	stainless steel	\$1,117.00	
CO-1203-R	11	3"	stainless steel	1,165.00	
CO-1204-R	11	4"	stainless steel	1,459.00	





## CO-1200-RX Floor Cleanout with Heavy Duty Round Stainless Steel Top

Model Number	Wt., Lbs.	Pipe Size	Cover	List Price
CO-1202-RX	12	2"	stainless steel	\$1,323.00
CO-1203-RX	12	3"	stainless steel	1,372.00
CO-1204-RX	12	4"	stainless steel	1,665.00



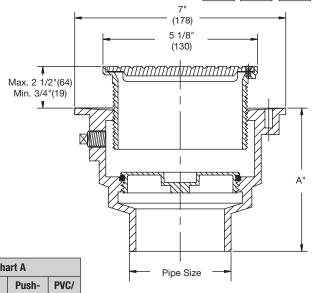


Chart A					
Pipe Size	NH	Push- On	PVC/ ABS		
2"	4-3/4""	5-1/2"	4"		
3"	4-3/4"	5-1/2"	4"		
4"	4-3/4"	5-1/2"	4"		

Options for CO-1200:						
Suffix	Description	List Price	Suffix	Description	List Price	
None P -X -C	No Hub Outlet Push-On Outlet Inside Caulk Membrane Clamp	No Add No Add No Add \$143.50	-6 -13 -28 -60 -61	Vandal Proof Galvanized Body 304 SS Body & Plug PVC Body w/Poly Plug ABS Body & Poly Plug	\$129.00 293.00 1,220.00 No Add No Add	

# **Stainless Steel Top Floor Cleanouts**

### CO-1200-S Floor Cleanout with Square Stainless Steel Top

Model Number	Wt., Lbs.	Pipe Size	Cover	List Price
CO-1202-S	11	2"	stainless steel	\$1,117.00
CO-1203-S	11	3"	stainless steel	1,165.00
CO-1204-S	11	4"	stainless steel	1,459.00



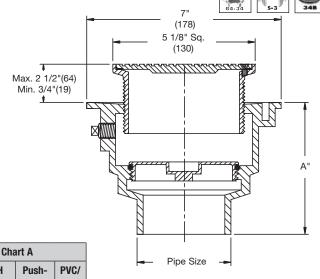


Chart A			
Pipe Size	NH	Push- On	PVC/ ABS
2"	4-3/4""	5-1/2"	4"
3"	4-3/4"	5-1/2"	4"
4"	4-3/4"	5-1/2"	4"

### CO-1200-SX Floor Cleanout with Heavy Duty Square Stainless Steel Top

Model Number	Wt., Lbs.	Pipe Size	Cover	List Price
CO-1202-SX	12	2"	stainless steel	\$1,323.00
CO-1203-SX	12	3"	stainless steel	1,372.00
CO-1204-SX	12	4"	stainless steel	1,665.00



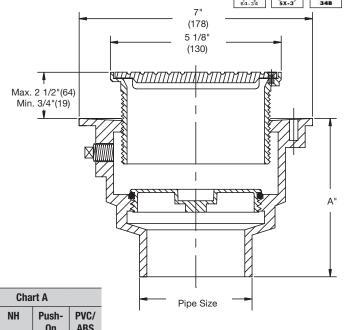



Chart A				
Pipe Size	NH	Push- On	PVC/ ABS	
2"	4-3/4""	5-1/2"	4"	
3"	4-3/4"	5-1/2"	4"	
4"	4-3/4"	5-1/2"	4"	

Options	for CO-1200				
Suffix	Description	List Price	Suffix	Description	List Price
None P -X -C	No Hub Outlet Push-On Outlet Inside Caulk Membrane Clamp	No Add No Add No Add \$143.50	-6 -13 -28 -60 -61	Vandal Proof Galvanized Body 304 SS Body & Plug PVC Body w/Poly Plug ABS Body & Poly Plug	\$129.00 293.00 1,220.00 No Add No Add

### **Table Of Contents**


- Pictorial Index
- Product Recommendations
- Standard Specifications
- Hydrant Selection Factors
- Typical Installations







HY-420 Non-Freeze Wall Hydrant w/Integral Vacuum Breaker



HY-725 Non-Freeze Wall Hydrant w/NB Box, Integral Vacuum Breaker



HY-430 **Moderate Climate** 



HY-330 Moderate Climate w/Box



**HY-440 Moderate Climate Narrow** Wall Hydrant



HY-450 **Moderate Climate Narrow** Wall Hydrant w/ NB Box



HY-500 Deck Hydrant w/Box



**HY-600** Post Hydrant



**HY-700 Dual-Temp** 



HY-800 Non-Freeze Yard Hydrant



HY-900 Non-Freeze Roof Hydrant



FS-890 Water Supply Control Box

#### Recommendations

Application	Product
Exterior Wall Non-Freeze	HY-420, HY-725
Exterior Wall Moderate Climate	HY-430, HY-330
Hot & Cold	HY-700
Interior Wall	HY-440, HY-450
Outdoor Deck	HY-500
Outdoor Post	HY-600, HY-800
Roof	HY-900

#### **Standard Specifications**

Watts standard hydrants are key operated, with a 3/4" hose connection, chrome plated face, and all bronze head, wall casing, seat casting, and internal working parts. The piping connection is dual threaded 3/4" male, 1" female. Non-freeze and moderate climate wall hydrants are furnished with a built-in vacuum breaker, which relieves negative pressure in the water supply piping, preventing back siphonage.

#### **Hydrant Selection Factors**

#### Flow rate

Standard 3/4" hydrants discharge approximately 10 GPM under normal operating conditions. Actual flow rates are dependent upon connection sizes and operating pressures.

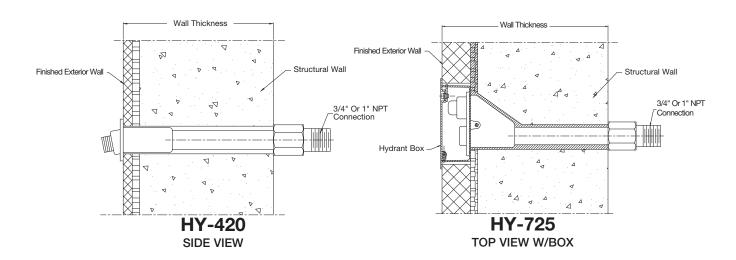
#### Non-freeze (frost-proof)

Non-freeze hydrants drain automatically when the water is turned off, preventing freezing, and potential damage to the hydrant or piping system.

#### Operating range

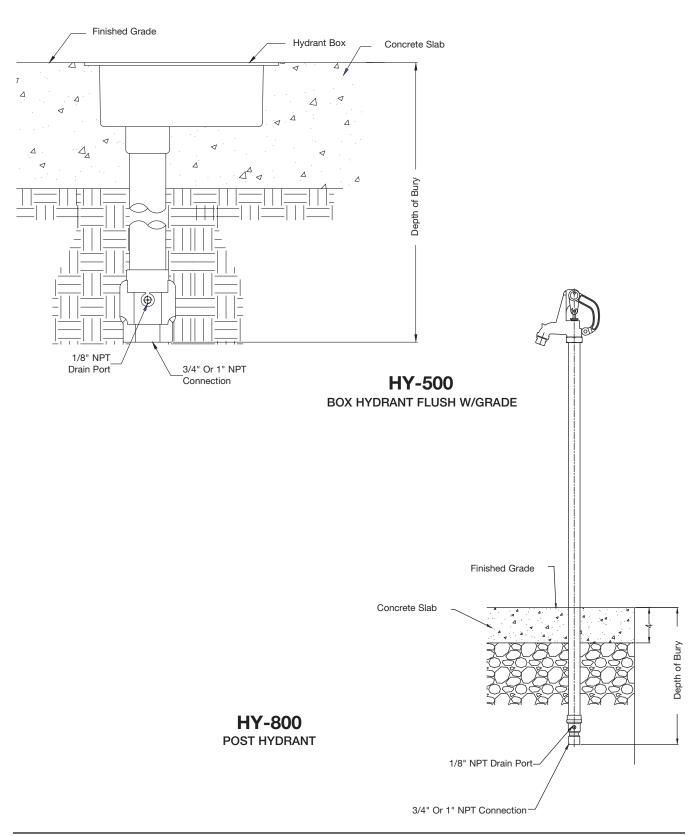
Watts hydrants are designed to operate within a pressure range of 8 PSI to 125 PSI, and a temperature range of 33°F to 140°F.

## **Typical Installations**





### **Typical Installations**



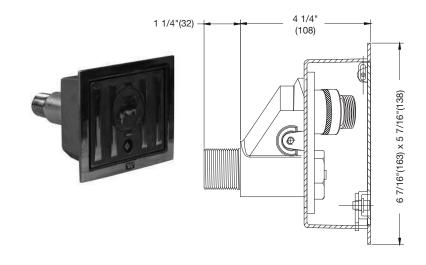
## **Wall Hydrants**

#### HY-330

#### Moderate Climate Wall Hydrant with NB Box, Integral Vacuum Breaker

Model Number	Hose Conn.	List Price
HY-330	3/4"	\$1,799.00

EDP#	Description	List Price
8142413	HY-400-PVB Vacuum Breaker	\$364.00
8142272	HY-430-CIA Repair Kit	\$650.50

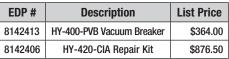


Options for HY-330				
Suffix	Description	List Price		
-K	Cylinder Lock	\$251.50		
-3	Stainless Steel Box	No Add		

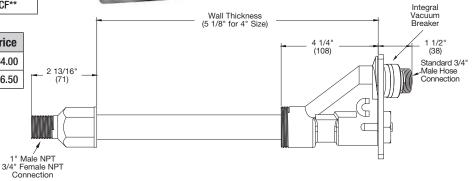
#### HY-420

### Non-Freeze Wall Hydrant with Chrome Face, Integral Vacuum Breaker

Model Number	Wt. Lbs.	Wall Thickness	List Price
HY-420-4, 6, 8	5	4, 6, 8"	\$CF**
HY-420-10, 12, 14	6	10, 12, 14"	CF**
HY-420-16, 18	7	16, 18"	CF**
HY-420-20, 22, 24	8	20, 22, 24"	CF**







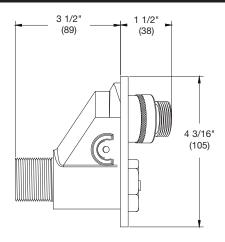
#### HY-430

### Moderate Climate Wall Hydrant with Chrome Face, Integral Vacuum Breaker

Model Number	Hose Conn.	List Price
HY-430	3/4"	\$888.50

EDP#	Description	List Price
8142413	HY-400-PVB Vacuum Breaker	\$364.00
8142272	HY-430-CIA Repair Kit	\$650.50







## **Wall Hydrants**

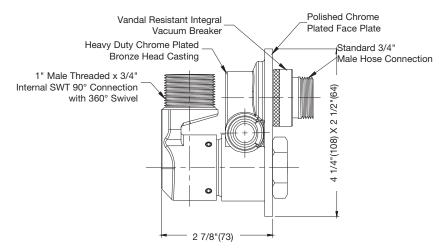
#### HY-440

#### **Moderate Climate Narrow Wall Hydrant**

Model Number	EDP#	Hose Conn.	List Price
HY-440	8187868	3/4"	\$888.50

EDP#	Description	List Price
8142413	HY-400-PVB Vacuum Breaker	\$364.00
8188776	HY-440-CIA Repair Kit	\$650.50



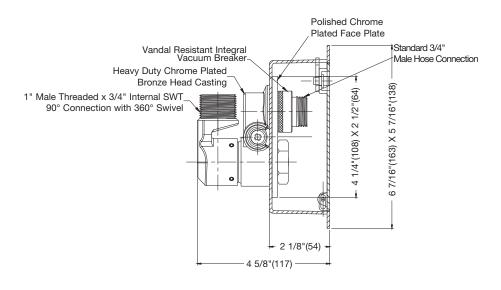


#### HY-450

#### Moderate Climate Narrow Wall Hydrant w/NB Box

Model Number	Hose Conn.	List Price
HY-450	3/4"	\$1,799.00





#### **Options for HY-450**

Suffix	Description	List Price
-K	Cylinder Lock	\$251.50
-R	Round Box For Tilt-Up Construction (Stainless Steel Only)	No Add
-3	Strainless Steel Rox	hhΔ nN



# **Ground Hydrants**

#### HY-500

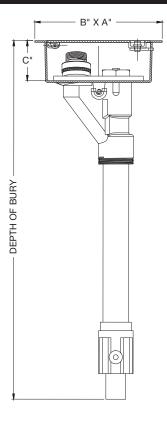
### Non-Freeze Deck Hydrant with NB Box

Model Number	Depth	Wt. Lbs.	3/4" Conn.	1" Conn.	1-1/4" Conn.	1-1/2" Conn.	2" Conn.
HY-502	2'	10	\$2,687.00	\$3,236.00	\$11,409.00	\$12,526.00	\$14,620.00
HY-503	3'	14	2,897.00	3,448.00	11,788.00	13,001.00	15,241.00
HY-504	4'	18	3,108.00	3,659.00	12,169.00	13,477.00	15,867.00
HY-505	5'	22	3,320.00	3,870.00	12,550.00	13,951.00	16,493.00
HY-506	6'	26	3,529.00	4,077.00	12,928.00	14,432.00	17,120.00
HY-508	8'	30	3,950.00	4,501.00	13,688.00	15,384.00	18,369.00

EDP#	Description	List Price
8142413	HY-400-PVB Vacuum Breaker	\$364.00
8188774	HY-500-RK (Repair Kit)	\$824.50

Conn. Size	Α	В	C
3/4" & 1"	5-5/8"	6-7/8"	2-1/4"
1-1/4" to 2"	10-1/2"	10-1/2"	3-1/2





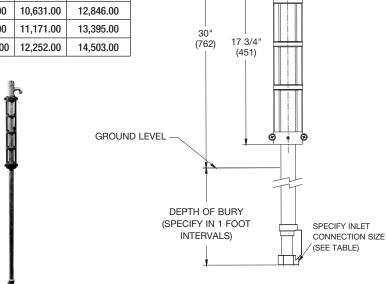
Note: Vacuum Breaker STD on 3/4"- 1"

#### **HY-600**

#### **Non-Freeze Post Hydrant**

Model Number	EDP#	Depth	3/4" Conn.	1" Conn.	1-1/4" Conn.	1-1/2" Conn.	2" Conn.
HY-600-2	8142543	2'	\$2,690.00	\$3,640.00	\$6,459.00	\$9,000.00	\$11,185.00
HY-600-3	8142550	3'	2,915.00	3,870.00	7,121.00	9,543.00	11,742.00
HY-600-4	8142558	4'	3,142.00	4,098.00	7,785.00	10,086.00	12,292.00
HY-600-5	8142565	5'	3,372.00	4,325.00	8,453.00	10,631.00	12,846.00
HY-600-6	8142574	6'	3,601.00	4,554.00	9,117.00	11,171.00	13,395.00
HY-600-8	8142588	8'	4,053.00	5,006.00	10,450.00	12,252.00	14,503.00

EDP#	Description	List Price
8154686	HY-600-CIA Repair Kit	\$1,312.00





# **Wall Hydrants**

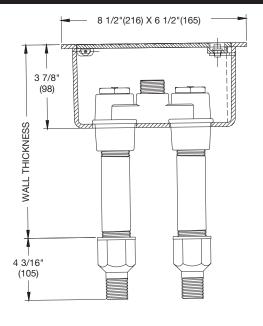
#### HY-700

### Non-Freeze Dual-Temp Wall Hydrant with SS Box

Model Number	EDP#	Wt. Lbs.	Wall Thickness	1" Conn.	List Price
HY-700-6, 8	8142651	15	6", 8"	3/4"	\$5,153.00
HY-700-10, 12, 14	8142637	17	10, 12, 14"	3/4"	5,454.00
HY-700-16, 18	8185525	19	16, 18"	3/4"	5,760.00



Options for HY-700					
Suffix	Description	List Price			
-K	Cylinder Lock	\$251.50			
-LB	Less Box	-1,217.00			
VR	Vacuum Breaker	185 00			

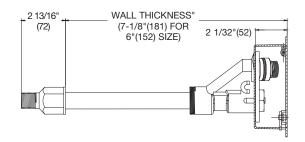


#### HY-725

#### Non-Freeze Wall Hydrant with NB Box, Integral Vacuum Breaker

Model Number	Wt. Lbs.	Depth	Hose Conn.	List Price
HY-725-6, 8	7	6", 8"	3/4"	\$2,063.00
HY-725-10, 12, 14	8	10, 12, 14"	3/4"	2,253.00
HY-725-16, 18	9	16, 18"	3/4"	2,439.00
HY-725-20, 22, 24	10	20, 22, 24	3/4"	2,502.00





STANDARD FINISH IS POLISHED NICKEL BRONZE

Options for HY-725							
Suffix	Description	List Price					
-K	Cylinder Lock	\$251.50					
-R	Round Box For Tilt-Up Construction (Stainless Steel Only)	No Add					
-3	Stainless Steel Box	No Add					
-88	Wall Clamp	No Add					



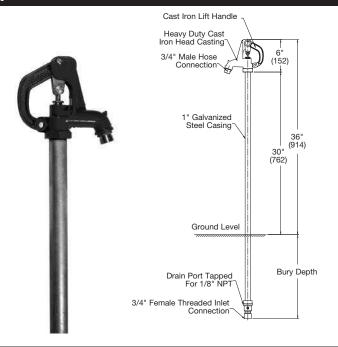
# **Yard Hydrants**

#### HY-800

#### **Non-Freeze Yard Hydrant**

Model Number	EDP#	Wt. Lbs.	Bury Depth	Hose Conn.	List Price
HY-800-1	8187807	13	1'	3/4"	\$1,467.00
HY-800-2	8187658	15	2'	3/4"	1,550.00
HY-800-3	8187659	19	3'	3/4"	1,632.00
HY-800-4	8187660	23	4'	3/4"	1,721.00
HY-800-5	8187661	27	5'	3/4"	1,799.00
HY-800-6	8187662	31	6'	3/4"	1,881.00

EDP#	Description	List Price
8188777	HY-800/900 Repair Kit	\$651.00



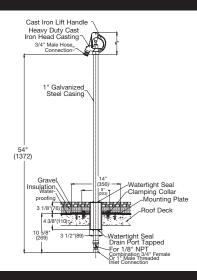
#### HY-900

#### Non-Freeze Roof Hydrant

Model	EDP#	Wt.	Hose	List
Number		Lbs.	Conn.	Price
HY-900	8188208	28	3/4"	\$4,211.00

EDP#	Description	List Price
8188777	HY-800/900 Repair Kit	\$650.50




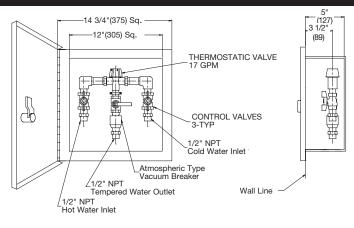


#### FS-890

#### **Water Supply Control Box**

Model Number	EDP#	Weight (lbs.)	Material	List Price
FS-890	8100741	15	stainless steel	\$7,110.00







### **Table Of Contents**

- Pictorial Index
- Water Hammer Arrestors Recommendations Certification Sizing & Placement
- Backwater Valves **Typical Installations**
- Trap Primers Compliance Pressure & flow characteristics Distribution unit Typical installations
- Misc. Specialties





**LF15M2-DR Series**Copper
Water Hammer Arrestor



SS Series Stainless Steel Water Hammer Arrestor



**BV-200** Cast Iron In-Line Backwater Valve



**BV-240** In-Line Backwater Valve With Access Housing



BV-300
Ball Float Backwater
Valve



**BV-600**Pit Drain With Backwater Valve



**LFTP300-DR**Trap Primer & Distribution
Unit



MS-930 Trap Primer Adaptor



MS-940-SS Stainless Steel Trap Primer Adaptor



MS-950 Funnel Trap Adaptor



MS-8000 Fresh Air Inlet



**PS-Series** Plastic Pipe Sleeves



#### Water Hammer Arrestors

Watts water hammer arrestors prevent water hammer in piping systems, which is usually caused by sudden changes in flow velocity. Solenoid actuated and other types of guick closing valves create shock pressure in the line, which leads to water hammer (banging pipes). Properly installed arrestors will absorb the shock, eliminating noise and potential damage to the piping system.

#### Certification

All Watts arrestors are Certified by the Plumbing & Drainage Institute (PDI), in accordance with Standard PDI-WH201.

#### Sizing & Placement

The PDI fixture unit methodology takes into consideration probabilities for coincidental valve closings, in addition to pipe size and length, flow pressure, and velocity.

- 1) Calculate the number of fixture units (Table 1) on each hot and cold water line separately. Determine the total number of fixture units on a line by adding the unit values.
- 2) From Table 2, select the Watts arrestor with a fixture unit value rating equal to, or greater than, the total number of fixture units on the line.
- 3) For multiple fixture branch lines over 20' in length, the arrestor should be placed between the last two fixtures (Fig. A).
- 4) For multiple fixture branch lines over 20' in length, two arrestors should be used, with the second unit placed at the approximate midpoint of the line. The sum of the unit ratings for the two arrestors should be equal to, or greater than, the total fixture units for the line (Fig. B).

For long runs of piping terminating at a piece of equipment, the arrestor size should be determined from Table 3. The arrestor(s) should be located as near as possible to the closure valve (Fig. C).

Note: Sizing recommendations are based on an average flow velocity between 5 and 10 feet per second, and an operating pressure less than 65 PSI. For operating pressures over 65 PSI, use the next larger arrestor size. A pressure reducing valve is recommended for line pressures exceeding 85 PSI.

> Calculation Example: Cold water branch (less than 20') 2 water closets @ 10 fixture units ea. = 20 fixture units 2 lavatories @ 1-1/2 fixture units ea. = 3 fixture units Total fixture units = 23Select PDI Size B Water Hammer Arrestor

#### Sizing & Placement

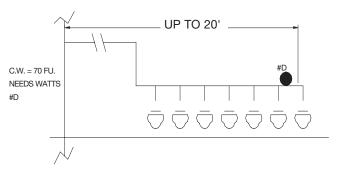
Table 1						
		Fixture Unit Weight				
Fixture	Type Of Supply	Pub	olic	Priv	vate	
	Control	Cold	Hot	Cold	Hot	
Water Closet	Flush Valve	10	-	6	-	
Water Closet	Flush Tank	5	-	3	-	
Pedestal Urinal	Flush Valve	10	-	-	-	
Stall or Wall Urinal	Flush Valve	5	-	-		
Stall or Wall Urinal	Flush Tank	3		-	-	
Lavatory		1-1/2	1 1/2	1	1	
Bathtub		2	3	1 1/2	1 1/2	
Shower Head		2	-	1	2	
Bathroom Group		-	-	8	3	
Bathroom Group		-	-	6	3	
Separate Shower		-	-	1	2	
Service Sink		3	3	-	-	
Laundry Tubs (1-3)		-	-	3	3	
Combination Fixture		-	-	3	3	

## **Water Hammer Arrestors**

## Sizing & Placement

Table 2								
Fixture Unit Weight	1-11	12-32	33-60	61-113	114-154	155-330		
PDI Symbol	Α	В	C	D	E	F		
Watts LF15M2-DR Series	LF15M2-A-DR	LF15M2-B-DR	LF15M2-D-DR	LF15M2-D-DR	LF15M2-E-DR	LF15M2-F-DR		
Watts SS Series	SS-A	SS-B	SS-C	SS-D	SS-E	SS-F		

Table 3							
Length	Nominal Pipe Size						
of Pipe	1/2"	3/4"	1"	1-1/4"	1-1/2"	2"	
25'	Α	Α	В	С	D	Е	
50'	Α	С	С	D	Е	F	
75'	В	С	D	A + E	F	E+F	
100'	С	D	E	F	C + F	2-F	
125'	С	D	F	A + F	E+F	E + 2-F	
150'	D	Е	F	D + F	2-F	3-F	



C.W. = 52 FU.

NEEDS TWO
WATTS B UNITS

H.W. = 12 FU.

NEEDS TWO
WATTS A UNITS

Figure B

Figure A

LONG RUN OF PIPING

SHOCK

QUICK CLOSER VALVE

Figure C

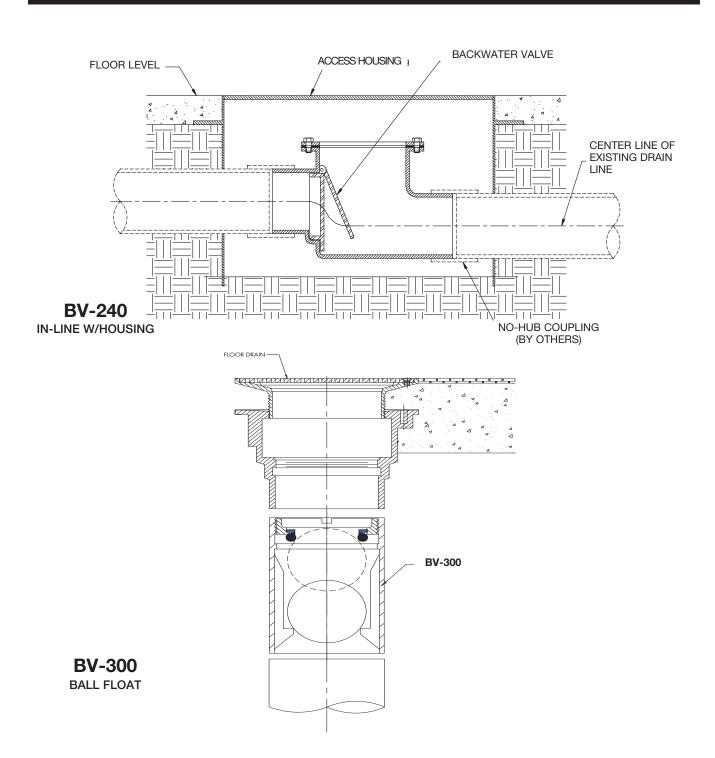


#### **Backwater Valves**

Watts backwater valves should be specified for gravity flow only, and not used in pressurized applications.

Flapper type backwater valves are specified in gravity flow (non-pressure) applications to restrict backflow from excessive rainfall, tidewater, or other drainage conditions. The bronze flapper valve should be periodically inspected and kept free of debris or other obstruction to assure proper functioning.

#### **Typical Installations**



### **Trap Primers**

## Compliance

Watts LFTP300-DR trap primers are tested and approved in conformance with ASSE Standard 1018.

#### **Pressure & Flow Characteristics**

Minimum supply pressure: 25 PSI Maximum supply pressure: 125 PSI

#### **FLOW CHART**

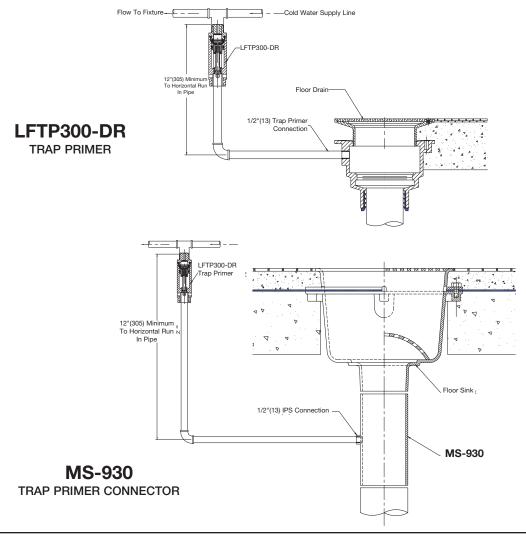
INLET PRESSURE 25		50	<b>75</b>	100	125
*GPM	1.1	1.6	2.0	2.3	2.4
*LPM	4.2	6.1	7.6	8.7	9.1

<sup>\*</sup> Minimum cold flow required for proper trap priming.

## **Distribution Unit**

Watts model LFTP300-DU-DR Distribution Unit enables connection to up to four traps with a single trap primer.

### **Typical Installations**






## **Water Hammer Arrestors**

### LF15M2-DR Series Copper Water Hammer Arrestors

Model Number	EDP#	PDI Size	List Price
LF15M2-A-DR	8188366	Α	\$235.00
LF15M2-B-DR	8188367	В	448.50
LF15M2-C-DR	8188368	С	706.00
LF15M2-D-DR	8188369	D	1,492.00
LF15M2-E-DR	8188370	E	1,856.00
LF15M2-F-DR	8188371	F	2,208.00



Technical Data							
Model No.	Connection Threaded	Dimensions				PDI Size	Fixture Units
		Α	A B				
		ln.	MM	ln.	MM		
LF15M2-A-DR	1/2"	1 1/8"	28.5	5 15/16"	150.9	Α	1-11
LF15M2-B-DR	3/4"	1 3/8"	34.9	8 9/16"	218.0	В	12-32
LF15M2-C-DR	1"	1 5/8"	41.3	8 13/16"	223.5	С	33-60
LF15M2-D-DR	1"	2 1/8"	54.0	9 15/16"	252.5	D	61-113
LF15M2-E-DR	1"	2 1/8"	54.0	12 11/16"	322.5	Е	114-154
LF15M2-F-DR	1"	2 5/8"	66.7	11 5/32"	283.5	F	155-330



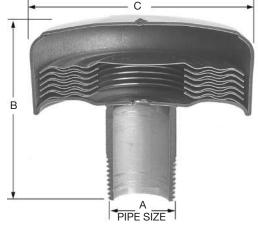
#### **SS Series**

#### **Stainless Steel Shock Arrestors**

Model Number	EDP#	PDI SIZE.	Conn. Size	Height	List Price
SS-A	8145635	Α	3/4"	3 1/4"	\$733.00
SS-B	8145636	В	1"	4 1/4"	1,493.00
SS-C	8145637	С	1"	5 3/4"	2,230.00
SS-D	8145638	D	1"	6 1/2"	5,583.00
SS-E	8145639	E	1"	6 3/4"	6,304.00
SS-F	8145640	F	1"	7 1/4"	7,746.00



#### **Stainless Steel Series**





Technical Data							
SS-A SS-B SS-C SS-D SS-E SS-F							
Fixture Unit	1-11	12-32	33-60	61-113	114-154	155-330	
"A" Connection	3/4"(19)	1"(25)	1"(25)	1"(25)	1"(25)	1"(25)	
"B" Height	3-3/16"(81)	4"(102)	4-5/16"(110)	5-1/4"(133)	7"(178)	7"(178)	
"C" Diameter	3-1/4"(83)	3-1/4"(83)	3-1/4"(83)	3-1/4"(83)	3-1/4"(83)	3-1/4"()83)	
PDI Size	Α	В	С	D	E	F	



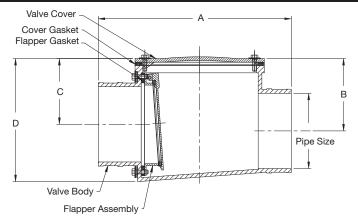
## **Backwater Valves**

#### **BV-200**

## Cast Iron In-Line Backwater Valve

Model Number	EDP#	Wt. Lbs.	Size	List Price
BV-203	8132724	16	3"	\$2,715.00
BV-204	8132727	22	4"	3,339.00
BV-206	8132731	30	6"	4,792.00





Pipe Size	Α	В	С	D
3"(76)	11-5/8"(294)	4-3/16"(107)	3-3/4"(94)	6-1/2"(165)
4"(102)	12"(305)	4-3/8"(110)	3-7/8"	7-1/4"(184)
6"(152)	14-3/4"(375)	5-1/2"(140)	5"(127)	9-3/8"(238)

#### **BV-240**

#### In-Line Backwater Valve with Access Housing

Model Number	Wt. Lbs.	Size	List Price
BV-243	16	3"	\$5,841.00
BV-244	22	4"	CF**
BV-246	30	6"	CF**

Note: Epoxy-coated Steel Access Housing

20" (Length) x 16" (Width)	Finished Floor
	Specify Center Line Of Existing Drain Line:  3" 4" 8"  No-Hub Coupling; (By Others)

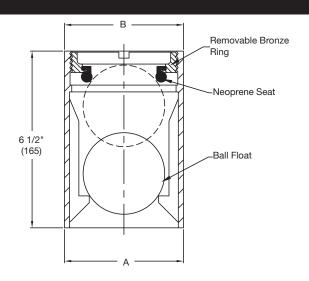
Options for BV-240					
Suffix	Description	List Price			
-HD	Heavy Duty Traffic Cover	\$6,888.00			

#### **BV-300**

### **Ball Float Backwater Valve**

Model Number	EDP#	Wt. Lbs.	Size	List Price
BV-302	8187804	5	3"x2"	\$504.00
BV-303	8187805	5	3"	504.00
BV-304	8187806	5	4"	504.00

Size	Α	В
2"(51)	2 11/32"(59)	3 3/8"(86)
3"(76)	3 3/8"(86)	3 3/8"(86)
4"(102)	4 3/8"(111)	4 3/8"(111)





# **Backwater Valves/Trap Primers**

#### **BV-600**

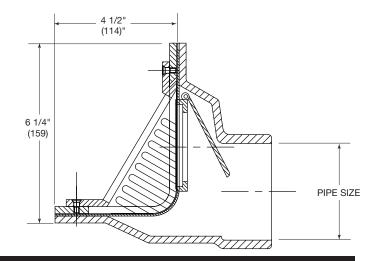
#### Pit Drain with Backwater Valve

Model	Wt.	Size	List
Number	Lbs.		Price
BV-602,3,4	40	2,3,4"	\$2,444.00



Options for BV-600			
Suffix	Description	List Price	

-1 Nickel Bronze Grate & Frame \$1,153.00 -6 Vandal Proof Grate 196.50



#### LFTP300-DR

### Trap Primer & Distribution Unit

Model Number	EDP#	Wt. Lbs.	Size	List Price
LFTP300T-DR	8188354	1	1/2"	\$360.00
LFTP300S-DR	8188353	1	1/2"	360.00
LFTP300-DU-DR	8188355	1	1/2"	252.50







Model LFTP300 -DU-DR

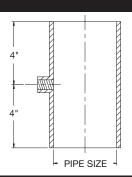
# **Miscellaneous Specialties**

#### MS-930

#### **Trap Primer Adaptor**

Model Number	EDP#	Size	Material	List Price
MS-932, 3, 4	8143303	2, 3, 4"	cast iron	\$256.50



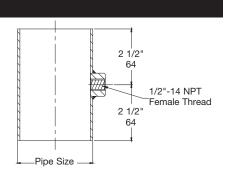


#### MS-940-SS

### Stainless Steel Trap Primer Adaptor

Model Number	EDP#	Size	Material	List Price
MS-942, 3, 4	8189052	2, 3, 4"	stainless steel	\$484.00







# **Miscellaneous Specialties**

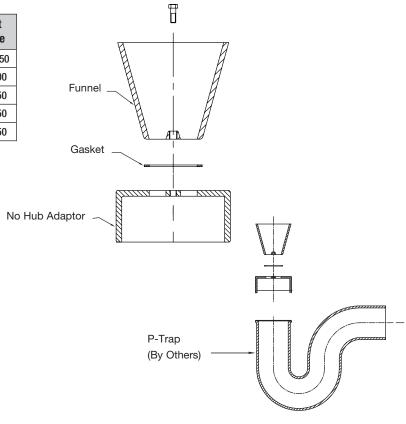
#### MS-950

## Funnel/Trap Adaptor

Model Number	Size	Funnel	List Price
MS-952,3-F4-50	2, 3,"	4" Cast Iron	\$391.50
MS-952,3-F4-1	2, 3"	4" Nickel Bronze	723.00
MS-952,3-F6-1	2, 3"	6" Nickel Bronze	986.50
MS-952,3-G-50	2, 3"	4x9" Cast Iron	716.50
MS-952,3-G-1	2, 3"	4x9" Nickel Bronze	716.50







**Typical Installation** 

### **Options for MS-950:**

Suffix	Description	List Price
_Q	Rall Flat Rackwater Valve	\$503.50

#### MS-8000

#### Fresh Air Inlet

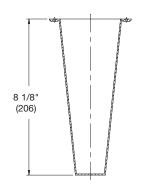
Model Number	EDP#	Size	Material	Wt., Lbs.	List Price
MS-8034	8186273	3" to 4"	Nickel Bronze	3	\$806.50
MS-8056	8186274	5" to 6"	Nickel Bronze	4	1,385.00



### **PS Series**

## **Plastic Pipe Sleeves**

Model Number	EDP#	Size	Taper Degree	Carton Qty.	List Price
PS-0151	8143770	1-1/2"	3	336	\$13.25
PS-021	8143771	2"	3	280	16.25
PS-033	8143773	3"	3	168	18.00
PS-043	8143775	4"	3	96	26.00
PS-053	8143777	5"	3	72	28.25
PS-063	8143779	6"	3	40	33.25
PS-083	8143780	8"	3	n/a	55.25
PS-101	8143781	10"	3	n/a	72.00
PS-121	8143782	12"	3	n/a	116.50







#### **Table Of Contents**


- Pictorial Index
- Recommendations
- Water Closet Carriers

Compression Seal Closet Carriers QT QuickTurn™ Closet Carriers Matching Water Closet & Carrier Carrier Selection & Battery Set-Up Stud & Nipple Adjustment Floor Anchoring Thin Wall Carriers Commonly Specified Options

Wall Hung Fixture Carriers
 Lavatory Carriers
 Urinal & Water Cooler Carriers
 Service Sink Carriers



#### **Pictorial Index**



ISCA-101-L/R Single Horizontal Compression Seal



QT-101-L/R Single Horizontal QuickTurn™



ISCA-101-L/R-AUX
Single Horizontal w/Aux. Inlet
Compression Seal



**QT-101-L/R-AUX**Single Horizontal w/Aux. Inlet
QuickTurn™



ISCA-101-L/R-BF Single Horizontal Floor Mounted Back Outlet - Compression Seal



QT-101-L/R-BF Single Horiz. Floor Mounted Back Outlet - QuickTum™



ISCA-101-L/R-TAS Single Horiz. for 4" Rough-In Compression Seal



**QT-101-L/R-TAS**Single Horiz. for 4" Rough-In
QuickTurn™



ISCA-101-D
Back-to-Back Horizontal
Compression Seal



**QT-101-D**Back-to-Back Horizontal
QuickTurn™



ISCA-101-D-BF Back-to-Back Horiz. Floor Mounted Back Outlet - Compression Seal



**QT-101-D-BF**Back-to-Back Horiz. Floor Mounted
Back Outlet - QuickTurn<sup>TM</sup>

No Photo Available





**QT-101-D-TAS**Back-to-Back Horiz. for 4"
Rough-In QickTurn™



ISCA-121 Single Vertical Compression Seal



**QT-121**Single Vertical QuickTum™





ISCA-121-D Back-to-Back Vertical Compression Seal



**QT-121-D** QT QuickTurn™ Back-to-Back Vertical Adj. Closet Carrier



ISCA-131 Single Vertical w/Side Inlet(s) Compression Seal



QT-131 Single Vertical w/Side Inlet(s) QuickTurn™



**ISCA-131-D** Back-to-Back Vertical w/Side Inlet(s) - Compression Seal



QT-131-D Back-to-Back Vertical w/Side Inlet(s) - QuickTurn™



**ISCA-141** Single Thin Wall Vertical Compression Seal



QT-141 Single Thin Wall Vertical QuickTurn™



ISCA-141-4-D Back-to-Back Thin Wall Vertical - Compression Seal



QT-141-4-D Back-to-Back Thin Wall Vertical - QuickTurn™



ISCA-151-L/R Single Offset Thin Wall Vertical Compression Seal



QT-151-L/R Single Offset Thin Wall Vertical QuickTurn™



**ISCA-151-D** Back-to-Back Offset Thin Wall Vertical - Compression Seal



QT-151-D Back-to-Back Offset Thin Wall Vertical - QuickTurn™



QT-161-L/R Single Thin Wall Horizontal QuickTurn™





ISCA-102-L/R 1000 lb. Single Horizontal Compression Seal



**QT-102-L/R** 1000 lb. Single Horizontal QuickTurn™



ISCA-102-D 1000 lb. Back-to-Back Horizontal - Compression Seal



**QT-102-D** 1000 lb. Back-to-Back Horizontal - QuickTurn™



ISCA-122 1000 lb. Single Vertical Compression Seal



**QT-122** 1000 lb. Single Vertical QuickTurn™



ISCA-122-D 1000 lb. Back-to-Back Vertical - Compression Seal



**QT-122-D** 1000 lb. Back-to-Back Vertical - QuickTurn™



ISCA-132 1000 lb. Single Vertical w/Side Inlet(s) - Compression Seal



**QT-132** 1000 lb. Single Vertical w/Side Inlet(s) - QuickTurn™



ISCA-132-D 1000 lb. Back-to-Back Vertical w/ Side Inlet(s) - Compression Seal



**QT-132-D** 1000 lb. Back-to-Back Vertical w/ Side Inlet(s) - QuickTurn™



ISCA-103-L/R 750 lb. Single Horizontal Compression Seal



**QT-103-L/R** 750 lb. Single Horizontal -QuickTurn™



ISCA-103-D 750 lb. Back-to-Back Horizontal - Compression Seal



**QT-103-D** 7650 lb. Back-to-Back Horizontal - QuickTurn™





**ISCA-123** 750 lb. Single Vertical Compression Seal



**QT-123** 750 lb. Single Verrtical QuickTurn™



ISCA-123-D 750 lb. Back-to-Back Vertical Compression Seal



QT-123-D 750 lb. Back-to-Back Vertical QuickTurn™



**ISCA-133** 750 lb. Single Vertical w/Side Inlet(s) - Compression Seal



**QT-133** 750 lb. Single Vertical w/Side Inlet(s) - QuickTum™



**ISCA-133-D** 750 lb. Back-to-Back Vertical w/ Side Inlet(s) - Compression Seal



QT-133-D 750 lb. Back-to-Back Vertical w/Side Inlet(s) - QuickTurn™



**CA-100-EXT**Water Closet Auxiliary Support
Compression Seal



**QT-100-EXT**Water Closet Auxiliary Support
QuickTurn™









TCA-411-D/TCA-411-D-WC
Back-to-Back Concealed Arm
"Track" Lavatory Carrier

WCA-411-D/WCA-411-D-WC Back-to-Back Concealed Arm Lavatory Carrier



TCA-411-2/3/4
Extended Concealed Arm
"Track" Lavatory Carrier



**CA-311** Urinal Carrier



**CA-321**Urinal Carrier w/Bearing Plate



**CA-401**Exposed Arm Lavatory Carrier



**CA-421**Plate Type Lavatory/Water Cooler Carrier



**CA-431-1**Bi-Level Water Cooler Carrier



TCA-440/TCA-450
Wall Mounted Concealed Arm
"Track" Lavatory Carrier



**CA-461**Wall Mounted Concealed Arm Lavatory Carrier



**CA-462**Wall Mounted Concealed Arm
Lavatory Carrier



CA-481 Wall Plate



ISCA-550 3-Bolt Service Sink Carrier



ISCA-560 4-Bolt Service Sink Carrier





**TCA-411-WLA**FM Concealed Arm Lavatory Carrier w/Waste Line Access



WCA-411-WLA FM Concealed Arm Lavatory Carrier w/Waste Line Access



TCA-411-D-WLA
Back-to-Back Concealed Arm
Lav. Carrier w/Waste Line Access



WCA-411-D-WLA Back-to-Back Concealed Arm Lav. Carrier w/Waste Line Access

#### Recommendations

Application	Product
Water closet standard 500 lb	
Water closet 750 lb	ISCA/QT-103, ISCA/QT-123, ISCA/QT-133 Series
Water closet bariatric 1000 lb	ISCA/QT-102, ISCA/QT-122, ISCA/QT-132 Series
Water closet/urinal back-to-back	· ISCA/QT-101-L/R-AUX
Water closet thin wall horizontal	. QT-161 Series
Water closet thin wall vertical	ISCA/QT-141, ISCA/QT-151 Series
Lavatory concealed arm - block wall	. TCA-411, TCA-411-WC
Lavatory concealed arm - stud wall	. WCA-411, WCA-411-WC
Lavatory exposed arm	
Urinals	CA-311, CA-321
Water coolers, drinking fountains	. CA-421, CA-431-1
Service sinks	. ISCA-550, ISCA-560

### **Water Closet Carriers**

Water Closet Carriers support wall hung "off the floor" water closets. Carriers anchor to the structural floor behind the finished wall, supporting the fixture independent of the wall structure. Watts unique *Industry Standard* and QT QuickTurn<sup>TM</sup> closet carriers provide exceptional benefits for both pre-fabrication and jobsite installation.

*Industry Standard* Closet Carriers feature a patented 4-bolt mechaical compression seal nipple. The positive nipple seal holds test without additional sealants, reducing test expenses and eliminating the potential for costly behind the wall leaks.

QT QuickTurn™ Closet Carriers are designed with an exclusive wall plate and locking nipple that can be fully adjusted from outside the finished wall. Designed specifially for pre-fabrication, QT Carriers promote pre-fab assembly speed and jobsite reliability.







QT QuickTurn™ Carrier



#### Recommendations

### **Matching Closet & Carrier**

Watts carriers can be installed with any commercial 4-bolt (siphon jet) water closet. Industry Standard faceplates can be inverted to accommodate 3-bolt (blow-out) fixtures.

Standard Watts closet carriers are tested and third party certified to 500 lb. load rating per AMSE Standard A112.6.1M. Bariatric or other heavy use applications may require 750 lb. and 1000 lb. carriers. Note 750 lb. and 1000 lb. carriers have different wall spacing requirements and a smaller range of adjustment than standard carriers. Special wall construction design and accommodations may be required.

#### **Carrier Selection & Battery Set-Up**

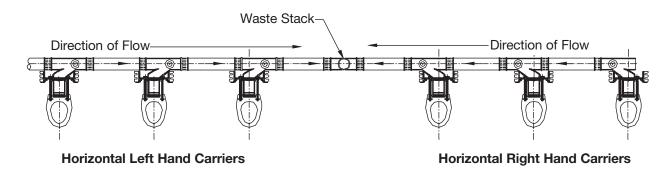
Closet carriers are often installed in groups (batteries) to accommodate multiple fixture and back-to-back bathroom groups. These factors should be considered in the specification of carrier batteries:

#### 1. Location of the waste stack

A waste stack may be located directly behind a water closet, at a midpoint, or at the end of a carrier battery. The position of the stack determines which specific carriers are required, as all waste flows towards the stack.

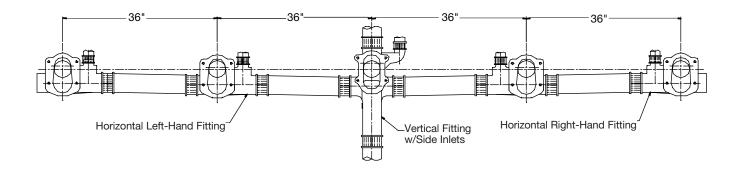
#### 2. Horizontal carrier direction

Single horizontal carriers are specified either left hand or right hand (L or R), depending on the direction of flow. To determine L or R, with your back to the wall, point in the direction of flow. If the flow is to the left, a left hand carrier is required. Back-to-back horizontal carriers are reversible, and do not require a flow direction specification.



#### 3. ) Vertical carriers with side inlets (stack fittings)

ISCA/QT-131/132/133 Series carriers are specified in batteries with a waste stack located directly behind one of the bowls. Watts vertical stack fittings are supplied with two open inlets and one no hub cap. The cap can be reversed to open a left or right hand side inlet, or discarded to leave both inlets open



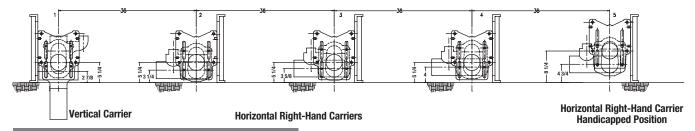
#### Recommendations

#### **Carrier Selection & Battery Set-Up**

#### 4.) Battery pitch & rough-in requirements

Standard bowl installations are typically 15" from the floor to the rim of the bowl, and "Physically Handicapped" (ANSI A112.19.2) installations 18" to the rim of the bowl. Assuming standard rough-in specifications of 1/8" pitch on the horizontal waste line, and 36" between fixtures, batteries can typically be constructed with up to 9 fixtures, provided a stack fitting is used in the center position. Handicapped fixtures can be incorporated into the batteries, and should be placed at the high end of the fixture run. The table below indicates minimum and maximum horizontal waste line positions, dependent upon the specified rough-in height of the bowl outlet.

C/Bowl Outlet From Floor	Min. C/L Horiz. Waste from Floor	Max. C/L Horiz.Waste from Floor
4 1/2"(115)	3"(76)	4 1/12"(115)
5"(127)	3"(76)	5"(127)
5 1/2"(140)	3"(76)	5 1/2"(140)
6"(152)	3"(76)	6"(152)
6 1/2"(165)	3 1/4"(82)	6 1/2"(165)
7"(178)	3 5/8"(92)	7"(178)
7 1/2"(191)	4 1/8"(105)	7 1/2"(191)
8"(203)	4 5/8"(118)	8"(203)
8 1/2"(203)	5"(127)	8 1/2"(203)
9"(229)	5 3/8"(137)	9"(229)
9 3/8"(239)	5 3/4"(146)	9 3/8"(239)



#### **Stud & Nipple Adjustment**

Closet horn depths and flange thicknesses from different fixture manufacturers may vary slightly. The closet nipple is usually set 5/16" beyond the face of the finished wall to allow for sufficient closet gasket compression, and ensure a gas and water tight seal (Fig. 2). Carrier studs generally extend 2-1/4" beyond the finished wall, with the back-up nut set flush with the finished wall, and 1/16" back-up washer between the wall and the fixture. Three cap nuts must tighten fully to properly load the carrier (Fig. 3). The fourth cap nut is typically left hand-tight, to avoid stress on the bowl.

Note: Watts adhesive backed neoprene closet gaskets do not require an additional sealant to form a proper seal.

These formulas can be used to calculate exact nipple and stud positions:

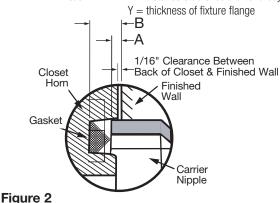
Nipple Position: Where:

A = B - 7/16" A = distance nipple should extend beyond finished wall

B = depth of closet horn

Stud Position: Where

X = Y + 5/8" x = distance stud should extend beyond finished wall



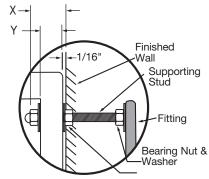


Figure 3



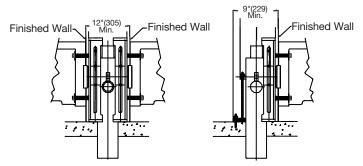
#### Recommendations

#### Floor Anchoring

Closet carriers must be securely anchored to the structural floor with min. 1/2" dia. anchor bolts (by others). Particular attention should be paid to the rear anchor support on single horizontal carriers, as unsecure rear anchors are the primary cause of rocking or excessive deflection at the bowl. Watts closet carrier feet have dual anchor slots which eliminates the problem of single anchors conflicting with concrete support bars (rebar). For standard 500 lb. carriers, only one anchor bolt is required to secure each leg to the floor.

#### **Thin Wall Vertical Carriers**

ISCA/QT-141 & ISCA/QT-151 Series vertical carriers are specified in single or multiple story buildings with thin pipe chases. 141 series carriers vent directly off the top of the waste stack, and are generally used in single story installations. 151 series carriers have an offset fitting, and are commonly specified in multi-story and retrofit applications.



-M11 Tiling Frame

#### **Commonly Specified Options**

#### -BF Assembly for Back Outlet Bowl

Yoke assembly enables connection of carrier to a floor mounted back outlet bowl.

#### **CA-100-EXT (Auxiliary Support System)**

Additional support at the finished wall for wide pipe chases, recommended when the 'X' dimension exceeds 16". Supplied standard with a 24" nipple (cut to size). Extended 5/8" support rods are supplied by others.

#### -HS Hub & Spigot Connections

Hub & spigot fitting and vent connections.

#### -M1 Extended Nipple

24" ABS nipple with integral test cap for installations in wide pipe chases. Can be cut to size.

#### -M11 Tiling Frame

Creates flat even surface at the finished wall for tile application.

#### -M16 Vandal Proof Cap Nuts

Cap nuts secured with Allen Head set screws to prevent hand removal.

#### -M20 Flush Valve Support

Copper support secures and aligns exposed flush valve supply pipe.

#### -QT-100-EXT (Auxiliary Support QT)

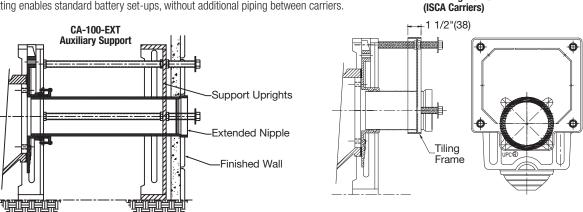
Additional support at the finished wall for wide pipe chases, recommended when the 'X' dimension exceeds 16". Supplied standard with a 24" nipple (cut to size). Extended 5/8" support rods are supplied by others.

#### -TAS Faceplate for 4" Rough-In

Enables bowl waste rough-in height 4" above finished floor. Specified in elementary schools, day-care centers, and other facilities serving young children.

#### -36 Long Barrel Horizontal Fitting

36" long fitting enables standard battery set-ups, without additional piping between carriers.





#### ISCA-101 Horizontal Adjustable 500 lb.Closet Carrier

Model Number	Wt. Lbs.	Description	List Price
ISCA-101-L	77	Single Horizontal - Left Hand	\$2,154.00
ISCA-101-R	77	Single Horizontal - Right Hand	2,154.00
ISCA-101-L-AUX	77	Single Horizontal - LH - 2" Aux Conn.	2,681.00
ISCA-101-R-AUX	77	Single Horizontal - RH - 2" Aux Conn.	2,681.00
ISCA-101-D	135	Back-to-Back Horizontal	4,026.00



ISCA-101-L



ISCA-101-D

#### ISCA-121 Vertical Adjustable 500 lb.Closet Carrier

Model Number	Wt. Lbs.	Description	List Price
ISCA-121	97	Single Vertical	\$2,446.00
ISCA-121-D	160	Back-to-Back Vertical	4,318.00



ISCA-121



ISCA-121-D

### ISCA-131 Vertical Adjustable 500 lb.Closet Carrier with Side Inlet(s)

Model Number	Wt. Lbs.	Description	List Price
ISCA-131	97	Single Vertical - w/Side Inlet(s)	\$2,858.00
ISCA-131-D	160	Back to Back Vertical - w/Side Inlet(s)	4,637.00



ISCA-131

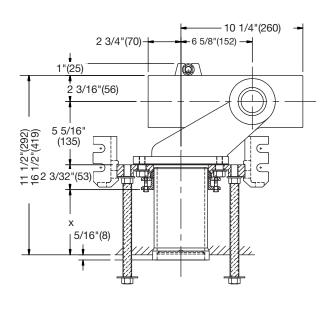


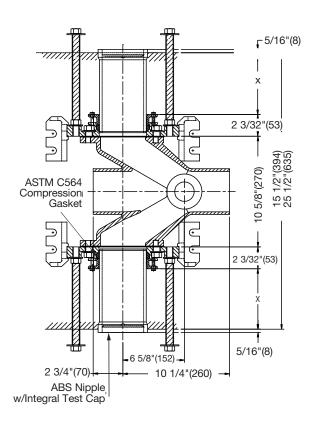
ISCA-131-D

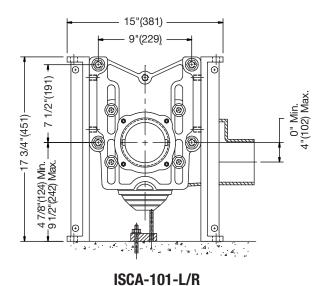
See Pg. 210 for options & parts for all ISCA & QT models.

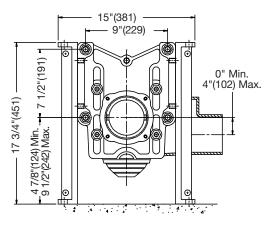


Water Clos	et Carrier Options & Par	ts			
Suffix	Description	List Price	Suff	ix Description	List Price
-3	3" Horizontal Fitting	-\$200.00	-M11	Tiling Frame - Single (ISCA)	\$98.25
-36	Horizontal Long Barrel (36")	625.50		Tiling Frame - Double (ISCA)	195.00
-BF	Assy. For Back Outlet Bowl	No Add	-M16	Vandal Proof Cap Nuts - Single	156.00
CA/QT-100-EXT	Auxiliary Support- Single	716.00		Vandal Proof Cap Nuts - Double	311.00
	Auxiliary Support - Double	1,431.00	-M20	Flush Valve Support - Single	105.00
-CI	8" Cast Iron Nipple	No Add		Flush Valve Support - Double	210.50
-HS	<b>Hub &amp; Spigot Connections</b>	No Add	-M23	RH Side Inlet (141/151)	532.50
-CA-N8-50-QT	8" Cast Iron Nipple (QT)	216.00	-M24	LH Side Inlet (141/151)	532.50
-CA-N24-50-QT	24" Cast Iron Nipple (QT)	605.00	-TAS	Faceplate for 4" Rough-In	No Add
-M1	24" Nipple - Single	288.50			
	24" Nipple - Double	576.00			

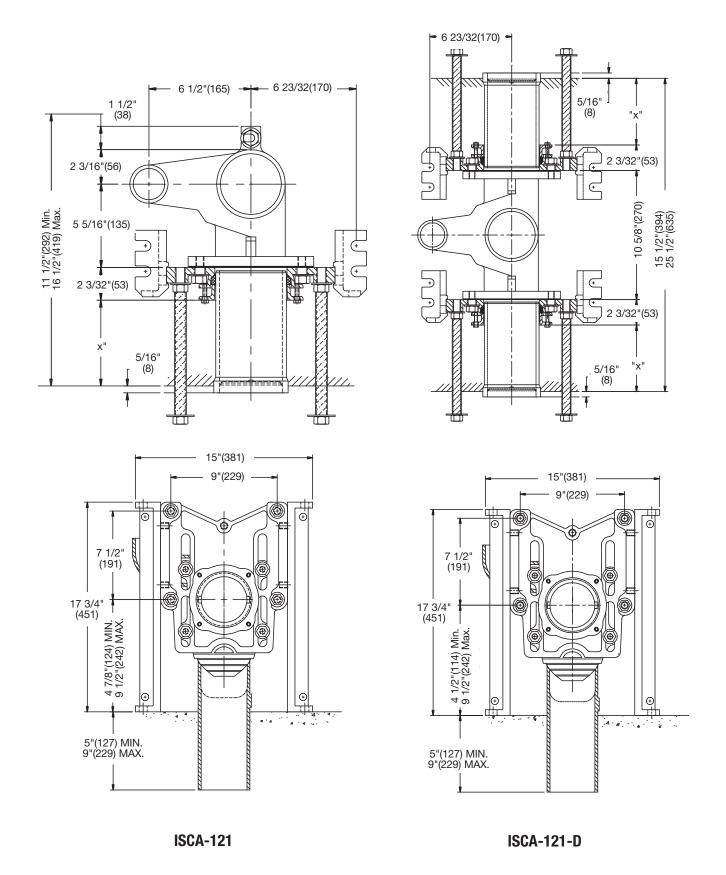


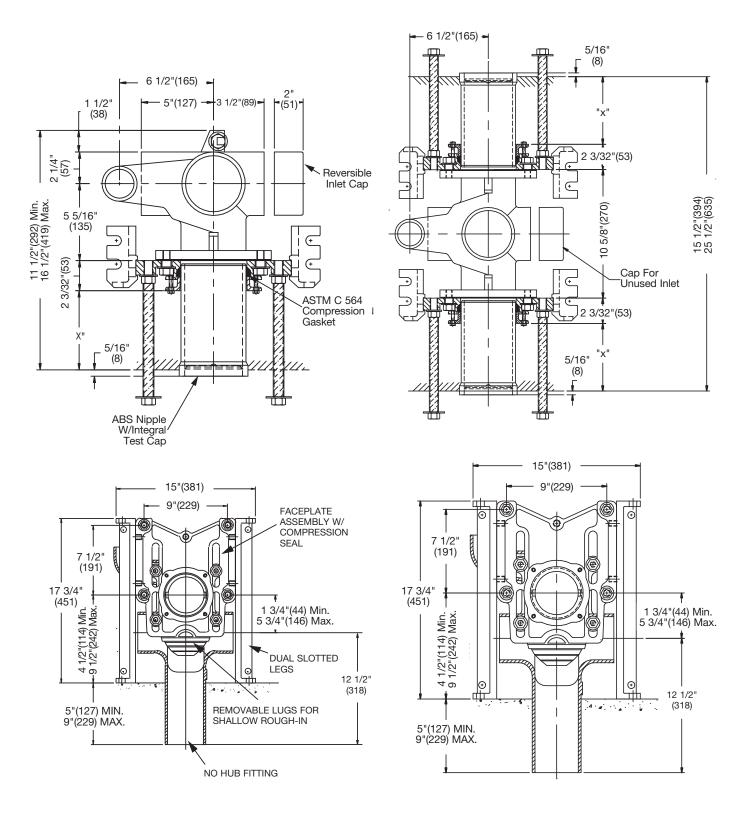












ISCA-131 ISCA-131-D

#### ISCA-102 Horizontal 1000 lb. Bariatric Closet Carrier

Model Number	Wt. Lbs.	Description	List Price
ISCA-102-L	108	Single Horizontal - Left Hand	\$6,184.00
ISCA-102-R	108	Single Horizontal - Right Hand	6,184.00
ISCA-102-D	186	Back-to-Back Horizontal	11,920.00



ISCA-102-L/R



ISCA-102-D

### ISCA-122 Vertical 1000 lb. Bariatric Closet Carrier

Model Number	Wt. Lbs.	Description	List Price
ISCA-122	117	Single Vertical	\$6,804.00
ISCA-122-D	195	Back to Back Vertical	13,114.00



ISCA-122



ISCA-122-D

#### ISCA-132 Vertical 1000 lb. Bariatric Closet Carrier With Side Inlet(s)

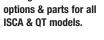
Model Number	Wt. Lbs.	Description	List Price
ISCA-132	121	Single Vertical w/Side Inlet(s)	\$7,213.00
ISCA-132-D	199	Back to Back Vertical w/Side Inlet(s)	13,513.00



ISCA-132

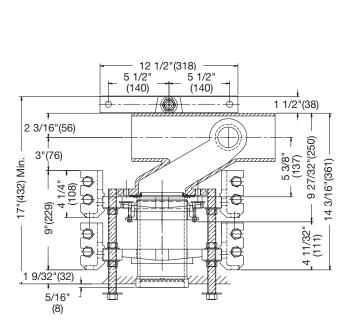


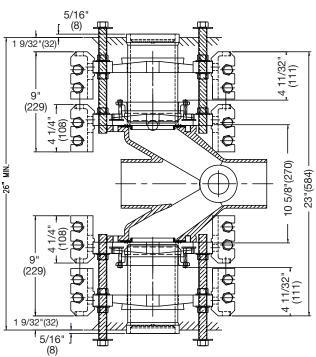
ISCA-132-D

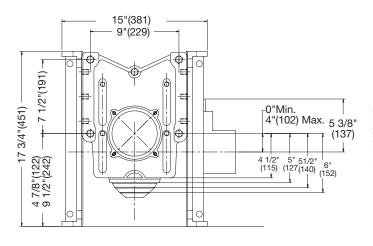


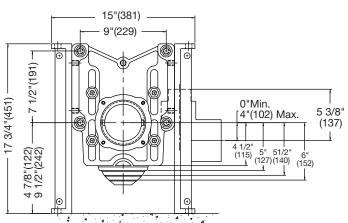
See Pg. 210 for





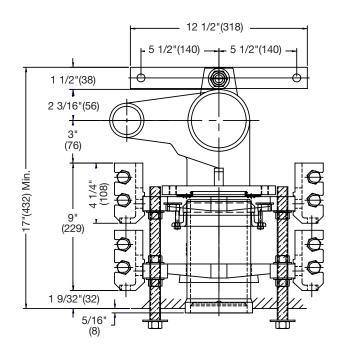


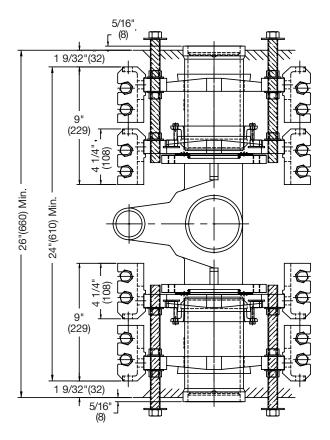


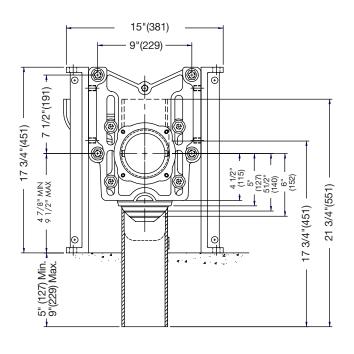


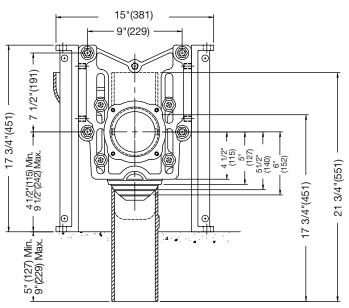
ISCA-102-L/R

ISCA-102-D



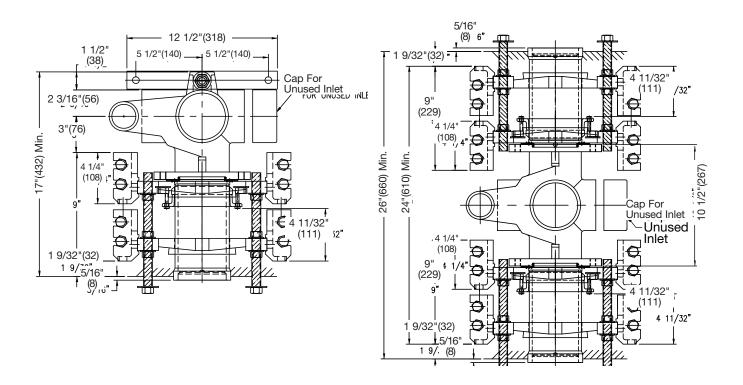


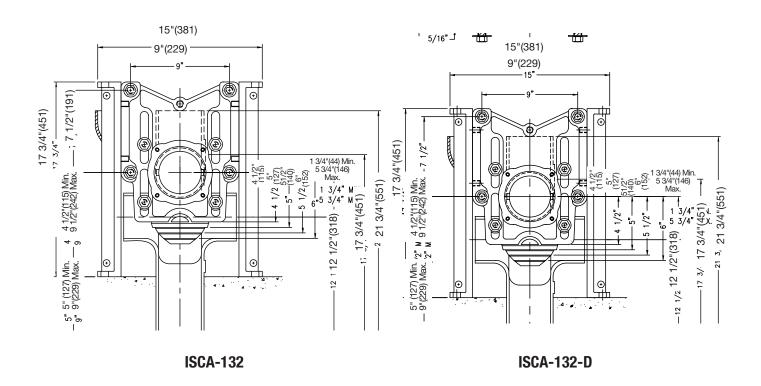




ISCA-122-D








#### **ISCA-103** Horizontal 750 lb. Closet Carrier

Model Number	Wt. Lbs.	Description	List Price
ISCA-103-L	77	Single Horizontal - Left Hand	\$4,455.00
ISCA-103-R	77	Single Horizontal - Right Hand	4,455.00
ISCA-103-D	135	Back-to-Back Horizontal	8,429.00




#### **ISCA-123** Vertical 750 lb. Bariatric Carrier

Model Number	Wt. Lbs.	Description	List Price
ISCA-123	97	Single Vertical	\$4,947.00
ISCA-123-D	160	Back-to-Back Vertical	9,529.00



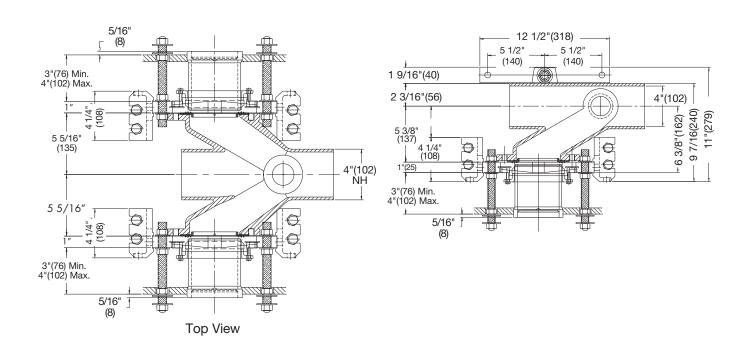
#### **ISCA-133 Vertical 750 lb. Closet Carrier With Side Inlet(s)**

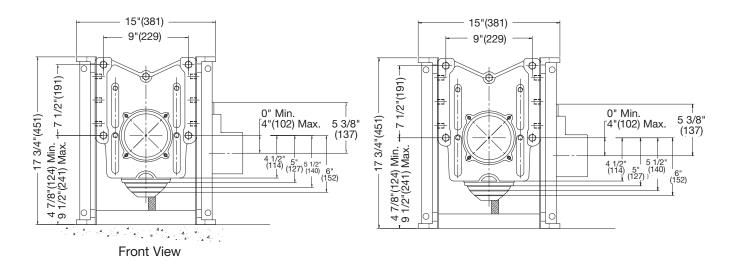
Model Number	Wt. Lbs.	Description	List Price
ISCA-133	97	Single Vertical w/Side Inlet(s)	\$5,353.00
ISCA-133-D	160	Back-to-Back Vertical w/Side Inlet(s)	9,928.00



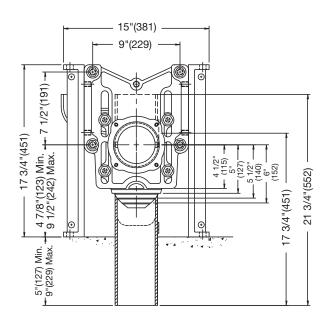
See Pg. 210 for options & parts for all ISCA & QT models.

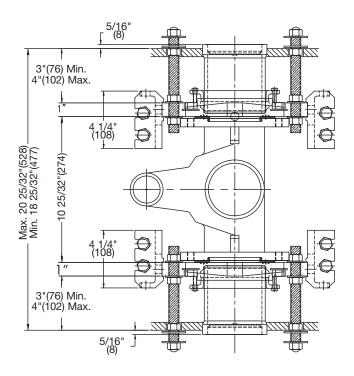


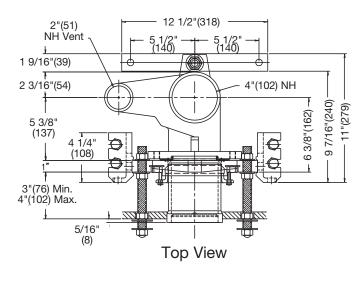


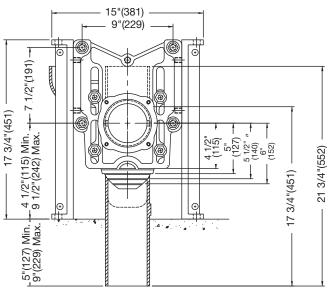


ISCA-103-D ISCA-103-L/R

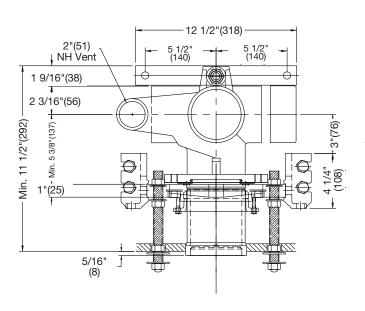


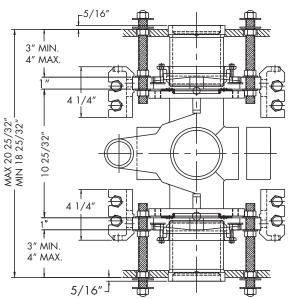


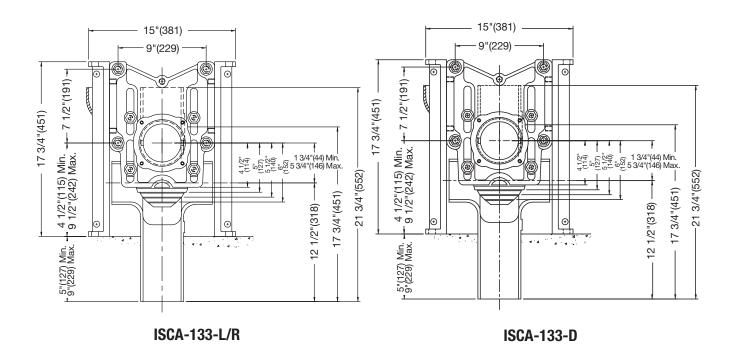




ISCA-123 ISCA-123-D








# **Industry Standard Thin Wall Water Closet Carriers**

## ISCA-141 Thin Wall 500 lb. Closet Carrier

Model Number	Wt. Lbs.	Description	List Price
ISCA-141-3	52	3" Waste, 2" Vent	\$1,939.00
ISCA-141-4-V2	62	4" Waste, 2" Vent	1,939.00
ISCA-141-4-V4	62	4" Waste, 4" Vent	1,939.00
ISCA-141-4-D-V2	94	Back-to-Back, 4" Waste, 2" Vent	3,318.00
ISCA-141-4-D-V4	94	Back-to-Back, 4" Waste, 4" Vent	3,318.00



ISCA-141



ISCA-141-D

### ISCA-151 Thin Wall 500 lb. Offset Closet Carrier

Model Number	Wt. Lbs.	Description	List Price
ISCA-151-L	72	Single - Left Hand	\$1,939.00
ISCA-151-R	72	Single - Right Hand	1,939.00
ISCA-151-D	107	Back-to-Back	3,318.00



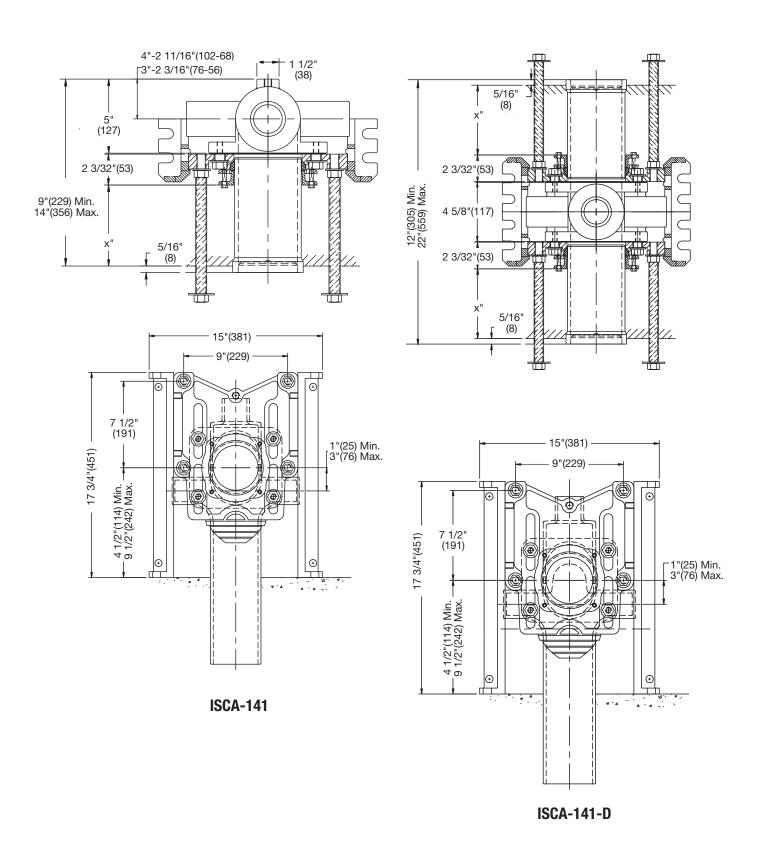
ISCA-151



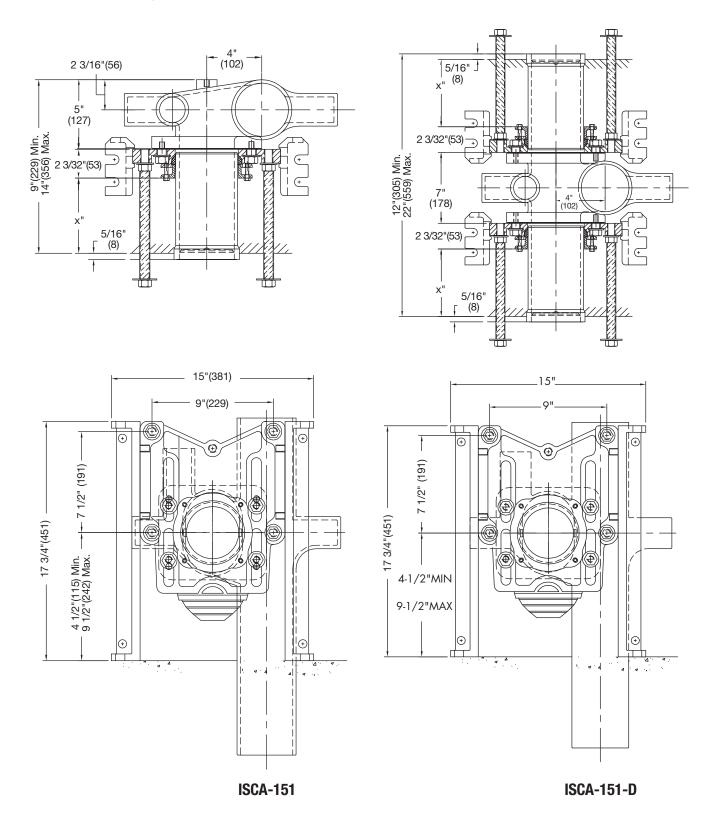
ISCA-151-D



## **Industry Standard Thin Wall Water Closet Carriers**



# **Industry Standard Thin Wall Water Closet Carriers**



### QT-101 Horizontal Adjustable 500 lb. Closet Carrier

Model Number	Wt. Lbs.	Description	List Price
QT-101-L	66	Single Horizontal - Left Hand	\$2,315.00
QT-101-R	66	Single Horizontal - Right Hand	2,315.00
QT-101-L-AUX	67	Single Horizontal - LH - 2" Aux Conn.	2,935.00
QT-101-R-AUX	67	Single Horizontal - RH - 2" Aux Conn.	2,935.00
QT-101-D	122	Back-to-Back Horizontal	4,329.00





QT-101-D

#### QT-121 Vertical Adjustable 500 lb. Closet Carrier

Model Number	Wt. Lbs.	Description	List Price
QT-121	81	Single Vertical	\$2,628.00
QT-121-D	132	Back-to-Back Vertical	4,641.00



QT-121-D

#### QT-131 Vertical Adjustable 500 lb. Closet Carrier with Side Inlet(s)

	Model Wt. Number Lbs.		Description	List Price	
	QT-131	82	Single Vertical - w/Side Inlet(s)	\$3,072.00	
ſ	QT-131-D	138	Back to Back Vertical - w/Side Inlet(s)	5,076.00	

QT-131



QT-131-D

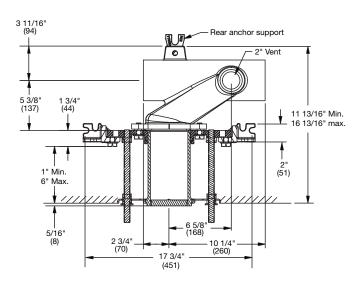
See Pg. 210 for options & parts for all ISCA & QT models.

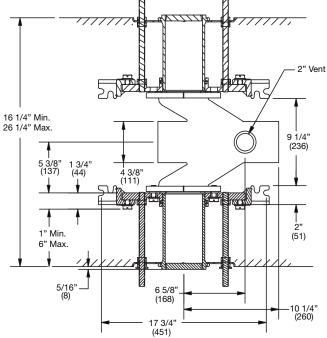


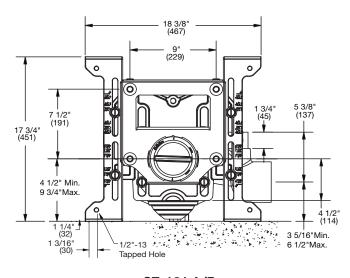
#### QT-CFP-5.5/7.5-KIT QT Carrier Trim Kits

Model Number	EDP	Wt. Lbs.	Description	List Price
QT-CFP-5.5-KIT	8200883	44	QT Carrier FP Pack 5.5 HT	\$2,155.00
QT-CFP-7.5 KIT	8200881	44	QT Carrier FP Pack 7.5 HT	2,155.00







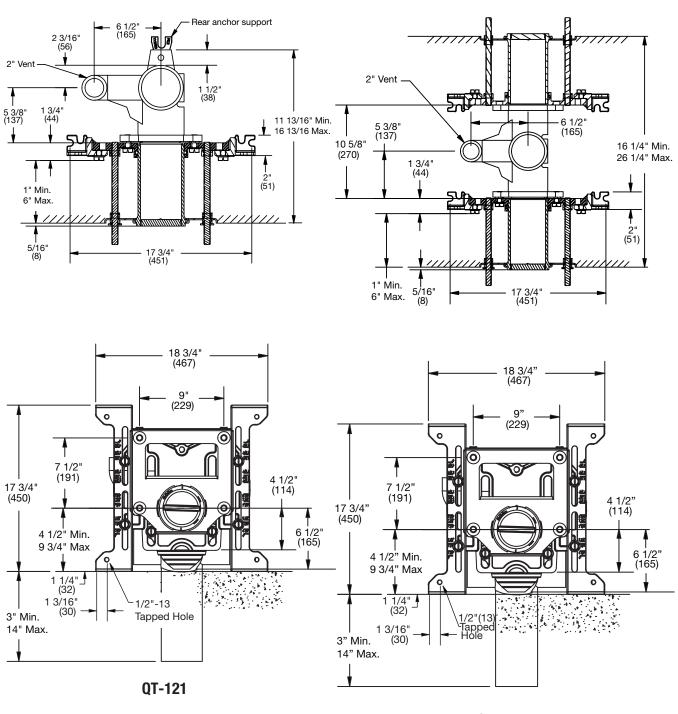


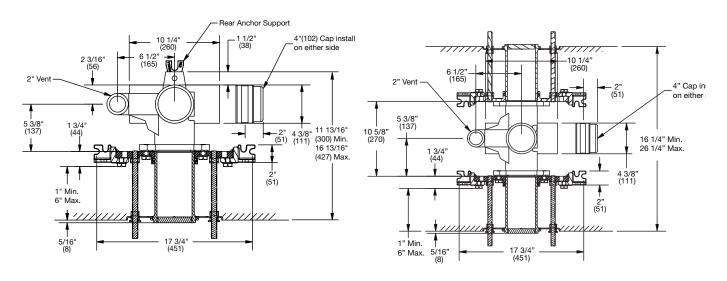
18 3/8" (467) 9" (229)0 1 3/4" 5 3/8" 7 1/2' (45)(137) 17 3/4" (191) (451) 4 1/2" Min. 9 3/4" Max. 4 1/2" - (114) 3 5/16" Min. 6 1/2" Max. 1 1/4" (32) 1/2"-13 1 3/16" (30) Tapped Hole

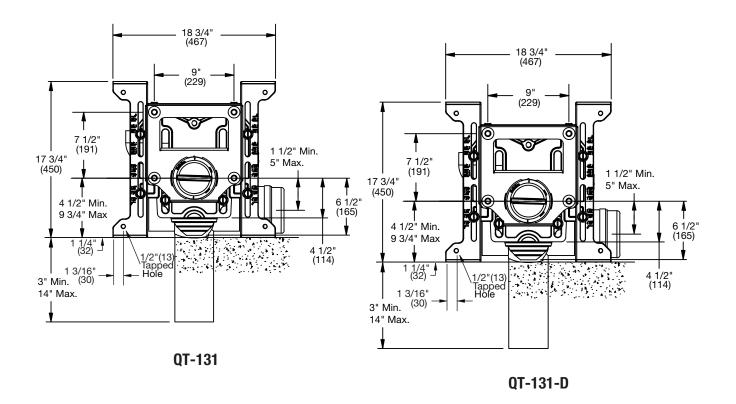
QT-101-L/R

QT-101-D









#### QT-102 Horizontal Adjustable 1000 lb. Bariatric Closet Carrier

Model Number	Wt. Lbs.	Description	List Price
QT-102-L	104	Single Horizontal - Left Hand	\$5,810.00
QT-102-R	104	Single Horizontal - Right Hand	5,810.00
QT-102-D	198	Back-to-Back Horizontal	11,202.00



QT-102-L



QT-102-D

#### QT-122 Vertical Adjustable 1000 lb. Bariatric Closet Carrier

Model Number	Wt. Lbs.	Description	List Price
QT-122	119	Single Vertical	\$6,394.00
QT-122-D	208	Back-to-Back Vertical	12,324.00



QT-122



QT-122-D

#### QT-132 Vertical Adjustable 1000 lb. Bariatric Closet Carrier with Side Inlet(s)

Model Number	Wt. Lbs.	Description	List Price
QT-132	120	Single Vertical w/Side Inlet(s)	\$6,777.00
QT-132-D	214	Back-to-Back Vertical w/Side Inlet(s)	12,698.00

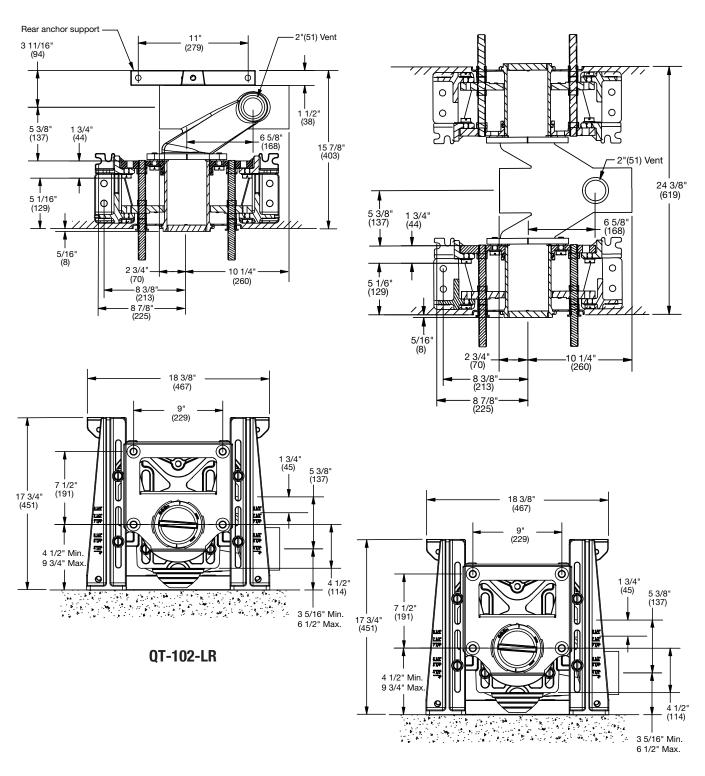
QT-132



QT-132-D

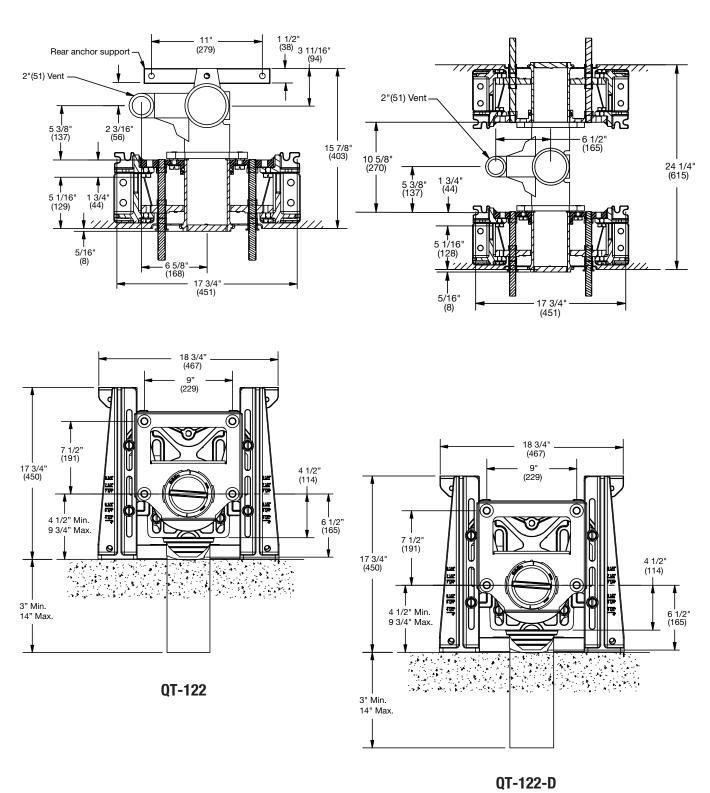
See Pg. 210 for options & parts for all ISCA & QT models.

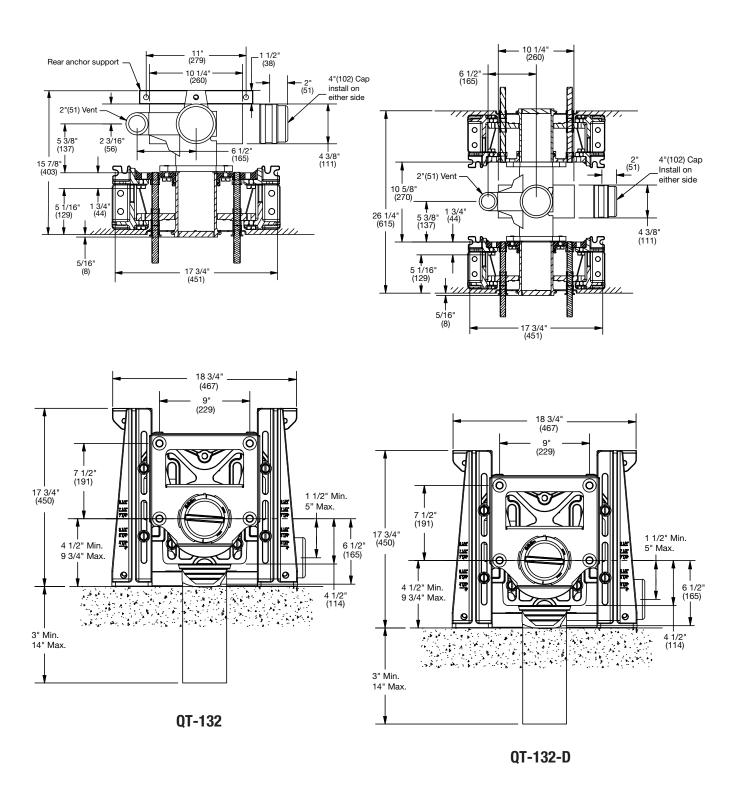




QT-102-D









#### Horizontal Adjustable 750 lb. Closet Carrier QT-103

Model Number	Wt. Lbs.	Description	List Price
QT-103-L	81	Single Horizontal - Right Hand	\$4,113.00
QT-103-R	81	Single Horizontal - Left Hand	4,113.00
QT-103-D	152	Back-to-Back Horizontal.	7,920.00





QT-103-D

#### QT-123 Vertical Adjustable 750 lb. Closet Carrier

Model Number	Wt. Lbs.	Description	List Price
QT-123	96	Single Vertical	\$5,091.00
QT-123-D	162	Back-to-Back Vertical	9,805.00



QT-123




QT-123-D

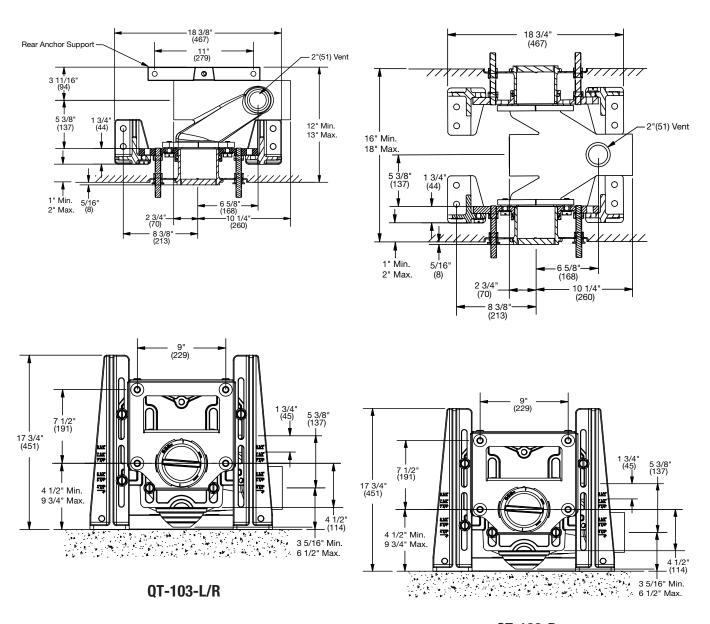
#### QT-133 Vertical Adjustable 750 lb. Closet Carrier with Side Inlet(s)

Model Number	Wt. Lbs.	Description	List Price
QT-133	97	Single Vertical - w/Side Inlet(s)	\$5,030.00
QT-133-D	168	Back to Back Vertical - w/Side Inlet(s)	9,331.00

See Pg. 210 for options & parts for all ISCA & QT models.

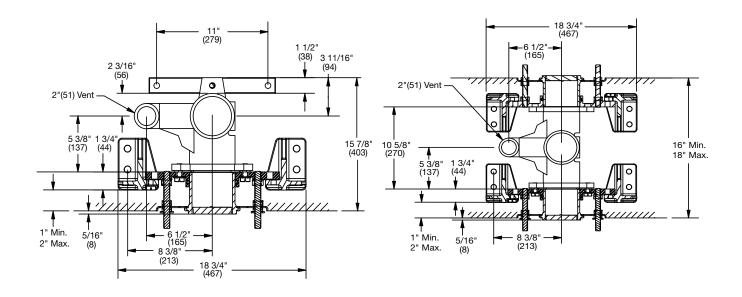


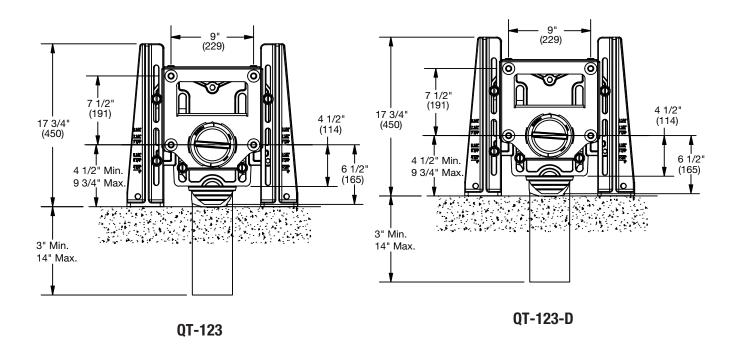


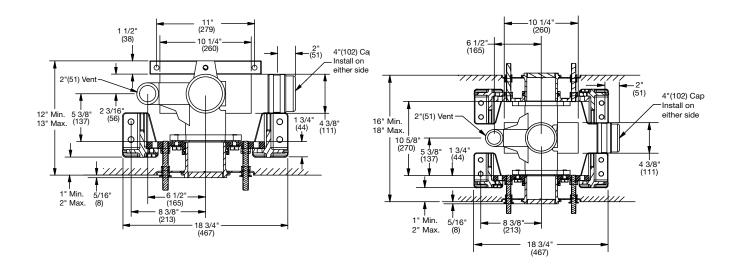


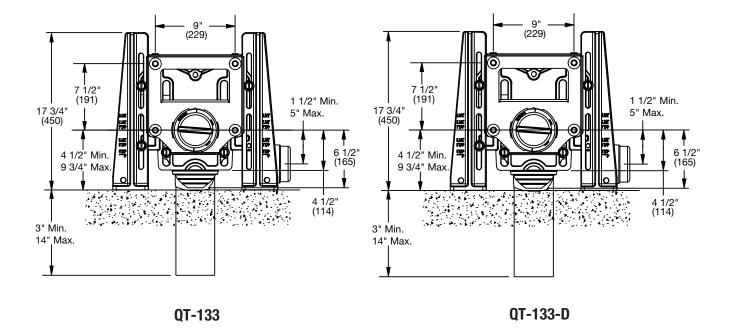
QT-103-D











## **QT QuickTurn™ Thin Wall Water Closet Carriers**

#### QT-141 Thin Wall 500 lb. Closet Carrier

Model Number	Wt. Lbs.	Description	List Price
QT-141-3	76	3" Waste, 2" Vent	\$1,874.00
QT-141-4-V2	76	4" Waste, 2" Vent	1,874.00
QT-141-4-V4	76	4" Waste, 4" Vent	1,874.00
QT-141-4-D-V2	120	Back-to-Back, 4" Waste, 2" Vent	3,207.00
QT-141-4-D-V4	127	Back-to-Back, 4" Waste, 4" Vent	3,207.00



QT-141-3



QT-141-4-D-V2

#### QT-151 Thin Wall 500 lb. Offset Closet Carrier

Model Number	Wt. Lbs.	Description	List Price
QT-151-L	77	Single - Left Hand	\$2,259.00
QT-151-R	77	Single - Right Hand	2,259.00
QT-151-D	128	Back to Back	3,864.00



QT-151-L



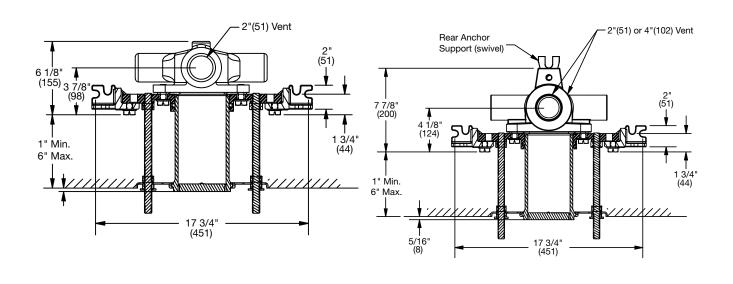
QT-151-D

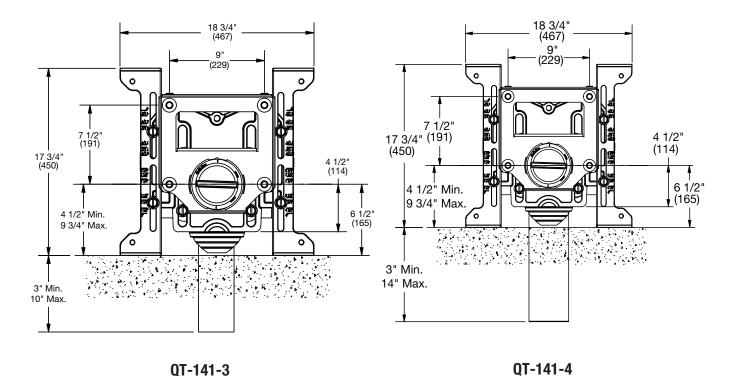
#### QT-161-L/R Thin Wall 500 lb. Horizontal Closet Carrier

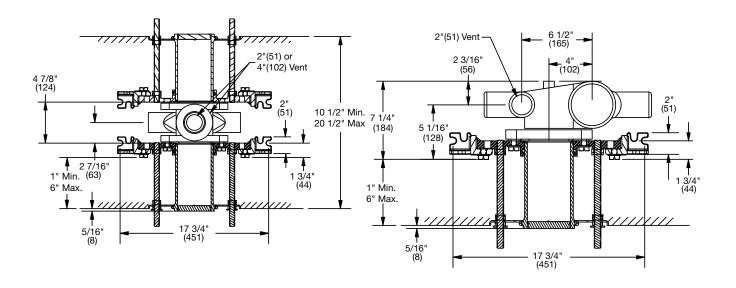
Model Number	Wt. Lbs.	Description	List Price
QT-161-L	78	Single - Left Hand	\$2,372.00
QT-161-R	78	Single - Right Hand	2,372.00

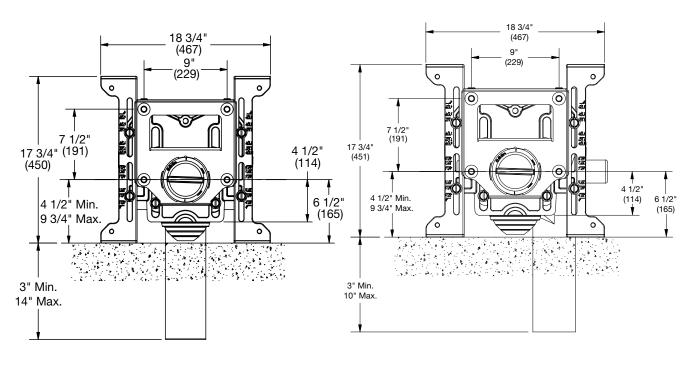




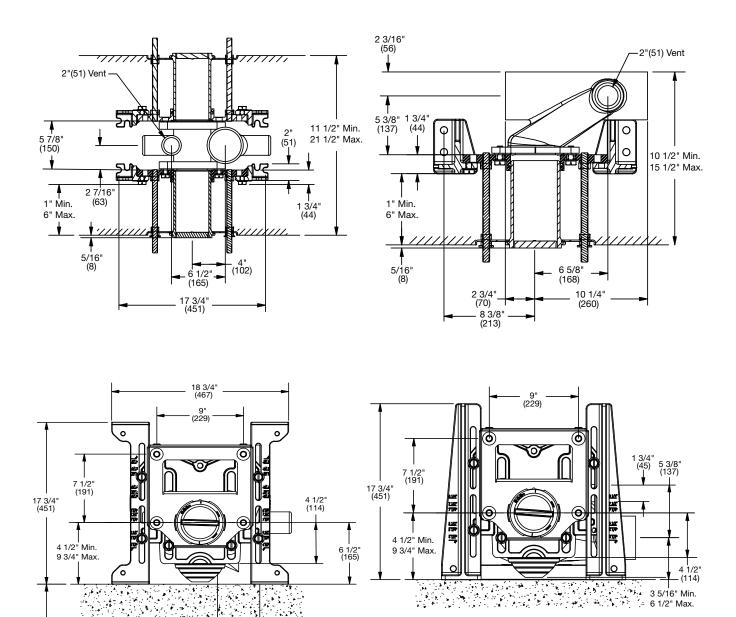








QT-141-4-D QT-151-L/R



QT-151-D QT-161-L/R



3" Min. 14" Max.

#### **Fixture Carriers**

#### **Wall Hung Fixture Carriers**

Wall hung fixture carriers provide structural support for off-the-floor lavatories, urinals, water coolers, and service sinks. Floor mounted carriers are anchored to the structural floor, and work independently of the wall structure. Wall mounted carriers may be suitable in some light commercial or residential applications, provided they are securely fastened to a suitable structural wall.

#### **Lavatory Carriers**

Floor mounted lavatory carriers are recommended for installation of all wall hung lavatories. Lavatories attached to a wall with only a fixture mounting bracket will eventually become unstable, causing damage to the wall, and creating a hazardous condition.

Layatories are most commonly designed for installation with a concealed arm carrier. Concealed arm carriers have supporting arms that extend through cavities in the back of the fixture, and are entirely hidden by the lavatory and the wall. For aesthetic reasons, concealed arm carriers are preferred in commercial construction.

Watts patented TCA-411 "Track" Lavatory Concealed Arm Carriers are specifically designed for block wall construction. In commercial construction, floor mounted lavatory carriers are typically mounted behind a block wall. Standard TCA-411 nipples extend through the wall, and arms adjust horizontally, with the carrier anchored to the floor. These unique features greatly reduce installation time and labor in block wall construction.

Less common plate type or exposed arm carriers may be required for specific lavatories. Plate type carriers bolt directly to the fixture mounting bracket. Exposed arm carriers are designed with L-shaped support brackets, which extend from the carrier, and bolt to the underside of the fixture.

#### **Urinal & Water Cooler Carriers**

Urinal and water coolers are floor mounted plate type carriers, recommended for all commercial construction. These carriers bolt directly to the fixture mounting bracket(s), and are entirely concealed by the fixture and the wall.

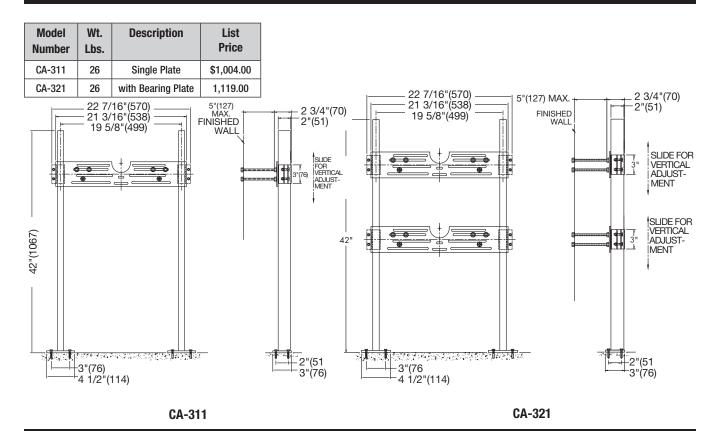
#### **Service Sink Carriers**

Service sink carriers are specified in clinical applications, to support flushing rim, or surgical scrub sinks. Similar in function to water closet carriers, service sink carriers provide structural support, and facilitate a connection to the waste line.



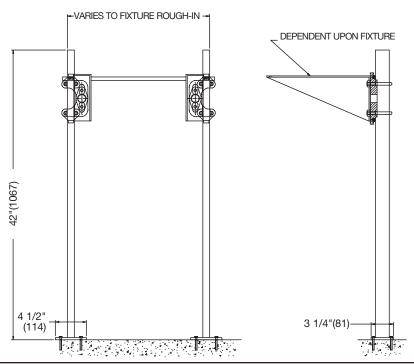
# **Lavatory/Urinal Carriers**

#### CA-311, 321 Urinal Carriers



CA-401 Floor Mounted Lavatory Carrier with Exposed Arms

Model Number	Description	List Price
CA-401	Single, Exposed Arms	CF**

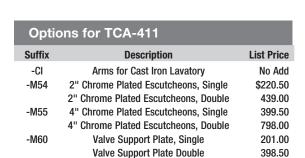


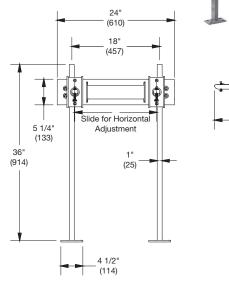


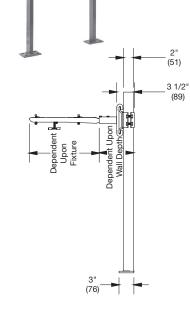
## **Lavatory Carriers**

#### TCA-411 Floor Mounted "Track" Lavatory Carrier w/Concealed Arms

Model Number	Wt., Lbs.	Description	List Price
TCA-411	35	Single, Concealed Arms	\$1,321.00
TCA-411-D	60	Back to Back, Concealed Arms	1,881.00
TCA-411-WC	37	Single, Concealed Arms, 27 x 20 Lavatory	1,410.00
TCA-411-D-WC	64	Double, Concealed Arms, 27x20 Lavatory	2,058.00







Hex Bolt-UNC 10" Long (Regular Thread-Inch)

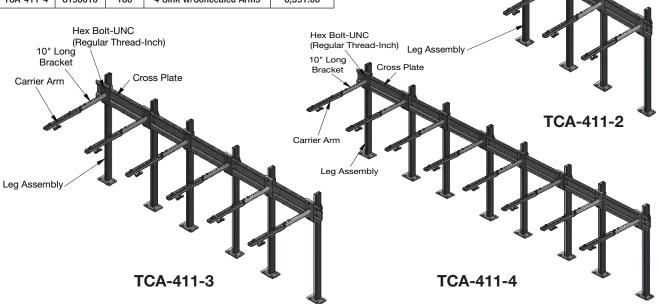
Cross Plate

Bracket

Carrier Arm

#### TCA-411-2/3/4 Floor Mounted "Track" Extended Lavatory Carrier with Concealed Arms

Model Number	EDP#	Wt., Lbs.	Description	List Price
TCA-411-2	8190012	80	2 Sink w/Concealed Arms	\$3,297.00
TCA-411-3	8190011	120	3 Sink w/Concealed Arms	4,944.00
TCA-411-4	8190010	160	4 Sink w/Concealed Arms	6,591.00





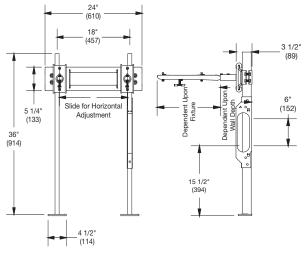
# **Lavatory Carriers**

### TCA-411-WLA Floor Mounted "Track" Lavatory Carrier w/Concealed Arms & Waste Line Access

Model Number	EDP#	Wt., Lbs.	·	
TCA-411-WLA	8201171	35	Single, Concealed Arms w/Waste Line Access	\$2,210.00
TCA-411-D-WLA	8201172	60	Back to Back, Concealed Arms w/Waste Line Access	2,862.00
WCA-411-WC-WLA	8201200	37	Single, Concealed Arms, 27 x 20 Lavatory w/Waste Line Access	2,113.00
WCA-411-D-WC-WLA	8201201	64	Double, Concealed Arms, 27x20 Lavatory w/Waste Line Access	2,673.00



Options for TCA-411-WLA								
Suffix	Description	List Price						
-CI	Arms for Cast Iron Lavatory	No Add						
-M54	2" Chrome Plated Escutcheons, Single	\$220.50						
	2" Chrome Plated Escutcheons, Double	439.00						
-M55	4" Chrome Plated Escutcheons, Single	399.50						
	4" Chrome Plated Escutcheons, Double	798.00						
-M60	Valve Support Plate, Single	201.00						
	Valve Support Plate Double	398.50						

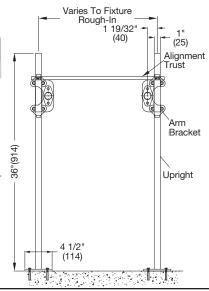


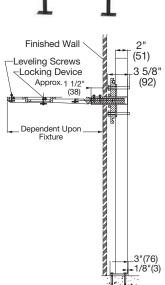
### WCA-411 Floor Mounted Lavatory Carrier w/Concealed Arms

Model Number	EDP#	Wt., Lbs.	Description	List Price
WCA-411	8133205	35	Single, Concealed Arms	\$1,321.00
WCA-411-D	8133213	60	Back to Back, Concealed Arms	1,881.00
WCA-411-WC	8133225	37	Single, Concealed Arms, 27 x 20 Lavatory	1,410.00
WCA-411-D-WC	8133212	64	Double, Concealed Arms, 27x20 Lavatory	2,058.00



Options for WCA-411					
Suffix	Description	List Price			
-CI	Arms for Cast Iron Lavatory	No Add			
-M54	2" Chrome Plated Escutcheons, Single	\$220.50			
	2" Chrome Plated Escutcheons, Double	439.00			
-M55	4" Chrome Plated Escutcheons, Single	339.50			
	4" Chrome Plated Escutcheons, Double	798.00			
-M60	Valve Support Plate, Single	201.00			
	Valve Support Plate Double	398.50			



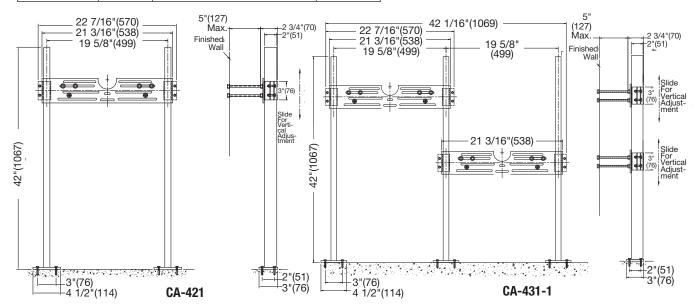




## **Lavatory/Water Cooler Carriers**

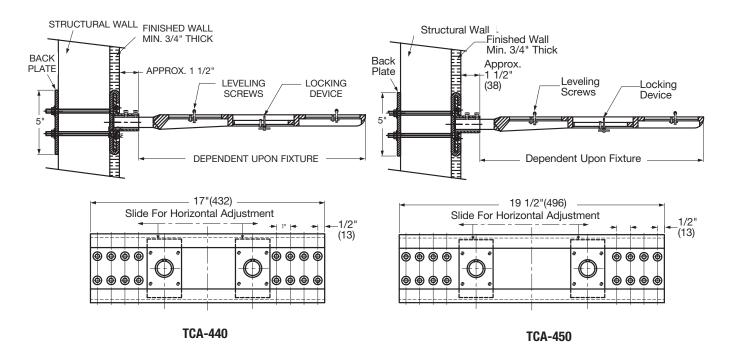
CA-421 Floor Mounted Plate Type Lavatory/
CA-431-1 Water Cooler Carrier

Model Number	Wt., Lbs.	Description	List Price
CA-421	28	Plate Type for Lavatory/Water Cooler	\$1,004.00
CA-431-1	50	Plate Type for Hi-Low Water Cooler	1,620.00



TCA-440 Wall Mounted "Track" Lavatory Carrier
TCA-450 with Concealed Arms

Model Number EDP#		Wt., Lbs.	Description	List Price	
TCA-440	8187152	28	28 Concealed Arms, Standard Lavatory		
TCA-450	8187153	30	Concealed Arms, 27x20 Lavatory	1,023.00	

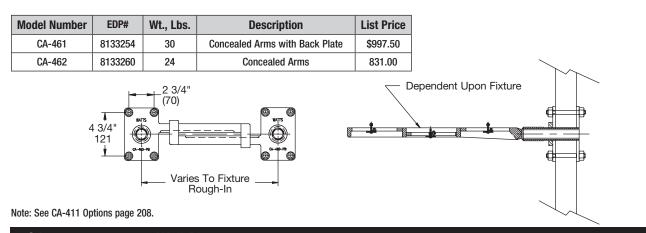




## **Lavatory/Service Sink Carriers**

#### CA-461 CA-462

#### **Wall Mounted Concealed Arm Lavatory Carriers**



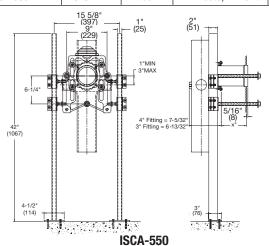
#### CA-481

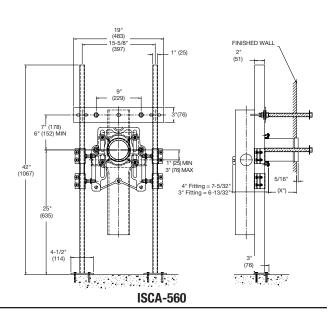
#### **Wall Plate**

	<b>Model Number</b>	EDP#	Description	List Price					
	CA-481	8133262	Wall Plate with Studs	\$278.50					
ŀ	4		23 1/2"(	521)	-	1			
	⊕ ⊕				⊕ ⊕		"	<b>4</b>	
	⊕ ⊕ (	0			<ul><li></li></ul>		·   		

#### ISCA-550, ISCA-560 Service Sink Carriers

Model Number	EDP# Wt., Lbs.		Description	List Price	
ISCA-550-3	8187116	60	3" Waste, 2" Vent	\$1,907.00	
ISCA-550-4-V2	8187117	60	4" Waste, 2" Vent	1,907.00	
ISCA-550-4-V4	8187118	60	4" Waste, 4" Vent	1,907.00	
ISCA-560-3	8187119	60	3" Waste, 2" Vent	1,907.00	
ISCA-560-4-V2	8187120	60	4" Waste, 2" Vent	1,907.00	
ISCA-560-4-V4	8187121	60	4" Waste, 4" Vent	1,907.00	







## **Notes**



## **Notes**





Watts Drainage Solutions are engineered to deliver superior performance for commercial drainage designers, specifiers, and installers. Anchored by innovative designs and unique functionality, our Specification Drainge, Orion Chemical Waste, and BLÜCHER Stainless Steel drainage systems satisfy the most demanding industry requirements.

Watts Drainage offers a complete line of specification drainage products.

- Cleanouts
- Dead Level® Trench Drains
- Fixture Carriers
- Floor & Area Drains
- Green Roof Drains
- Hydrants

- Interceptors
- Parking Deck Drains
- Light Commercial
- Roof Drains
- Sanitary Floor Sinks
- Specialties

To locate your nearest Watts representative, please click on our *find a sales rep* locator on watts.com.

Represented by:						

