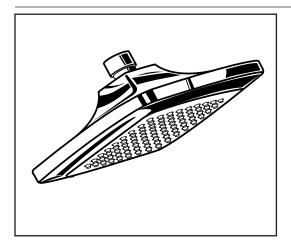
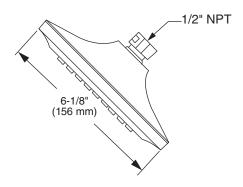


TOWNSEND® WATER-SAVING SHOWERHEAD



MODEL NUMBER:

☐ 1660.509 Townsend Water-Saving Showerhead



GENERAL DESCRIPTION:

Single function showerhead. Full spray pattern. Brass ball joint. Easy clean spray nozzles. 1.75 gpm / 6.8 L/min. maximum flow rate.

PRODUCT FEATURES:

Water-Saving: Save 30% in water usage.

Single Function: Showerhead provides drenching

spray for full coverage of the user.

Easy Clean Spray Nozzles: Easily clean lime and

calcium build up. Nozzles will not clog.









CALIFORNIA ENERGY COMMISSION

WATERSENSE*

SUGGESTED SPECIFICATION

Showerhead shall save 30% in water usage. Showerhead shall have 1 spray pattern and brass ball joint. Fitting shall be American Standard Model # 1660.509.

© 2019 AS America, Inc. 4/19

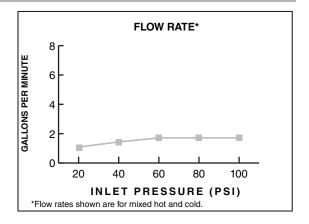


TOWNSEND® WATER-SAVING SHOWERHEAD

CODES AND STANDARDS

These products meet or exceed the following codes and standards:

ASME A112.18.1 CSA B125.1



		Finishes			
Draduat		Polished Chrome	PVD Polished Nickel	Legacy Bronze	PVD Satin Nickel
Product Number	Description	002	013	278	295
1660.509	Townsend® Water-Saving Showerhead Only				

Showerhead Accessories					
Product Number	Description				
1660.240	Standard Shower Arm and Flange				
1660.241	Modern Shower Arm and Flange				