

TOWNSEND® ABOVE COUNTER SINK and OPTIONAL FURNITURE

& BARRIER FREE

INE FIRECLAY

TOWNSEND® ABOVE COUNTER SINK and OPTIONAL FURNITURE

- ☐ 0329.004 Faucet holes on 4" (102mm) centers☐ 0329.008 Faucet holes on 8" (203mm) centers☐
- ☐ 0329.001 Faucet holes center hole only (illustrated)
 - Fine fireclay
 - · Rectangular above counter sink
 - Front overflow
 - Sink has glazed back wall
 - Design coordinates with Townsend Collection
 - Supplied with cut-out template
 - Sink can be used with design matched quartz top with vanity or washstand furniture

Bowl size:

16" (405 mm) wide 11" (280 mm) front-to-back 5" (128 mm) deep

Nominal Dimensions:

Above Counter Sink Only: 24" x 17-1/2" (610 x 454 mm)

Above Counter Sink and Furniture Combinations: 30" x 20" x 36-3/8" (762 x 508 x 923mm)

9036.030 30" (762mm) vanity less drawer put	ılls
---	------

7760.000 Drawer pulls (set of 2) for 30" (762mm) vanity

☐ 9039.030 30" (762mm) washstand less towel bar

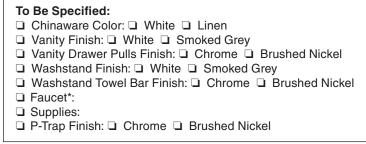
☐ 3749.000 Towel bar for 30" (762mm) washstand

☐ 7840.000.820 Quartz top for above counter sink

☐ 7720.018 Optional decorative p-trap drain

Compliance Certifications - Meets or Exceeds the Following Specifications:

ASME A112.19.2/CSA B 45.1



See Townsend faucet section for models available



MEETS THE AMERICANS WITH DISABILITIES ACT GUIDELINES AND ICC ANSI A117.1 ACCESSIBLE AND USABLE BUILDINGS AND FACILITIES - CHECK LOCAL CODES.

Install lavatory 864mm (34") from finished floor. Lavatory installed 102mm (4") minimum from front edge of countertop provides 686mm (27") knee clearance area. Not compliant when used with optional furniture.



Townsend above counter sink 0329.001



Townsend above counter sink 0329.008 shown with 7840.000.820 quartz top and 9039.030 washstand and 3749.000 towel bar plus 7720.018 p-trap drain

SEE REVERSE FOR ROUGHING-IN DIMENSIONS

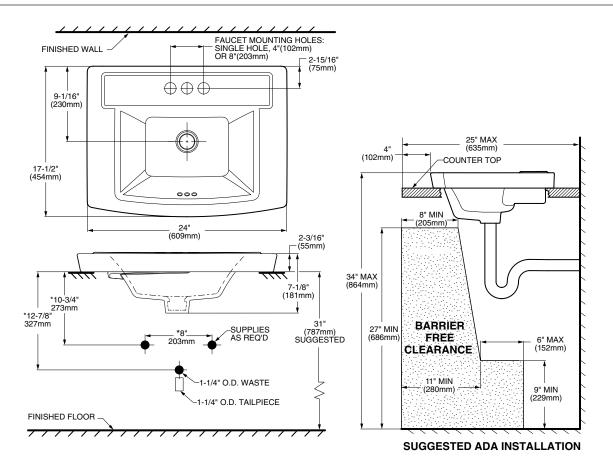
© 2017 AS America Inc.

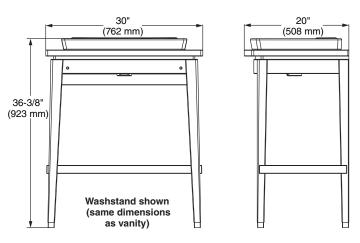


TOWNSEND® ABOVE COUNTER SINK and OPTIONAL FURNITURE

& BARRIER FREE

INE FIRECLAY





NOTES

* DIMENSIONS SHOWN FOR LOCATION OF SUPPLIES AND "P" TRAP ARE SUGGESTED.
FITTINGS NOT INCLUDED WITH FIXTURE AND MUST BE ORDERED SEPARATELY.
FOR COUNTERTOP CUTOUT AND INSTALLATION INSTRUCTIONS USE TEMPLATE SUPPLIED WITH SINK.
FURNITURE SPECIFIC INSTRUCTIONS SUPPLIED WITH OPTIONAL FURNITURE.

IMPORTANT: Dimensions of fixtures are nominal and may vary within the range of tolerances established by ANSI Standard A112.19.2. These measurements are subject to change or cancellation. No responsibility is assumed for use of superseded or voided pages.