## **TECHNICAL BROCHURE**

**BBLASTER R2** 





**Filtered Effluent** 





#### **FEATURES**

Designed for pumping filtered effluent from processed septic systems only.

Powered for Continuous Operation: All ratings are within the working limits of the motor as recommended by the motor manufacturer. Pump can be operated continuously without damage to the motor.

Metal Parts are Stainless Steel: AISI types 301 and 304 are corrosion resistant, non-toxic and non-leaching.

Non-Metallic Parts: Impellers and diffusers are constructed of glass filled polycarbonate or Noryl, engineered composites. Both materials are corrosion and effluent resistant.

**Discharge Head:** Engineered composite material for superior strength and corrosion resistance. Loops for safety line molded into head.

Motor Adapter: Engineered composite material with high rigidity to provide accurate alignment of liquid end to motor. Generous space for removal of motor mounting nuts with regular open-end wrench.

**Bowls:** Stainless steel for strength and abrasive resistance.

120" 3 wire jacketed motor lead standard.

Warranted for one year against failure due to workmanship and materials. Solids plugged pumps are not covered. Pumps used for liquids other than filtered effluent are not covered.

**Stainless Steel Casing:** Polished stainless steel is strong, attractive and corrosion resistant.

**Hex Shaft Design:** Six sided shaft for positive impeller drive.

**Inlet Strainer:** Molded suction strainer built into motor adapter.

Engineered Polymer Bearings: The proprietary, engineered polymer bearing material is extremely strong and highly resistant to abrasion and wear. The enclosed design upper bearing is mounted in a durable Noryl bearing spider for excellent abrasion resistance.

#### NEMA CentriPro® Motor:

- Corrosion resistant stainless steel construction.
- Built-in surge arrestor is provided on single phase motors.
- Stainless steel splined shaft.
- Hermetically sealed windings.
- Replaceable motor lead assembly.
- UL 778 recognized.
- NEMA mounting dimensions.

Agency Listings: All complete pump/motor assemblies are UL778 and CSA listed. All 4" Motors are UL778 recognized.

All models have  $\frac{1}{8}$ " diameter bypass in discharge head to ensure venting on start up.

3 See curves and note.

#### **AGENCY LISTINGS**

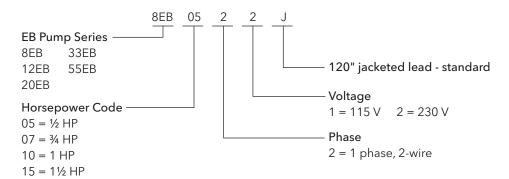


Underwriters Laboratories File no. E174426



Canadian Standards Association File no. 38549

## **ORDER NUMBER CODE**



## **SPECIFICATIONS**

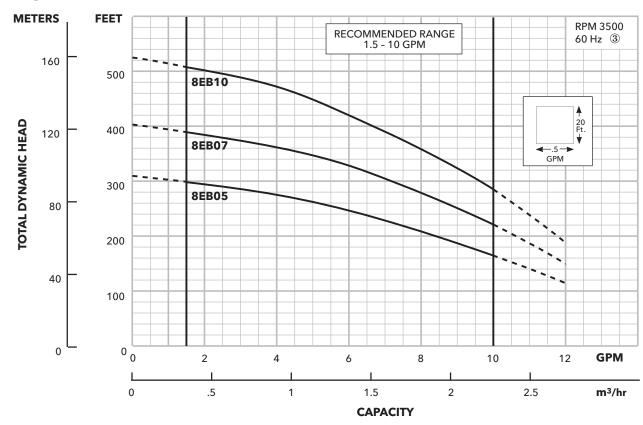
Model	Flow Range GPM	Horsepower Range	Best Efficiency GPM	Discharge Connection	Maximum Solids Size	Rotation ①
8EB	1.5 - 10	1/2 - 1	7	11⁄4	1/16" dia.	CCW
12EB	3 - 16	1/2 - 11/2	10	11⁄4	1⁄16" dia.	CCW
20EB	6 - 28	1/2 - 11/2	18	11⁄4	1/16" dia.	CCW
33EB	10 - 50	1/2 - 11/2	33	11⁄4	1⁄16" dia.	CCW
55EB	20 - 80	1/2 - 11/2	55	11⁄4	⅓₀" dia.	CCW

① Rotation is counterclockwise when observed from pump discharge end.

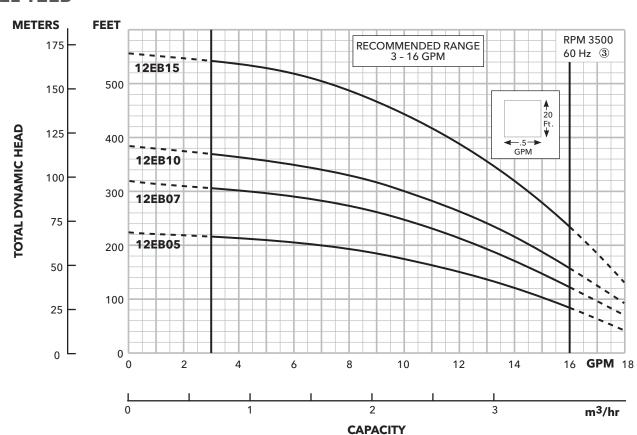
## "EB" SERIES MATERIALS OF CONSTRUCTION

Part Name	Material
Discharge Head	Glass Filled Eng. Composite
Bearing Spider - Upper	Noryl®/ GFN2
Bearing	Proprietary Eng. Polymer
Shaft Retaining Ring	AISI 301 SS
Diffuser	Lexan®/Noryl®
Impeller	Noryl® / GFN2
Bowl	AISI 304 SS
Shim	AISI 304 SS
Inlet Strainer	Glass Filled Eng. Composite
Screws - Cable Guard	AISI 304 SS
Motor Adapter	Glass Filled Eng. Composite
Casing	AISI 304 SS
Shaft	AISI 304 35
Coupling	AISI 304 SS, Powder Metal
Cable Guard	AISI 304 SS

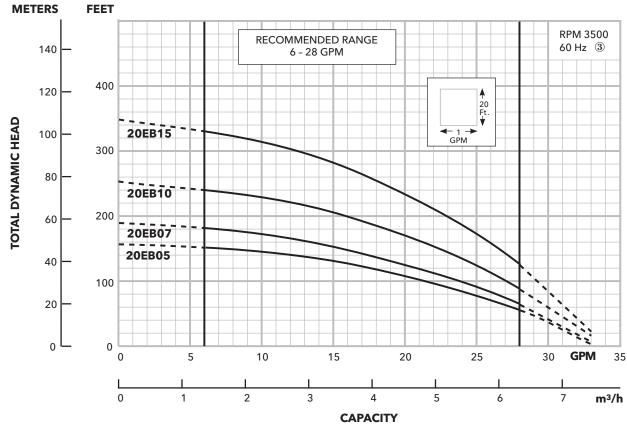
# **MODEL 8EB**



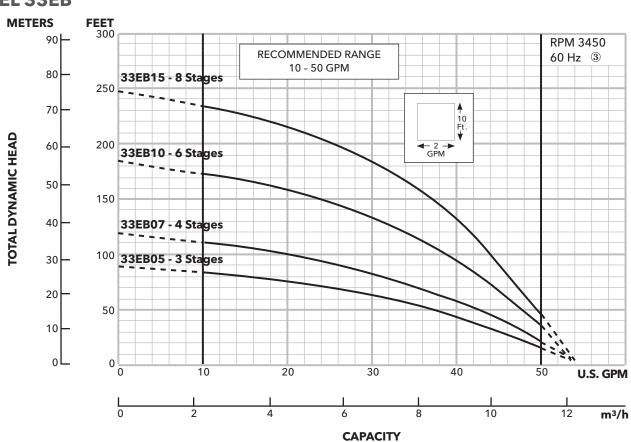
## **MODEL 12EB**



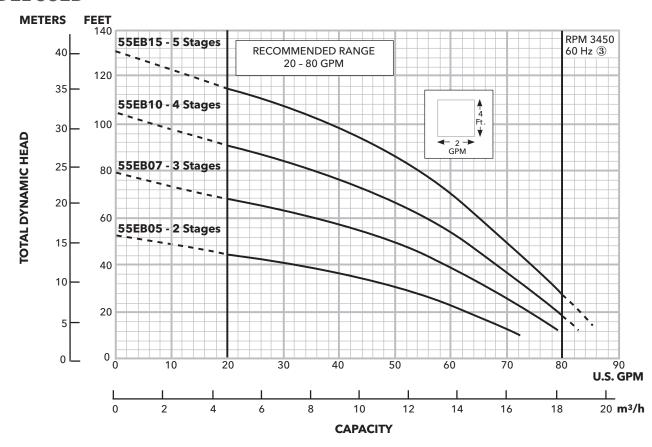
# **MODEL 20EB**

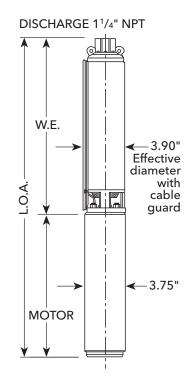


## **MODEL 33EB**



# **MODEL 55EB**





## **DIMENSIONS AND WEIGHTS**

#### 8EB

Order Number	НР	Phase	Dhasa	Dhasa	Stomos	L	ength (inche	s)		Weight (lbs.)	
Order Number H		rnase	Stages	W.E.①	CP Motor	L.O.A.2	W.E.	CP Motor	Total		
8EB0522J, 8EB0521J	1/2	1	10	13.3	11.0	24.3	5	19	24		
8EB0722J	3/4	1	13	15.4	12.4	27.8	6	23	29		
8EB1022J	1	1	17	18.3	13.3	31.6	8	25	33		

#### **12EB**

Order Number	НР	μр	μр	μр	μв	шр	μр	μр	ш	ш			Phase	Chamas	L	ength (inche	s)		Weight (lbs.)	
		Filase	Stages	<b>W.E.</b> ①	CP Motor	L.O.A.2	W.E.	CP Motor	Total											
12EB0522J, 12EB0521J	1/2	1	7	11.0	11.0	22.0	4	19	23											
12EB0722J	3/4	1	10	13.0	12.4	25.4	5	23	28											
12EB1022J	1	1	12	14.4	13.3	27.7	6	25	31											
12EB1522J	1½	1	17	17.9	14.9	32.8	8	29	37											

## **20EB**

Order Number	НР	Phase	Stages	Length (inches)			Weight (lbs.)		
				<b>W.E.</b> ①	CP Motor	L.O.A.2	W.E.	CP Motor	Total
20EB0522J, 20EB0521J	1/2	1	5	9.6	11.0	20.6	3	19	22
20EB0722J	3/4	1	6	11.3	12.4	23.7	4	23	27
20EB1022J	1	1	8	13.0	13.3	26.3	5	25	30
20EB1522J	1½	1	11	15.5	14.9	30.4	6	29	35

## **33EB**

Order Number	НР	ш	Dhasa	Storios	L	ength (inche	s)		Weight (lbs.)	
Order Number		Phase	Stages	<b>W.E.</b> ①	CP Motor	L.O.A.2	W.E.	CP Motor	Total	
33EB0522J, 33EB0521J	1/2	1	3	11.0	11.0	22.0	4	19	23	
33EB0722J	3/4	1	4	12.2	12.4	24.6	5	23	28	
33EB1022J	1	1	6	14.7	13.3	28.0	6	25	31	
33EB1522J	1½	1	8	17.1	14.9	32.0	7	29	36	

#### **55EB**

Order Number	НР	LIB		Disease	C1	L	ength (inche	s)		Weight (lbs.)	
Order Number		Phase	Stages	<b>W.E.</b> ①	CP Motor	L.O.A.2	W.E.	CP Motor	Total		
55EB0522J, 55EB0521J	1/2	1	2	11.4	11.0	22.4	4	19	23		
55EB0722J	3/4	1	3	13.5	12.4	25.9	5	23	28		
55EB1022J	1	1	4	15.5	13.3	28.8	6	25	31		
55EB1522J	1½	1	5	17.6	14.9	32.5	8	29	37		

 $<sup>\</sup>textcircled{1}$  W.E. = water end or pump without motor.

② L.O.A. = length of assembly - complete pump - water end and CentriPro® motor.

 $<sup>\</sup>begin{tabular}{ll} @ Performance curves are based on running pumps without $\%$" discharge head weephole. Actual performance will be slightly lower unless weep hole is plugged. \\ \end{tabular}$ 

# Xylem |'zīləm|

- 1) The tissue in plants that brings water upward from the roots;
- 2) a leading global water technology company.

We're a global team unified in a common purpose: creating advanced technology solutions to the world's water challenges. Developing new technologies that will improve the way water is used, conserved, and re-used in the future is central to our work. Our products and services move, treat, analyze, monitor and return water to the environment, in public utility, industrial, residential and commercial building services, and agricultural settings. With its October 2016 acquisition of Sensus, Xylem added smart metering, network technologies and advanced data analytics for water, gas and electric utilities to its portfolio of solutions. In more than 150 countries, we have strong, long-standing relationships with customers who know us for our powerful combination of leading product brands and applications expertise with a strong focus on developing comprehensive, sustainable solutions.

For more information on how Xylem can help you, go to www.xyleminc.com



Xylem Inc. 2881 East Bayard Street Ext., Suite A Seneca Falls, NY 13148 Phone: (866) 325-4210 Fax: (888) 322-5877 www.xyleminc.com

Blaster is a trademark of Xylem Inc. or one of its subsidiaries. Lexan\* and Noryl\* are trademarks of GE Plastic. Delrin\* is a trademark of Dupont. © 2017 Xylem Inc. BBLASTER R2 June 2017