UNPACKING INSTRUCTIONS

AXS SERIES

IN-HOST ENCLOSURE

THANK YOU

Thank you for purchasing an AXS series enclosure. Please read these instructions thoroughly before unpacking this product.

REQUIRED TOOLS AND PARTS


- #2 Phillips Head Screwdriver
- 7/16" Wrench
- Utility Knife

- Service Tracks (Model No. TRACK50)
- Service Stand (Model No. TRACKL)
- 5/32" Allen Key (Provided stretch-wrapped to the squaring panel with these instructions.)

INSTRUCTIONS

NOTE: You will need to have service tracks (Model No. TRACK50) and the service stand (Model No. TRACKL) readily available in order to complete these instructions.

- 1. Remove enclosure from skid.
- 2. Use a utility knife to remove the stretch wrap around the front squaring panel. (FIGURE A)



3. Remove (4x) #2 Phillips head screws holding the locking trim panel on the bottom of the enclosure. Set the locking trim panel aside for future use. (**FIGURE B**)




FIGURE B

INSTRUCTIONS (CONTINUED)




FIGURE C

 Install service stand and service tracks.
For more information, refer to the "TRACKL Service Stand Instruction Sheet" (I-1002) at www.middleatlantic.com.

NOTE: Enclosure will not pull out until the next few steps are completed.

5. Remove (2x) #2 Phillips head screws from each AXS securing bracket on both sides of the rear of the enclosure. (**FIGURE C**)

 Loosen 7/16" bolt holding each AXS securing bracket in place. Slide both brackets forward and remove them. (FIGURE D)

NOTE:

- Slide out enclosure for better access to securing bracket.
- To ensure the enclosure remains square do not remove the squaring panels until some equipment is installed.



FIGURE D

WARRANTY

For warranty information, refer to http://www.middleatlantic.com/company/about-us.aspx#warranty

Corporate Headquarters

Voice: 973-839-1011 - Fax: 973-839-1976 - International Voice: +1 973-839-8821 -

Fax: +1 973-839-4982 - www.middleatlantic.com - info@middleatlantic.com

Middle Atlantic Canada

Voice: 613-836-2501 - Fax: 613-836-2690 - ca.middleatlantic.com -

customerservicecanada@middleatlantic.ca

Middle Atlantic EMEA Technical Support

Voice: +31 (0) 495 726002 - av.emea.middleatlantic.support@legrand.com

Factory Distribution

United States: New Jersey, California, Illinois - Canada: Ontario - The Netherlands: Weert

At Middle Atlantic Products we are always listening. Your comments are welcome.

Middle Atlantic Products is an ISO 9001 and ISO 14001 Registered Company.