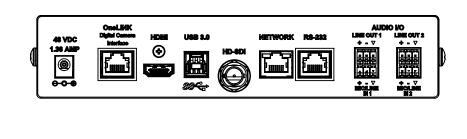
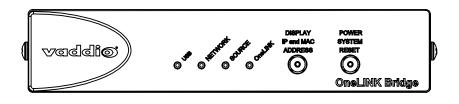
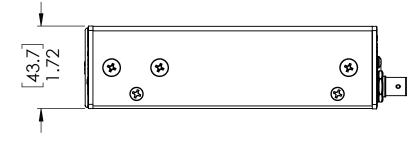
FRONT VIEW



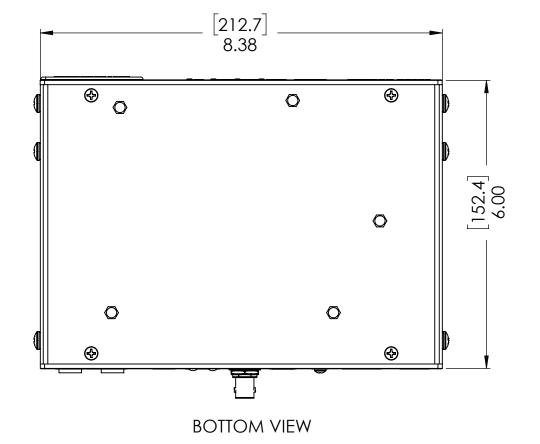
REAR VIEW

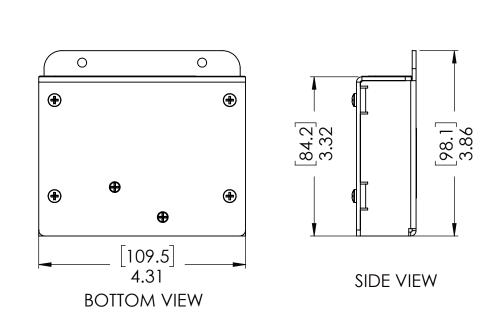




FRONT VIEW

SIDE VIEW





THIS DRAWING, INCLUDING ALL SUBJECT MATTERS INDICATED THERON OR DERIVED THEREFROM, COMPRISES PROPRIETARY INFORMATION AND IS THE EXPRESS PROPERTY OF VADDIO LLC. EMPLOYMENT, REPRODUCTION OF OR DISSEMINATION OF THIS DRAWING, IN WHOLE OR IN PART, WITHOUT WRITTEN PERMISSION OF VADDIO LLC IS STRICTLY FORBIDDEN. UNLESS OTHERWISE NOTED: DIMENSIONS ARE IN INCHES DIMENSIONAL LIMITS APPLY AFTER FINISH MACHINED SURFACES 125 EDGES & FILLETS R .005/.015 FRACTIONS ± 1/32 ANGLES ± 1° DEC. $.XX = \pm$.015

.005

.0002

 $\pm = XXX$.

DRAWN 6/1/18 CMM SIZE N/A SCALE N/A 1:2

E.C.O. DESCRIPTION

OneLINK BRIDGE System

DRAWING NO. 1 OF 1 998-9595-6700