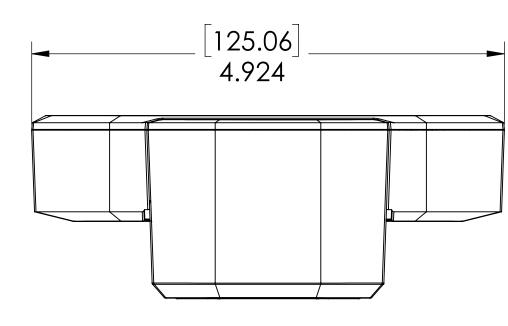
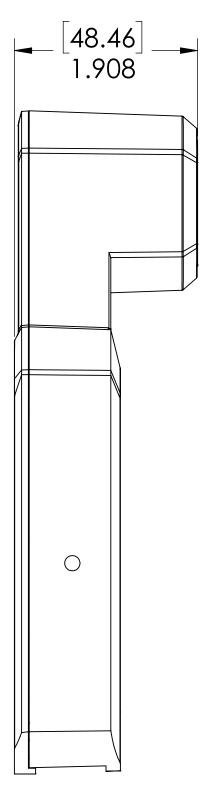
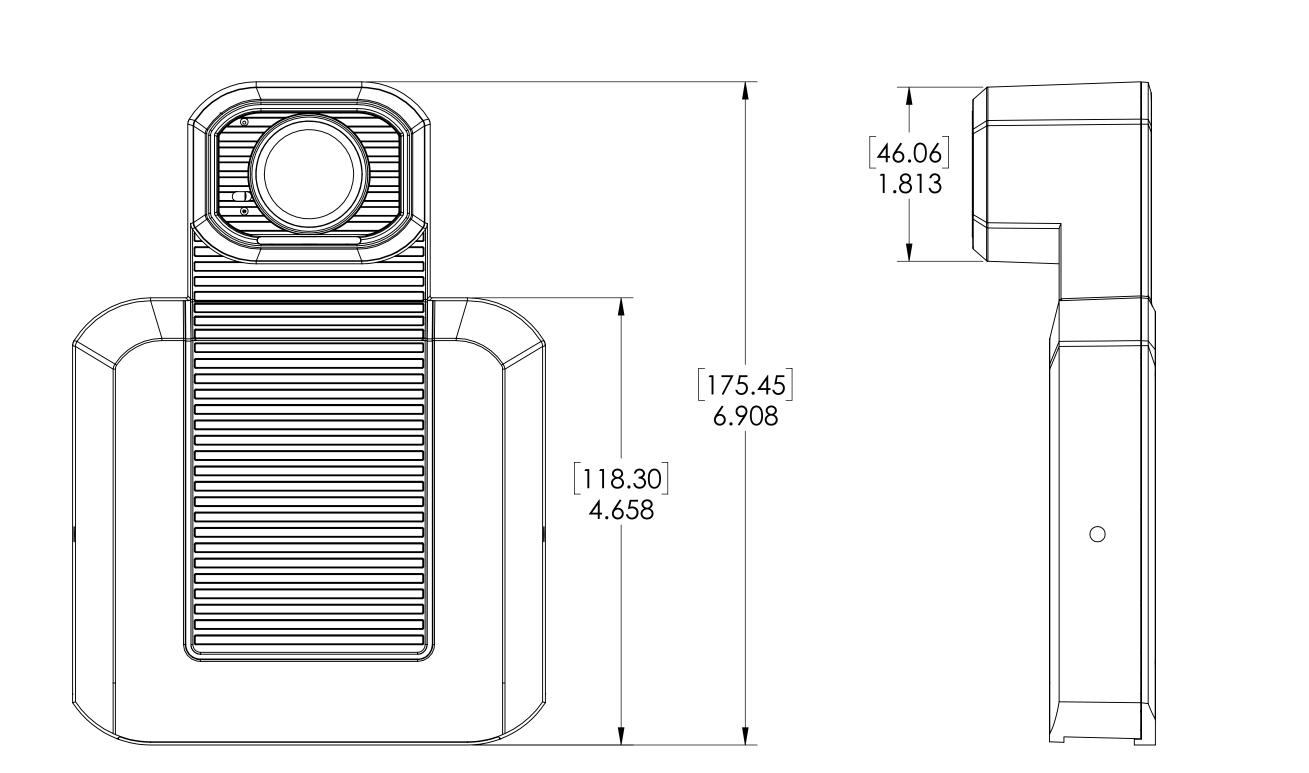
TOP VIEW

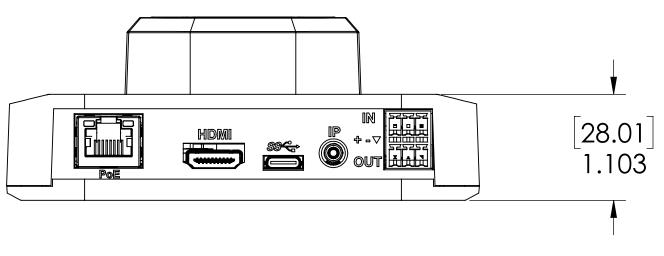




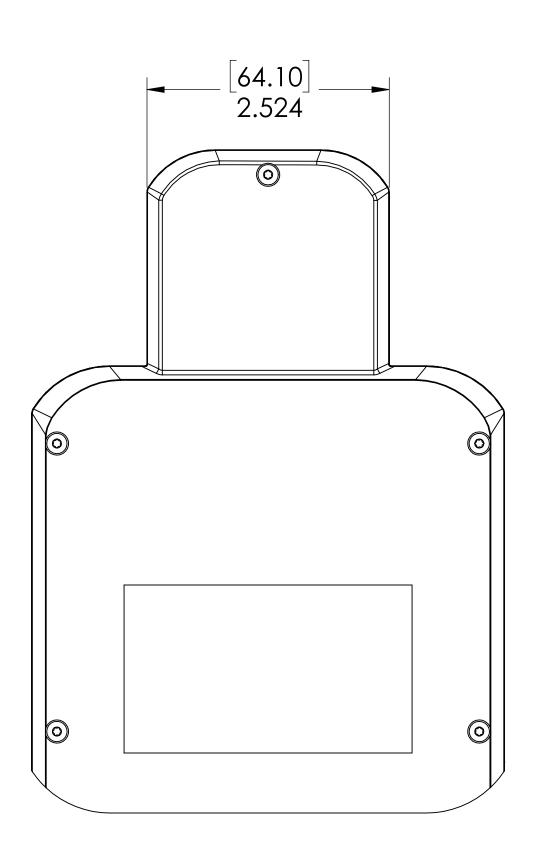


SIDE VIEW 1

FRONT VIEW

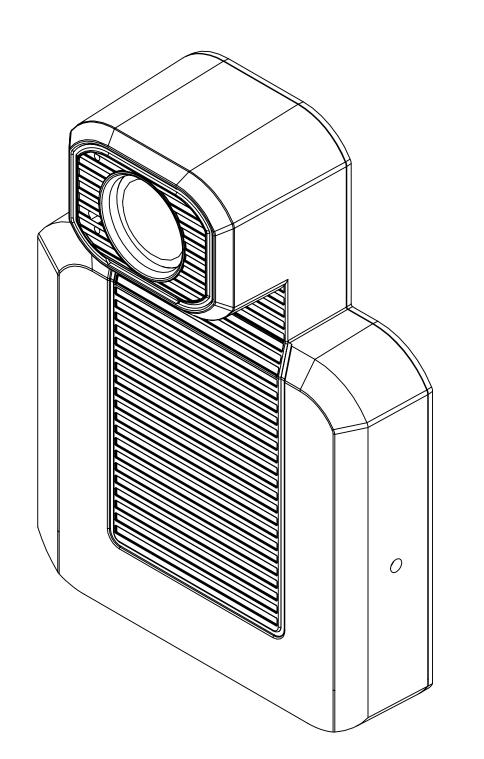


BOTTOM VIEW



SIDE VIEW 2

drawing no. 998-21050-000



REAR VIEW

UNLESS OTHERWISE NOTED:	THIS DRAWING, INCLUDING ALL SUBJECT MATTERS INDICATED THERON OR DERIVED THEREFROM, COMPRISES PROPRIETARY INFORMATION AND IS THE EXPRESS PROPERTY OF LEGRAND AV INC. EMPLOYMENT, REPRODUCTION OF OR DISSEMINATION OF THIS DRAWING, IN WHOLE OR IN PART, WITHOUT WRITTEN PERMISSION OF LEGRAND AV INC IS STRICTLY FORBIDDEN.						
DIMENSIONS ARE IN INCHES							
DIMENSIONAL LIMITS APPLY							
AFTER FINISH							3
MACHINED SURFACES 125							
EDGES & FILLETS R .005/.015							
	DRAWN	CHECKED AF		APPF	PROVED DATE		0001
FRACTIONS ± 1/32	CPM			1		8-24-2021	
ANGLES ± 1°	MATERIAL					SIZE	
DECXX = ± .015	FINISH SCALE						
.XXX = ± .005							
.XXXX = ± .0002							
TITLE			SHEE	т	DRAWING	NO.	REV.
CONFERENCESHOT ePTZ			1 OF)F 1 998-21050-000		0-000	01