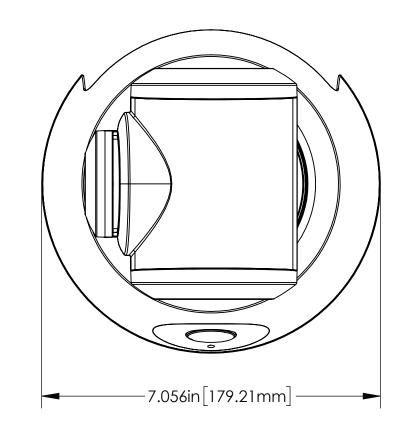
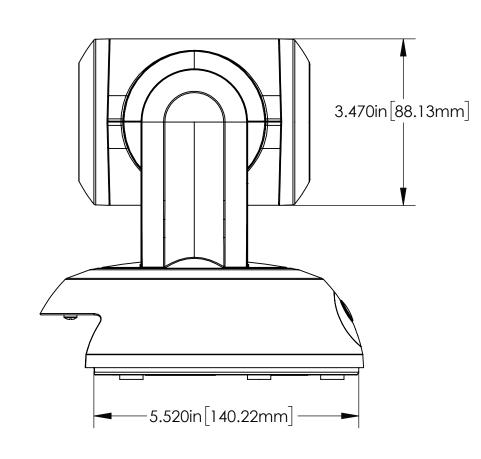
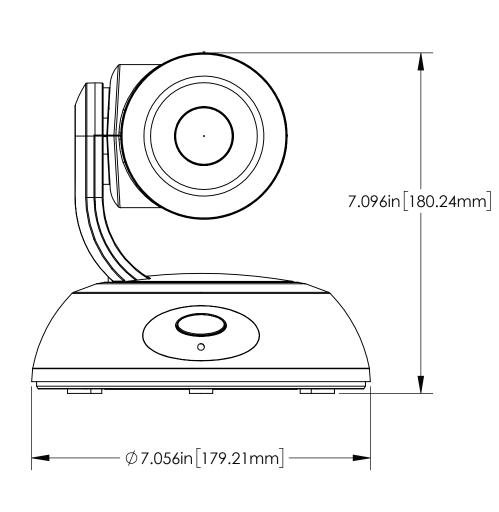
TOP VIEW



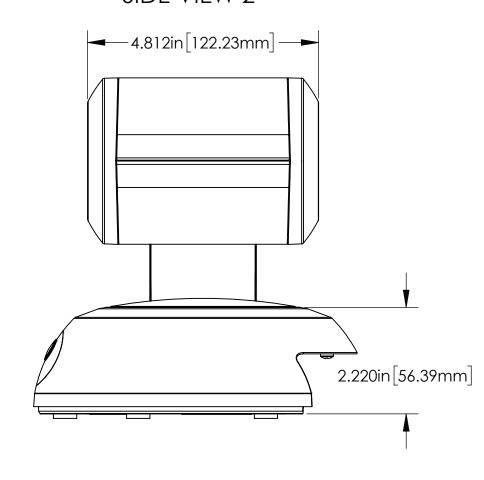
SIDE VIEW 1



FRONT VIEW

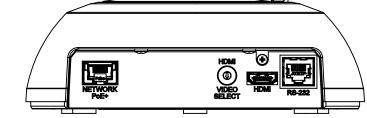


SIDE VIEW 2

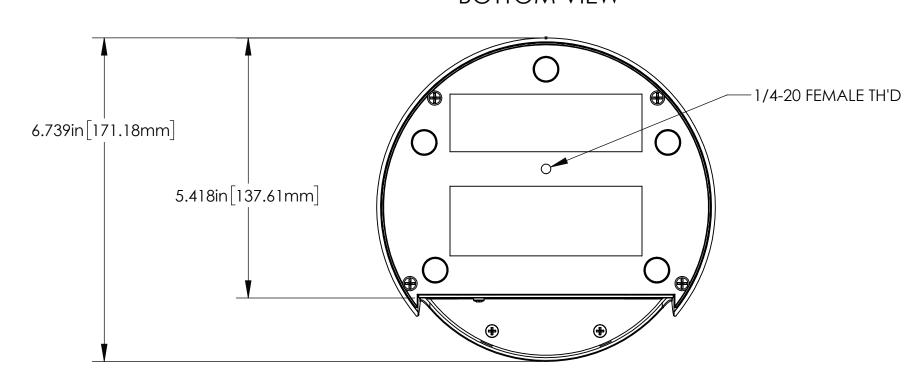


3.470in[88.13mm]

REAR VIEW



BOTTOM VIEW



UNLESS OTHERWISE NOTED:						
DIMENSIONS ARE IN INCHES						
DIMENSIONAL LIMITS APPLY AFTER FINISH						
MACHINED SURFACES 125						
EDGES & FILLETS R .005/.015						
FRACTIONS ± 1/32						
ANGLES ± 1°						
DECXX = ± .015						
.XXX =± .005						
.XXXX = ± .0002						

EasyIP 20 CAMERA

THIS DRAWING, INCLUDING ALL SUBJECT MATTERS INDICATED THERON OR DERIVED THEREROM, COMPRISES PROPRIETARY INFORMATION AND IS THE EXPRESS PROPERTY OF LEGRAND AV INC. EMPLOYMENT, REPRODUCTION OF OR DISSEMINATION OF THIS DRAWING, IN WHOLE OR IN PART, WITHOUT WRITTEN PERMISSION OF LEGRAND AV INC IS STRICTLY FORBIDDEN.								
V	a	d		di	9			
DRAWN CHECKED		APPROVED		DATE				
WLF				7/10/20				
MATERIAL					SIZE			
VARIOUS	_ C							
FINISH					SCALE			
NONE					1:2			
		SHEE	ΞT	DRAWING NO.		REV.		
	1 OF 1		998-30230-000		Α			