English for Life

Meet Jesus

Ten Bible-based English lessons

High Beginner

Written by Sarah Brown Illustrations by Ivan Smith





Lesson 7

PART 1 (APPROX 1 HOUR):

Forgiveness

PART 2 (APPROX 1/2 HOUR):

The Pharisee and the tax collector Luke 18:9–14







Part 1. Forgiveness

Print resources

- RESOURCE 7.1 Two photos
 Print one copy of each photo to display
 (or remove these pages from this book).
- O RESOURCE 7.2 Miming Print one copy and cut up.
- RESOURCE 7.3 Matching worksheet Print one copy per student.

Part 2. The Pharisee and the tax collector

Read scripture

Luke 18:9–14 in NIrV Bible(or another easy-to-read translation)

Print resources (on the next page)

Print resources

- O Heart language Bible text
 Print one text per student in relevant languages
 from bible.com or biblegateway.com
- O RESOURCE 7.4 Large sketches
 Print one set of A4 sketches to display.
- RESOURCE 7.5 Large sentences
 Print one set of A4 sentences to display.
- RESOURCE 7.6 Small sketches
 Print one copy per pair and cut up.
- RESOURCE 7.7 Small sentence strips
 Print one copy per pair and cut up.
- RESOURCE 7.8 Gap-fill worksheet
 Print one copy per student.

Select Variations to activities (see pages 4–5)

Part 1. Forgiveness

Activate knowledge

Display Photo 1 from RESOURCE 7.1 - Two photos.

Ask 'What can you see?'

Write responses on the board.

Invite students to create simple sentences about the scene.

Repeat for Photo 2.

Q Focus on language

Activity 1: Story of two women

Point to Photo 1 from RESOURCE 7.1 - Two photos.

Say the following:

0	'There was a woman.'
	(Point to the woman in the photo.)

- 'She said hurtful things.' (Gesture speaking.)
- 'She hurt the man.'
 (Place both hands on your heart.)
- 'She didn't say sorry.' (Shake your head.)

Invite students to repeat the sentences after you.

Point to Photo 2 from RESOURCE 7.1 - Two photos.

Say the following:

- 'There was another woman.'(Point to the woman in the photo.)
- 'She said hurtful things.' (Gesture speaking.)

RESOURCE 7.1 – Two photos

Print one copy of each photo to display (or remove these pages from this book).

0	'She hurt the man.' (Place both hands on your heart.)
0	'She said, "Please forgive me."' (Place your hands together to gesture pleading.)
0	'The man forgave the woman.' (Nod your head.)

Invite students to repeat the sentences after you.

Activity 2: Speaking activity

Divide students into pairs.

Invite students to retell one or both of these stories to their partners.

Activity 3: Miming and completing sentences

Write Please forgive me for_____ = I'm sorry for ____ on the board.

Mime being angry (e.g. slam the door, throw papers onto a table).

Invite students to guess your actions (getting angry).

Write getting angry on both of the blank lines on the board.

Say 'Please forgive me for getting angry. I'm sorry for getting angry.'

Invite students to repeat the phrases after you, focusing on correct pronunciation and expression.

Erase getting angry from the lines on the board.

Repeat the activity, this time using coughing instead of getting angry.

Show the 'crashing the car' strip from RESOURCE 7.2 – Miming to two volunteers/helpers without showing the other students.

RESOURCE 7.2 – Miming

Print one copy and cut up.

Ensure that the volunteers don't speak.

Invite the volunteers to mime driving and then having a car crash.

Invite students to guess what has been mimed.

Write crashing the car on both of the lines on the board once the mime has been guessed correctly.

Say 'Please forgive me for crashing the car. I'm sorry for crashing the car.'

Invite students to repeat the phrases after you, focusing on correct pronunciation and expression.

Repeat the activity using the strips from RESOURCE 7.2 – Miming for the remaining 3 actions: spilling my drink, not listening, running late.

Activity 4: Matching worksheet

Distribute RESOURCE 7.3 – Matching worksheet to each student.

Encourage students to work together to complete the worksheet.

Check answers together.

Extension activity: Easy or difficult?

Invite students to keep their RESOURCE 7.3 – Matching worksheet in front of them.

Write the following on the board:

 \bigcirc 1 = easy 7 = difficult

Ask 'How easy is it to forgive someone for coughing?'

Invite responses.

Say 'Write number 1 in the box next to coughing.'

RESOURCE 7.3 –
Matching worksheet
Print one copy per

student.

Ask 'How easy is it to forgive someone for crashing your car?'

Invite responses.

Say 'Write number 7 in the box next to the crashed car.'

Divide students into pairs.

Invite students to work together and allocate numbers from 1 to 7 to the remaining images according to how difficult they think each action is to forgive.

(Note: you may need to reassure students that there is no correct answer - this is just their opinion.)

Part 2 - The Pharisee and the tax collector Luke 18:9-14



Read for gist

Hold up a hard copy of the Bible.

Say 'In the Bible story, God forgives a man.'

Distribute copies of Luke 18:9-14 in your students' heart languages and allow time for students to read silently for context, then ask them to put the text away for the rest of the lesson.

RESOURCE 7.4 -Large sketches

Print one set of A4 sketches to display.



Read for detail

Display RESOURCE 7.4 - Large sketches in order.

Read the sentences below slowly, pointing to the corresponding sketches as you read.

Sentences:

- 1. Jesus told this story:
- 2. Two men prayed to God.
- 3. One man was a religious leader.
- 4. The other man was a tax collector.
- 5. The religious leader prayed, 'I'm a good man.'
- 6. The tax collector prayed, 'I'm a bad man. Please forgive me.'
- 7. God forgave the tax collector.
- 8. God did not forgive the religious leader.

RESOURCE 7.5 – Large sentences

Print one set of A4 sentences to display.

RESOURCE 7.6 – Small sketches

Print one copy per pair and cut up.

RESOURCE 7.7 – Small sentence strips

Print one copy per pair and cut up.

RESOURCE 7.8 – Gap-fill worksheet

Print one copy per student.

Re-read the sentences, placing the correct sentence from **RESOURCE 7.5** – Large sentences near each sketch as you go.

Read the sentences again and invite students to point to the corresponding sketches as you read.

Reinforce the language

Divide students into pairs.

Distribute RESOURCE 7.6 - Small sketches to pairs.

Invite pairs to sequence the sketches in the correct order.

Distribute RESOURCE 7.7 - Small sentence strips to pairs.

Invite pairs to match the sentence strips to the corresponding sketches. (More advanced students can sequence the sentence strips without looking at the sketches.)

Invite students to retell the story to their partners.

Invite confident students to retell the story to the whole class using only the sketches.

Reinforce the text using some of the 6 Variations to activities on pages 4–5.

Distribute RESOURCE 7.8 – Gap-fill worksheet to each student.

Encourage students to work together to complete the worksheet.

Check answers together by reading slowly through the worksheet and writing the missing words on the board.

7.1 RESOURCE - Two photos



English for Life. Meet Jesus: High Beginner

7.1 RESOURCE - Two photos



English for Life. Meet Jesus: High Beginner



Crashing the car



Spilling my drink



Not listening



Running late

7.3 RESOURCE - Matching worksheet

Lesson 7: Part 1. Forgiveness Print one copy per student.

Write the words from the box that match each image in the spaces below.

(Note: The small boxes to the right are for the Extension activity only.)

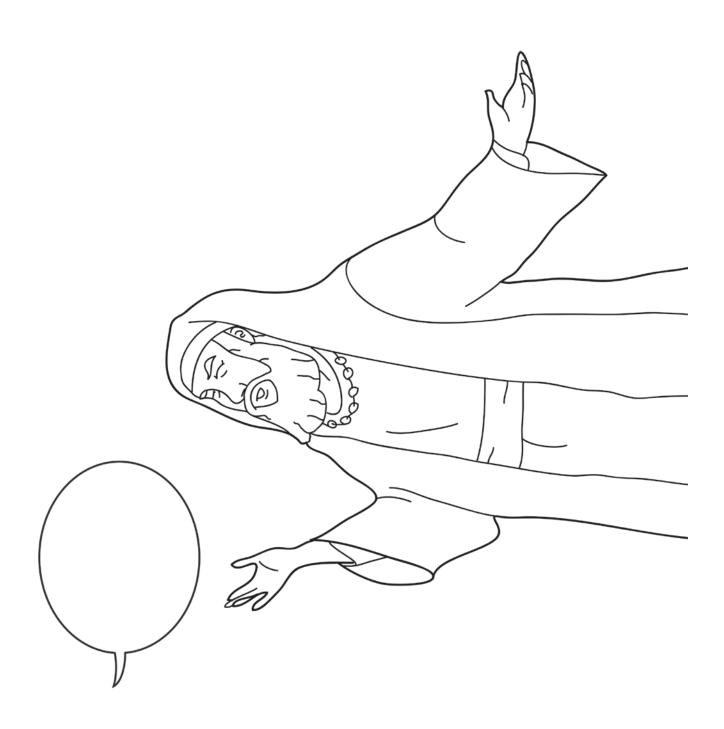
spillir	ng my drink	not listening	running late	
gettii	ng angry	coughing	crashing the	car
		or		
		or		
6-6		or		
A.S.	Please forgive me for	or	·	
Ħ		or		
		or	·	

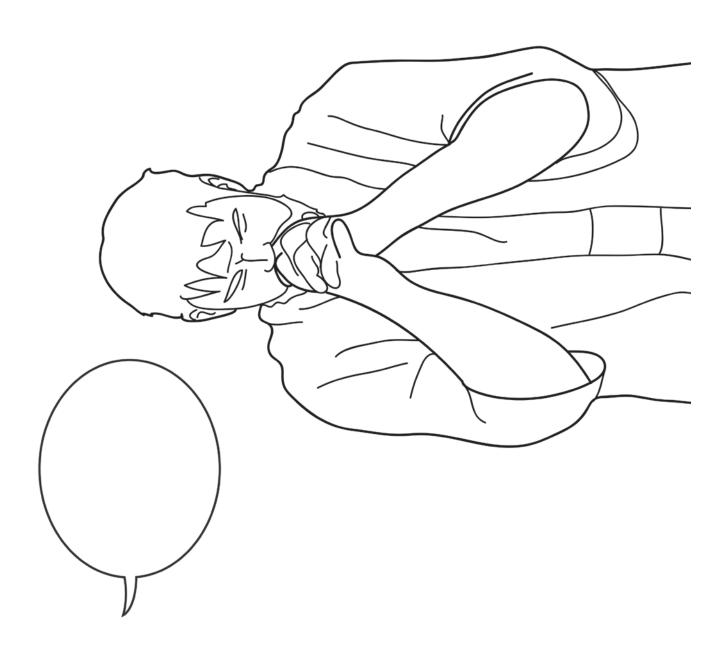


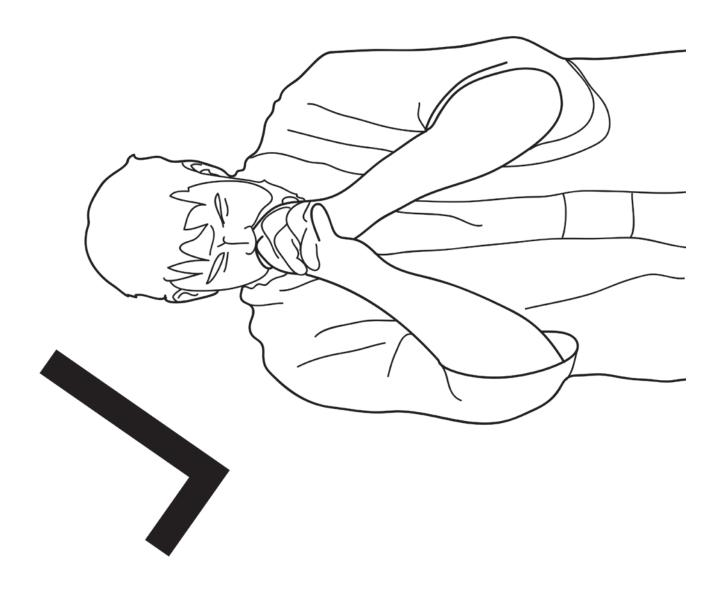


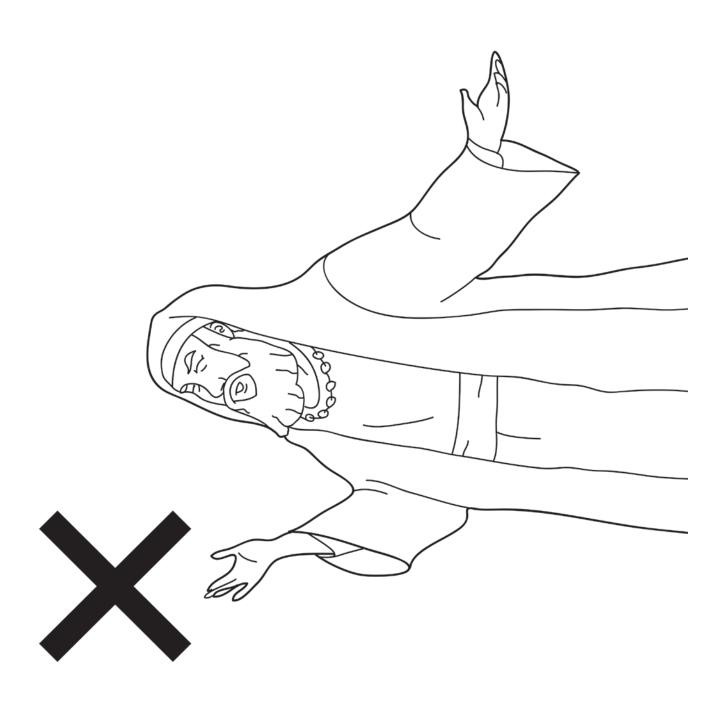












this seemed to be a second of the second of Story

Han



7.7 RESOURCE – Small sentence strips

Meet Jesus.HB.7	Jesus told this story:
Meet Jesus.HB.7	Two men prayed to God.
Meet Jesus.HB.7	One man was a religious leader.
Meet Jesus.HB.7	The other man was a tax collector.
Meet Jesus.HB.7	The religious leader prayed, 'I'm a good man.'
Meet Jesus.HB.7	The tax collector prayed, 'I'm a bad man. Please forgive me.'
Meet Jesus.HB.7	God forgave the tax collector.
Meet Jesus.HB.7	God did not forgive the religious leader.

RESOURCE – Gap-fill worksheet

Fill	in	tha	missing	word	6
		tile	IIIIssiiig	WOIG	э.

Luke '	1	8:	:9	<u>-1</u>	4
--------	---	----	----	-----------	---

1 told this story:
2. Two prayed to God.
3. One man was a religious
4. The other man was a tax
5. The religious leader prayed, 'I'm a man.'
6. The tax collector, 'I'm a bad man. Please forgive me.
7. God the tax collector.
8. God did not forgive the leader.