English for Life

Meet Jesus

Ten Bible-based English lessons

High Beginner

Written by Sarah Brown Illustrations by Ivan Smith





Lesson 9

PART 1 (APPROX 1 HOUR):

Wise or foolish

PART 2 (APPROX 1/2 HOUR):

The two builders Matthew 7:24-27







Prepare lesson

Part 1. Wise or foolish

Print resources

- O RESOURCE 9.1 Ten photos
 Print one copy of each photo to display
 (or remove these pages from this book).
- RESOURCE 9.2 Ten sentences
 Print one copy and cut up.
- RESOURCE 9.3 Finishing sentences worksheet Print one copy per student.
- RESOURCE 9.4 Reordering sentences
 Print one copy, cut up, and shuffle sections,
 ensuring that each shuffled sentence remains
 in its own separate pile.

Additional equipment

 Sunscreen, hat, long-sleeved shirt, sunglasses, fork, toaster

Part 2. The two builders

Read scripture

Matthew 7:24–27 in NIrV Bible (or another easy-to-read translation)

Print resources (on the next page)

Print resources

- O Heart language Bible text
 Print one text per student in relevant languages
 from bible.com or biblegateway.com
- O RESOURCE 9.5 Large sketches
 Print one set of A4 sketches to display.
- RESOURCE 9.6 Large sentences
 Print one set of A4 sentences to display.
- RESOURCE 9.7 Small sketches
 Print one copy per pair and cut up.
- RESOURCE 9.8 Small sentence strips
 Print one copy per pair and cut up.
- O RESOURCE 9.9 Gap-fill worksheet Print one copy per student.

Select Variations to activities (see pages 4–5)

Part 1. Wise or foolish

Activate knowledge

Write wise and foolish on the board.

Display sunscreen, hat, long-sleeved shirt and sunglasses.

Invite volunteer to put on hat, shirt and sunglasses.

Say 'You're wise.'

Ask 'Why is he/she wise?'

Invite responses.

Pretend to put a fork into the toaster brought from home or alternatively into a powerpoint in the room.

Say 'I'm foolish.'

Ask 'Why am I foolish?'

Invite responses.

Q Focus on language

Activity 1: Matching sentences to photos

Divide students into pairs – depending on how many students you have.

Display RESOURCE 9.1 – Ten photos on tables around the room.

Distribute one sentence from **RESOURCE 9.2 – Ten** sentences to each student or pair, depending on class size.

Invite students or pairs to locate the photo that their sentence describes and stand next to it.

Invite volunteers to read their sentences to each other.

RESOURCE 9.1 – Ten photos

Print one copy of each photo to display (or remove these pages from this book).

RESOURCE 9.2 – Ten sentences

Print one copy and cut up.

RESOURCE 9.3 – Finishing sentences worksheet

Print one copy per student.

RESOURCE 9.4 – Reordering sentences

Print one copy, cut up, and shuffle sections, ensuring that each shuffled sentence remains in its own separate pile.

Activity 2: Finishing sentences

Distribute RESOURCE 9.3 – Finishing sentences worksheet to each student.

Encourage students to work together to complete the worksheet.

Check answers together.

Activity 3: Reordering activity

Divide students into pairs, ensuring that all of the pictures from **RESOURCE 9.1 – Ten photos** are still displayed and visible to all students.

Distribute one cut up and shuffled sentence from **RESOURCE 9.4** – **Reordering sentences** to each pair.

Invite pairs to order the words correctly by rearranging the sections.

Repeat the activity by exchanging the sentences between the pairs.

Extension activity

Remove all of the sentences about the pictures from **RESOURCE 9.1 – Ten photos** from student view.

Invite students to remember, construct and rewrite sentences about each photo.

Part 2 - The two builders Matthew 7:24-27



Read for gist

Hold up a hard copy of the Bible.

Say 'In the Bible story, there's a wise man and a foolish man.'

Distribute copies of Matthew 7:24-27 in your students' heart languages and allow time for students to read silently for context, then ask them to put the text away for the rest of the lesson.



Read for detail

Display RESOURCE 9.5 - Large sketches in order.

Read the sentences below slowly, pointing to the corresponding sketches as you read.

Sentences:

- 1. Jesus said, 'A wise man obeys my words.'
- 2. Jesus told this story:
- 3. A wise man built his house on rock.
- 4. The rain fell, the water rose, and the wind blew.
- 5. The house did not fall.
- 6. A foolish man built his house on sand.
- 7. The rain fell, the water rose, and the wind blew.
- 8. The house fell.

Re-read the sentences, placing the correct sentence from RESOURCE 9.6 - Large sentences near each sketch as you go.

RESOURCE 9.5 -Large sketches Print one set of A4 sketches to display.

RESOURCE 9.6 -Large sentences

Print one set of A4 sentences to display. Read the sentences again and invite students to point to the corresponding sketches as you read.

Reinforce the language

Divide students into pairs.

Distribute RESOURCE 9.7 - Small sketches to pairs.

Invite pairs to sequence the sketches in the correct order.

Distribute RESOURCE 9.8 - Small sentence strips to pairs.

Invite pairs to match the sentence strips to the corresponding sketches. (More advanced students can sequence the sentence strips without looking at the sketches.)

Invite students to retell the story to their partners.

Invite confident students to retell the story to the whole class using only the sketches.

Reinforce the text using some of the 6 Variations to activities on pages 4–5.

Distribute RESOURCE 9.9 – Gap-fill worksheet to each student.

Encourage students to work together to complete the worksheet.

Check answers together by reading slowly through the worksheet and writing the missing words on the board.

RESOURCE 9.7 – Small sketches


Print one copy per pair and cut up.


RESOURCE 9.8 – Small sentence strips


Print one copy per pair and cut up.

RESOURCE 9.9 – Gap-fill worksheet

Print one copy per student.









English for Life. Meet Jesus: High Beginner

Lesson 9: Part 1. Wise or foolish Print one copy of each photo to display (or remove these pages from this book).






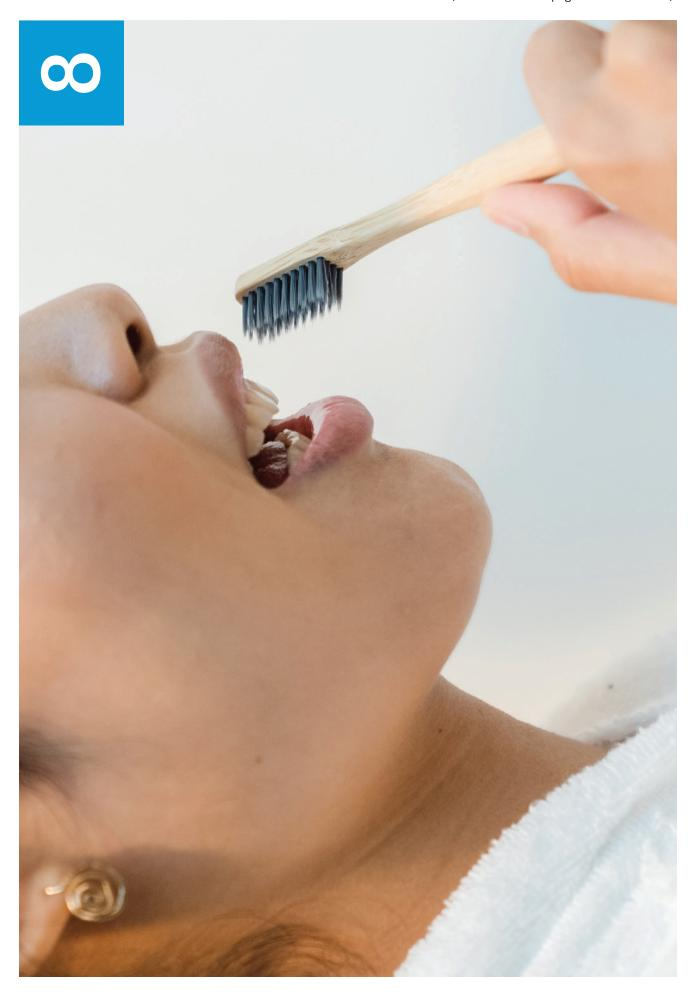
English for Life. Meet Jesus: High Beginner




English for Life. Meet Jesus: High Beginner



English for Life. Meet Jesus: High Beginner



9.1 RESOURCE – Ten photos



English for Life. Meet Jesus: High Beginner



It's foolish to build a house on sand.

It's foolish to carry a lot of drinks.

It's foolish to sit on a train track.

It's foolish to hold a phone while driving.

It's foolish to put a fork in a toaster.

It's wise to brush your teeth.

It's wise to exercise.

It's wise to listen to your parents.

It's wise to obey police.

It's wise to read books.

Lesson 9: Part 1. Wise or foolish Print one copy per student.

9.3 **RESOURCE** – Finishing sentences worksheet

Complete the sentences by writing the correct words from the box on the lines.

Write the number of the photo that matches each sentence in the small box to the right.

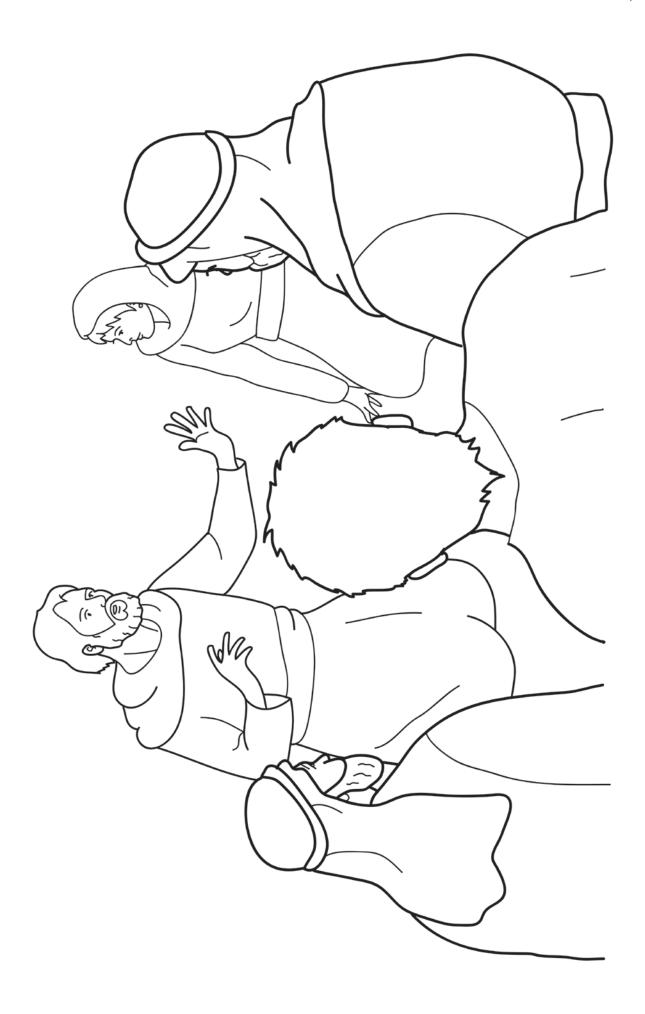
brush y	your teeth	build a house on san	nd
carry a	lot of drinks	exercise	
hold a	phone while driving	listen to your parent	s
obey p	olice	put a fork in a toaste	er
read be	ooks	sit on a train track	
a. It's foolish	to	·	
b. It's foolish	to	·	
c. It's foolish	to		
d. It's foolish	to		
e. It's foolish	to	·	
f. It's wise to		·	
g. It's wise to			
h. It's wise to		·	
i. It's wise to		·	
j. It's wise to			

Lesson 8: Part 1. Love and obey Print one copy, cut up, and shuffle sections, ensuring that each shuffle sentence remains in its own separate pile.

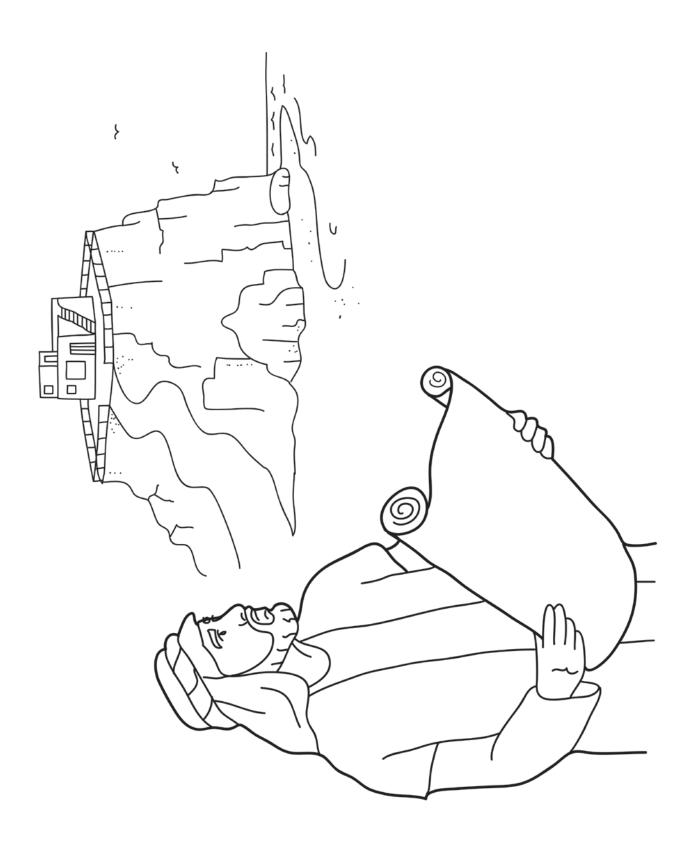
Print one copy, cut up, and shuffle sections, ensuring that each shuffled sentence remains in its own separate pile.


lt's	foolish	to build	a house	on sand.
lt's	foolish	to carry	a lot	of drinks.
lt's	foolish	to sit	on	a train track.
lt's	foolish	to hold	a phone	while driving.
lt's	foolish	to put	a fork	in a toaster.
lt's	wise	to brush	your	teeth.
lt's	wise	to	exercise.	
lt's	wise	to listen	to	your parents.
lt's	wise	to	obey	police.
lt's	wise	to	read	books.

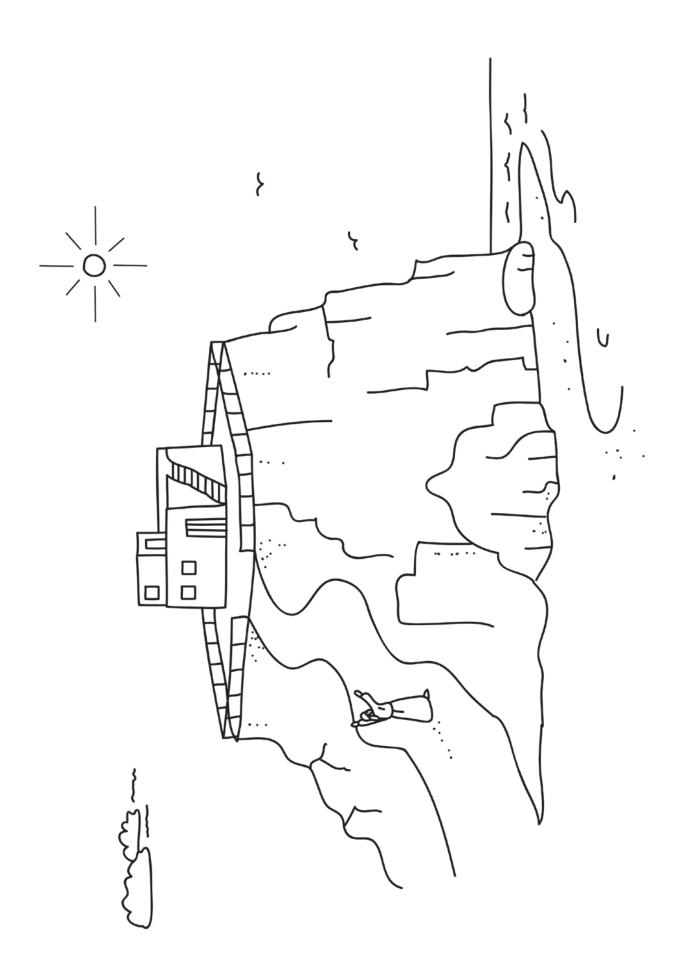


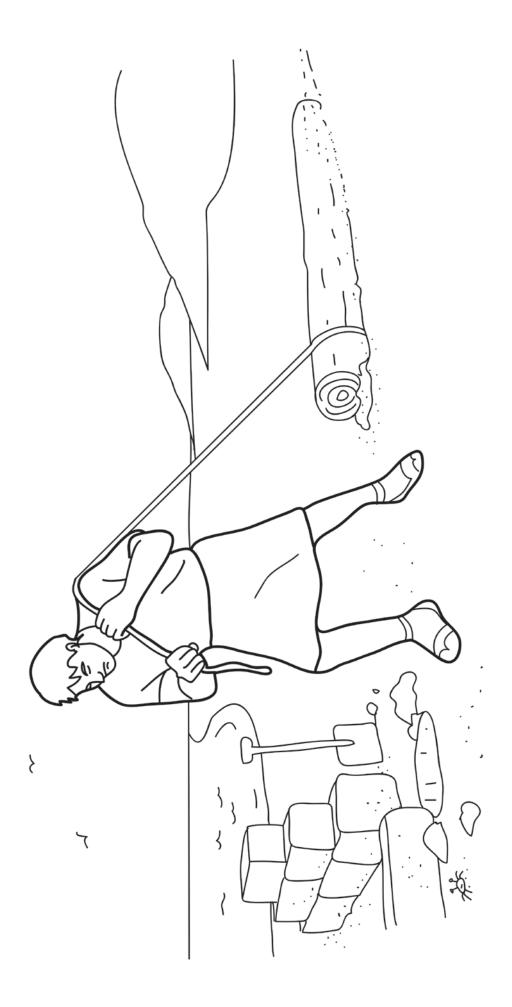



English for Life. Meet Jesus: High Beginner

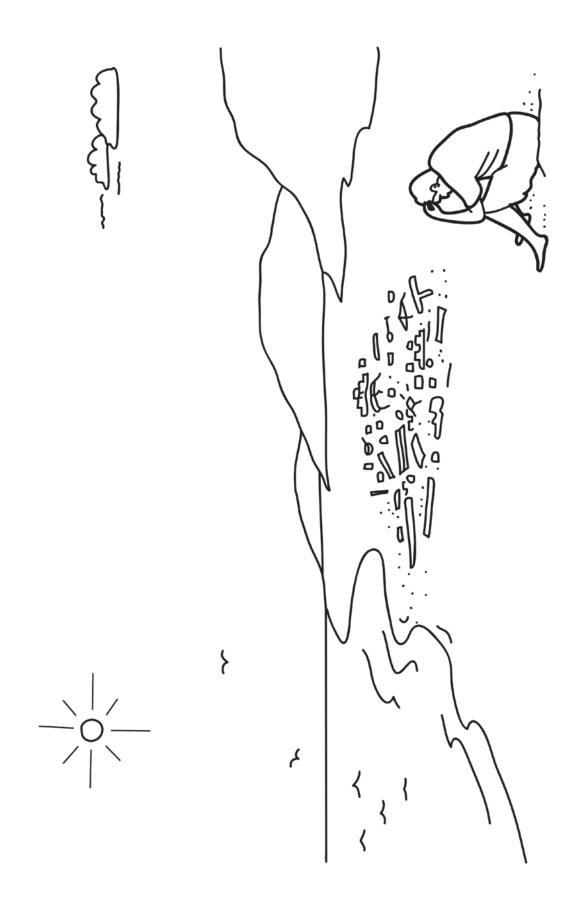













Jesus told this story.








Meet Jesus.HB.9











9.8 RESOURCE - Small sentence strips

Meet Jesus.HB.9	Jesus said, 'A wise man obeys my words.'
Meet Jesus.HB.9	Jesus told this story:
Meet Jesus.HB.9	A wise man built his house on rock.
Meet Jesus.HB.9	The rain fell, the water rose, and the wind blew.
Meet Jesus.HB.9	The house did not fall.
Meet Jesus.HB.9	A foolish man built his house on sand.
Meet Jesus.HB.9	The rain fell, the water rose, and the wind blew.
Meet Jesus. HB.9	The house fell.

9.9 RESOURCE - Gap-fill worksheet

Lesson 9: Part 2. The two builders – Matthew 7:24–27
Print one copy per student.

Fill in the missing words.

M	lattl	hew	7:24	_27
	ıaıı		<i>,</i> , , , , , , , , , , ,	

1. Jesus said.	'A wise man	m	y words.
i. ocodo said,	/ \ \\\\\\\\\\\\\\\\\\\\\\\\\\\\\\\\\\	111	y ** O1 G3.

2. _____ told this story:

3. A _____ man built his house on rock.

4. The rain fell, the water rose, the _____ blew.

5. The _____ did not fall.

6. A _____ man built his house on sand.

7. The _____ fell, the water rose, the wind blew.

8. The house _____.