



BIG STUFF CADDY LITE

Moves dumpsters that would normally require 1 or 2 personnel. Up to 2000lbs capacity on a level surface. Slight inclines.

BIG STUFF CADDY STANDARD

Moves dumpsters that would require 2-3 personnel. Up to 5000lbs capacity on a level surface. Moderate to steep inclines.



BIG STUFF CADDY HD

Moves dumpsters up to 10,000lbs on a level surface. Will move loads up steep inclines such as parking garage ramps.

BIG STUFF CADDY TRASH HAULER



Used for moving sausage bag compactor trash or collecting general debris. Multiple options for tip bin size and height. Models range from 1,000lb capacity to 5,000lbs capacity over a flat surface. Slight to steep inclines.

RIG STUFF RIDER CADDY

Used primarily for moving dumpsters over longer distances. Up to 10,000lbs capacity on a level surface. Slight to steep inclines.

Capacity estimates are based on use over a level, dry surface.

Available Options

Safety Horn
Foam Filled Non-Marking Tires
Snow-Hog Tires
E-stop Safety Switch
Flashing Light And Pole
Maintenance Free Sealed Batteries
15 Amp Weatherproof Charger
Dumpster Receiver Brackets – Weld or Bolt one bracket to container





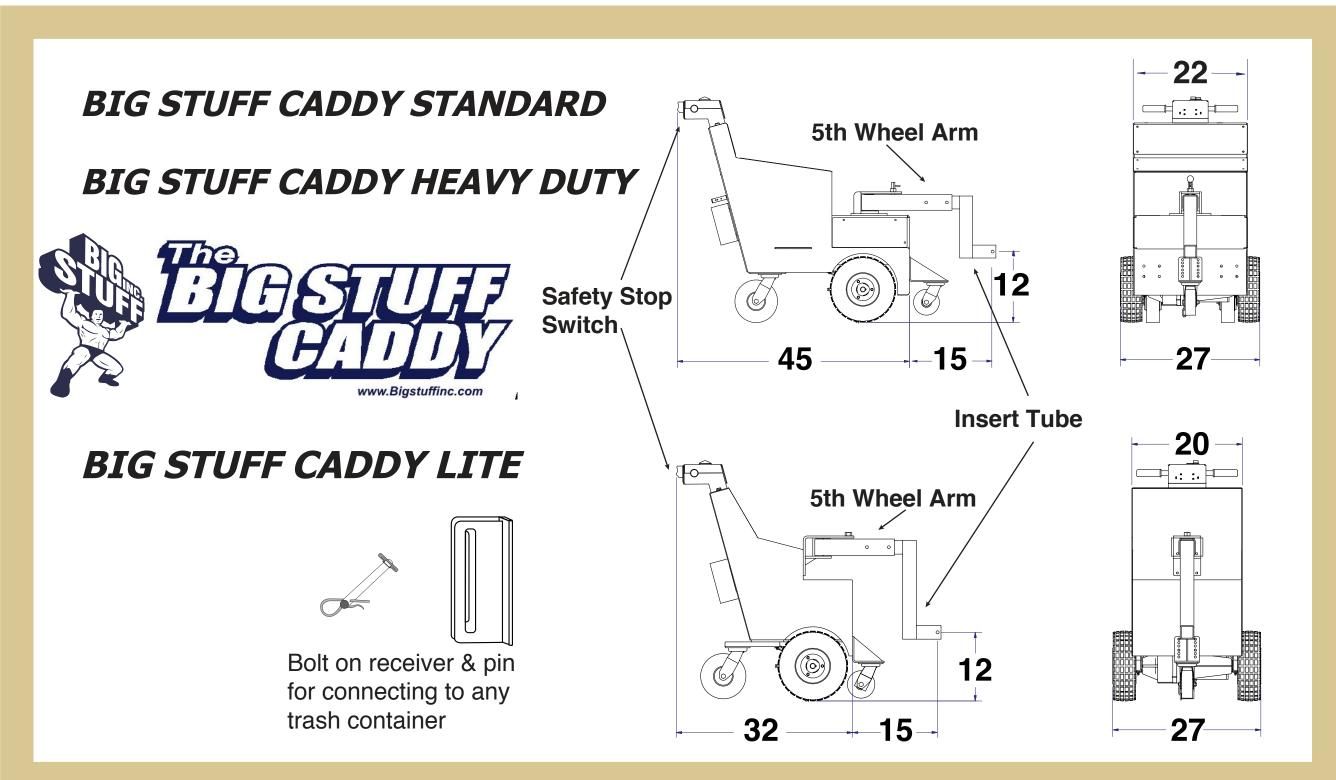
The trash room is the #1 area for injuries in a multi-family property.

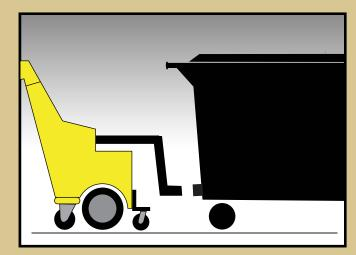


The Big Stuff Caddy can double efficiency in the trash room.



Reduce Workers Comp insurance premiums and lower your E-MOD rating.

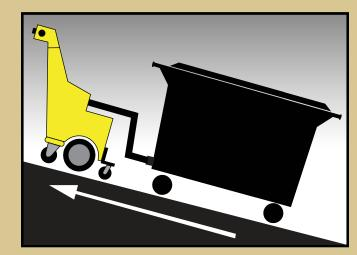




Insert tube on the front of the Big Stuff Caddy attaches to the bottom of the dumpster.



Custom receivers provided for quick and easy connection to containers.



The Big Stuff Caddy easily pulls heavy trash containers up inclines through snow and ice.

