

# RAWSON- CCT Floodlight /06 - Black

Model No. :	21908	21909	21910
Watts	20W	50W	100W

Congratulation on the purchase of your new Brilliant product. Before first using, it is most important that you read and follow these instructions, even if you feel you are quite familiar with this type of product. Keep this document handy for future reference.

## DO IT YOURSELF INSTALLATION (\*\*)

#### FOR YOUR SAFETY

(\*\*) -This fitting comes with 1.2m cable and plug and it is designed to be plugged into existing switched power socket. If is intended to be hardwired or a power socket installed, it must be done by a qualified electrician. Any alterations or additions to building wiring **must be completed by a licensed electrician** or person authorised by legislation to work on the fixed wiring of any electrical installation.

- To prevent electrical shock, please ensure that POWER is DISCONNECTED before installation.
- · Failure to follow these instructions may result breakages and will invalidate warranty.
- For safety reasons, any installation, repair or inspection must be done by authorized personnel
- During use the light head and/or light assembly may become hot. Do not touch any parts of the assembly with bare hands while it is 'ON'.
- Be aware of the height of your installation. Refer to 'Working at Heights' guide from your local or State Authorities.





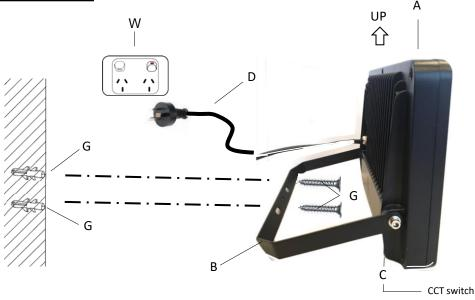
RAWSON	- CCT Floodlig	ht /06 - Black	
Model No. :	21908	21909	21910
Watts	20W	50W	100W

Before first using your new fitting, it is most important that you read and follow these instructions, even if you feel you are quite familiar with this type of product. Retain this document for future reference.


## DO IT YOURSELF INSTALLATION (\*\*)

(\*\*) -This fitting comes with 1.2m cable and plug and it is designed to be plugged into existing switched power socket. If is intended to be hardwired or a power socket installed, it must be done by a qualified electrician. Any alterations or additions to building wiring **must be completed by a licensed electrician** or person authorised by legislation to work on the fixed wiring of any electrical installation.

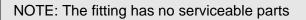
#### INSTALLATION



- Find a suitable location for your floodlight. Ensure minimum 1m distance from objects and flammable materials.
- Drill two holes in the wall using the holes in the bracket 'B' as a template. Use screws and suitable fixture system 'G' to install the fitting 'A' onto the wall securely.
- WARNING: Ensure that the fitting is installed in correct orientation, with CCT switch 'C' facing downwards.
- Plug the cable 'D' into the power point 'W' and turn the power ON.
- · Select desired LED colour temperature with switch 'C' located on the bottom of the fitting



#### I - Warm White (WW) 0- Cool White (CW) II- Daylight (DL)





## RAWSON- CCT Floodlight /06 - Black

Model No. :	21908	21909	21910
Watts	20W	50W	100W

#### WARNINGS

- Do not stare directly into operating LED light !
- X
- Check before installation that the mounting surface is suitable for the fixture.
- Do not immerse any part of the fitting into water or any liquid.
- Ensure the mounting bracket is installed firmly.
- During use the light head and/or light assembly may become hot. Do not touch any parts of the assembly with bare hands while it is 'ON'.
- Do not install in a position where the fitting can be easily accessed by children or the infirm.
- Do not install it on surfaced which can move or vibrate.
- Do not cover the fitting with cloth, paper, towel or similar material.
- Do not attempt to perform modification or change parts within the light fixture.
- Switch the power off before cleaning.
- Clean with soft cloth and normal household cleaning aids. Do not use chemicals.
- Operate it at minimum 1m distance away from flammable materials, such as paint, paper, wood etc.
- Ambient temperature over 45C may reduce the life of the product.
- Ensure all screws are tightened.
- Dispose of packaging thoughtfully.
- When the fitting reaches it's end life, recycle in accordance with your local regulations
- Be aware of the height of your installation. Refer to '**Working at Heights**' guide from your local or State Authorities.

Model No	21908/06 - Black	21909/06- Black	21910/06- Black	
Voltage [V]	220-240V AC 50Hz			
Wattage [W]	20W	20W 50W 100W		
Lumens max [lm]	2000lm	00lm 5000lm 10000lm		
сст [к]	3000K			
Selectable via switch	4200K			
Selectable via Switch	6500K			
Beam Angle	100			
Cord	1.2m			
IP Rating	IP65			
IK Rating	IK08			
Dim [mm]	140 x105x 44	212 x 155 x 44	300 x 200 x 51.4	
CLASS	Class I			
Weight [kg]	0.6kg	1.12kg	2.4kg	

#### **SPECIFICATION**

	RAWSON- CCT Floodlight		ht /06 - Black	
nt	Model No. :	21908	21909	21910
	Watts	20W	50W	100W

### Warranty:

Brilliant Lighting warrants this product against defects in manufacture and workmanship for a period of 3 years from date of purchase or as specified elsewhere. For products used in non-domestic or commercial applications, Brilliant Lighting warrants this product for a period of 3 months from date of purchase. This warranty is only valid for products installed and operated within the guidelines specified by Brilliant Lighting, and within the correct operating voltage ranges as stated on the product's rating label.

Warranty does not include damage or loss arising from incorrect installation, operation or maintenance of this product, damage caused through modification, incorrect installation, service by unqualified or unauthorised personnel or lack of regular maintenance and cleaning. Proof of installation by qualified personnel may be required, e.g. Electrical Safety Certificate. Proof of purchase must be supplied with all warranty claims.

This warranty is provided in addition to any other rights and remedies of the customer under any law. In applications not intended for household, personal or domestic use, liability is limited to replacement or reimbursement of product only. Brilliant Lighting does not warranty the costs of removal or re-installation of this product or associated components.

Our goods come with guarantees that cannot be excluded under the Australian Consumer Law. You are entitled to a replacement or refund for a major failure and compensation for any other reasonably foreseeable loss or damage. You are also entitled to have the goods repaired or replaced if goods fail to be of acceptable quality and the failure does not amount to a major failure.

Any claim under this warranty must be made within the specified warranty period from date of purchase of this product. To make a claim under the warranty; at your own expense take the product (with proof of purchase – receipt or similar) to the store where you purchased the product or contact Brilliant Lighting at the address below.

This warranty is given by:

Brilliant Lighting (Aust) Pty. Ltd. ABN 37 006 203 694 956 Stud Road Rowville, VIC 3178 Phone: 03 9765 2555 Email: <u>Warranty@brilliantlighting.com.au</u> MADE IN CHINA