

SERIN®

SENSOR-OPERATED PROXIMITY LAVATORY FAUCET DECK-MOUNT, BASE MODEL



PRODUCT FEATURES:

- Self-Adjusting Sensor: Sensor automatically sets
 the activation range on start-up by evaluating sink size
 and other factors. Will adjust range to adapt to changes
 in the bathroom environment.
- Sensor in Spout Tip: Clean, streamlined style. Hidden sensor reduces vandalism.
- Hygienic, touch-free operation
- Self-Cleaning Solenoid Reduces Maintenance: Integral wiper spring prevents clogging and run-on.
- Easy to Service Integrated Strainer: Patented in-line strainer protects the solenoid from debris. Strainer is enclosed in removable debris cup for easy service.
- Safety Timer: Helps prevent vandalism by turning off the faucet if the sensor is blocked for 55 seconds.
- Fail-Safe: Faucet automatically shuts off upon loss of power or dead battery. Prevents costly excess water usage and potential flooding
- Lead-Free: Faucet contains ≤ 0.25% total lead content by weighted average.

GENERAL DESCRIPTION:

Deck-mount electronic faucet with proximity operation. Vandal-resistant brass construction with single-post mounting. Operates on DC (battery) or AC permanent power. Water pressure range from 20 - 120 psi. Single inlet. 18" flexible stainless steel inlet hose with 3/8" compression fitting for inlet to control box.

MODEL NUMBER:

■ BASE UNIT (Does not include power supply)

- □ 206B.105 0.5 GPM pressure compensating, vandal-resistant non-aerated spray.
- 206B.106 0.35 GPM pressure compensating, vandal-resistant non-aerated spray.
- □ 206B.102 1.5 GPM pressure compensating, vandal-resistant aerator.

■ POWER KITS (Must be purchased separately)

- □ PK00.PAC Includes universal Plug-In AC power supply.
- □ PK00.MAC Includes Y-splitter and 10' extension cable.
- □ PK00.HAC Includes universal Hard-Wired AC transformer and 10' extension cable.
- □ PK00.WRK Includes 10-Year battery pack and holder.

■ OPTIONAL Battery Back-Up

□ **PK00.BBU** Allows faucet to continuously operate during a power failure.

■ OPTIONAL 4" or 8" Deck plates

- ☐ 2206P.400 4 " brass deck plate
- □ 2206P.800 8" brass deck plate

■ OPTIONAL Thermostatic Mixing Valve

□ 605XTMV1070 Thermostatic mixing valve, 20" long flexible stainless steel inlet hoses with 3/8" compression fitting. ASSE 1070 certified down to 0.35 gpm.

POWER OPTIONS:

- Universal Voltage: 100 240 VAC, 50/60 Hz
- Plug-In AC: Includes Class 2 UL certified universal Plug-In AC power supply with 6' long power cord.
- Hard-Wired AC: Includes Class 2 UL certified universal Hard-Wired AC transformer (electrical box by others).
- Multi-AC: One AC transformer can power up to 15 faucets and/or flush valves in a daisy chain configuration. POWER SUPPLY NOT INCLUDED.

RECOMMENDED SPECIFICATION:

Electronic, sensor-operated proximity lavatory faucet shall feature vandal-resistant brass body with single-post mount design and single inlet. Shall also feature a low energy use electronically operated solenoid valve with an in-line strainer, and microprocessor controlled proximity sensors. Shall meet ANSI A112.18.1 and ANSI 117.1 codes. Model shall be American standard # 206B.1_____

© 2017 AS America Inc. (6/17)

^{*}PCA - Pressure Compensating



SERIN® SENSOR-OPERATED PROXIMITY LAVATORY FAUCET **DECK-MOUNT, BASE MODEL**

CODES AND STANDARDS

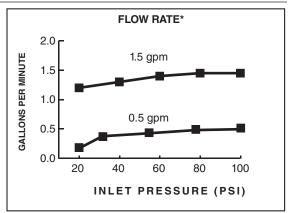
These products meet or exceed the following codes and standards:

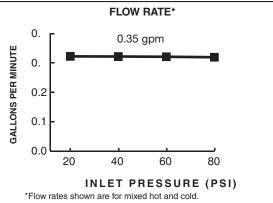
ANSI A117.1 ASME A112.18.1 CSA B 125 NSF 372

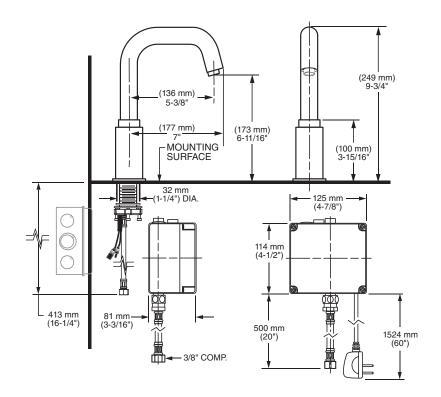


Meets the American Disabilities Act Guidelines and ANSI A117.1 Requirements for accessible and usable building facilities - check local codes

Finishes	
Polish Chrome	002
PVD Satin Nickel	295







PART OF LIXIL

(6/17)© 2017 AS America Inc.