60 x 30 x 76 inches

A² COMPOSITE

Lightweight and durable, our A^2 Composite is an engineered compound of resin, glass and special fillers formed into sheets. These sheets are then placed under high pressure and heat to liquify the compound, allowing it to flow and take the shape of almost any form imaginable. The results are simple, stylish and a snap to install.



AQUATIC ADVANTAGE

- National distribution
- 6 manufacturing facilities
- Private fleet
- Centralized customer service
- Field support





FEATURES

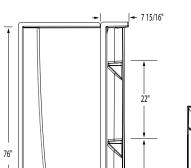
- Durable high gloss finish
- Smooth wall, 4 piece molded sectionals
- Pre-Leveled base
- Caulkless Installation
- Leakproof right angle joint flanges
- Easy Wedge & Lock Installation
- Multiple integral soap shelves
- Left or right drain
- Slip resistant, textured bottom
- Available with Age-in-Place backing
- Available in White and Biscuit
- 15-year residential limited warranty

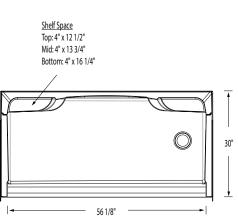


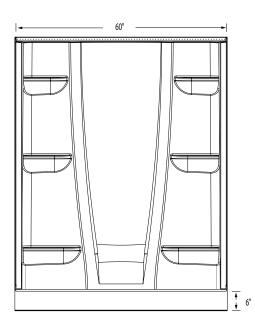
6030CS

 $60 \times 30 \times 76$ inches

Rev. 12.02.16









FEATURES lbs	Dimensional folerance ±	76 . Difficilisions fiece	aca for sile prep		red from the unit. Aquatic assu		preparatory work.	_
AA 1.1 m	44 1	347 H Et 1 L	р.	ъ.	.	N.L. 1347	DI MA	

Model #	Material	Wall Finish	Pieces	Drain	Seat	Net Wt.	Pkg. Wt.	
Shower #6030CS	Composite	Smooth	4	LH or RH	-	136	151	

DIMENSIONS

Specifications	inches
Width: Overall / Net	60
Depth: Overall / Net	31 1/4 / 30
Height: Overall / Net	77 3/8 / 76
Enclosure Opening	56 1/8
Skirt Height	6
Drain Rough-In (from Back Wall)	14
Drain Rough-In (from Side Wall)	8 1/2
Drain: Diameter / Clearance	3 1/4 /Ø

FRAMING DIMENSIONS inches

Туре	D Depth	W Width	H Height	A	В	С
Alcove	31 1/4	60	_	Box Out	8 ½	14

