


ElectriFLEX LD[™] (Light Duty) Commercial Wall Hung Electric Water Heater




Photo is of LE16WV3-1

Bradford White ElectriFLEX LD[™] Wall Hung Electric Models Feature:

- Fully Automatic Thermostat Controls—Fast acting surface-mount thermostat with high limit energy cut-off (manual reset) for safety.
- Direct Heat Transfer With a Single Immersed Element—Transfers heat directly and efficiently to the water. Screw-in style element.
- Vitraglas[®] Lining—An exclusively engineered enamel formula that provides superior tank protection from the highly corrosive effects of hot water. This formula (Vitraglas[®]) is fused to the steel surface by firing at a temperature of over 1600°F (871°C).
- Insulation System—1" (25mm) Non-CFC foam insulation covers the sides and top of the tank, reducing heat loss. This results in less energy consumption, improved efficiencies, and jacket rigidity.
- Factory Installed Heavy Duty Wall Mounting Bracket—no additional brackets or modifications required.
- Water Connections—3/4" (19mm) NPT factory-installed true dielectric fittings extend water heater life and simplify water line connections. Located on the bottom for easier installation.
- Protective Magnesium Anode Rod—Provides added protection against corrosion for long-term, trouble-free service.
- Steel Tank—Heavy gauge steel automatically formed, rolled, and welded.
- Voltages Available—120V, 208V, 240V, 277V, 480V.
- Single Phase Operation Only.
- Field Conversion Kits—Change voltage, and kW in the field (see options on following page).
- **T&P Relief Valve**—Installed.





3 or 5-Year Limited Tank Warranties / 1-Year Limited Warranty on Component Parts.

For more information on warranty, please visit www.bradfordwhite.com For products installed in USA, Canada, and Puerto Rico. Some states do not allow limitations on warranties. See complete copy of the warranty included with the heater.

MANUFACTURED UNDER ONE OR MORE OF THE FOLLOWING U.S. PATENTS: 5,682,666; 7,634,976; 5,660,165; 5,954,492; 6,056,542; 6,935,280; 5,372,185; 5,485,879; 5,574,822; 7,971,560; 7,992,526; 6,684,821; 6,442,178; 7,334,419; 7,866,168; 7,270,087; 7,007,748; 5,596,952; 6,124,216; 7,699,026; 5,341,770; 7,337,517; 7,665,211; 7,665,210; 7,063,132; 7,599,293; 7,900,589; 5,943,984; 8,082,888; 5,084,172; 7,621,238; 7,660,859; 5,571,171; 8,146,772; 7,456,341; 2,262,174. OTHER U.S. AND FOREIGIN PATENT APPLICATIONS PENDING. CURRENT CANADIAN PATENTS: 2,314,845; 2,504,824; 2,108,186; 2,143,031; 2,409,271; 2,548,958; 2,112,515; 2,476,685; 2,239,007; 2,092,105; 2,107,012. Vitraglas^a is a registered trademark of Bradford White^a Corporation.

ElectriFLEX LD[™] (Light Duty) Commercial Wall Hung Electric Water Heater ElectriFLEX LD[™] Wall Hung Electric Models C.E.C. Listed

Model Number	Capacity	Recovery 100°F Rise	A Height	B Jacket Dia.	C Wall to Front	D Height to Bracket	E Height to T&P Conn.	Approx. Shipping Weight
	U.S. Imp. Gal. Gal.	U.S.* Imp.* GPH GPH	in.	in.	in.	in.	in.	lbs.
LE16WV3-1†	6 5	6 5	153/4	14	145/8	113/4	117/8	33
LE112WV3-1	12 10	6 5	16 ³ /8	18	185/8	12 ³ /4	12 ¹ /2	48
LE120WV3-1	19 16	6 5	243/8	18	185/8	181/4	21	59
Model Number	Capacity	Recovery 56°C Rise	A Height	B Jacket Dia.	C Wall to Front	D Height to Bracket	E Height to T&P Conn.	Approx. Shipping Weight
	Liters	Liters/* Hour	mm.	mm.	mm.	mm.	mm.	kg.
LE16WV3-1†	23	23	400	356	371	298	302	15
LE112WV3-1	45	23	416	457	473	324	318	22
LE120WV3-1	72	23	619	457	473	464	533	27

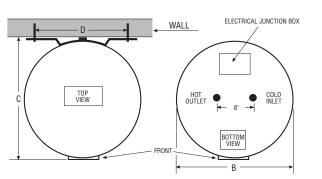
Specify wattage and voltage when ordering. Use chart to right for maximum wattages at certain voltages.

† Maximum wattage at any voltage is 3000W.

For 5 year models, change suffix "3" to "5".

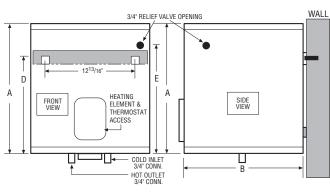
Single element only.

* Based on 1500W operation. NSF Kits available when ordering.



	Recovery GPH Temperature Rise °F						
Wattage	60	80	90	100	120		
1500W	10	8	7	6	5		
2000W	14	10	9	8	7		
2500W	17	13	11	10	9		
3000W	21	15	14	12	10		
3500W	24	18	16	14	12		
4000W	28	21	18	16	14		
4500W	31	23	21	19	15		
5000W	34	26	23	21	17		
5500W	38	29	25	23	19		
6000W	41	31	28	25	21		

Wattage	Voltage						
Limitations	120V	208V	240V	277V	480V		
1500W	yes	yes	yes	yes	yes		
2000W	yes	yes	yes	yes	yes		
2500W	yes	yes	yes	yes	yes		
3000W	yes	yes	yes	yes	yes		
3500W	no	yes	yes	no	no		
4000W	no	yes	yes	yes	yes		
4500W	no	yes	yes	yes	yes		
5000W	no	yes	yes	yes	yes		
5500W	no	yes	yes	no	no		
6000W	no	yes	yes	yes	yes		



Voltage and Wattage Conversion Kits

Single Element	Voltage								
Wattage	120V	208V	240V	277V	380V	480V			
1500W	265-46409-01	265-46409-05	265-46409-13	265-46409-16	265-46409-24	265-46409-32			
2000W	265-46409-02*	265-46409-06	265-46409-05	265-46409-17	265-46409-43	265-46409-33			
2500W	265-46409-03*	265-46409-07	265-46409-06	265-46409-18	265-46409-25	265-46409-34			
3000W	265-46409-04*	265-46409-08	265-46409-14	265-46409-19	265-46409-26	265-46409-35			
3500W	N/A	265-46409-09	265-46409-07	N/A	265-46409-27	N/A			
4000W	N/A	265-46409-10	265-46409-08	265-46409-20	265-46409-29	265-46409-36			
4500W	N/A	265-46409-11	265-46409-09	265-46409-21	265-46409-30	265-46409-37			
5000W	N/A	265-46409-12	265-46409-15	265-46409-22	265-46409-31	265-46409-38			
5500W	N/A	265-46409-46*	265-46409-10	265-46409-40**	265-46409-44	265-46409-42**			
6000W	N/A	265-46409-47*	265-46409-48*	265-46409-23	265-46409-45	265-46409-39			

Note: Left chart can be used to determine maximum wattage at certain voltages. **INCOLOY[®] element only. * 265-46409-02, -03, -04, -46, -47, & -48 contain only one element. These kits cannot be wired as simultaneous. These are non-simultaneous kits only. Except where noted above, each kit will include two replacement elements, two gaskets, a rating plate overlay and one set of instructions. For water heaters with only one element, please retain the extra element and gasket as a service part.

General:

All models are exempt from NAECA requirements and ASHRAE Standard 90.1b. All models ETL listed. These heaters are wired Single Phase, 120V with one 1500W element, unless otherwise specified. All water and electrical connections are 3/4" (19mm) NPT. All models certified at 300 PSI test pressure (2068 kPa) and 150 PSI working pressure (1034 kPa). Applicable models CSA verified for energy performance in accordance with C191.1-M90.

Dimensions and specifications subject to change without notice in accordance with our policy of continuous product improvement.



For U.S. and Canada field service, contact your professional installer or local Bradford White sales representative. Sales 800-523-2931 • Fax 215-641-1670 / Technical Support 800-334-3393 • Fax 269-795-1089 • Warranty 800-531-2111 • Fax 269-795-1089

International: Telephone 215-641-9400 • Telefax 215-641-9750 / www.bradfordwhite.com

BRADFORD WHITE Sales / Technical Support 866-690-0961 / 905-203-0600 • Fax 905-636-0666 / www.bradfordwhite.com

Built to be the Best[®]