Single Control Widespread Faucet





Specification: (example)

- Widespread single control faucet
- 102 to 406mm (4" to 16") adjustable centers
- Polished chrome plated finish
- **DELTA**® washerless stainless steel ball
- Handle rotation limit stop
- 3/8" IPS **BRASS PIPE** Rigid/Swivel Gooseneck spout
- Metal trim, colour indexed vandal resistant lever blade handle

and ..

with ... (add product variation required)

with ... (add outlet required)

with ... (add suffix -LS if required - See Back Page)



DESCRIPTION	PRODUCT NO.			
Single Control Widespread Faucet	24T2	6		3
Control Unit Only	24T0	0	0	3



PRODUCT VARIATION OUTLET		HANDLE			
	<u>/</u>		<u>'</u>		
• For Control Unit ONLY, Select This		For Control Unit ONLY, Select This			
1		1	1		
2		Vandal Resistant 1.5 gpm (5.7 L/min.) Laminar with Agion® Antimicrobial	2		
3		Vandal Resistant 1.5 gpm (5.7 L/min.) Flow Control Aerator	3 152mm (6") Lever Blade Handle		
4		Standard 1.5 gpm (5.7 L/min.) Flow Control Aerator	4		
5		Vandal Resistant 0.5 gpm (1.9 L/min) Flow Control Non-Aerating Spray Outlet	5		
6 Heavy Duty (R2) Rigid/Swivel Gooseneck Spout (1) (2)		6	6		
7		Smooth End, Laminar Flow Control in Base of Gooseneck Spout 1.0 gpm (3.8 L/min.)	7		
8		8	8		
9		9	9		

(1) **Optional Rigid/Swivel Spouts** available. (2) 120° Limited Swing Spout available. Add Suffix **-LS**. Refer to www.specselect.com for individual models.

Flow Rates are at 60 PSI. Note: Use this page front and back as a product submittal sheet.



TECK® COMMERCIAL

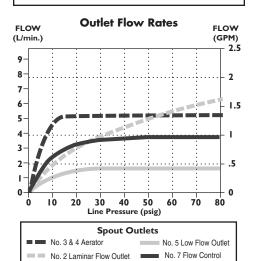
Single Control Widespread Faucet

Approvals:

- CSA certified
- Complies to ASME A112.18.1/CSA B125.1
- Indicates compliance to ICC/ANSI A117.1
- Outlet options 2, 3, 4 and 7 are EPA WaterSense listed
- Verified compliant with 0.25% weighted average Pb content regulations

(Contact Delta Representative for State and/or Local Approvals.)

FLOW RATE vs PRESSURE

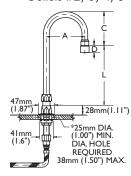


GOOSENECK SPOUT	"D"			
OUTLET NO.	mm	in.		
2	18	0.45		
3	11	0.45		
4	11	0.45		
5	11	0.45		

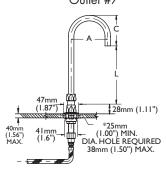
24T0003Control Unit Only with 6" Handle

GOOSENECK

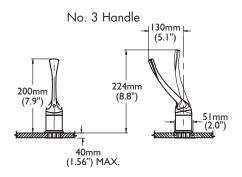
Outlets #2, 3, 4, 5



Outlet #7



E CONTROL UNIT



INLET FOR 3/8" OR 1/2" FLEXIBLE RISER OR 1/2-14 NPSM COUPLING NUT (NOT SUPPLIED)

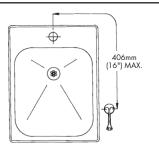
LIMITED SWING GOOSENECK

☐ Add suffix "- LS" to Product Number for 120° Limited Swing – Available with outlet #2, 3, 4, 5 ONLY.

FOR OPTIONAL RIGID/SWIVEL & LIMITED SWING SPOUTS

See DSP-R/S for detailed specification

HANDICAP INSTALLATION



GOOSENECK SPOUT ASSEMBLIES

	"A"		"c"		// "L"	
SPOUT/OUTLET	mm	in.	mm	in.	mm	in.
Gooseneck-Standard (R2) for outlets #2, 3, 4, 5	114	4.5	104	4.1	170	6.7
Gooseneck-Standard (R2) for outlet #7	114	4.5	97	3.8	178	7.0

Note: Measurements may vary ± 6mm (0.25")

Refer to www.specselect.com for individual models.

Note: Use this page front and back as a product submittal sheet.