# MultiChoice® Universal Thermostatic Tub and Shower





Specification: (example)  R10000-UNWS ROUGH-IN only Concealed in-wall MultiChoice® Universal valve Back-to-back capability, Integral screwdriver stops Heavy Duty forged brass valve body 1/2" Universal inlets to accept 1/2" copper, 1/2" iron pipe, PEX or CPVC adaptors 1/2" Male thread inlets/outlets T17TH FINISH TRIM ONLY:		T17TH155		
<ul> <li>TempAssure® 17T Thermostatic cartridge</li> <li>Polished chrome plated finish</li> </ul>		Engineer/Architect App	proval	$\Box$
<ul> <li>ADA compliant handle</li> <li>Lever volume control; temperature adjustment dial</li> <li>Non-removeable red/blue temperature markings</li> </ul>		Model Specified:		
and with (add product variation) with (add shower)		Approval:	Date:	
TUR AND SHOWER DESCRIPTION	PPODUCT NO			

TUB AND SHOWER DESCRIPTION	PRODUCT NO.	
ROUGH-IN Valve	R10000-UNWS	
FINISH TRIM only	T17TH	5

(F)®
C US

PRODUCT VARIATION	SHOWER	HANDLE
✓	<i>✓</i>	<b>✓</b>
o	Specify "0" When No Shower Outlet Required (1)	<b>o</b>
1 Shower Valve Only	1	1
2 Tub and Shower	3-Function Touch-Clean® Showerhead, Arm & Set Screw Flange 2.0 gpm (7.6 L/min)	2
3	Touch-Clean® Showerhead, Arm & Set Screw Flange 2.0 gpm (7.6 L/min)	3
4	4	4
5	Handshower with 2 Check Valves, 610mm (24") 5/S Bar with ADA Slide 2.5 gpm (9.5 L/min)	Vandal Resistant Metal Lever Volume Control Handle w/ Temperature Adjustment
6	6	6
7	7	7
8	8	8
9	9	9

See DSP-B-R10000-HDF for additional Rough-In options. 1) Valve rated minimum 1.7 gpm @ 45 psi (6.4 L/min @ 310 kPa).

Note: Use this page front and back as a product submittal sheet. Refer to www.specselect.com for individual models. Stated flow rate for showerheads @ 80 psi (552 kPa) maximum.

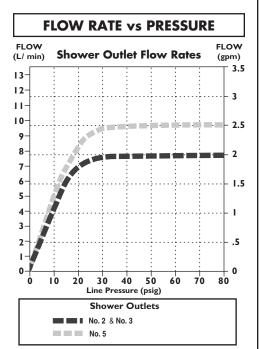


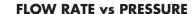
#### **Approvals:**

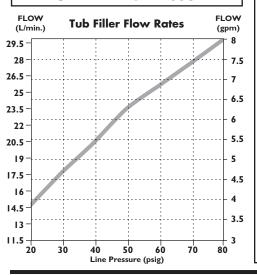
- ASME A112.18.1/CSA B125.1
- Indicates compliance to ICC/ANSI A117.1
- Thermostatic Valve complies with ASSE 1016
- Handshower back flow protection provided by two integral certified check valves in series, which operate independently, ASME A112.18.3

(Contact Delta Representative for State and/or Local Approvals.)





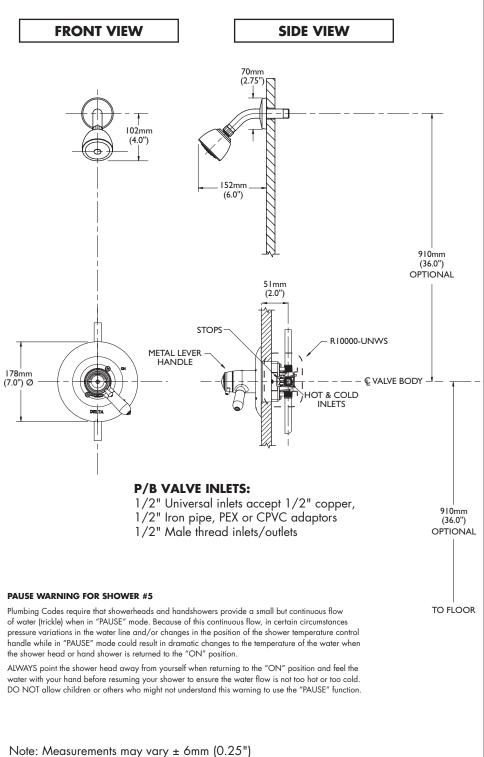




## TECK® COMMERCIAL

### MultiChoice® Universal Thermostatic Tub and Shower





Refer to www.specselect.com for individual models.

Note: Use this page front and back as a product submittal sheet.

# T17TH Series Tub and Shower Add-On Options

**DESCRIPTION** 



(A number from each option

column must be used for a



T17TH Tub/Shower Add-On Options	-	omplete Product Add-On)
HOSE	SLIDE BA	R
Always use "0" if NO selection is required from this column	Always use "0" if NO select required from this column	tion is
1	1	
1753 mm (69") Long CP Stainless Steel Hose – Stretches to 92" (2337 mm) (See Note 1)	2	
3	3	
4	4	
	 914 mm (36") 5/S Slide Bar (See Note 2)	E.

ADD-ON NUMBER

### Note:

- (1) Base Product for the HOSE, ETC. option must include SHOWER option No. 5
- (2) Base Product for S/S Slide Bar must include SHOWER option No. 5