## **MOEN**<sup>®</sup>

There is more than one version of this model. Page down to identify the version you have.

#### **DESCRIPTION**

- · Metal construction with various finishes identified by suffix
- Pullout spray with 59" braided hose
- Flexible supplies with 3/8" compression fittings

#### **OPERATION**

- · Lever style handle
- Temperature controlled by 100° arc of handle travel
- Spout rotation is 120°
- Operates with less than 5lbs. of force
- · Operates in stream or spray mode in the pullout or retracted position

#### FLOW

Flow is limited to 1.5 gpm (5.7 L/min) at 60 psi

#### **CARTRIDGE**

1255™ Duralast™ cartridge

#### **STANDARDS**

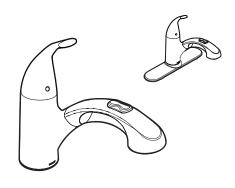
- Third party certified to IAPMO Green, ASME A112.18.1/CSA B-125.1 and all applicable requirements referenced therein including NSF 61/9 & 372
- Meets CalGreen and Georgia SB370 requirements
- Complies with California Proposition 65 and with the Federal Safe Drinking Water Act
- The backflow protection system in the device consists of two independently operating check valves, a primary and a secondary which prevent backflow
- ADA 🖒 for lever handle

#### **WARRANTY**

- Lifetime limited warranty against leaks, drips and finish defects to the original homeowner
- 10 year limited warranty when used in a multifamily installation
- 5 year limited warranty when used in a commercial installation

Visit www.moen.com/support for complete details and limitations

## Specifications

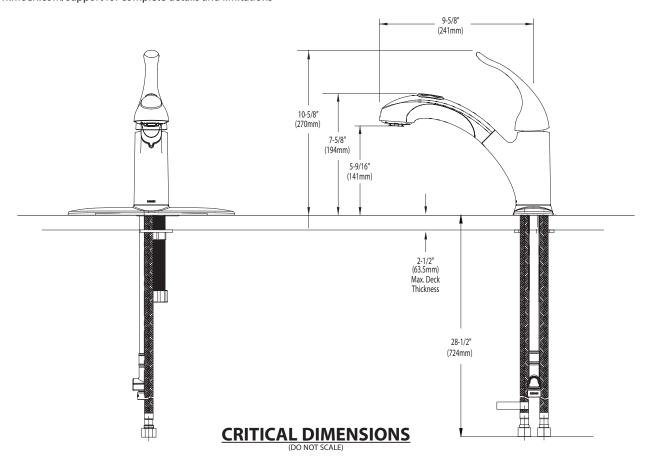


## Integra® Single Control Kitchen Faucet

Models: 67315 series

**NOTE:** DESIGNED TO INSTALL THROUGH 1 OR 3 HOLES 1-1/2" (38mm) DIA.





08/2020 SPC10973 500000473 Jeased 05 FOR MORE INFORMATION CALL: 1-800-BUY-MOEN

www.moen.com

# **MOEN**<sup>®</sup>

## Specifications

#### **DESCRIPTION**

- · Metal construction with various finishes identified by suffix
- Pullout spray with 59" braided hose
- Flexible supplies with 3/8" compression fittings

#### **OPERATION**

- · Lever style handle
- Temperature controlled by 100° arc of handle travel
- Spout rotation is 120°
- Operates with less than 5lbs. of force
- · Operates in stream or spray mode in the pullout or retracted position

#### FLOW

Flow is limited to 1.5 gpm (5.7 L/min) at 60 psi

#### **CARTRIDGE**

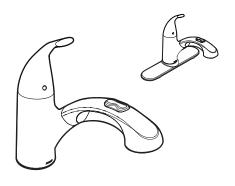
• 1255™ Duralast™ cartridge

#### **STANDARDS**

- Third party certified to IAPMO Green, ASME A112.18.1/CSA B-125.1 and all applicable requirements referenced therein including NSF 61/9 & 372
- Meets CalGreen and Georgia SB370 requirements
- Complies with California Proposition 65 and with the Federal Safe Drinking Water Act
- The backflow protection system in the device consists of two independently operating check valves, a primary and a secondary which prevent backflow
- ADA 🖒 for lever handle

#### WARRANTY

- Lifetime limited warranty against leaks, drips and finish defects to the original consumer purchaser
- · 5 year warranty if used in commercial installations

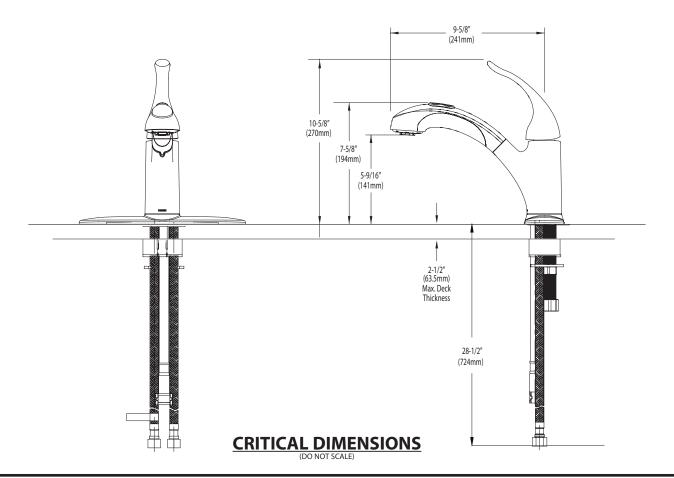


Integra®
Single Control Kitchen Faucet

Models: 67315 series

**NOTE:** DESIGNED TO INSTALL THROUGH 1 OR 3 HOLES 1-1/2" (38mm) DIA.





FOR MORE INFORMATION CALL: 1-800-BUY-MOEN

www.moen.com

# **MOEN**®

### Specifications

#### DESCRIPTION

- Metal construction with chrome plated or brushed chrome finish
- Quick connect installation
- Pullout spray with 59" braided hose
- 1/2" IPS connections will accept standard ball nose connection for 3/8" tubing

#### **OPERATION**

- Lever style handle
- Temperature controlled by 180° arc of handle travel
- Spout rotation is 120°
- Operates with less than 5lbs. of force
- Operates in stream or spray mode in the pullout or retracted position

#### **FLOW**

Aerator is limited to 2.2 gpm (8.3 L/min) at 60 psi

### **CARTRIDGE**

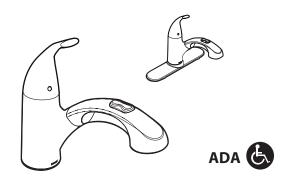
- 1225 cartridge design
- Engineered polymers, nonferrous and stainless steel materials

#### **STANDARDS**

- Third party certified to CSA B-125, ASME A112.18.1M, NSF 61 Section 9, California Proposition 65, ANSI A117.1 and all applicable requirements referenced therein
- The backflow protection system in this device consists of two independently operating check valves, a primary and a secondary which prevent backflow.

#### WARRANTY

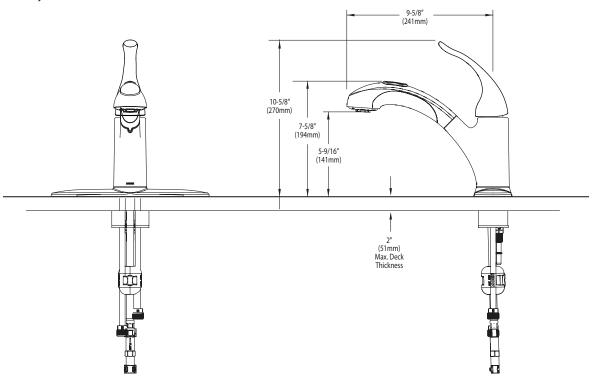
- Lifetime limited warranty against leaks, drips and finish defects to the original consumer purchaser
- 5 year warranty if used in commercial installations



### **Single Control Kitchen Faucet Models:**

Models: 67315C, 67315SL

**NOTE: DESIGNED TO INSTALL** THROUGH 1 OR 3 HOLES 1-1/4" (32mm) MIN. DIA.



**CRITICAL DIMENSIONS** 

Rev. 8/13